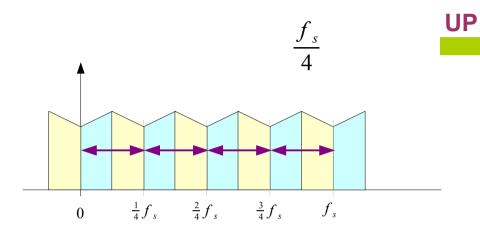
Upsampling (5B)

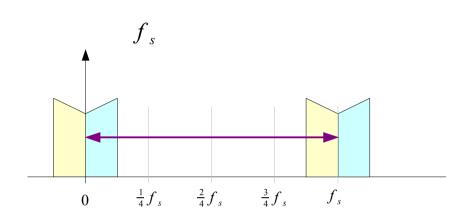
•

•

Copyright (c) 2009, 2010, 2011 Young W. Lim.
Permission is granted to copy, distribute and/or modify this document under the terms of the GNU Free Documentation License, Version 1.2 or any later version published by the Free Software Foundation; with no Invariant Sections, no Front-Cover Texts, and no Back-Cover Texts. A copy of the license is included in the section entitled "GNU Free Documentation License".
Please send corrections (or suggestions) to youngwlim@hotmail.com.
This document was produced by using OpenOffice and Octave.

Band-limited Signal





Sampling Frequency $\frac{1}{4}f$

Sampling Time $T = \frac{4}{f_s}$

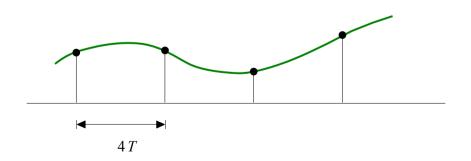


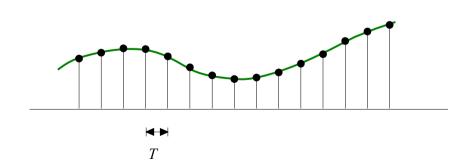
Sampling Frequency

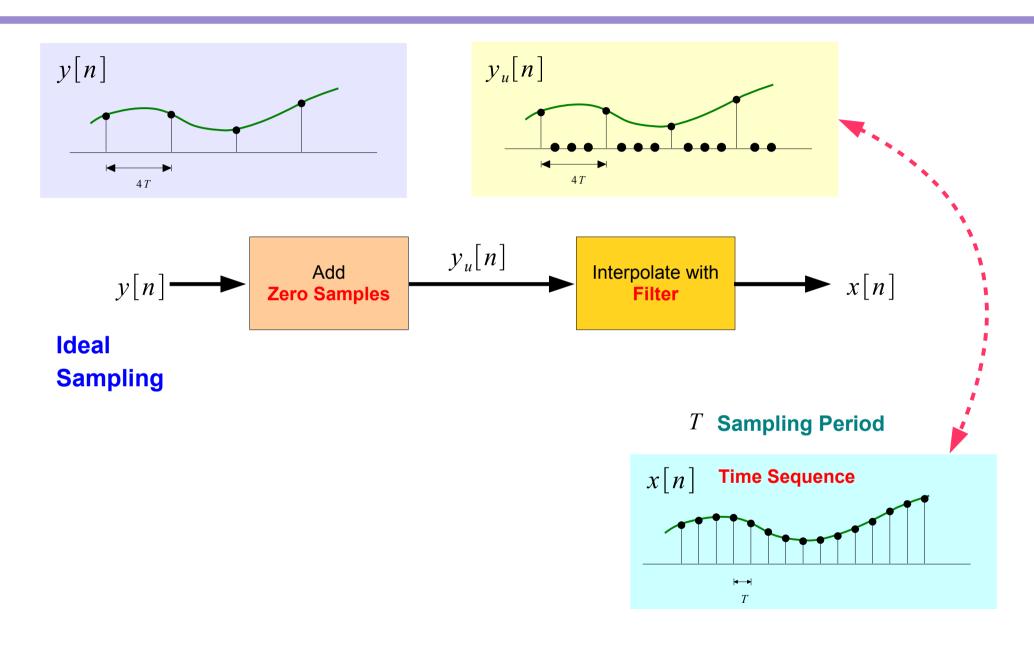
Sampling Time

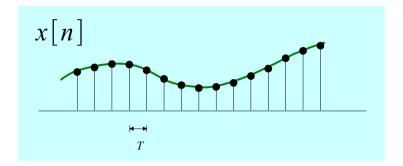
$$f'_s = f_s$$

$$T' = \frac{1}{f_s}$$







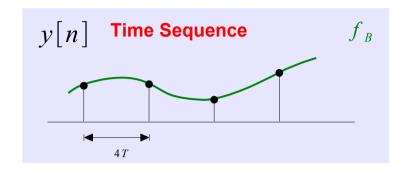


$$\hat{\omega} = \omega \cdot T_s = \frac{\omega}{1/T_s}$$

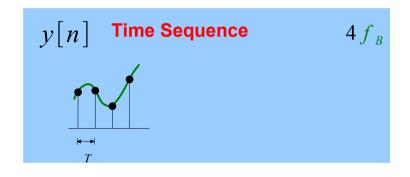
$$\hat{\omega} = \frac{\omega}{f_s} = 2\pi \frac{f}{f_s}$$

Normalized to f_s

Normalized Radian Frequency



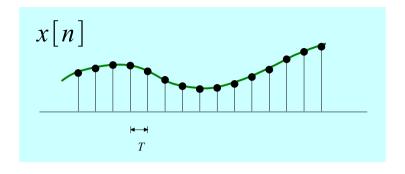
The Same Time Sequence

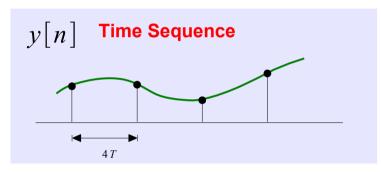


The Same Normalized Radian Frequency

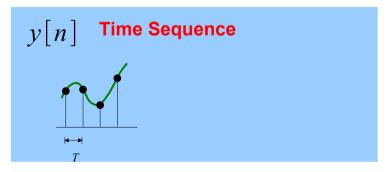
Normalized by the Sampling Frequency

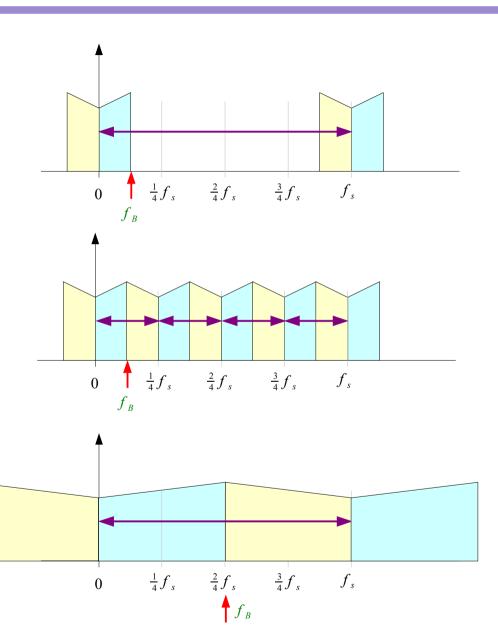
$$\frac{f_B}{1/4T} = f_B(4T) \qquad \frac{4f_B}{1/T} = f_B(4T)$$

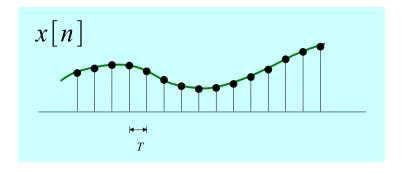


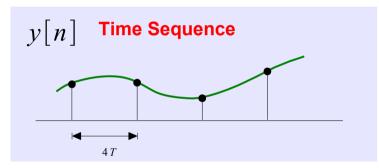




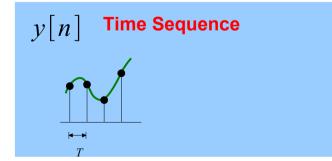


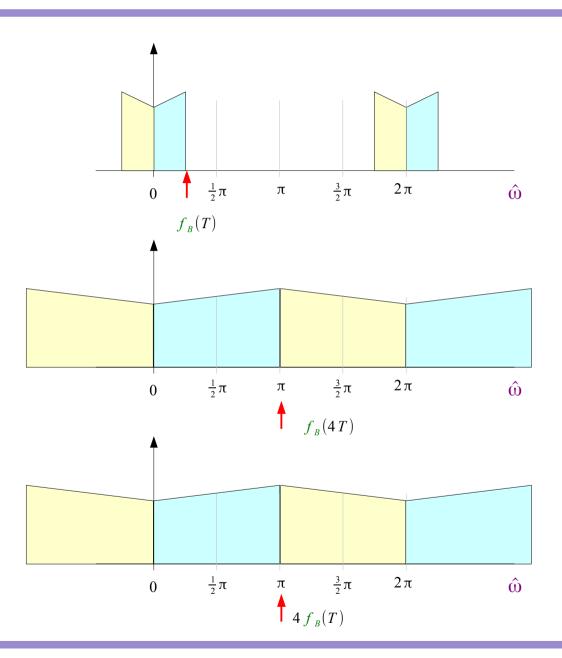




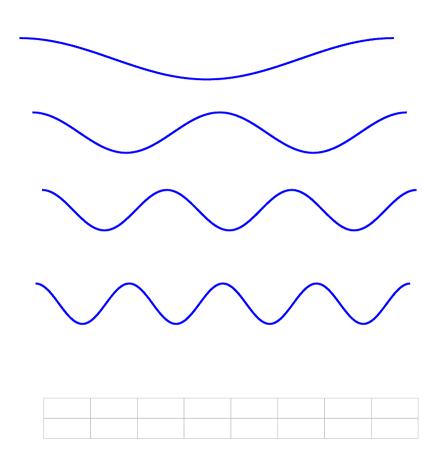







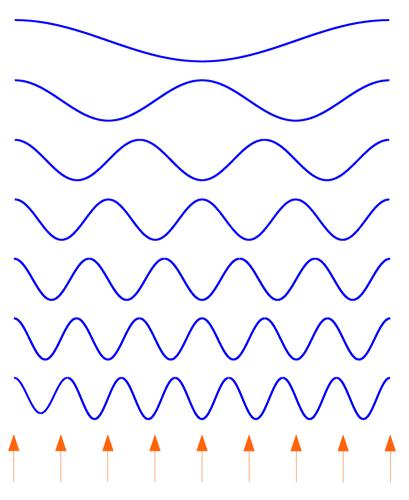


Measuring Rotation Rate





Signals with Harmonic Frequencies (1)



1 cycle / sec

2 Hz

2 cycles / sec

3 Hz

3 cycles / sec

4 Hz

4 cycles / sec

5 Hz

5 cycles / sec

6 Hz

6 cycles / sec

7 Hz

7 cycles / sec

$$\cos (1.2 \pi t) = \frac{e^{+j(1.2\pi)t} + e^{-j(1.2\pi)t}}{2}$$

$$\cos (2 \cdot 2\pi t) = \frac{e^{+j(2 \cdot 2\pi)t} + e^{-j(2 \cdot 2\pi)t}}{2}$$

$$\cos (3 \cdot 2\pi t) = \frac{e^{+j(3 \cdot 2\pi)t} + e^{-j(3 \cdot 2\pi)t}}{2}$$

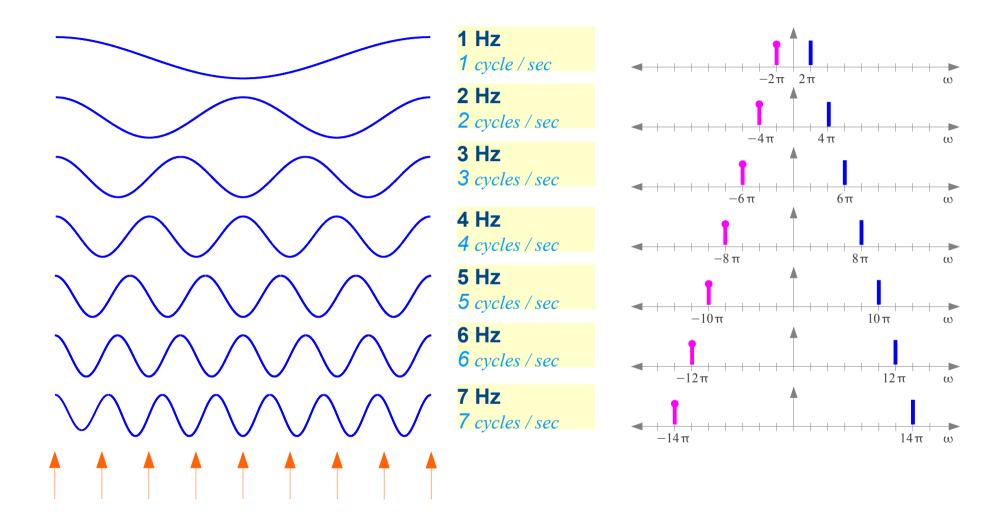
$$\cos (4 \cdot 2 \pi t) = \frac{e^{+j(4 \cdot 2\pi)t} + e^{-j(4 \cdot 2\pi)t}}{2}$$

$$\cos (5.2 \pi t) = \frac{e^{+j(5.2\pi)t} + e^{-j(5.2\pi)t}}{2}$$

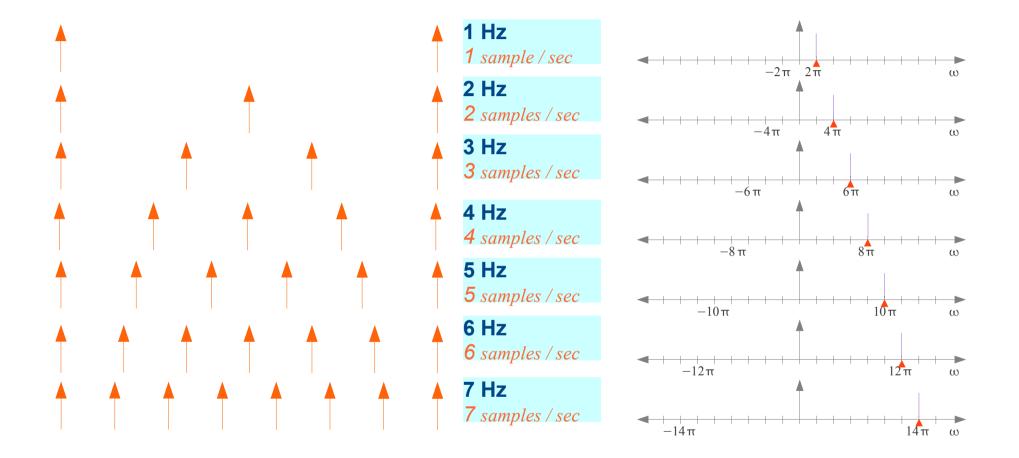
$$\cos (6.2\pi t) = \frac{e^{+j(6.2\pi)t} + e^{-j(6.2\pi)t}}{2}$$

$$\cos (7.2 \pi t) = \frac{e^{+j(7.2\pi)t} + e^{-j(7.2\pi)t}}{2}$$

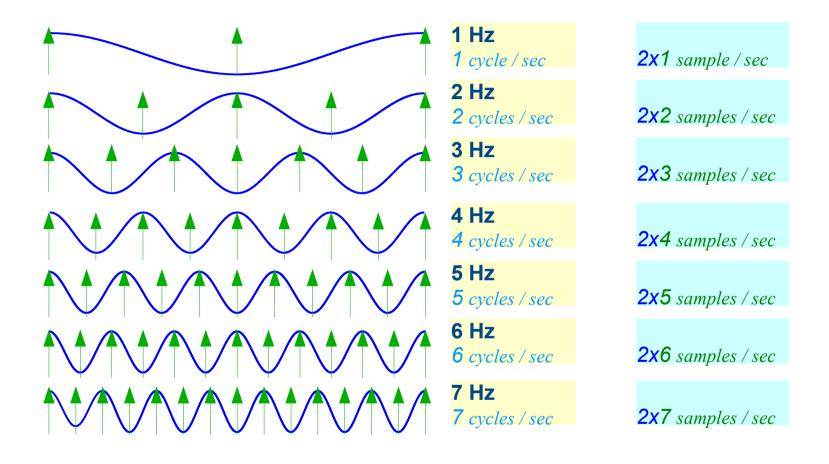
Signals with Harmonic Frequencies (2)



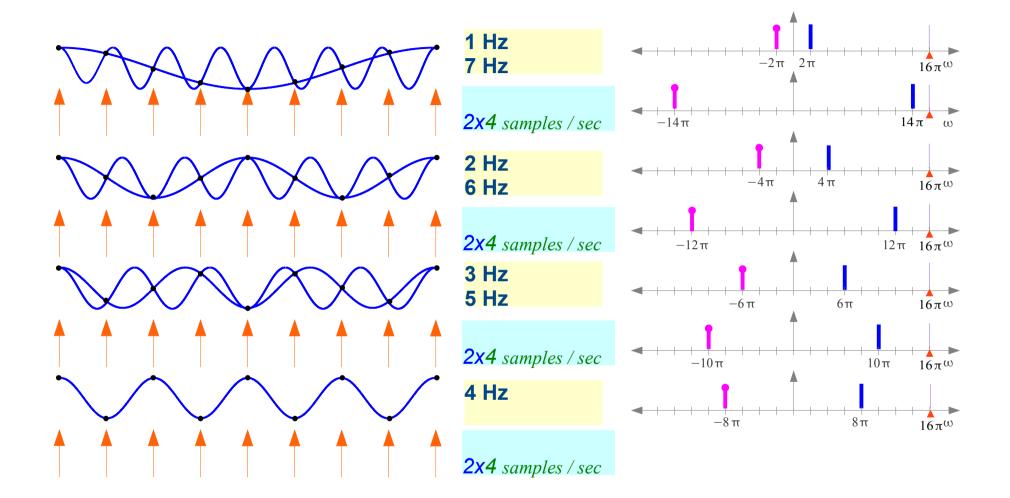
Sampling Frequency



Nyquist Frequency

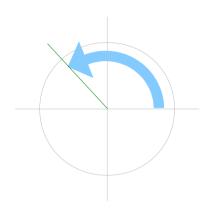


Aliasing



Sampling

$$\omega_s = 2\pi f_s (rad/sec)$$




$$\omega_1 = 2\pi f_1$$

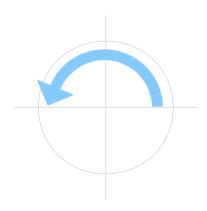
$$\omega_1 = \frac{\omega_s}{2} \ (rad/sec)$$

$$f_1 = \frac{f_s}{2} \ (rad \, lsec)$$

$$2\pi (rad) / T_s(sec)$$



$$\pi$$
 (rad) / T_s (sec)




$$\omega_2 = 2\pi f_2$$

$$\omega_1 = \frac{\omega_s}{2} \ (rad/sec)$$
 $\omega_2 = -\frac{\omega_s}{2} \ (rad/sec)$

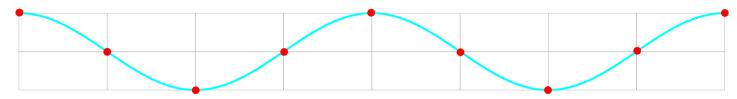
$$f_1 = \frac{f_s}{2} (rad/sec)$$
 $f_2 = -\frac{f_s}{2} (rad/sec)$

$$-\pi$$
 (rad) / T_s (sec)

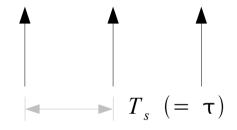


Sampling







$$\omega_s = 2\pi f_s (rad/sec)$$



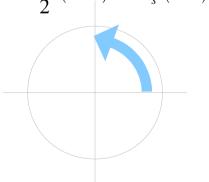




$$2\pi (rad) / T_s(sec)$$



$$\frac{\pi}{2}$$
 (rad) / T_s (sec)



For the period of
$$T_s$$

Angular displacement $\frac{\pi}{2}$ (rad)

$$\hat{\omega} = \omega \cdot T_s \quad (rad)$$

$$= 2\pi f_1 \cdot T_s \quad (rad)$$

$$= 2\pi \frac{f_s}{4} \cdot T_s \quad (rad)$$

$$= \frac{\pi}{2} \quad (rad)$$

Angular Frequencies in Sampling

continuous-time signals

Signal Frequency

$$f_0 = \frac{1}{T_0}$$

Signal Angular Frequency

$$\omega_0 = 2\pi f_0 (rad/sec)$$

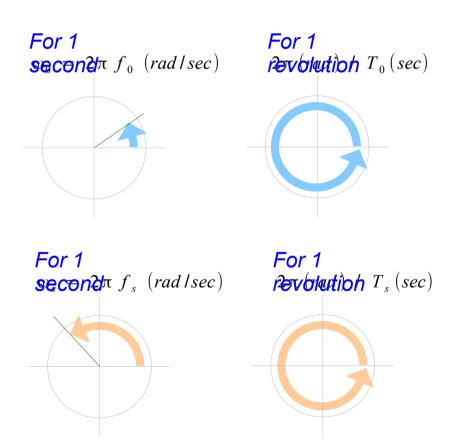
sampling sequence

Sampling Frequency

$$f_s = \frac{1}{T_s}$$

Sampling Angular Frequency

$$\omega_s = 2\pi f_s \ (rad \, lsec)$$



References

- [1] http://en.wikipedia.org/
- [2] J.H. McClellan, et al., Signal Processing First, Pearson Prentice Hall, 2003
- [3] A "graphical interpretation" of the DFT and FFT, by Steve Mann