



IBM.

Statemate®

Check Model Guide



Before using the information in this manual, be sure to read the "Notices" section of the Help or the PDF file available from Help > List of Books .
This edition applies to Telelogic Statemate 4.5 and to all subsequent releases and modifications
until otherwise indicated in new editions.
© Copyright IBM Corporation 1997, 2008.
US Government Users Restricted Rights—Use, duplication or disclosure restricted by GSA ADF Schedule Contract with IBM Corp.

Contents

Using the Check Model Tool	1
Performing a Check on a Single Chart	2
Creating Check Model Profiles	2
Customizing Check Model Profiles	4
Exclude from Check Model Scope	
Analyzing Results and Fixing Errors	
Automatic Population of Info-Flow	
Enabling and Disabling Checks	
Changing Settings for a Specific Profile	
Changing Global Settings	
Check Model Test Settings File	14
Charts and GDS Relation Checks	17
(C7601) Loop in chart usage	17
(C7603) Illegal usage type of charts	18
(C7605) Multiple offpage instances	18
(C7607) Inconsistent usage of chart	19
(C7609) Inconsistency of parameter bindings in different generic instances	19
(C7611) Mutual references in global definition sets	20
(C7701) Multiple root charts in Workarea	21
(C7703) Missing charts in Workarea	21
(C7705) Multiple subroutines with the same name	21
(C7707) Procedural charts not connected to any subroutine	22
(C7709) Procedural charts connected to more than one subroutine	22

Statemate

Statechart Checks	23
(C1001) Loops in element definition	23
(C1003) Aliases defined as non variable	23
(C1005) Arrays with an out of range index	24
(C1007) Arrays with indices in reverse order	24
(C1009) Constants with inconsistent definition	25
(C1010) Data elements defined as arrays of bit	25
(C1011) Elements using uninitialized context variables	26
(C1013) Elements containing infinite while loops	26
(C1015) Elements containing for loops with erroneous range indices	27
(C1017) Numeric expressions using bit-arrays longer than 32 bits	27
(C1019) Expressions containing operation between arrays with unequal length	28
(C1021) Loops in index definition	28
(C1023) Defined data elements that are used incorrectly	29
(C1025) Data elements without type definition that are used inconsistently	29
(C1027) Predefined Statemate functions that are used incorrectly	30
(C1029) Subroutines that are used incorrectly	30
(C1031) Loops in compound transitions	31
(C1033) Default transitions with illegal sources	31
(C1035) Default transitions with illegal targets	32
(C1037) Compound transitions with nonorthogonal sources	33
(C1039) Compound transitions with nonorthogonal targets	34
(C1041) Or states without a default entrance	35
(C1043) The tested statechart has multiple top-level states and no default entrance	36
(C1045) Instance off-page connectors with same name as in-page connector	36
(C1047) Multiple instance off-page connectors with conflicting arrow directions	37
(C1049) Definition off-page connectors with same name as in-page connector	38
(C1051) Definition off-page connectors with conflicting arrow directions in instance off-page connector	39
(C1053) Generic instances with inconsistent parameter binding	40
(C1055) The tested chart has combinational assignments and it is instantiated by states. \dots	40
(C1057) Combinational elements aliases of registered elements or vice versa	41

iv Check Model Guide

(C1059) Combinational elements assigned a value multiple times in the same entity41	1
(C1061) Elements using field references that do not appear in the record/union definition 42	2
(C1062) Elements erroneously using field references42	2
(C1063) Formal parameters whose data-type is not global43	3
(C1065) Actual binding whose data-type is not global43	3
(C1067) Empty Records/Unions	4
(C1071) Tasks/Procedures that are used incorrectly44	4
(C1075) Elements containing out of range assignments of enumerated values45	5
(C1077) Procedures/Functions that are used incorrectly45	5
(C1079) Callback procedures that are used/defined incorrectly46	ô
(C1081) Elements containing subroutine calls with conflicting length of parameters46	ô
(C1083) Procedural statechart without termination connector47	7
(C1085) Elements not declared as parameters or as variables47	7
(C1087) Local variables overriding parameters or global definitions48	3
(C1089) Subroutines using recursive calls48	3
(C1091) Subroutines using elements not declared as parameters, local-variables or globals . 49	9
(C1093) Subroutines that contain references to activities49	9
(C1095) Subroutines with illegal parameter type or return type50)
(C1097) Subroutines with illegal local variables type51	1
(C1099) Local variables with illegal type51	1
(C1101) Subroutines with illegal/missing return command52	2
(C1103) Subroutines that call other subroutines whose global elements are missing from the calling subroutine definition	2
(C1105) Subroutines with local variables/parameters overriding parameters/globals53	3
(C1107) Subroutines with illegal combination of type and implementation53	3
(C1109) Elements containing a truth table with illegal factorization structure	4
(C1111) Elements containing a truth table with illegal combination of inputs54	4
(C1113) Elements containing a truth table with illegal combination of outputs55	5
(C1115) Elements containing out of range integer/real assignments55	5
(C1117) Transitions without a return command whose target is a termination connector 56	ô
(C1119) Transitions containing a return command whose target is not a termination connector	5
(C1121) Transitions with incomplete source definition57	7

Statemate v

(C1123) Transitions with incomplete target definition	57
(C1125) Switch/Case structure contains more than one default entry	58
(C1127) Illegal switch structure: contains conditional break	59
(C1129) More than one arrow with the 'else' trigger exit single source	59
(C1131) Illegal switch structure: non-unique selected entries	60
(C1133) Inconsistent initial value	60
(C1135) Inconsistent range definition	61
(C1137) Empty information-flows	63
(C2001) Missing actual values	64
(C2003) Elements with incorrect or incomplete attribute definitions	64
(C2004) Elements with non-unique attribute definitions	64
(C2005) Elements that are not referenced in Statemate expressions and definitions	65
(C2007) Elements using redundant context variables	65
(C2009) Elements that could be defined lower in the hierarchy of charts	66
(C2011) Elements that reference unnamed boxes	66
(C2013) Elements containing references to components of non-array elements	67
(C2015) Elements containing comparisons of unions: (not supported in Code Generation)	67
(C2021) Unlabeled transitions exiting from selection or condition connectors	68
(C2023) Compound transitions without a trigger	68
(C2025) States without incoming transitions	69
(C2027) Basic states with a history connector	70
(C2029) Basic states that are "history-cleared"	70
(C2031) States with incomplete static reactions	70
(C2033) States with static reaction triggered by condition	71
(C2035) Isolated connectors	71
(C2037) Junction, selection, condition, history or diagram connectors with exits but no entrance	72
(C2039) Junction, selection, condition, or diagram connectors with entrances but no exit .	72
(C2041) Junction connectors with a single entrance and a single exit	73
(C2043) Selection and condition connectors with entrances but only a single exit	73
(C2045) Unresolved elements	74
(C2047) The tested chart is a definition chart with multiple top-level boxes	74

vi Check Model Guide

(C2049) The tested chart is a definition chart with empty top-level box	75
(C2051) Instance off-page connectors without a matching definition off-page connector	75
(C2053) "In" parameters not used in the chart	75
(C2055) "Out" parameters not affected (generated or modified) in the chart	76
(C2057) Elements that are used in the chart are neither "in" parameter nor affected (generated or modified) internally	76
(C2058) Elements affected (generated or modified) by the chart, but are neither "out" parameter nor used internally	77
(C2059) "In" parameters affected (generated or modified) in the chart	77
(C2060) "Out" parameters used in the chart	77
(C2061) Data elements with incomplete type definition	78
(C2063) Constant parameter arrays with incomplete length definition	78
(C2065) Defined elements that can be merged with elements from ancestor charts	79
(C2067) The tested statechart contains termination connector	79
(C2069) States with "throughout" or "within" activities	80
(C2071) The tested Statechart contains actions, events or conditions related to activities	80
(C2073) The tested statecharts contains combinational assignments	81
(C2075) Elements overriding global definitions	81
(C2077) The tested statechart contains no states	81
(C2079) Subroutines not implemented in any language	82
(C2081) Elements containing triggers that use functions with potential side effects	82
(C2083) Subroutines containing parameters defined as a nonunique User-defined type	83
(C2085) Enumerated Types with nonunique value names	83
(C2086) Data-Elements with Enumerated Value names	84
(C2087) Local variables that are not used	84
(C2089) Local variables used but not affected (generated or modified)	85
(C2091) Local variables affected (generated or modified) but not used	85
(C2093) Textual subroutines using uninitialized local variables	86
(C2095) Textual subroutines using redundant local variables	86
(C2097) Subroutines containing wrong usage of parameters or globals	87
(C2099) Subroutines with incomplete type definition	87
(C2101) Local variables not used in the subroutine	88
(C2103) Elements with illegal "Selected Implementation"	88

Statemate vii

(C2105) Elements containing a truth table with empty default row	. 89
(C2106) Elements containing a truth table with no inputs	. 89
(C2107) Elements containing a truth table with empty cells	. 90
(C2111) "when others" not last in case structure	. 90
(C2113) Switch/Case structure missing default entry	. 91
(C15000) Events marked as 'Task Event' are not connected with EXTENDED Task	. 91
(C15001) Event(s), 'Its Task' is defined as 'default'	. 92
(C15002) Either 'send' or 'receive' are operated on non-message elements	. 92
(C15003) Either 'get' or 'release' are operated on non-resource elements	. 93
(C15004) Data-items and/or conditions mapping to external symbol, which is not unique	. 93
(C15005) Operands in expressions, defined neither as double-buffered nor as having buffered access mode	. 94
(C15006) Multiple events, that are 'Task Event', with the same 'Its Task' and the same 'Event Mask'	. 94
(C15007) Events that their its task is not appropriate	. 95
(C15008) Derived events that their its task is not appropriate	. 95
(C15009) Elements unnecessarily defined as double-buffered	. 96
(C16000) Boxes contain 'Combinational assignment' — Usage of incompatible feature	. 96
(C16003) Functions implemented with incompatible language	. 97
(C16007) Usage of incompatible operators/functions	. 97
(C16008) Usage of incompatible operators on a record data-item	. 98
Flow Chart Checks	99
(C17001) Missing actual values for parameters	. 99
(C17003) Elements with incorrect or incomplete attribute definitions	. 99
(C17004) Elements with non-unique attribute definitions	100
(C17005) Elements are not referenced in Statemate expressions and definitions	100
(C17007)Elements using redundant context variables	101
(C17009) Elements that could be defined lower in the hierarchy of charts	101
(C17011)Elements that reference unnamed boxes	102
(C17013) Elements containing references to components of non-array elements	102
(C17015) Elements containing comparisons of unions: (not supported in Code Generation)	103
(C17017) Transitions with incomplete source definition	103

viii Check Model Guide

(C17019) Transitions with incomplete target definition1	04
(C17025) States without incoming transitions	04
(C17045) Unresolved elements	04
(C17049) The tested chart is a definition with empty top-level box	05
(C17051) Instance off-page connectors without a matching definition off-page connector 1	05
(C17053) "In" parameters not used in the chart1	05
(C17055) "Out" parameters not affected (generated or modified) in the chart	06
(C17057) Elements that are used in the chart but are neither "in" parameter not affected (generated or modified) internally	06
(C17058) Elements affected (generated or modified) by the chart but are neither "out" parameter not used internally	07
(C17059) "In parameters affected (generated or modified) in the chart1	07
(C17060) "Out" parameters used in the chart1	08
(C17061) data elements with incomplete type definition1	08
(C17063) Constant parameter arrays with incomplete length definition	08
(C17065) Defined elements that can be merged with elements from ancestor charts	09
(C17071) The tested statechart contains actions, events, or conditions related to activities . 1	09
(C17075) Elements overriding global definition	10
(C17077) The test flowchart contains no flow-boxes1	10
(C17079) Subroutines not implemented in any language	11
(C17081) Elements containing triggers that use functions with potential side affects 1	11
(C17083) Subroutines containing parameters defined as a nonunique User-defined type 1	12
(C17085) Enumerated Types with nonunique value names1	12
(C17086) Data-Elements with Enumerated Value names1	13
(C17087) Local variables that are not used1	13
(C17089) Local variables used but not affected (generate or modified)1	14
(C17091) Local variables affected (generated or modified) but not used1	14
(C17093) Textual subroutines using uninitialized local variables1	15
(C17095) Textual subroutines using redundant local variables	15
(C17097) Subroutines containing wrong usage of parameters or globals1	16
(C17099) Subroutines with incomplete type definition	16
(C17101) Local variables not used in the subroutine1	17
(C17103) Elements with illegal "Selected Implementation"	17

Statemate ix

(C17105) Elements containing a truth table with empty default	. 118
(C17107) Elements containing a truth table with empty cells	. 118
(C17108) Elements containing a truth table with no inputs	. 119
(C17109) "when others" not last in case structure	. 119
(C17111) Switch/case structure is missing default entry	. 120
(C18000) Compound boxes with no start arrow and not default transition	. 120
(C18001) Compound boxes with no end connector	. 121
(C18002) Arrows crossing box boundaries	. 121
(C18003) Loops in element definition	. 122
(C18004) Aliases defined as non variable or non bit-array	. 122
(C18005) Arrays with an out of range index	. 123
(C18007) Arrays with indices in reverse order	. 123
(C18009) Constants in inconsistent definition	. 124
(C18010) Data elements defined as arrays of bit	. 124
(C18011) Elements using uninitialized context variables	. 125
(C18013) Elements containing infinite while loops	. 125
(C18015) Elements containing for loops with erroneous range indices	. 126
(C18017) Numeric expressions using bit-arrays longer than 32 bits	. 126
(C18019) Expressions containing operation between arrays with unequal length	. 127
(C18021) Loops in index definition	. 127
(C18023) Defined data elements that are used incorrectly	. 128
(C18025) Data elements without type definition that are used inconsistently	. 129
(C18027) Predefined Statemate functions that are used incorrectly	. 129
(C18029) Subroutines that are used incorrectly	. 130
(C18031) Decision box(es) with same boolean value on both exiting arrows	. 130
(C18033) Default transitions with illegal sources	. 131
(C18043) The tested statechart has multiple top-level states and no default entrance	. 132
(C18045) Instance off-page connectors with same name as in-page connector	. 132
(C18047) Multiple instance off-page connectors with conflicting arrow directions	. 133
(C18049) Definition off-page connectors with same name as in-page connectors	. 134
(C18051) Definition off-page connectors with conflicting arrow directions in instance	
off-page connector	. 135

x Check Model Guide

(C18053) Generic instances with inconsistent parameter binding	. 136
(C18057) Combinational elements aliases of registered elements or vice versa	. 136
(C18061) Elements using field references that do not appear in the record/union definition .	. 137
(C18062) Elements erroneously using field references	. 137
(C18063) Formal parameters whose data-type is not global	. 138
(C18065) Actual binding whose data-type is not global	. 138
(C18067) Empty Records/Unions	. 139
(C18075) Elements containing out of range assignments of enumerated values	. 139
(C18077) procedures/Functions that are used incorrectly	. 140
(C18079) Callback procedures that are used/defined incorrectly	. 140
(C18081) Elements containing subroutine calls with conflicting length of parameters	. 141
(C18085) Elements not declared as parameters or as variables	. 141
(C18087) Local variables overriding parameters or global definitions	. 142
(C18089) Subroutine using recursive calls	. 142
(C18091) Subroutines using elements not declared as parameters, local-variables, or	
globals	
(C18093) Subroutines that contain references to activities	
(C18095) Subroutines with illegal parameter type or return type	
(C18097) Subroutines with illegal local variable type	
(C18099) Local variables with illegal type	
(C18101) Subroutines with illegal/missing return command	. 146
(C18103) Subroutines that call other subroutines whose global elements are missing from the calling subroutine definition	. 146
(C18105) Subroutines with local variables/parameters overriding parameters/globals	
(C18107) Subroutine with illegal combination of type and implementation	
(C18109) Elements containing a truth table with illegal factorization structure	
(C18111) Elements containing a truth table with illegal combination of inputs	
(C18113) Elements containing a truth table with illegal combination of outputs	. 149
(C18115) Elements containing out of range integer/real assignments	. 149
(C18117) Switch/Case structure contains more than one default entry	. 150
(C18119) Illegal switch structure: contains conditional break	. 151
(C18121) Illegal switch structure: non-unique selected entries	. 152
(C18123) Inconsistent initial value	. 152

Statemate xi

(C18125) Inconsistent range definition	. 153
(C18127) Empty information-flows	. 155
(C19000) Events(s), 'Its Task' is defined as 'default'	. 155
(C19001) Events marked as 'Task Event' are not connected with ENTENDED Task	. 156
(C19002) Either 'send' or receive' are operated on non-message elements	. 156
(C19003) Either 'get' or 'release', are operated on non-resource elements	. 157
(C19004) Data-items or/and conditions, mapping to external symbol, which is not unique	. 157
(C19005) Operands in expression, defined neither as double-buffered nor as having buffered access mode	158
(C19006) Multiple events, that are 'Task Event', with the same 'Its Task' and the same 'Event Mask'	158
(C19007) Events that their its task is not appropriate	. 159
(C19008) Event(s), that are not 'Task Event", used in flowchart	. 159
(C19009) Derived events that their its task is not appropriate	. 159
(C19010) Elements unnecessarily defined as double-buffered	. 160
(C20003) Usage of incompatible operators/functions	. 160
(C20004) Usage of incompatible operators on a record data-item	. 161
Activity Chart Checks	163
Activity Chart Checks	
(C3001) Loops in element definition	. 163
(C3001) Loops in element definition	163 164
(C3001) Loops in element definition	163 164 164
(C3001) Loops in element definition	163 164 164 165
(C3001) Loops in element definition	163 164 164 165 166
(C3001) Loops in element definition (C3003) Aliases defined as non variable or non bit-array (C3005) Arrays with an out of range index (C3007) Arrays with indices in reverse order (C3009) Constants with inconsistent definition (C3010) Data elements defined as arrays of bit	163 164 164 165 166
(C3001) Loops in element definition	163 164 165 166 166
(C3001) Loops in element definition (C3003) Aliases defined as non variable or non bit-array (C3005) Arrays with an out of range index (C3007) Arrays with indices in reverse order (C3009) Constants with inconsistent definition (C3010) Data elements defined as arrays of bit (C3011) Elements using uninitialized context variables	163 164 165 166 166 167
(C3001) Loops in element definition (C3003) Aliases defined as non variable or non bit-array (C3005) Arrays with an out of range index (C3007) Arrays with indices in reverse order (C3009) Constants with inconsistent definition (C3010) Data elements defined as arrays of bit (C3011) Elements using uninitialized context variables (C3013) Elements containing infinite While Loops (C3015) Elements containing For Loops with erroneous range indices	163 164 165 166 167 168
(C3001) Loops in element definition (C3003) Aliases defined as non variable or non bit-array (C3005) Arrays with an out of range index (C3007) Arrays with indices in reverse order (C3009) Constants with inconsistent definition (C3010) Data elements defined as arrays of bit (C3011) Elements using uninitialized context variables (C3013) Elements containing infinite While Loops	163 164 165 166 167 168 169
(C3001) Loops in element definition (C3003) Aliases defined as non variable or non bit-array (C3005) Arrays with an out of range index (C3007) Arrays with indices in reverse order (C3009) Constants with inconsistent definition (C3010) Data elements defined as arrays of bit (C3011) Elements using uninitialized context variables (C3013) Elements containing infinite While Loops (C3015) Elements containing For Loops with erroneous range indices (C3017) Numeric expressions using bit-arrays longer than 32 bits	163 164 165 166 167 168 169
(C3001) Loops in element definition (C3003) Aliases defined as non variable or non bit-array (C3005) Arrays with an out of range index (C3007) Arrays with indices in reverse order (C3009) Constants with inconsistent definition (C3010) Data elements defined as arrays of bit (C3011) Elements using uninitialized context variables (C3013) Elements containing infinite While Loops (C3015) Elements containing For Loops with erroneous range indices (C3017) Numeric expressions using bit-arrays longer than 32 bits (C3019) Expressions containing operations between arrays with unequal length.	163 164 165 166 167 168 169 170
(C3001) Loops in element definition (C3003) Aliases defined as non variable or non bit-array (C3005) Arrays with an out of range index (C3007) Arrays with indices in reverse order (C3009) Constants with inconsistent definition (C3010) Data elements defined as arrays of bit (C3011) Elements using uninitialized context variables (C3013) Elements containing infinite While Loops (C3015) Elements containing For Loops with erroneous range indices (C3017) Numeric expressions using bit-arrays longer than 32 bits (C3019) Expressions containing operations between arrays with unequal length (C3021) Loops in index definition	163 164 165 166 166 169 169 170

xii Check Model Guide

(C3027) Predefined functions that are used incorrectly	. 173
(C3029) User functions that are used inconsistently	. 174
(C3031) Loops in compound flow-lines	. 175
(C3033) Compound flow-lines with identical sources and targets	. 176
(C3035) Flow-line segments with illegal joints	. 177
(C3037) Flow-lines between data-stores	. 178
(C3039) Flow-lines between external activities	. 179
(C3041) Conflicting labels on flow-line components	. 180
(C3043) Composition connectors with multiple entrances and multiple exits	. 181
(C3045) Instance off-page connectors with same name as in-page connector	. 181
(C3047) Multiple instance off-page connectors with conflicting arrow directions	. 183
(C3049) Definition off-page connectors with same name as in-page connector	. 184
(C3051) Definition off-page connectors with conflicting arrow directions in instance off-page connector	. 184
(C3053) Elements that flow to/from instance with contradicting source/target name in definition chart	. 185
(C3055) Elements that flow to/from definition with contradicting source/target name in instance chart	. 187
(C3059) Generic instances with inconsistent parameter binding	. 188
(C3061) Controlled-termination activities that contain stop action	. 189
(C3063) Self-termination activities that do not contain stop action	. 189
(C3065) Combinational elements aliases of registered elements or vice versa	. 190
(C3067) Combinational elements assigned a value multiple times in the same entity	. 191
(C3069) Elements using field references that do not appear in the record / union definition	. 192
(C3070) Elements erroneously using field references	. 193
(C3071) Formal parameters whose data-type is not global	. 193
(C3073) Actual binding whose data-type is not global	. 194
(C3075) Empty Records/Unions	. 194
(C3077) Non-generic instance blocks with explicit ports	. 195
(C3079) Blocks containing multiple ports with same name	. 195
(C3081) Bus/Signal flowing between two "in ports"	. 195
(C3083) Bus/Signal flowing between two "out ports"	. 196
(C3085) Sub-types that conflict with enumerated type definition	. 196

Statemate xiii

(C3087) Tasks/procedures that are used incorrectly	. 197
(C3089) Elements containing out-of-range assignments of enumerated values	. 198
(C3091) Procedures/Functions that are used incorrectly	. 199
(C3093) External activities in generic chart with "User-Added Code Bindings"	. 200
(C3095) Callback procedures that are used/defined incorrectly	. 201
(C3097) Elements containing subroutine calls with conflicting length of parameters	. 202
(C3099) Subroutines using recursive calls	. 203
(C3101) Subroutines that are used incorrectly	. 204
(C3105) Subroutines that contain references to activities	. 205
(C3107) Subroutines with illegal parameter type or return type	. 206
(C3109) Subroutines with illegal local variables type	. 207
(C3111) Subroutines with illegal/missing RETURN command	. 208
(C3113) Subroutines that call other subroutines whose global elements are missing from the calling subroutine definition	. 208
(C3115) Subroutines with local variables/parameters overriding parameters/globals	. 209
(C3117) Subroutines with illegal combination of type and implementation	. 209
(C3119) Elements containing a truth table with illegal factorization structure	. 210
(C3121) Elements containing a truth table with illegal combination of outputs	. 212
(C3123) Elements containing a truth table with illegal combination of inputs	. 213
(C3125) Elements containing out of range integer/real assignments	. 214
(C3127) Activities that contain more than one control activity	. 214
(C3129) Activities that contain sub-activities with the same name	. 216
(C3131) Illegal usage of components	. 217
(C3133) Instance components with illegal port bindings	. 217
(C3135) Continuous instances with inconsistent parameter binding	. 218
(C3137) Illegal switch structure contains conditional break	. 219
(C3138) Switch/Case structure contain more than one default entry	. 220
(C3138) Switch/Case structure contains more than one default entry	. 221
(C3139) Illegal switch structure: non-unique selected entries	. 222
(C3141) Inconsistent initial value	. 223
(C3143) Inconsistent range definition	. 224
(C3145) Empty information-flows	. 226

xiv Check Model Guide

(C4001) Empty information-flows	. 227
(C4003) Missing actual values for parameters	. 227
(C4005) Elements with incomplete attribute definitions	. 227
(C4006) Elements with non-unique attribute definitions	. 228
(C4007) Elements that are not referenced	. 228
(C4009) Elements using redundant context variables	. 229
(C4011) Elements that could be defined lower in the hierarchy of charts	. 230
(C4013) Elements containing references to components of non-array elements	. 231
(C4015) Elements containing comparisons of unions: (not supported in Code Generation.	. 231
(C4017) Unlabeled compound flow-lines	. 232
(C4019) Unlabeled flow-lines entering or exiting composition connectors	. 233
(C4020) Arrows not a component of any compound data-flow	. 233
(C4021) Flow-lines with incomplete source definition	. 234
(C4023) Flow-lines with incomplete target definition	. 235
(C4025) Compound flow-lines with identical sources	. 236
(C4027) Compound flow-lines with identical targets	. 237
(C4029) Basic activities without any output	. 238
(C4031) Data-stores without incoming flow-lines or without outgoing flow-lines	. 239
(C4033) Activities with a single subactivity or data-store	. 240
(C4035) Activities containing "to-control" connector without control-activity	. 240
(C4037) Composition connectors with illegally located sources or targets	. 241
(C4039) Isolated connectors	. 241
(C4041) Connectors with an entrance and no exit	. 242
(C4043) Connectors with an exit and no entrance	. 242
(C4045) Junction or composition connectors with a single entrance and a single exit	. 243
(C4047) Composition connectors with missing flow elements	. 244
(C4048) Unresolved elements	. 245
(C4049) The tested chart is a definition chart with multiple top-level boxes	. 246
(C4050) The tested chart is a definition chart with empty top-level box	. 246
(C4051) Instance off-page connectors without a matching definition off-page connector	. 247
(C4052) In parameters not used in the chart	. 248
(C4053) Out parameters not affected (generated or modified) in the chart	. 248

Statemate xv

(C4054) In parameters not used in the chart24	9
(C4055) Out parameters not affected in the chart24	9
(C4056) In parameters affected in the chart	9
(C4057) Out parameters used in the chart25	0
(C4058) Elements that flow from/to instance without a matching flow in definition chart 25	0
(C4059) Elements that flow from/to definition without a matching flow in instance chart 25	2
(C4061) Elements that are input to an activity and output of another activity without a flow-line between the two activities	3
(C4063) Actual parameters not flowing to/from generic instance25	4
(C4065) Elements that flow to/from generic instance but are not used as actual parameters 25	5
(C4067) External elements not declared as formal parameters25	6
(C4069) Formal parameters not appearing on external flow-lines	6
(C4071) Elements affected by an activity but are neither used internally nor output25	7
(C4073) Elements that are used by an activity but are neither input nor affected internally 25	8
(C4075) Elements output from activity that are not affected internally	9
(C4076) Flow of empty Information flow	0
(C4077) Elements input to activity that are not used internally	0
(C4079) Data elements with incomplete type definition	1
(C4081) Constant parameter arrays with incomplete length definition	1
(C4083) Defined elements that can be merged with elements from ancestor charts 26	3
(C4085) Activities whose mini-specs contain `started' trigger or `stop' action (in HW style) . 26	3
(C4087) Procedure-like or self-terminated activities (in HW style)	4
(C4089) Activities with combinational assignments	4
(C4091) The tested activity chart contains no activities	4
(C4093) Elements overriding global definitions	5
(C4095) Subroutines not implemented in any language	5
(C4097) Elements containing triggers that use functions with potential side effects 26	6
(C4099) Textual subroutines using uninitialized local variables	7
(C4101) Textual subroutines using redundant local variables	8
(C4103) Subroutines containing parameters defined as a non-unique user-defined type 26	9
(C4105) Enumerated types with non-unique value names	9
(C4106) Data-Elements with Enumerated Value names27	0

xvi Check Model Guide

(C4107) Subroutines containing wrong usage of parameters or globals	270
(C4109) Subroutines with incomplete type definition	271
(C4111) Local variable not used in the subroutine	271
(C4113) Elements with illegal "Selected Implementation"	272
(C4115) Elements containing a truth table with empty default row	272
(C4117) Elements containing a truth table with empty cells	273
(C4118) Elements containing a truth table with no inputs	273
(C4119) Activities with attribute TRANSPARENT_LEVEL set to ON which are not instances of an off-page activity chart	274
(C4121) Continuous instances with Algebraic loops	275
(C4123) Actual port binding not flowing to/from continuous diagram instance	276
(C4125) Elements that flow to/from continuous instance but are not used as actual parameters	276
(C4129) "When others" not last in case structure	277
(C4131) Switch/Case structure missing default entry	278
(C4132) Elements input to router that are not output	279
(C4133) Elements output from router that are not input	280
(C4135) Elements that flow from/to router without a matching flow in descendant chart	281
(C4137) Elements that flow from/to router without a matching flow in ancestor chart	282
(C4139) Elements that flow from/to instance without a matching flow in descendant chart	283
(C4141) Elements that flow from/to definition chart without a matching flow in ancestor chart	283
(C4143) Elements flowing to router from basic activity without flowing from the router to another target	284
(C4145) Elements flowing from router to basic activity without flowing to the router from another source	284
(C13000) Events marked as 'Task Event' are not connected with EXTENDED Task	285
(C13001) Multiple tasks with the same priority	285
(C13002) Nested tasks	286
(C13003) Event(s), 'Its Task' is defined as default	286
(C13004) Either 'send' or 'receive' are operated on non-message elements	286
(C13005) Either 'get' or 'release' are operated on non-resource elements	287
(C13006) Data-items or/and conditions, mapping to external symbol, which is not unique	287

Statemate xvii

(C13007) Operands in expressions, defined neither as double-buffered nor as having buffered access mode
(C13008) Multiple events, that are 'Task Event', with the same 'Its Task' and the same 'Event Mask'
(C13009) Events that their its task is not appropriate
(C13010) Derived events that their task is not appropriate289
(C13011) Elements unnecessary defined as double-buffered
(C14002) Functions implemented with incompatible language
(C14006) Usage of incompatible operators/functions
(C14007) Usage of incompatible operators on a record data-item291
Module Chart Checks
(C5001) Loops in element definition
(C5003) Aliases defined as non variable or non bit-array
(C5005) Arrays with an out of range index294
(C5007) Arrays with indices in reverse order
(C5009) Constants with inconsistent definition
(C5010) Data elements defined as arrays of bit
(C5011) Elements using uninitialized context variables
(C5013) Elements containing infinite While Loops297
(C5015) Elements containing For Loops with erroneous range indices
(C5017) Numeric expressions using bit-arrays longer than 32 bits
(C5019) Expressions containing operation between arrays with unequal length298
(C5021) Loops in index definition299
(C5023) Defined data elements that are used incorrectly
(C5025) Data elements without type definition that are used inconsistently300
(C5027) Predefined Statemate functions that are used incorrectly300
(C5029) Subroutines that are used incorrectly301
(C5031) Loops in compound flow-lines301
(C5033) Compound flow-lines with identical sources and targets302
(C5035) Flow-line segments with illegal joints
(C5037) Flow-lines between storage modules
(C5039) Flow-lines between environment modules

xviii Check Model Guide

(C5041) Conflicting labels on flow-line components	. 303
(C5043) Composition connectors with multiple entrances and multiple exits	. 303
(C5045) Instance off-page connectors with same name as in-page connector	. 304
(C5047) Multiple instance off-page connectors with conflicting arrow directions	. 304
(C5049) Definition off-page connectors with same name as in-page connector	. 305
(C5051) Definition off-page connectors with conflicting arrow directions in instance off-page connector	. 305
(C5053) Elements that flow to/from instance with contradicting source/target name in efinition chart	. 306
(C5055) Elements that flow to/from definition with contradicting source/target name in instance chart	. 306
(C5057) Instance modules with contradicting information in definition module	. 307
(C5059) Generic instances with inconsistent parameter binding	. 307
(C5061) Elements using field references that do not appear in the record / union definition	. 308
(C5062) Elements erroneously using field references	. 308
(C5063) Formal parameters whose data-type is not global	. 309
(C5065) Actual binding whose data-type is not global	. 309
(C5067) Empty Records/Unions	. 310
(C5069) Sub-types that conflict with enumerated type definition	. 310
(C5071) Tasks/Procedures that are used incorrectly	. 311
(C5075) Elements containing out of range assignments of enumerated values	. 312
(C5077) Procedures/functions that are used incorrectly	. 312
(C5079) Callback procedures that are used/defined incorrectly	. 313
(C5081) Elements containing subroutine calls with conflicting length of parameters	. 314
(C5083) Subroutines using recursive calls	. 314
(C5085) Subroutines using element not declared as parameters, local variables or globals	. 315
(C5087) Subroutines that contain references to activities	. 316
(C5089) Subroutines with illegal parameter type or return type	. 316
(C5091) Subroutines with illegal local variables type	. 317
(C5093) Subroutines with illegal/missing RETURN command	. 318
(C5095) Subroutines that call other subroutines whose global elements are missing from the calling subroutine definition	. 318
(C5097) Subroutines with local variables/parameters overriding parameters/globals	040

Statemate xix

(C5099) Subroutines with illegal combination of type and implementation	319
(C5101) Elements containing a truth table with illegal factorization structure	320
(C5103) Elements containing a truth table with illegal combination of inputs	320
(C5105) Elements containing a truth table with illegal combination of outputs	321
(C5107) Elements containing out of range integer/real assignments	321
(C5109) Inconsistent initial value	322
(C5111) Inconsistent range definition	322
(C5113) Empty information-flows	324
(C6001) Empty information-flows	325
(C6003) Missing actual values for parameters	325
(C6005) Elements with incorrect or incomplete attribute definitions	326
(C6006) Elements with non-unique attribute definitions	326
(C6007) Elements that are never referenced	326
(C6009) Elements using redundant context variables	327
(C6011) Elements that could be defined lower in the hierarchy of charts	327
(C6013) Elements containing references to components of non-array elements	328
(C6015) Elements containing comparisons of unions: (not supported in Code Generation	on) . 328
(C6017) Unlabeled compound flow-lines	329
(C6019) Unlabeled flow-lines entering or exiting composition connectors	329
(C6021) Flow-lines with incomplete source definition	329
(C6023) Flow-lines with incomplete target definition	330
(C6025) Compound flow-lines with identical sources	330
(C6027) Compound flow-lines with identical targets	330
(C6029) Composition connectors with illegally located sources or targets	331
(C6031) Isolated connectors	331
(C6033) Connectors with an entrance and no exit	331
(C6035) Connectors with an exit and no entrance	332
(C6037) Junction or composition connectors with a single entrance and a single exit	332
(C6039) Composition connectors with missing flow elements	333
(C6041) Unresolved elements	333
(C6043) The tested chart is a definition chart with multiple top-level boxes	334
(C6045) The tested chart is a definition chart with empty top-level box	334

xx Check Model Guide

(C6047) Instance off-page connectors without a matching definition off-page connector 3	335
(C6049) Elements that flow from/to instance without a matching flow in definition chart 3	335
(C6051) Elements that flow from/to definition without a matching flow in instance chart 3	336
(C6053) Actual parameters not flowing to/from generic instance	336
(C6055) Elements that flow to/from generic instance but are not used as actual parameters 3	337
(C6057) External elements not declared as formal parameters	337
(C6059) Formal parameters not appearing on external flow-lines	338
(C6061) Data elements with incomplete type definition	338
(C6063) Constant parameter arrays with incomplete length definition	339
(C6065) Defined elements that can be merged with elements from ancestor charts	339
(C6067) The tested Module chart contains no modules	340
(C6069) Elements overriding global definitions	340
(C6071) Subroutines not implemented in any language	341
(C6073) Subroutine parameters of a non-unique user-defined type	341
(C6075) Enumerated types with non-unique user-defined type	342
(C6076) Data-Elements with Enumerated Value names	342
(C6077) Textual subroutines using uninitialized local variables	343
(C6079) Textual subroutine using redundant local variables	344
(C6081) Subroutines containing wrong usage of parameters or globals	344
(C6083) Subroutines with incomplete type definition	345
(C6085) Local variables not used in the subroutine	345
(C6087) Elements with illegal "Selected Implementation"	346
(C6089) Elements containing a truth table with empty default row	346
(C6091) Elements containing a truth table with empty cells	347
(C6093) Elements containing a truth table with no inputs	347
Global Definition Set Checks	49
(C7001) Elements with incorrect or incomplete attribute definitions	
C7002) Elements containing references to components of non-array elements	
(C7003) The tested global definition set contains no elements	
(C7004) Elements that are not referenced in Statemate Expressions and Definitions	
(C7005) Unresolved elements	

Statemate xxi

(C7006) Elements with non-unique attribute definitions	. 351
(C7007) Data elements with incomplete type definition	. 351
(C7009) Subroutines not implemented in any language	. 351
(C7011) Subroutines containing parameters defined as a non-unique User-defined type	352
(C7013) Enumerated types with non-unique value names	. 352
(C7014) Data-Elements with Enumerated Value names	. 353
(C7015) Textual subroutines using uninitialized local variables	. 353
(C7017) Textual subroutines using redundant local variables	. 354
(C7019) Subroutines containing wrong usage of parameters or globals	354
(C7020) Subroutines with incomplete type definition	. 355
(C7021) Local variables not used in the subroutine	. 355
(C7022) Elements containing a truth table with no inputs	. 356
(C7023) Elements with illegal "Selected Implementation"	. 356
(C7024) Elements containing a truth table with empty default row	. 357
(C7025) Elements containing a truth table with empty cells	. 357
(C7101) Loops in element definition	. 358
(C7103) Arrays with indices in reverse order	. 358
(C7105) Constants with inconsistent definition	. 359
(C7106) Data elements defined as arrays of bits	. 359
(C7107) Defined data elements that are used incorrectly	. 360
(C7109) Data elements without type definition that are used inconsistently	. 360
(C7110) Subroutines that are used incorrectly	. 361
(C7111) Elements having multiple definitions	. 362
(C7112) Elements using field references that do not appear in the record/union definition.	. 362
(C7113) Empty Records/Unions	. 362
(C7114) Elements erroneously using field references	. 363
(C7116) Tasks/Procedures that are used incorrectly	. 363
(C7119) Elements containing subroutine calls with conflicting length of parameters	. 364
(C7121) Subroutines using recursive calls	. 364
(C7123) Subroutines using elements not declared as parameters, local variables, or	
globals	
(C7125) Subroutines that contain references to activities	. 365

xxii Check Model Guide

(C7127) Subroutines with illegal parameter type or return type	. 366
(C7129) Subroutines with illegal local variables type	. 367
(C7131) Subroutines with illegal/missing RETURN command	. 367
(C7133) Subroutines with local variables/parameters overriding parameters/globals	. 368
(C7134) Subroutines with illegal combination of type and implementation	. 368
(C7135) Elements containing a truth table with illegal factorization structure	. 369
(C7136) Elements containing a truth table with illegal combination of inputs	. 369
(C7137) Elements containing a truth table with illegal combination of outputs	. 370
(C7139) Elements containing out of range integer/real assignments	. 370
(C7141) Inconsistent initial value	371
(C7143) Inconsistent range definition	371
(C7145) Empty information-flows	. 373
Sequence Diagram Checks	375
(C7801) Unlabeled message-lines	
(C7802) Message-lines with incomplete source definition	
(C7803) Message-lines with incomplete target definition	
(C7804) Unlabeled timing constraints	
(C7805) Life-Lines without any input or output	
(C7806) The tested sequence-diagram contains no life-lines	
(C7807) Unresolved elements	
Statechart and Activity Chart Relation Checks	379
(C7201) The control activity is not connected to a statechart	. 379
(C7203) The control activity is connected to an unresolved statechart	. 379
(C7205) Unresolved elements	. 380
(C7207) Input elements not used in the statechart	. 380
(C7209) Output elements not affected by the statechart	. 380
(C7211) Elements that are used in a statechart but are neither input nor affected internally	. 381
(C7213) Elements affected by the statechart that are neither used nor output	. 381
(C7215) Elements affected and used in the statechart but are neither input nor output \dots	. 382
(C7217) Subactivities not activated by the statechart	. 382
(C7219) Missing termination connector in the statechart of a self-terminated activity	. 383

Statemate xxiii

(C7221) Controlled-termination subactivities that are not stopped by the statechart	383
(C7223) Procedure-like subactivities that are stopped by the statechart	384
(C7225) Activities suspended by the Statechart but not resumed, or vice versa	384
(C7227) Empty controlling statechart	385
(C7301) Controlled-termination subactivities of self- terminating activity	385
(C7303) Elements containing references to transparent activities	386
Activity and Module Chart Relation Checks	387
(C7401) Unresolved elements	387
(C7403) Elements that flow in the activity chart without corresponding flow in the module chart	388
(C7405) Elements that flow in the module chart without corresponding flow in the activity	388
(C7407) Basic activities not allocated to any module	389
(C7409) Data-stores not allocated to any module	389
(C7411) Basic modules to which no activity or data-store is allocated	389
(C7501) Activities or data-stores whose allocation in modules violates the hierarchy rules . 3	390
Index	391

xxiv Check Model Guide

Using the Check Model Tool

The Check Model tool is an error-handling tool that enables you to check for errors and warnings in Statemate models. While designing model charts and diagrams, the Statemate graphical editors handle simple, syntactical errors. Use Check Model to both detect and resolve more complex errors in relational elements of models.

Check Model performs the following types of checks:

- Correctness—Checks for inconsistencies in the model. Correctness checks return errors.
- Completeness—Checks for redundancy and incompleteness in the model. Completeness checks return warnings.
- **Design**—Checks for design problems in the model. This type of check is available in Statemate extended mode. Design checks return warnings.
- Statemate MicroC Compatibility —Reports on Statemate features used that are not supported in MicroC code generation.

Correctness checks detect illegal situations regarded as errors, whereas most completeness checks warn of possible oversights in your System Under Design specifications. Some completeness warnings might have minimal or no impact on a model's overall design or the behavior of a system.

This section describes how to check Statemate models using the Check Model tool. The topics are as follows:

- Performing a Check on a Single Chart
- Creating Check Model Profiles
- Customizing Check Model Profiles
- Analyzing Results and Fixing Errors
- Enabling and Disabling Checks
- Check Model Test Settings File

Statemate 1

Performing a Check on a Single Chart

At any stage during your work on an individual chart, you can easily run Check Model. Best practices advise running Check Model frequently during the design process to ensure that errors are caught before models become too complex and errors compound.

To check an individual chart, do the following:

- 1. Open the chart within its graphic editor.
- 2. Select Tools > Check Model.

Check Model runs a check on the chart and all its elements and reports the number of errors in correctness or warnings in completeness in the **Messages** field. In addition, a list of check names and numbers for erroneous elements open in a text editor.

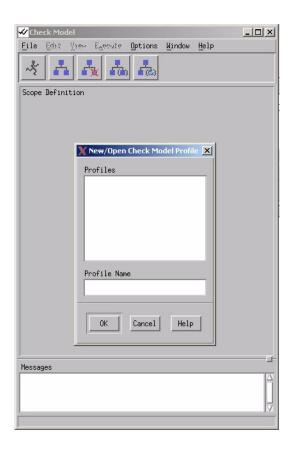
Creating Check Model Profiles

Check Model enables you to create a configuration of charts and diagrams to check and recheck by using profiles. Each Check Model profile displays the scope of all the charts and diagrams to be checked.

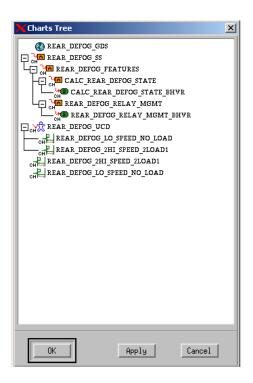
To create a Check Model profile, do the following:

- 1. Open the Check Model tool, then select **File** > **New Profile**. The New Check Model Profile dialog box opens.
- 2. Enter a Name for the profile, then click **OK**.
- 3. Click Add Selected Chart with Descendants to Profile . The Charts Tree dialog box opens. See the following figure.
- **4.** Select the **names** of the charts you want to check in the chart tree. To include additional charts within a profile's scope, even if those charts are not hierarchically related, select the chart names from the chart tree.
- **5.** Click **OK**. The Charts Tree dialog box closes.
- 6. Select File > Save.

2 Check Model Guide



Statemate 3



Customizing Check Model Profiles

To delete charts from a profile's scope, select the chart name and click **Remove Selected Objects from Profile**. The profile editor removes the selected chart and all its children charts from the profile.

Exclude from Check Model Scope

Exclude from Scope allows trimming of the activity chart's hierarchy at a defined activity chart. The result is a scope that includes only a part of the model hierarchy.

The activity chart that was excluded from the scope is marked with a special icon and does not show any of its descendants.

To exclude and activity chart from the scope, select **Edit > Exclude from Scope**.

To include the activity chart back into the scope, select **Edit > Include in Scope**.

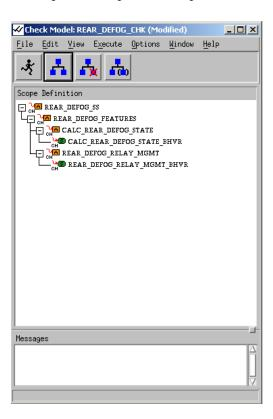
4 Check Model Guide

Performing a Check on a Profile

Statemate enables you to check multiple charts and diagrams, and the relation of their elements, using the Check Model profile.

To perform a check on a configuration of charts in a model, do the following:

1. Create a new profile or open a saved profile of the charts you want to check.

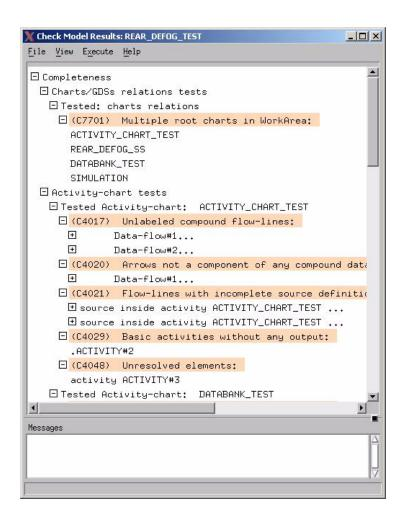


2. Click Execute Current Check Model Profile 👌

The Check Model Results window opens (see the following figure) and reports correctness errors and completeness warnings for specific elements, listed by check number and name.

To sort the results, select **View** > **Sort**.

Statemate 5

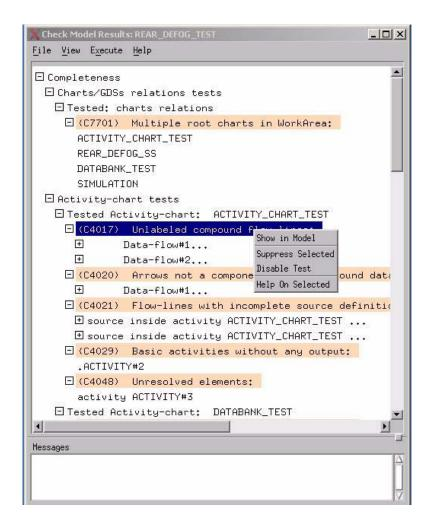


Analyzing Results and Fixing Errors

The **Check Model Results** window reports correctness errors and completeness warnings for model elements by check number and name. After running a check, Check Model lists the erroneous element and its location in the model for each error.

You can examine and edit the properties of these erroneous elements through the Check Model Results window by right-clicking on the element name and clicking **Properties** or opening the graphic editor or property in which it appears.

6 Check Model Guide



For descriptions of each Check Model check by chart and chart relation, see the following sections:

- ◆ Charts and GDS Relation Checks
- Statechart Checks
- Activity Chart Checks
- Module Chart Checks
- ◆ Global Definition Set Checks
- ◆ Sequence Diagram Checks
- ◆ Statechart and Activity Chart Relation Checks
- Activity and Module Chart Relation Checks

Statemate 7

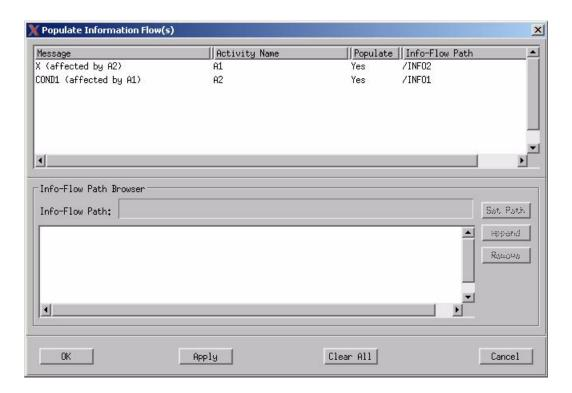
Automatic Population of Info-Flow

This feature enables a quick resolution for the following check-model errors, using the check-model suggested actions mechanism:

- (C4071) Elements affected by an activity but are neither used internally nor output
- (C4073) Elements that are used by an activity but are neither input nor affected internally

When the tool is able to suggest an information-flow path resolving these errors, a new default action is offered on the error node, called Populate Information Flow(s).

To open the Populate Information Flow dialog box, right-click on the error node in the Check-Model tree view and select **Populate Information Flow(s)** > **Set Information Flow Path**. This dialog box enables you to define alternate information-flow paths to resolve the check-model error. When the dialog box opens, it displays the first possible path that resolves the error. You can modify this suggested information-flow path or select an alternate route.



To apply the default, suggested path, select **Populate Information Flow(s) > Set Default Path**.

8 Check Model Guide

Suppressing Check Model Checks

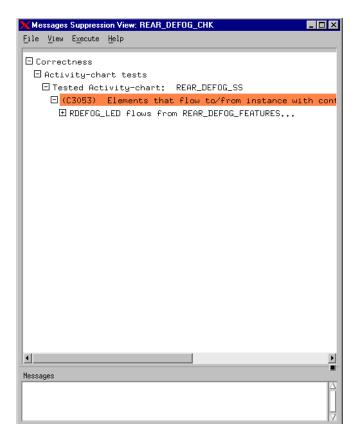
To further isolate which errors the tool reports, you can suppress selected errors from the report as follows:

- **1.** Execute a check on a model profile.
- 2. Right-click the check name or erroneous error, then select **Suppress Selected**.

Check Model runs an analysis on suppressed checks, but does not report them. Suppressed errors remain not visible in the report until you unsuppress them.

To view suppressed errors, select **View** > **Messages Suppression View** from the Check Model Results window (see the following figure).

To unsuppress a check or error, right-click and select **Unsuppress Selected**.



Statemate 9

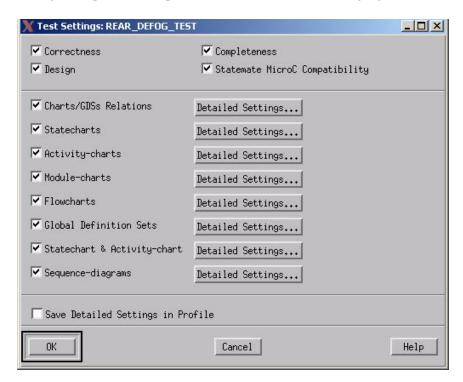
Enabling and Disabling Checks

To refine the focus of a scan for errors in a model, the Check Model tool provides the option of configuring which checks run in a given analysis. You can enable or disable any Check Model check, either for specified profiles or globally, for checks of all model elements within a project, by a user, or on a system.

Changing Settings for a Specific Profile

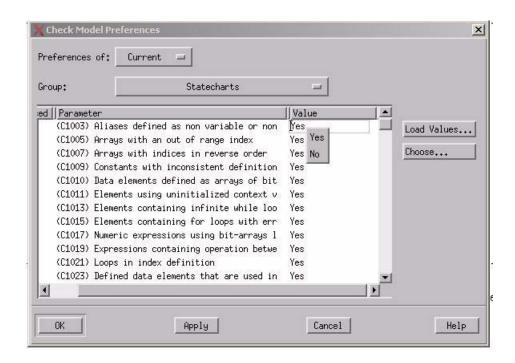
To set check options for a specific profile, follow these steps:

1. Open the profile in Check Model, then select **Options** > **Test Settings**. The Test Settings dialog box opens for the profile, as shown in the following figure.



- 2. Select the **type of check** to run and the **type of charts** to check.
- **3.** Disable and enable specific checks by clicking **Detailed Settings**, then selecting **Yes** or **No** in the **Value** column.

10 Check Model Guide



- **4.** Click **OK** to save your changes and close the dialog box.
- **5.** Select **Save Detailed Settings In Profile** to save the preferences for this specific profile without changing the preference settings in the User Check Model preferences.
- **6.** Click **OK** to dismiss the Test Settings dialog box.

Changing Global Settings

To set check preferences globally for all charts and diagrams, follow these steps:

1. From the Check Model profile, select **Options** > **Preferences Management**.

Alternatively, from the Statemate browser, select **Options** > **Preferences Management** > **Check Model** to open the Check Model Preferences dialog box.

- **2.** Select the environment for the configuration of your check preferences in the **Preferences** of drop-down menu. The possible options are as follows:
 - System—Retrieves the configuration for all checks set on a system
 - Project—Retrieves the configuration for all checks set within the currently selected project
 - User—Sets the configuration for all checks set by a user
 - **Default**—Resets the default configuration for all checks
 - Current—Displays the current preferences of the active window session

Note: System and Project settings are permission-sensitive.

- 3. Select the chart configuration you want to display from the Group drop-down menu
- **4.** Enable or disable checks in the Value column.
- 5. Click **Apply**, then **OK**.

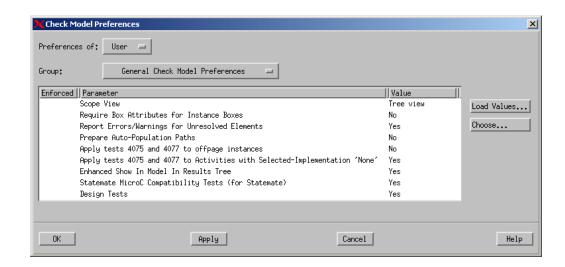
Note

System and Project preferences may be enforced (values cannot be changed by the user). This information is displayed in the Enforced column.

General Check Model Preferences

Check Model also provides a means so that the user can control some preferences that are not specific to any checks.

To access these preferences, select from the Main window **Project > Preference Management > Check Model**.



- Scope View controls the method that test results are displayed to the screen.
- Require Box Attributes for Instance Boxes:
 - Set to No when you want to eliminate the Check Model tests 6005, 4005, 2003, 17003 ("Elements with incorrect or incomplete attribute definitions") for instance boxes.
 - Set to Yes for the Check Model tool to check for box attributes also in instance boxes.
- Report Errors/Warnings for Unresolved Elements:
 - Set to Yes when you want the Check Model tool to report various Warnings and Errors regarding the element, according to the selected Check Model checks.
 - Set to No when you want the Check Model tool to report only those elements that are unresolved. No other Warnings or Errors are generated for the unresolved elements.

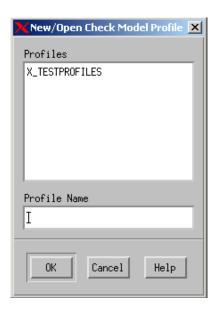
- **Prepare Auto-Population Paths** controls the calculation of the C4073/C4071 default-action (calculation of possible information flow paths) with a preference. In order to enable the feature of automatic population, set to **Yes**. The default value is **No**.
- Apply tests 4075 and 4077 to offpage instances controls whether or not to expand the following tests also for nonbasic activities (off-page):
 - (C4075) Elements output from activity that are not affected (generated or modified) internally.
 - (C4077) Elements input to activity that are not used internally.
- Apply tests 4075 and 4077 to Activities with Selected Implementation 'None' controls the execution of Check Model tests 4075 and 4077 for activities with Selected-Implementation 'None'. When set to No, tests 4075 and 4077 will not check activities with selected implementation 'None'. The default is Yes.
- Enhanced Show In Model In Results Tree controls the availability of the Show in Model option from the Check Model results tree for an enhanced list of tests.
- Statemate MicroC Compatibility Tests (for Statemate) controls the execution of Statemate MicroC compatibility tests in Statemate Classic. The default is No.
- Design Tests controls the execution of the "Design" tests of the Check Model tool. A new Check Model profile reads this preference and uses its value as the default value for the Design check box on the Test Settings dialog box (to open, select Options > Test Settings). The default is Yes.

Check Model Test Settings File

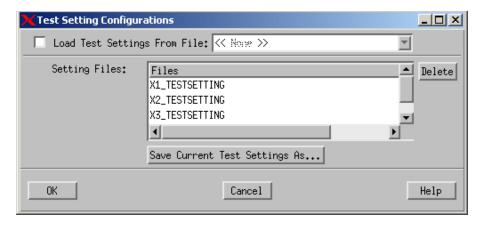
You can create and use Check-Model test-sets. Test-sets are files that define enabled/disabled Check-Model tests that are saved in the Statemate Preferences directory and are available for all users using that directory.

To manage test setting files, follow these steps:

- 1. Choose **Tools > Check Model** to open the Check Model dialog box and the New/Open Check Model Profile dialog box.
- 2. On the New/Open Check Model Profile dialog box, select a profile or create a new one, as shown in the following figure:



3. On the Check Model dialog box, choose **Options** > **Test Setting Configurations** to open the Test Settings Configuration dialog box, as shown in the following figure:



- **4.** Depending on what you want to do, you can:
 - Choose a test setting file from which to load test settings for the current session; click the **Load Test Settings From File** check box.
 - Save the current test settings (as defined on the Test Setting dialog box, which you open by choosing **Options** > **Test Settings**) as a test settings file; click the **Save Current Test Settings** As button.
 - Delete a test setting file; click **Delete**.

Charts and GDS Relation Checks

This section provides the Check Model checks for chart and Global Definition Set (GDS) relations. The checks are listed in numerical order:

(C7601) Loop in chart usage

Error In:

Correctness

Description:

There are generic/off-page charts whose usage of each other causes a loop.

Example:

AAA is an off-page chart used in a generic chart GGG; BBB is an off-page chart used in chart AAA. GGG (generic) is instantiated in chart BBB.

Erroneous Elements:

All charts in the loop

(C7603) Illegal usage type of charts

Error In:

Correctness

Description:

Charts that exist in the model are used as charts of another type.

Example:

Activity-chart AAA is used as an off-page chart of a state S@AAA. Generic chart GGG is used as an off-page chart S@GGG

Erroneous Elements:

Charts

(C7605) Multiple offpage instances

Error In:

Correctness

Description:

There are charts referenced as off-page charts of more than one box.

Example:

sss is a statechart. There are two states in the model using this statechart as an off-page chart, s1@sss and s2@sss.

Erroneous Elements:

Charts

(C7607) Inconsistent usage of chart

Error In:

Correctness

Description:

Charts that are not defined in the model are used inconsistently, both as off-page and generic, or in one place as a statechart and in another as an activity-chart.

Example:

sss does not exist in the model. There are two states in the model: s1@sss and s2<sss.

AAA does not exist in the model. There is a control activity CTRL@AAA (AAA is used as a statechart) and a regular activity A1@AAA (AAA is used as an activity-chart).

Erroneous Elements:

Charts

(C7609) Inconsistency of parameter bindings in different generic instances

Error In:

Correctness

Description:

Instance boxes of the same generic chart have an inconsistent binding to the same formal parameter.

Example:

A<GGG and B<GGG are two instances of the generic GGG.

- In A, event E is bound to formal parameter P1 and in B, data-item D is bound to P1.
- In A, event G is bound to P2 and in B, there is no actual binding to P2.

Erroneous Elements:

Instance boxes

(C7611) Mutual references in global definition sets

Error In:

Correctness

Description:

Global Definition Sets (GDSs) have references to elements in other global definition sets (in a "circular" manner).

Example:

GLOBAL_TYPES is a GDS that contains the following definitions:

- ◆ BIG_ARRAY is an integer array from 1 to K.
- MY_INT is an integer from 1 to 10.

CONSTANTS is a GDS that contains the following definitions:

- K is defined as a constant integer equal to 5.
- M is defined to be of type MY INT.

GLOBAL_TYPES and CONSTANTS are two global definition sets that have mutual references.

Erroneous Elements:

Global definition sets

(C7701) Multiple root charts in Workarea

Error In:

Completeness

Description:

The workarea contains multiple regular charts (non-generic) that are *not* used as off-page charts of other boxes. Therefore, the static structure of charts has multiple roots.

Erroneous Elements:

Charts

(C7703) Missing charts in Workarea

Error In:

Completeness

Description:

Charts are referenced as generics or off-page, but are not defined in the workarea.

Erroneous Elements:

Charts

(C7705) Multiple subroutines with the same name

Error In:

Completeness

Description:

Subroutines are defined in different charts with the same name.

Format:

The format is as follows:

<subroutine name>
<Task/Procedure/Function> <chart name>:<subroutine name>

Example:

MULT Function SCH:MULT Function SCH ADA:MULT

Erroneous Elements:

Subroutines

(C7707) Procedural charts not connected to any subroutine

Error In:

Completeness

Description:

Procedural statecharts/flowcharts are not connected to any subroutine.

Erroneous Elements:

Charts

(C7709) Procedural charts connected to more than one subroutine

Error In:

Completeness

Description:

Procedural statecharts/flowcharts are connected to more than one subroutine.

Erroneous Elements:

Charts

Statechart Checks

This section provides the Check Model checks for statecharts. The checks are listed in numerical order.

(C1001) Loops in element definition

Error In:

Correctness

Description:

Textual elements use themselves in their own definition, via a "chain" definition.

Example:

Compound event E1 is defined as 'E2 or E3'; E2 is defined as 'E1 or E4'.

Erroneous Elements:

All textual elements in the loop

(C1003) Aliases defined as non variable

Error In:

Correctness

Description:

Aliases are illegally defined because the element appearing in the definition of the alias is defined as a non-variable compound or constant, or it is not a bit-array.

Erroneous Elements:

Data-items

(C1005) Arrays with an out of range index

Error In:

Correctness

Description:

Arrays or bit-arrays are used with an index value that is out of the defined index range.

Example:

A is an integer array from 1 to 100. The model contains the following action:

$$A(101) = 1$$

Erroneous Elements:

Data-items, fields, conditions, and events

(C1007) Arrays with indices in reverse order

Error In:

Correctness

Description:

There are arrays or bit-arrays for which there are references to slices whose borders are in a reverse order relative to their type definition.

Example:

A is a bit-array from 31 down to 0. The model contains the following action:

$$A(0..7) = 3$$

Erroneous Elements:

Data-items, fields, conditions, and events

(C1009) Constants with inconsistent definition

Error In:

Correctness

Description:

There are either constant data-items or conditions whose values do not match their type definition; constant strings, arrays, or integers whose length does not match their defined length; or a constant integer whose value is not in the defined value range.

Erroneous Elements:

Data-item or condition

(C1010) Data elements defined as arrays of bit

Error In:

Correctness

Description:

Elements are defined as array of a user-defined type (UDT), which is defined as bit.

Example:

DI1 defined as array of BIT1, which is defined as bit.

Erroneous Elements:

Data-items, UDTs, and fields

(C1011) Elements using uninitialized context variables

Error In:

Correctness

Description:

Elements contain action expressions that use an uninitialized context variable.

Example:

There is a transition labeled with the following label:

```
E / Y=$X; $X=Z 
$X is used before any value is assigned to it.
```

Erroneous Elements:

States, transitions, and actions

(C1013) Elements containing infinite while loops

Error In:

Correctness

Description:

This check detects cases in which the while loop control expression does not contain a context variable and there is no break statement in the loop.

Erroneous Elements:

States, transitions, and actions

(C1015) Elements containing for loops with erroneous range indices

Error In:

Correctness

Description:

Elements contain action expressions in which there are for loop statements with invalid ranges.

Example:

There is an action that contains the following for loop statements:

```
for $I in 10 to 1 loop
...
for $I in 1 down to 10 loop
```

Erroneous Elements:

States, transitions, and actions

(C1017) Numeric expressions using bit-arrays longer than 32 bits

Error In:

Correctness

Description:

There are elements containing numeric expressions that use bit-arrays longer than 32 bits. There is an automatic conversion from a bit-array to a numeric value only for a bit-array that is less than or equal to 32 bits.

Erroneous Elements:

States, transitions, and actions

(C1019) Expressions containing operation between arrays with unequal length

Error In:

Correctness

Description:

Elements contain assignments or comparisons between arrays or array slices of different lengths.

Example:

There is an action that contains the assignment A=B, where A is defined as an array from 1 to 3, and B is an array from 1 to 5.

Erroneous Elements:

States, transitions, and actions

(C1021) Loops in index definition

Error In:

Correctness

Description:

Data elements use constants in their definition in a "circular" manner.

Example:

AR is an array from 1 to N, while N is defined as rindex (AR).

Erroneous Elements:

Data-items, conditions, events, and user-defined types

(C1023) Defined data elements that are used incorrectly

Error In:

Correctness

Description:

Elements contain expressions in which data-items that are explicitly defined to be of some data-type are used in a way that does not match the type consistency and conversion rules.

Example:

I is defined as an integer; S is defined as a string. There is an action that contains the following assignment:

I=S

Erroneous Elements:

States, transitions, events, conditions, data-items, and actions

(C1025) Data elements without type definition that are used inconsistently

Error In:

Correctness

Description:

There are unresolved or explicitly defined data-items with no type definition that are used in expressions in an inconsistent manner.

Example:

D=I; D=S

Erroneous Elements:

Data-items, conditions, and user-defined types

(C1027) Predefined Statemate functions that are used incorrectly

Error In:

Correctness

Description:

Predefined Statemate functions are used with parameters of a wrong type, the wrong number of parameters, or the wrong return type.

Erroneous Elements:

Functions

(C1029) Subroutines that are used incorrectly

Error In:

Correctness

Description:

User functions are used inconsistently in different expressions (for example, with different return type, different parameter type, or a different number of parameters).

Note

When working with MicroC components, this test also reports situations where a subroutine is called with an actual 'out' parameter that is bound to an external symbol with get/set APIs.

Erroneous Elements:

Functions

(C1031) Loops in compound transitions

Error In:

Correctness

Description:

A group of transition segments, linked through connectors, creates a loop (cycle) that does not contain a state.

Erroneous Elements:

Transition segments in the loops

(C1033) Default transitions with illegal sources

Error In:

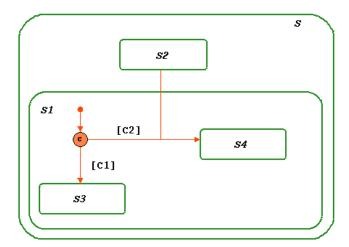
Correctness

Description:

Transitions have multiple sources and one of them is either a conditional connector or a history connector.

Example:

In the following figure, the compound transition entering S4 (whose source set consists of the default connector in S1 and the state S2) is an erroneous transition.



Erroneous Elements:

Components of the erroneous transitions

(C1035) Default transitions with illegal targets

Error In:

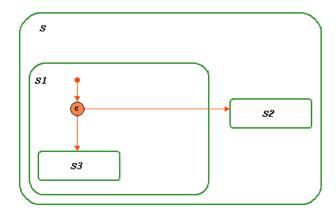
Correctness

Description:

There are transitions whose source is a conditional connector or a history connector, and whose targets are not descendants of the state in which the source connector resides.

Example:

In the following figure, there are two possible default states when entering \$1. One entrance leads to \$3 (which is a substate of \$1) and the other leads to \$2 (which is not a descendant of \$1 and is therefore an invalid transition).



Erroneous Elements:

Components of the erroneous transitions

(C1037) Compound transitions with nonorthogonal sources

Error In:

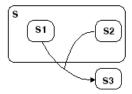
Correctness

Description:

There are compound transitions whose source set of states contains nonorthogonal (exclusive-or) states.

Example:

In the following figure, S1 and S2 are nonorthogonal states whose exiting transitions are contained in an illegal compound transition.



Erroneous Elements:

Components of the erroneous transitions

(C1039) Compound transitions with nonorthogonal targets

Error In:

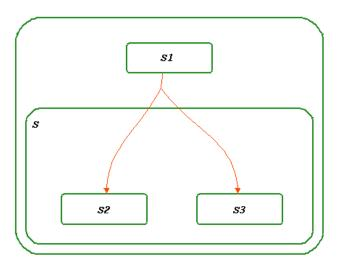
Correctness

Description:

There are compound transitions whose target set of states contains nonorthogonal (exclusive-or) states.

Example:

In the following figure, the target states of S1 contain the exclusive-or states S2 and S3.



Erroneous Elements:

Components of the erroneous transitions

(C1041) Or states without a default entrance

Error In:

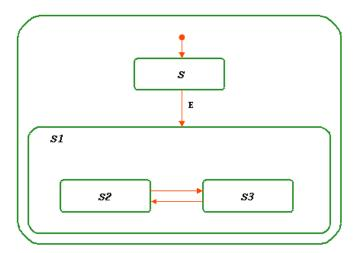
Correctness

Description:

There are states of type "or" (decomposed into exclusive states) with entering transitions but with no "default" entrance.

Example:

In the following figure, S1 is an or state consisting of S2 and S3. A transition triggered by event E enters S1, but because S1 has no default entrance, the actual target of this transition is not defined.



Erroneous Elements:

States

(C1043) The tested statechart has multiple top-level states and no default entrance

Error In:

Correctness

Description:

There are several top-level states in the statechart and no default transition is drawn to any of them.

Erroneous Elements:

The test chart

(C1045) Instance off-page connectors with same name as in-page connector

Error In:

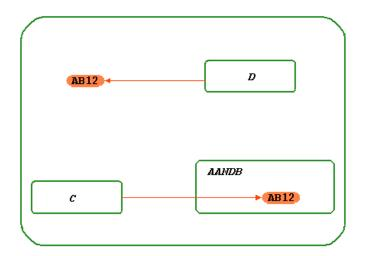
Correctness

Description:

Diagram connectors drawn in an instance state have the same name as another in-page connector in the chart.

Example:

In the following figure, the instance off-page connector AB12 erroneously has the same name as the in-page connector, the target of the transition from D.



Erroneous Elements:

Instance connectors

(C1047) Multiple instance off-page connectors with conflicting arrow directions

Error In:

Correctness

Description:

Diagram connectors are drawn in an instance state in which another connector having the same name but conflicting arrow directions is drawn.

Erroneous Elements:

Instance connectors

(C1049) Definition off-page connectors with same name as in-page connector

Error In:

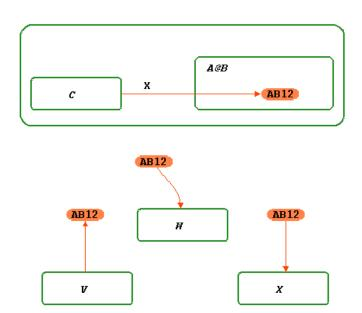
Correctness

Description:

Definition off-page connectors match to an instance off-page connector and have the same name as an in-page diagram connector.

Example:

In the following figure, the definition chart B has an off-page diagram connector AB12. The off-page connector has the same name as the in-page connector and is therefore illegal.



Erroneous Elements:

Connectors

(C1051) Definition off-page connectors with conflicting arrow directions in instance off-page connector

Error In:

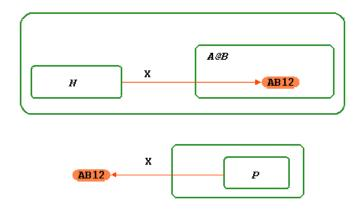
Correctness

Description:

There are definition off-page connectors whose matching connector in the instance chart has a conflicting arrow direction.

Example:

In the following figure, the instance A@B has an arrow entering the diagram connector AB12. Its definition chart B, however, has an arrow exiting the top-level box to the connector AB12.



Erroneous Elements:

Definition off-page connectors

(C1053) Generic instances with inconsistent parameter binding

Error In:

Correctness

Description:

There is inconsistency between the actual bindings in the instance box and the defined formal parameters in the generic chart.

Erroneous Elements:

Instance boxes

(C1055) The tested chart has combinational assignments and it is instantiated by states

Error In:

Correctness

Description:

The tested chart contains combinational assignments and is used on an off-page chart for some state. This situation is illegal because it is misleading.

Erroneous Elements:

The tested chart

(C1057) Combinational elements aliases of registered elements or vice versa

Error In:

Correctness

Description:

An alias data-item is used as a combinational element—it is assigned a value in a combinational assignment, whereas the element that appears in its definition is used as a registered element, or vice versa.

Erroneous Elements:

Data-items

(C1059) Combinational elements assigned a value multiple times in the same entity

Error In:

Correctness

Description:

A data-item is assigned a value in two separate combinational assignments in the tested statechart.

Erroneous Elements:

Data-items

(C1061) Elements using field references that do not appear in the record/union definition

Error In:

Correctness

Description:

Elements contain expressions in which a field of an explicitly defined record or union is used, but the field does not appear in the record or union definition.

Erroneous elements:

States, transitions, and textual elements

(C1062) Elements erroneously using field references

Error In:

Completeness

Description:

Elements erroneously reference fields.

Erroneous Elements:

Any element referencing fields.

(C1063) Formal parameters whose data-type is not global

Error In:

Correctness

Description:

Formal parameters are defined to be of some User-Defined Type (UDT), but the UDT is defined in the generic chart. The UDT is not visible outside the generic chart; therefore, an actual binding cannot have this type.

Erroneous Elements:

Data-items (formal parameters)

(C1065) Actual binding whose data-type is not global

Error In:

Correctness

Description:

Data-items used as actual bindings in an instance box are defined to be of some User-defined Type (UDT), but the UDT is not global (it is defined in some chart, and not in a GDS). This UDT is not visible to the generic chart; therefore, a formal parameter cannot have this type.

Erroneous Elements:

Data-items

(C1067) Empty Records/Unions

Error In:

Correctness

Description:

Data-items or data-types are defined to be a record or union, but there are no fields defined in the structure. This is a correctness error because it is a fatal error situation for some tools.

Erroneous Elements:

Data-items or user-defined types

(C1071) Tasks/Procedures that are used incorrectly

Error In:

Correctness

Description:

Tasks can be bound only to activities. Any other usage (for example, in expressions) is incorrect. Procedures and functions cannot be bound to activities.

Example:

TASK PRINTER is used as procedure/function in the definition of SCH: AN1.

Erroneous Elements:

Subroutines

(C1075) Elements containing out of range assignments of enumerated values

Error In:

Correctness

Description:

An element of some subtype is assigned a value that belongs to the enumerated type, but is not in the range of the subtype.

Example:

in definition of SCH ADA: ACTION WORKING DAY=SAT

Erroneous Elements:

Textual elements, boxes, and arrows

(C1077) Procedures/Functions that are used incorrectly

Error In:

Correctness

Description:

Either procedures are used as functions (treated in some expression as if they return a value), or functions are used as procedures (called in expression where an action is expected).

Example:

Function FACTORIAL used as Procedure in definition of SCH_ADA:ACTION: FACTORIAL(Y)

Erroneous Elements:

Subroutines

(C1079) Callback procedures that are used/defined incorrectly

Error In:

Correctness

Description:

Procedures are used as callbacks, whose first parameter is not of type string or not of mode Input.

Example:

```
CALLBACK P1, is an "Output" parameter
```

Erroneous Elements:

Subroutines

(C1081) Elements containing subroutine calls with conflicting length of parameters

Error In:

Correctness

Description:

There are subroutine calls where the actual parameter's length conflicts with the corresponding formal parameter definition, or whose length is unknown.

Example:

```
STATE1
CALLBACK(A,ARRAY,3)
ARRAY - Unknown length
```

Erroneous Elements:

Textual elements, boxes, and arrows

(C1083) Procedural statechart without termination connector

Error In:

Correctness

Description:

There is a procedural statechart with no termination connector. This means that any call to the connected subroutine will never end.

Erroneous Elements:

Charts

(C1085) Elements not declared as parameters or as variables

Error In:

Correctness

Description:

There are elements used in the tested procedural statechart/flowchart that are not declared as local variables, parameters, or global data of the connected procedure.

Example:

data-item L2 condition C

Erroneous Elements:

Data-items and conditions

(C1087) Local variables overriding parameters or global definitions

Error In:

Correctness

Description:

A local variable of the tested procedural statechart/flowchart overrides a parameter or global definition of the connected procedure.

Example:

P1 overriding parameter

Erroneous Elements:

Local variables

(C1089) Subroutines using recursive calls

Error In:

Correctness

Description:

Subroutines use recursive calls (either directly or by other subroutines).

Example:

```
SR3 called from SR2
SR2 called from SR3
```

Erroneous Elements:

Subroutines

(C1091) Subroutines using elements not declared as parameters, local-variables or globals

Error In:

Correctness

Description:

Subroutines that use elements are not declared as parameters, local-variables, or globals. All elements used in the subroutine code should be declared, including constant data-items and conditions, enumerated values, other subroutines, and user-defined types.

Example:

subroutine F L2

Erroneous Elements:

Subroutines

(C1093) Subroutines that contain references to activities

Error In:

Correctness

Description:

The subroutine contains references to activities.

ExampleExamplesubroutine F Activity A used in GLOBAL1

Erroneous Elements: Example Subroutines

(C1095) Subroutines with illegal parameter type or return type

Error In:

Correctness

Description:

There is a subroutine where a User-Defined Type (UDT) is the return type, or the type of a parameter. The following table below lists the illegal definitions for UDTs.

Туре	Return Type	Parameter
UDT array of string	(*)	**Illegal**
UDT array of bit-array	(*)	**Illegal**
UDT array of direct R/U	(*)	**Illegal**
UDT queue of anything	**Illegal**	**Illegal**
Array of queue (any dimension)	**Illegal**	**Illegal**

(*) In these cases, a middle UDT is needed. For example, if the return type of a function should be an array of string, it should be defined as:

```
UDT array of STR_UDT, and STR_UDT, a string
```

Format:

Example:

```
subroutine F1
return type ARR_STR1, defined as array of string
   STR_QUEUE1, type of parameter P1, defined as queue
```

Erroneous Elements:

Subroutines

(C1097) Subroutines with illegal local variables type

Error In:

Correctness

Description:

Local variables are defined as a User-Defined Type (UDT), as a queue, or an array (of any dimension) of a queue.

Erroneous Elements:

Subroutines

(C1099) Local variables with illegal type

Error In:

Correctness

Description:

Local variables are defined as a user-defined type (UDT), as a queue, or an array (of any dimension) of a queue.

Example:

```
subroutine F1
STR_QUEUE1, type of local variable LV1, defined
    as queue
```

Erroneous Elements:

Subroutines

(C1101) Subroutines with illegal/missing return command

Error In:

Correctness

Description:

There are functions without a RETURN command, procedures with a RETURN command, or a function with a return type that conflicts with the returned value's type.

Erroneous Elements:

Subroutines

(C1103) Subroutines that call other subroutines whose global elements are missing from the calling subroutine definition

Error In:

Correctness

Description:

Global elements of a subroutine, SUB, must be declared as global elements of any other subroutine that calls SUB.

Erroneous Elements:

Subroutines

(C1105) Subroutines with local variables/parameters overriding parameters/globals

Error In:

Correctness

Description:

There are subroutines with local variables that override parameters or globals, or there are parameters that override globals.

Erroneous Elements:

Subroutines

(C1107) Subroutines with illegal combination of type and implementation

Error In:

Correctness

Description:

There are subroutines with an illegal combination of type and implementation.

Erroneous Elements:

Subroutines

(C1109) Elements containing a truth table with illegal factorization structure

Error In:

Correctness

Description:

United input cells are not nested in a previous union; or, there are two or more rows that share the same input section, but have different output sections.

Erroneous Elements:

Subroutines and actions

(C1111) Elements containing a truth table with illegal combination of inputs

Error In:

Correctness

Description:

Elements are described by truth tables using the same element twice as an input (via aliases). This check ensures that the same element is not used twice as a whole, but does not check overlapping of slices.

Erroneous Elements:

Subroutines and actions

(C1113) Elements containing a truth table with illegal combination of outputs

Error In:

Correctness

Description:

Elements are described by truth tables using the same element twice as an output (via aliases).

Erroneous Elements:

Subroutines and actions

(C1115) Elements containing out of range integer/real assignments

Error In:

Correctness

Description:

Elements contain assignments of integers, where an out-of-range value is assigned to a restricted range integer, or one restricted range integer is assigned to another where there is no intersection of ranges. It tests if an integer or real value is compared with a value outside its range, as well as values assigned to integer or real variable.

Erroneous Elements:

States, actions, data-items, and transitions

(C1117) Transitions without a return command whose target is a termination connector

Error In:

Correctness

Description:

If a procedural statechart implements a function and not a procedure, any transition that ends in a termination connector must return a value. Otherwise, the function is terminated without a return value.

Erroneous Elements:

Transitions

(C1119) Transitions containing a return command whose target is not a termination connector

Error In:

Correctness

Description:

Functions end, but not in a termination connector.

Erroneous Elements:

Transitions

(C1121) Transitions with incomplete source definition

Error In:

Completeness

Description:

There are transitions whose source is not connected to a state or connector. The source of such a transition appears in the statechart as a small line perpendicular to the transition.

Erroneous Elements:

Transitions

(C1123) Transitions with incomplete target definition

Error In:

Completeness

Description:

There are transitions whose target is not connected to a state or connector. The target of such a transition appears in the statechart as a small line perpendicular to the transition.

Erroneous Elements:

Transitions

(C1125) Switch/Case structure contains more than one default entry

Error In:

Correctness

Description:

The switch_c statement has more than one default case entry, or the case_ada statement has more than one others when_ada entry.

Example:

```
switch_c (X)
{
    case_c 1:
        Y=1;
    default:
        Y=0;
    case_c 2:
        Y=2;
    default:
        Y=3;
}
```

Erroneous Elements:

Actions, states, and transition labels

(C1127) Illegal switch structure: contains conditional break

Error In:

Correctness

Description:

The break action is not supported in if blocks.

Example:

```
switch(X) {
  case RED: y=5;
   if(COND1) then break
   endif;
  break
  .
```

Erroneous Elements:

Actions, states, and transition labels

(C1129) More than one arrow with the 'else' trigger exit single source

Error In:

Correctness

Description:

There is more than one arrow with the 'else' trigger that are exiting from the same source.

Erroneous Elements:

Transitions, Flow Arrows

(C1131) Illegal switch structure: non-unique selected entries

Error In:

Correctness

Description:

The switch_c structure contains a case entry that is repeated. Only the first entry will be executed.

Example:

```
switch_c (X)
{
   case_c 1:
        Y=1;
   case_c 1:
        Y=2;
   default:
        Y=3;
}
```

Erroneous Elements:

Actions, states, and transition labels

(C1133) Inconsistent initial value

Error In:

Correctness

Description:

An element has a default value that is inconsistent with its type and range definition.

Example:

Integer data-item x has a minimum value of 0, maximum value of 20, and a default value A. Integer data-item A is a constant set to 40. Because A is outside the minimum and maximum for A, it is an inconsistent initial value.

Erroneous Elements:

Integer and real data-items

(C1135) Inconsistent range definition

Error In:

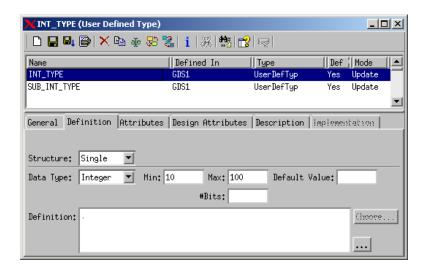
Correctness

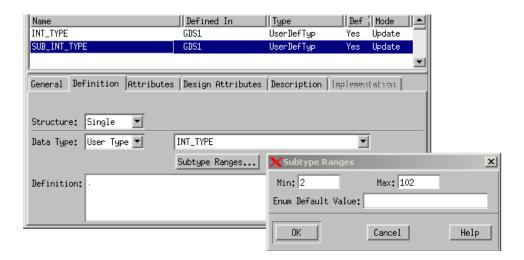
Description:

This test warns about user-defined type definitions where the sub-type ranges are inconsistent with the parent type definition.

Example:

INT_TYPE is an integer User Defined Type and has a defined minimum/maximum range of 10 - 100 (as shown in the first figure below). SUB_INT_TYPE is a User Defined Type of INT_TYPE and has a range defined outside of 10 - 100 (as shown in the second figure below).





Erroneous Elements:

User-defined types

(C1137) Empty information-flows

Error In:

Correctness

Description:

Array index expression does not result in an integer or contain elements with illegal type.

Example:

Case I:

Arr2 is an integer array from LeftInd2 to RightInd2.

LeftInd2 is defined as:

Single, Constant, with Data Type set to None, and definition set to SubDef2

SubDef2 is defined as:

Single None Constant with definition set to 2.34

Case II:

Arr1 is an integer array from LeftInd to RightInd.

LeftInd is defined as:

Single, Constant, with Data Type set to None, and definition set to SubDef

SubDef is defined as:

Single String Constant with definition set to 'My Definition'

(C2001) Missing actual values

Error In:

Completeness

Description:

There is an instance box in whose property sheet there are formal parameters, without an actual binding.

Erroneous Elements:

Instance boxes

(C2003) Elements with incorrect or incomplete attribute definitions

Error In:

Completeness

Description:

There are elements in whose property sheet there is an attribute name without a corresponding attribute value, or vice-versa.

Erroneous Elements:

Elements of all types

(C2004) Elements with non-unique attribute definitions

Error In:

Completeness

Description:

Element contains more than one attribute with the same name.

Erroneous Elements:

Any element with attributes

(C2005) Elements that are not referenced in Statemate expressions and definitions

Error In:

Completeness

Description:

There are textual elements explicitly defined in the properties, but there is no reference to them in the model.

Erroneous Elements:

Textual elements

(C2007) Elements using redundant context variables

Error In:

Completeness

Description:

Elements contain actions with context variables that are assigned a value, but not used in the action.

Erroneous Elements:

States, transitions, and actions

(C2009) Elements that could be defined lower in the hierarchy of charts

Error In:

Completeness

Description:

There are textual elements explicitly defined in the tested chart that are used only in other charts, which could be defined in the lower chart hierarchy without changing the resolution results.

The lowest chart in which they could be defined is the lowest common ancestor of all the charts in which references to this element exist.

Erroneous Elements:

Textual elements

(C2011) Elements that reference unnamed boxes

Error In:

Completeness

Description:

Elements contain references to states that have no names. This situation can occur if a name of a referenced state is deleted.

Erroneous Elements:

Events, conditions, actions, states, and transitions

(C2013) Elements containing references to components of non-array elements

Error In:

Completeness

Description:

Elements contain data-item expressions with indices, but the accessed data-item is not an array.

Erroneous Elements:

Actions, states, conditions, and transitions

(C2015) Elements containing comparisons of unions: (not supported in Code Generation)

Error In:

Completeness

Description:

Elements contain comparisons of two union data-items. The comparisons of two unions is ambiguous because the result depends on which field of the unions is the current field in each element.

Erroneous Elements:

Actions, states, conditions, and transitions

(C2021) Unlabeled transitions exiting from selection or condition connectors

Error In:

Completeness

Description:

There are transition segments whose source is either a selection connector or a condition connector, and no label is attached to them.

Erroneous Elements:

Transitions

(C2023) Compound transitions without a trigger

Error In:

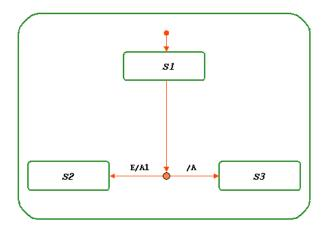
Completeness

Description:

There are compound transitions, none of whose segments contains a trigger part in their labels.

Example:

The following figure shows two compound transitions, where the second transition is in correct. The transition from \$1 to \$2 contains the trigger event E. The transition from \$1 to \$3 is labeled with an action A, but the trigger is missing.



Erroneous Elements:

Components of the erroneous transitions

(C2025) States without incoming transitions

Error In:

Completeness

Description:

There are states with no entering transition. Therefore, they are unreachable.

Erroneous Elements:

States

(C2027) Basic states with a history connector

Error In:

Completeness

Description:

There are states that have no descendants, but have a history or deep history connector.

Erroneous Elements:

States

(C2029) Basic states that are "history-cleared"

Error In:

Completeness

Description:

There are states that have no descendants, but are referenced in a clear history (hc!) action.

Erroneous Elements:

States

(C2031) States with incomplete static reactions

Error In:

Completeness

Description:

There are states in which there is a static reaction that contains either a trigger or action, but not both.

Erroneous Elements:

States

(C2033) States with static reaction triggered by condition

Error In:

Completeness

Description:

There are states with a static reaction whose trigger contains a condition without a preceding event (for example, [C]). When the condition is true, it is possible that a stationary situation is never reached. The static reaction is performed repeatedly, unless the condition changes its value or an event occurs that causes an exit from the state.

Erroneous Elements:

States

(C2035) Isolated connectors

Error In:

Completeness

Description:

There are connectors with no entrances and no exits.

Erroneous Elements:

Connectors

(C2037) Junction, selection, condition, history or diagram connectors with exits but no entrance

Error In:

Completeness

Description:

There are junction, selection, condition, or history connectors, or a group of in-page diagram connectors with the same name, having exits but no entrance. Therefore, there is no compound transition between states, including the existing transitions.

Erroneous Elements:

Connectors

(C2039) Junction, selection, condition, or diagram connectors with entrances but no exit

Error In:

Completeness

Description:

There are junction, selection, or condition connectors or a group of in-page diagram connectors with the same name, having entrances but no exit. Therefore, there is no compound transition between states, including the entering transitions.

Erroneous Elements:

Connectors

(C2041) Junction connectors with a single entrance and a single exit

Error In:

Completeness

Description:

There are junction connectors with a single entrance and a single exit. Therefore, they are probably redundant.

Erroneous Elements:

Connectors

(C2043) Selection and condition connectors with entrances but only a single exit

Error In:

Completeness

Description:

There are selection and condition connectors with entrances, but only a single exit. Therefore, they are probably redundant.

Erroneous Elements:

Connectors

(C2045) Unresolved elements

Error In:

Completeness

Description:

The referenced element is not defined.

Erroneous Elements:

All types of elements

(C2047) The tested chart is a definition chart with multiple top-level boxes

Error In:

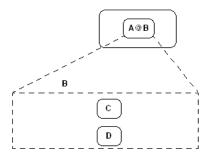
Completeness

Description:

The tested chart is used as an off-page definition of an instance state and has multiple top-level states.

Example:

In the following figure, the off-page chart $\ B$ erroneously has more than one top level box (C and D).



Erroneous Elements:

The tested chart

(C2049) The tested chart is a definition chart with empty top-level box

Error In:

Completeness

Description:

The tested chart is used as an off-page definition of an instance state and has a single, empty, top-level state with no static reactions.

Erroneous Elements:

The tested chart

(C2051) Instance off-page connectors without a matching definition off-page connector

Error In:

Completeness

Description:

Instance off-page connectors have no matching definition diagram connector.

Erroneous Elements:

The tested chart

(C2053) "In" parameters not used in the chart

Error In:

Completeness

Description:

Input or InOut parameters are not used in the statechart.

Erroneous Elements:

Textual elements and activities (parameters)

(C2055) "Out" parameters not affected (generated or modified) in the chart

Error In:

Completeness

Description:

Output or InOut parameters are not generated or modified in the statechart.

Erroneous Elements:

Textual elements and activities (parameters)

(C2057) Elements that are used in the chart are neither "in" parameter nor affected (generated or modified) internally

Error In:

Completeness

Description:

Elements are used in a statechart but are neither input parameters nor affected internally.

Erroneous Elements:

Events, conditions, data-items, and activities

(C2058) Elements affected (generated or modified) by the chart, but are neither "out" parameter nor used internally

Error In:

Completeness

Description:

Elements affected by the statechart are neither output parameters nor used internally.

Erroneous Elements:

Events, conditions, data-items, and activities

(C2059) "In" parameters affected (generated or modified) in the chart

Error In:

Completeness

Description:

Input or InOut parameters are generated or modified in the statechart.

Erroneous Elements:

Textual elements and activities (parameters)

(C2060) "Out" parameters used in the chart

Error In:

Completeness

Description:

Output or InOut parameters are used in the statechart.

Erroneous Elements:

Textual elements and activities (parameters)

(C2061) Data elements with incomplete type definition

Error In:

Completeness

Description:

There are data elements whose type definition is missing or incomplete.

Erroneous Elements:

Events, conditions, data-items, and user-defined types

(C2063) Constant parameter arrays with incomplete length definition

Error In:

Completeness

Description:

There are constant parameter arrays where either the definition of the formal parameter in the generic chart is incomplete, or they are bound to an actual parameter of undefined length.

Erroneous Elements:

Data-items and conditions

(C2065) Defined elements that can be merged with elements from ancestor charts

Error In:

Completeness

Description:

Textual elements are explicitly defined in a chart that have matching, explicitly defined elements with the same name in ancestor charts. Both elements have the same type in both charts; therefore, they could probably be merged.

Erroneous Elements:

Textual elements

(C2067) The tested statechart contains termination connector

Error In:

Completeness

Description:

The tested statechart contains a termination connector. This is improper in HW style, where all activities are always active.

Erroneous Elements:

The tested statechart

(C2069) States with "throughout" or "within" activities

Error In:

Completeness

Description:

There are states with "throughout" or "within" activities. This is improper in HW style, where all activities are always active.

Erroneous Elements:

States

(C2071) The tested Statechart contains actions, events or conditions related to activities

Error In:

Completeness

Description:

The tested statechart contains actions, events, or conditions related to activities. This is improper in HW style, where all activities are always active.

Erroneous Elements:

The tested statechart

(C2073) The tested statecharts contains combinational assignments

Error In:

Completeness

Description:

The tested statechart contains combinational assignments.

Erroneous Elements:

The tested statechart

(C2075) Elements overriding global definitions

Error In:

Completeness

Description:

There are textual elements with the same name as elements that are defined in a global definition set.

Erroneous Elements:

Textual elements

(C2077) The tested statechart contains no states

Error In:

Completeness

Description:

The tested statechart contains no states.

Erroneous Elements:

The tested statechart

(C2079) Subroutines not implemented in any language

Error In:

Completeness

Description:

There are subroutines that have no implementation in the Statemate Action Language, Procedural Statechart/Flowchart, Ada Code, K&R C Code, or ANSI C Code.

Example:

CALLBACK

Erroneous Elements:

Subroutines

(C2081) Elements containing triggers that use functions with potential side effects

Error In:

Completeness

Description:

There are functions used in the trigger part of labels, static-reactions, or mini-specs that have side-effects (they affect global data).

Example:

```
activity A1 Function F1 accessing global data, used in trigger: [Y==F1(X)]
```

Erroneous Elements:

States, activities, and transitions

(C2083) Subroutines containing parameters defined as a nonunique User-defined type

Error In:

Completeness

Description:

A parameter of a subroutine is defined as a user-defined type, whose name is not unique in the model.

Example:

```
P2 parameter of procedure CALLBACK
Using nonunique user-defined type DAYS
```

Erroneous Elements:

Subroutines

(C2085) Enumerated Types with nonunique value names

Error In:

Completeness

Description:

Enumerated types with values appear in other, unrelated enumerated type definitions (that is, not in a subtype).

Example:

```
user-defined type COLORS has a value of BLUE UDT MOODS also has a value of BLUE
```

Erroneous Elements:

User-defined types

(C2086) Data-Elements with Enumerated Value names

Error In:

Correctness

Description:

Textual element has same name as enumerated values.

Erroneous Elements:

Textual elements

(C2087) Local variables that are not used

Error In:

Completeness

Description:

Local variables of a procedural statechart/flowchart are not used.

Example:

LOCAL1

Erroneous Elements:

Local variables

(C2089) Local variables used but not affected (generated or modified)

Error In:

Completeness

Description:

Local variables are used, but not generated or modified anywhere (any such usage is uninitialized).

Example:

LOCAL1

Erroneous Elements:

Local variables

(C2091) Local variables affected (generated or modified) but not used

Error In:

Completeness

Description:

Local variables are generated or modified, but are not used anywhere. These variables are redundant.

Example:

LOCAL1

Erroneous Elements:

Local variables

(C2093) Textual subroutines using uninitialized local variables

Error In:

Completeness

Description:

Local variables of a textual procedure or function are used before they are assigned some value

Example:

LOCAL1 in F1

Erroneous Elements:

Subroutines

(C2095) Textual subroutines using redundant local variables

Error In:

Completeness

Description:

Local variables of a textual procedure or function are generated or modified, but are not used.

Example:

LOCAL1 in F1

Erroneous Elements:

Subroutines

(C2097) Subroutines containing wrong usage of parameters or globals

Error In:

Completeness

Description:

In/Out/InOut parameters are not generated or modified, or are not used by the subroutine.

Example:

subroutine CALLBACK
Input parameter P1 not used

Erroneous Elements:

Subroutines

(C2099) Subroutines with incomplete type definition

Error In:

Completeness

Description:

There are subroutines with incomplete type definitions.

Erroneous Elements:

Subroutines

(C2101) Local variables not used in the subroutine

Error In:

Completeness

Description:

Local variables are not used in the subroutine code.

Example:

```
subroutine A
Local variable L3 not used
```

Erroneous Elements:

Subroutines

(C2103) Elements with illegal "Selected Implementation"

Error In:

Completeness

Description:

The selected implementation is not one of the existing implementations of the element.

Erroneous Elements:

Subroutines, actions, and activities

(C2105) Elements containing a truth table with empty default row

Error In:

Completeness

Description:

Elements described by truth tables contain a default row with the output columns blank and the action section empty.

Erroneous Elements:

Subroutines and actions

(C2106) Elements containing a truth table with no inputs

Error In:

Completeness

Description:

Elements contain a truth table with no input column(s).

Erroneous Elements:

Elements containing truth tables

(C2107) Elements containing a truth table with empty cells

Error In:

Completeness

Description:

Elements described by truth tables contain cells that are blank (cells that are not part of the default row).

Erroneous Elements:

Subroutines and actions

(C2111) "when others" not last in case structure

Error In:

Completeness

Description:

Textual elements use themselves in their own definition, via a "chain" definition.

Example:

Erroneous Elements:

Actions, states, and transition labels

(C2113) Switch/Case structure missing default entry

Error In:

Completeness

Description:

The switch_c statement is missing the default case entry, or the case_ada statement is missing the others when_ada entry.

Example:

```
switch_c (X)
{
   case_c 1:
        Y=1;
   case_c 2:
        Y=2;
}
```

Erroneous Elements:

Actions, states, and transition labels

(C15000) Events marked as 'Task Event' are not connected with EXTENDED Task

Error In:

Design

Description:

There are Events, which their "Its Task" Design-Attribute is not referring to a Task of type "Extended".

Erroneous Elements:

Events

(C15001) Event(s), 'Its Task' is defined as 'default'

Error In:

Design

Description:

There are Events with their "Its Task" Design-Attribute set to "default".

Erroneous Elements:

Events

(C15002) Either 'send' or 'receive' are operated on nonmessage elements

Error In:

Design

Description:

There are Data-Items, which are used with the operators send (sn!()) or receive (rc!()), without being defined as Messages in their Design-Attributes.

Erroneous Elements:

Data-Items

(C15003) Either 'get' or 'release' are operated on non-resource elements

Error In:

Design

Description:

There are Conditions, which are used with the operators get (gt!()) or release (rl!()), without being defined as Resources in their Design-Attributes.

Erroneous Elements:

Conditions

(C15004) Data-items and/or conditions mapping to external symbol, which is not unique

Error In:

Design

Description:

There is more than one Element with the same value to their "Bind Symbol Name" Design-Attribute.

Erroneous Elements:

Data-Items and Conditions

(C15005) Operands in expressions, defined neither as double-buffered nor as having buffered access mode

Error In:

Design

Description:

There are Elements that are used with the operators changed (ch()), became-true (tr()) or became-false (fs()), and are not defined as "Double Buffered" or "Buffered Access" in their Design-Attributes.

Erroneous Elements:

Data-Items and Conditions

(C15006) Multiple events, that are 'Task Event', with the same 'Its Task' and the same 'Event Mask'

Error In:

Design

Description:

There is more than one Event that are defined as "Task Event" in their Design-Attributes, and have the same value in their "Event Mask" Design-Attribute.

Erroneous Elements:

Events

(C15007) Events that their its task is not appropriate

Error In:

Design

Description:

There are Events, which their "Its Task" Design-Attribute is set to an invalid "Task" name.

Erroneous Elements:

Events

(C15008) Derived events that their its task is not appropriate

Error In:

Design

Description:

There are Events that their "Its-Task" Design-Attribute value is referring to a Task that is not any ancestor Activity.

Erroneous Elements:

Data-Items and Conditions

(C15009) Elements unnecessarily defined as doublebuffered

Error In:

Design

Description:

There are Elements that defined as "Double Buffered" in their Design-Attributes unnecessarily.

Example:

Data-Item DI1 has its Design-Attribute "Double Buffered" set to "yes", but it is not used with any of the operators tr(), fs() or ch().

Erroneous Elements:

Data-Items and Conditions

(C16000) Boxes contain 'Combinational assignment' — Usage of incompatible feature

Error In:

Compatibility between MicroC and Statemate

Description:

A state or statechart contains a combinational assignment that is not supported by the MicroC Code Generator.

Erroneous Elements:

Statecharts or states

(C16003) Functions implemented with incompatible language

Error In:

Compatibility between MicroC and Statemate

Description:

A subroutine is implemented using a language such as Ada, which is not supported by the MicroC Code Generator.

Erroneous Elements:

Subroutines

(C16007) Usage of incompatible operators/functions

Error In:

Compatibility between MicroC and Statemate

Description:

A statechart is using a built-in operator or function that is not supported by the MicroC Code Generator.

Erroneous Elements:

Actions, conditions, data-items, states, subroutines, and transition labels

(C16008) Usage of incompatible operators on a record data-item

Error In:

Compatibility between MicroC and Statemate

Description:

A statechart is using a built-in operator on a data-item of type record, which is not supported by the MicroC Code Generator.

Erroneous Elements:

Actions, conditions, data-items, states, subroutines, and transition labels

Flow Chart Checks

This section documents the Check Model checks for flow charts. The checks are listed in numerical order.

(C17001) Missing actual values for parameters.

Error In:

Completeness

Description:

There is an instance box in whose property sheet there are formal parameters, without an actual binding.

Erroneous Elements:

Instance boxes

(C17003) Elements with incorrect or incomplete attribute definitions

Error In:

Completeness

Description:

There are elements in whose property sheet there is an attribute name without a corresponding attribute value, or vice-versa.

Erroneous Elements:

Elements of all types

(C17004) Elements with non-unique attribute definitions

Error In:

Completeness

Description:

Element contains more than one attribute with the same name.

Erroneous Elements:

Any element with attributes

(C17005) Elements are not referenced in Statemate expressions and definitions

Error In:

Completeness

Description:

There are textual elements explicitly defined in the properties, but there is no reference to them in the model.

Erroneous Elements:

Textual elements

(C17007) Elements using redundant context variables

Error In:

Completeness

Description:

Elements contain actions with context variables that are assigned a value, but not used in the action.

Erroneous Elements:

States, transitions, and actions

(C17009) Elements that could be defined lower in the hierarchy of charts

Error In:

Completeness

Description:

There are textual elements explicitly defined in the tested chart that are used only in other charts, which could be defined in the lower chart hierarchy without changing the resolution results.

The lowest chart in which they could be defined is the lowest common ancestor of all the charts in which references to this element exist.

Erroneous Elements:

Textual elements

(C17011)Elements that reference unnamed boxes

Error In:

Completeness

Description:

Elements contain references to states that have no names. This situation can occur if a name of a referenced state is deleted.

Erroneous Elements:

Events, conditions, actions, states, and transitions

(C17013) Elements containing references to components of non-array elements

Error In:

Completeness

Description:

Elements contain data-item expressions with indices, but the accessed data-item is not an array.

Erroneous Elements:

Actions, states, conditions, and transitions

(C17015) Elements containing comparisons of unions: (not supported in Code Generation)

Error In:

Completeness

Description:

Elements contain comparisons of two union data-items. The comparisons of two unions is ambiguous because the result depends on which field of the unions is the current field in each element.

Erroneous Elements:

Actions, states, conditions, and transitions

(C17017) Transitions with incomplete source definition

Error In:

Completeness

Description:

There are transitions whose source is not connected to a state or connector. The source of such a transition appears in the statechart as a small line perpendicular to the transition.

Erroneous Elements:

Transitions

(C17019) Transitions with incomplete target definition

Error In:

Completeness

Description:

There are transitions whose target is not connected to a state or connector. The target of such a transition appears in the statechart as a small line perpendicular to the transition.

Erroneous Elements:

Transitions

(C17025) States without incoming transitions

Error In:

Completeness

Description:

There are states with no entering transition. Therefore, they are unreachable.

Erroneous Elements:

States

(C17045) Unresolved elements

Error In:

Completeness

Description:

The referenced element is not defined.

Erroneous Elements:

All types of elements

(C17049) The tested chart is a definition with empty top-level box

Error In:

Completeness

Description:

The tested chart is used as an off-page definition of an instance state and has a single, empty, top-level state with no static reactions.

Erroneous Elements:

The tested chart

(C17051) Instance off-page connectors without a matching definition off-page connector

Error In:

Completeness

Description:

Instance off-page connectors without a matching definition off-page connector.

Erroneous Elements:

The tested chart

(C17053) "In" parameters not used in the chart

Error In:

Completeness

Description:

Input or InOut parameters are not used in the statechart.

Erroneous Elements:

Textual elements and activities (parameters)

(C17055) "Out" parameters not affected (generated or modified) in the chart

Error In:

Completeness

Description:

Output or InOut parameters are not generated or modified in the statechart.

Erroneous Elements:

Textual elements and activities (parameters)

(C17057) Elements that are used in the chart but are neither "in" parameter not affected (generated or modified) internally

Error In:

Completeness

Description:

Elements that are used in the chart but are neither "in" parameter nor affected (generated or modified) internally.

Erroneous Elements:

Events, conditions, data-items, and activities

(C17058) Elements affected (generated or modified) by the chart but are neither "out" parameter not used internally

Error In:

Completeness

Description:

Elements affected (generated or modified) by the chart but are neither "out" parameter nor used internally.

Erroneous Elements:

Events, conditions, data-items, and activities

(C17059) "In parameters affected (generated or modified) in the chart

Error In:

Completeness

Description:

Input or InOut parameters are generated or modified in the statechart.

Erroneous Elements:

Textual elements and activities (parameters)

(C17060) "Out" parameters used in the chart

Error In:

Completeness

Description:

Output or InOut parameters are used in the statechart.

Erroneous Elements:

Textual elements and activities (parameters)

(C17061) data elements with incomplete type definition

Error In:

Completeness

Description:

There are data elements whose type definition is missing or incomplete.

Erroneous Elements:

Events, conditions, data-items, and user-defined types

(C17063) Constant parameter arrays with incomplete length definition

Error In:

Completeness

Description:

There are constant parameter arrays where either the definition of the formal parameter in the generic chart is incomplete, or they are bound to an actual parameter of undefined length.

Erroneous Elements:

Data-items and conditions

(C17065) Defined elements that can be merged with elements from ancestor charts

Error In:

Completeness

Description:

Textual elements are explicitly defined in a chart that have matching, explicitly defined elements with the same name in ancestor charts. Both elements have the same type in both charts; therefore, they could probably be merged.

Erroneous Elements:

Textual elements

(C17071) The tested statechart contains actions, events, or conditions related to activities

Error In:

Completeness

Description:

The tested statechart contains actions, events, or conditions related to activities. This is improper in HW style, where all activities are always active.

Erroneous Elements:

The tested statechart

(C17075) Elements overriding global definition

Error In:

Completeness

Description:

There are textual elements with the same name as elements that are defined in a global definition set.

Erroneous Elements:

Textual elements

(C17077) The test flowchart contains no flow-boxes

Error In:

Completeness

Description:

The tested flowchart contains no flow-boxes.

Erroneous Elements:

The tested flow chart

(C17079) Subroutines not implemented in any language

Error In:

Completeness

Description:

There are subroutines that have no implementation in the Statemate Action Language, Procedural Statechart/Flowchart, Ada Code, K&R C Code, or ANSI C Code.

Example:

CALLBACK

Erroneous Elements:

Subroutines

(C17081) Elements containing triggers that use functions with potential side affects

Error In:

Completeness

Description:

There are functions used in the trigger part of labels, static-reactions, or mini-specs that have side-effects (they affect global data).

Example:

```
activity A1 Function F1 accessing global data, used in trigger: [Y==F1(X)]
```

Erroneous Elements:

States, activities, and transitions

(C17083) Subroutines containing parameters defined as a nonunique User-defined type

Error In:

Completeness

Description:

A parameter of a subroutine is defined as a user-defined type, whose name is not unique in the model.

Example:

```
P2 parameter of procedure CALLBACK
Using nonunique user-defined type DAYS
```

Erroneous Elements:

Subroutines

(C17085) Enumerated Types with nonunique value names

Error In:

Completeness

Description:

Enumerated types with values appear in other, unrelated enumerated type definitions (that is, not in a subtype).

Example:

```
user-defined type COLORS has a value of BLUE UDT MOODS also has a value of BLUE
```

Erroneous Elements:

User-defined type

(C17086) Data-Elements with Enumerated Value names

Error In:

Correctness

Description:

Textual element has same name as enumerated values.

Erroneous Elements:

Textual elements

(C17087) Local variables that are not used

Error In:

Completeness

Description:

Local variables of a procedural statechart/flowchart are not used.

Example:

LOCAL1

Erroneous Elements:

Local variables

(C17089) Local variables used but not affected (generate or modified)

Error In:

Completeness

Description:

Local variables are used, but not generated or modified anywhere (any such usage is uninitialized).

Example:

LOCAL1

Erroneous Elements:

Local variables

(C17091) Local variables affected (generated or modified) but not used

Error In:

Completeness

Description:

Local variables are generated or modified, but are not used anywhere. These variables are redundant.

Example:

LOCAL1

Erroneous Elements:

Local variables

(C17093) Textual subroutines using uninitialized local variables

Error In:

Completeness

Description:

Local variables of a textual procedure or function are used before they are assigned some value.

Example:

LOCAL1 in F1

Erroneous Elements:

Subroutines

(C17095) Textual subroutines using redundant local variables

Error In:

Completeness

Description:

Local variables of a textual procedure or function are generated or modified, but are not used.

Example:

LOCAL1 in F1

Erroneous Elements:

Subroutines

(C17097) Subroutines containing wrong usage of parameters or globals

Error In:

Completeness

Description:

In/Out/InOut parameters are not generated or modified, or are not used by the subroutine.

Example:

subroutine CALLBACK
Input parameter P1 not used

Erroneous Elements:

Subroutines

(C17099) Subroutines with incomplete type definition

Error In:

Completeness

Description:

There are subroutines with incomplete type definitions.

Erroneous Elements:

Subroutines

(C17101) Local variables not used in the subroutine

Error In:

Completeness

Description:

Local variables are not used in the subroutine code.

Example:

subroutine A Local variable L3 not used

Erroneous Elements:

Subroutines

(C17103) Elements with illegal "Selected Implementation"

Error In:

Completeness

Description:

The selected implementation is not one of the existing implementations of the element.

Erroneous Elements:

Subroutines, actions, and activities

(C17105) Elements containing a truth table with empty default

Error In:

Completeness

Description:

Elements described by truth tables contain a default row with the output columns blank and the action section empty.

Erroneous Elements:

Subroutines and actions

(C17107) Elements containing a truth table with empty cells

Error In:

Completeness

Description:

Elements described by truth tables contain cells that are blank (cells that are not part of the default row).

Erroneous Elements:

Subroutines and actions

(C17108) Elements containing a truth table with no inputs

Error In:

Completeness

Description:

Elements contain a truth table with no input column(s).

Erroneous Elements:

Elements containing truth tables

(C17109) "when others" not last in case structure

Error In:

Completeness

Description:

Textual elements use themselves in their own definition, via a "chain" definition.

Example:

Erroneous Elements:

Actions, states, and transition labels

(C17111) Switch/case structure is missing default entry

Error In:

Completeness

Description:

The switch_c statement is missing the default case entry, or the case_ada statement is missing the others when_ada entry.

Example:

```
switch_c (X)
{
   case_c 1:
        Y=1;
   case_c 2:
        Y=2;
}
```

Erroneous Elements:

Actions, states, and transition labels

(C18000) Compound boxes with no start arrow and not default transition

Error In:

Completeness

Description:

Compound boxes with no start arrow and not default transition.

Erroneous Elements:

(C18001) Compound boxes with no end connector

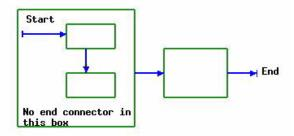
Error In:

Correctness

Description:

Compound box does not contain an end connector.

Example:



Erroneous Elements:

Flow chart compound box

(C18002) Arrows crossing box boundaries

Error In:

Correctness

Description:

Arrow starts inside one box and ends in another box.

Erroneous Elements:

Arrows

(C18003) Loops in element definition

Error In:

Correctness

Description:

Textual elements use themselves in their own definition, via a "chain" definition.

Example:

Compound event E1 is defined as 'E2 or E3'; E2 is defined as 'E1 or E4'.

Erroneous Elements:

All textual elements in the loop

(C18004) Aliases defined as non variable or non bitarray

Error In:

Correctness

Description:

Aliases are illegally defined because the element appearing in the definition of the alias is defined as a non-variable compound or constant, or it is not a bit-array.

Erroneous Elements:

Data-items

(C18005) Arrays with an out of range index

Error In:

Correctness

Description:

Arrays or bit-arrays are used with an index value that is out of the defined index range.

Example:

A is an integer array from 1 to 100. The model contains the following action:

$$A(101) = 1$$

Erroneous Elements:

Data-items, fields, conditions, and events

(C18007) Arrays with indices in reverse order

Error In:

Correctness

Description:

There are arrays or bit-arrays for which there are references to slices whose borders are in a reverse order relative to their type definition.

Example:

A is a bit-array from 31 down to 0. The model contains the following action:

$$A(0..7) = 3$$

Erroneous Elements:

Data-items, fields, conditions, and events

(C18009) Constants in inconsistent definition

Error In:

Correctness

Description:

There are either constant data-items or conditions whose values do not match their type definition; constant strings, arrays, or integers whose length does not match their defined length; or a constant integer whose value is not in the defined value range.

Erroneous Elements:

Data-item or condition

(C18010) Data elements defined as arrays of bit

Error In:

Correctness

Description:

Elements are defined as array of a User-Defined Type (UDT), which is defined as bit.

Example:

DI1 defined as array of BIT1, which is defined as bit.

Erroneous Elements:

Data-items, UDTs, and fields

(C18011) Elements using uninitialized context variables

Error In:

Correctness

Description:

Elements contain action expressions that use an uninitialized context variable.

Example:

There is a transition labeled with the following label:

```
E / Y=$X; $X=Z  \$X \text{ is used before any value is assigned to it.}
```

Erroneous Elements:

States, transitions, and actions

(C18013) Elements containing infinite while loops

Error In:

Correctness

Description:

This check detects cases in which the while loop control expression does not contain a context variable and there is no break statement in the loop.

Erroneous Elements:

States, transitions, and actions

(C18015) Elements containing for loops with erroneous range indices

Error In:

Correctness

Description:

Elements contain action expressions in which there are for loop statements with invalid ranges.

Example:

There is an action that contains the following for loop statements:

```
for $I in 10 to 1 loop
...
for $I in 1 down to 10 loop
```

Erroneous Elements:

States, transitions, and actions

(C18017) Numeric expressions using bit-arrays longer than 32 bits

Error In:

Correctness

Description:

There are elements containing numeric expressions that use bit-arrays longer than 32 bits. There is an automatic conversion from a bit-array to a numeric value only for a bit-array that is less than or equal to 32 bits.

Erroneous Elements:

States, transitions, and actions

(C18019) Expressions containing operation between arrays with unequal length

Error In:

Correctness

Description:

Elements contain assignments or comparisons between arrays or array slices of different lengths.

Example:

There is an action that contains the assignment A=B, where A is defined as an array from 1 to 3, and B is an array from 1 to 5.

Erroneous Elements:

States, transitions, and actions

(C18021) Loops in index definition

Error In:

Correctness

Description:

Data elements use constants in their definition in a "circular" manner.

Example:

AR is an array from 1 to N, while N is defined as rindex (AR).

Erroneous Elements:

Data-items, conditions, events, and user-defined types

(C18023) Defined data elements that are used incorrectly

Error In:

Correctness

Description:

Elements contain expressions in which data-items that are explicitly defined to be of some data-type are used in a way that does not match the type consistency and conversion rules.

Example:

I is defined as an integer; S is defined as a string. There is an action that contains the following assignment:

I=S

Erroneous Elements:

States, transitions, events, conditions, data-items, and actions

(C18025) Data elements without type definition that are used inconsistently

Error In:

Correctness

Description:

There are unresolved or explicitly defined data-items with no type definition that are used in expressions in an inconsistent manner.

Example:

D is an unresolved element (it is not explicitly defined); I is an integer; S is a string. D appears in the following assignments:

D=I; D=S

Erroneous Elements:

Data-items, conditions, and user-defined types

(C18027) Predefined Statemate functions that are used incorrectly

Error In:

Correctness

Description:

Predefined Statemate functions are used with parameters of a wrong type, the wrong number of parameters, or the wrong return type.

Erroneous Elements:

Functions

(C18029) Subroutines that are used incorrectly

Error In:

Correctness

Description:

User functions are used inconsistently in different expressions (for example, with different return type, different parameter type, or a different number of parameters).

Note

When working with MicroC components, this test also reports situations where a subroutine is called with an actual 'out' parameter that is bound to an external symbol with get/set APIs.

Erroneous Elements:

Functions

(C18031) Decision box(es) with same boolean value on both exiting arrows

Error In:

Correctness

Description:

A decision box has two exiting arrows with the same value.

Example:

Erroneous Elements:

Decision box

(C18033) Default transitions with illegal sources

Error In:

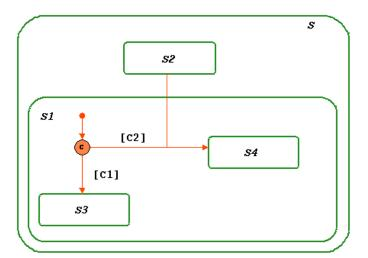
Correctness

Description:

Transitions have multiple sources and one of them is either a conditional connector or a history connector.

Example:

In the following figure, the compound transition entering S4 (whose source set consists of the default connector in S1 and the state S2) is an erroneous transition.



Erroneous Elements:

Components of the erroneous transitions

(C18043) The tested statechart has multiple top-level states and no default entrance

Error In:

Correctness

Description:

There are several top-level states in the statechart and no default transition is drawn to any of them.

Erroneous Elements:

The test chart

(C18045) Instance off-page connectors with same name as in-page connector

Error In:

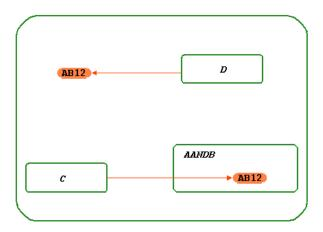
Correctness

Description:

Diagram connectors drawn in an instance state have the same name as another in-page connector in the chart.

Example:

In the following figure, the instance off-page connector AB12 erroneously has the same name as the in-page connector, the target of the transition from D.



Erroneous Elements:

Instance connectors

(C18047) Multiple instance off-page connectors with conflicting arrow directions

Error In:

Correctness

Description:

Diagram connectors are drawn in an instance state in which another connector having the same name but conflicting arrow directions is drawn.

Erroneous Elements:

Instance connectors

(C18049) Definition off-page connectors with same name as in-page connectors

Error In:


Correctness

Description:

Definition off-page connectors match to an instance off-page connector and have the same name as an in-page diagram connector.

Example:

In the following figure, the definition chart B has an off-page diagram connector AB12. The off-page connector has the same name as the in-page connector and is therefore illegal.



Erroneous Elements:

Connectors

(C18051) Definition off-page connectors with conflicting arrow directions in instance off-page connector

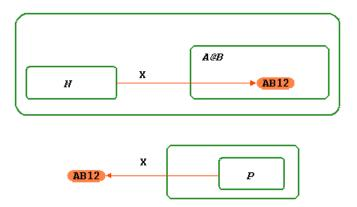
Error In:

Correctness

Description:

There are definition off-page connectors whose matching connector in the instance chart has a conflicting arrow direction.

Example



Erroneous Elements:

Definition off-page connectors

(C18053) Generic instances with inconsistent parameter binding

Error In:

Correctness

Description:

There is inconsistency between the actual bindings in the instance box and the defined formal parameters in the generic chart.

Erroneous Elements:

Instance boxes

(C18057) Combinational elements aliases of registered elements or vice versa

Error In:

Correctness

Description:

An alias data-item is used as a combinational element—it is assigned a value in a combinational assignment, whereas the element that appears in its definition is used as a registered element, or vice versa.

Erroneous Elements:

Data-items

(C18061) Elements using field references that do not appear in the record/union definition

Error In:

Correctness

Description:

Elements contain expressions in which a field of an explicitly defined record or union is used, but the field does not appear in the record or union definition.

Erroneous Elements:

States, transitions, and textual elements

(C18062) Elements erroneously using field references

Error In:

Completeness

Description:

Elements erroneously reference fields.

Erroneous Elements:

Any element referencing fields.

(C18063) Formal parameters whose data-type is not global

Error In:

Correctness

Description:

Formal parameters are defined to be of some User-Defined Type (UDT), but the UDT is defined in the generic chart. The UDT is not visible outside the generic chart; therefore, an actual binding cannot have this type.

Erroneous Elements:

Data-items (formal parameters)

(C18065) Actual binding whose data-type is not global

Error In:

Correctness

Description:

Data-items used as actual bindings in an instance box are defined to be of some User-Defined Type (UDT), but the UDT is not global (it is defined in some chart, and not in a GDS). This UDT is not visible to the generic chart; therefore, a formal parameter cannot have this type.

Erroneous Elements:

Data-items

(C18067) Empty Records/Unions

Error In:

Correctness

Description:

Data-items or data-types are defined to be a record or union, but there are no fields defined in the structure. This is a correctness error because it is a fatal error situation for some tools.

Erroneous Elements:

Data-items or user-defined types

(C18075) Elements containing out of range assignments of enumerated values

Error In:

Correctness

Description:

An element of some subtype is assigned a value that belongs to the enumerated type, but is not in the range of the subtype.

Example:

in definition of SCH ADA: ACTION WORKING DAY=SAT

Erroneous Elements:

Textual elements, boxes, and arrows

(C18077) procedures/Functions that are used incorrectly

Error In:

Correctness

Description:

Either procedures are used as functions (treated in some expression as if they return a value), or functions are used as procedures (called in expression where an action is expected).

Example:

Function FACTORIAL used as Procedure in definition of SCH_ADA:ACTION: FACTORIAL(Y)

Erroneous Elements:

Subroutines

(C18079) Callback procedures that are used/defined incorrectly

Error In:

Correctness

Description:

Procedures are used as callbacks, whose first parameter is not of type string or not of mode Input.

Example:

```
CALLBACK P1, is an "Output" parameter
```

Erroneous Elements:

Subroutines

(C18081) Elements containing subroutine calls with conflicting length of parameters

Error In:

Correctness

Description:

There are subroutine calls where the actual parameter's length conflicts with the corresponding formal parameter definition, or whose length is unknown.

Example:

```
STATE1
CALLBACK(A,ARRAY,3)
ARRAY - Unknown length
```

Erroneous Elements:

Textual elements, boxes, and arrows

(C18085) Elements not declared as parameters or as variables

Error In:

Correctness

Description:

There are elements used in the tested procedural statechart/flowchart that are not declared as local variables, parameters, or global data of the connected procedure.

Example:

```
data-item L2 condition C
```

Erroneous Elements:

Data-items and conditions

(C18087) Local variables overriding parameters or global definitions

Error In:

Correctness

Description:

A local variable of the tested procedural statechart/flowchart overrides a parameter or global definition of the connected procedure.

Example:

P1 overriding parameter

Erroneous Elements:

Local variables

(C18089) Subroutine using recursive calls

Error In:

Correctness

Description:

Subroutines use recursive calls (either directly or by other subroutines).

Example:

```
SR3 called from SR2
SR2 called from SR3
```

Erroneous Elements:

Subroutines

(C18091) Subroutines using elements not declared as parameters, local-variables, or globals

Error In:

Correctness

Description:

Subroutines that use elements are not declared as parameters, local-variables, or globals. All elements used in the subroutine code should be declared, including constant data-items and conditions, enumerated values, other subroutines, and user-defined types.

Example:

subroutine F L2

Erroneous Elements:

Subroutines

(C18093) Subroutines that contain references to activities

Error In:

Correctness

Description:

The subroutine contains references to activities.

Example:

```
subroutine F
Activity A used in GLOBAL1
```

Erroneous Elements:

Subroutines

(C18095) Subroutines with illegal parameter type or return type

Error In:

Correctness

Description:

There is a subroutine where a User-Defined Type (UDT) is the return type, or the type of a parameter. The following table below lists the illegal definitions for UDTs.

Туре	Return Type	Parameter
UDT array of string	(*)	**Illegal**
UDT array of bit-array	(*)	**Illegal**
UDT array of direct R/U	(*)	**Illegal**
UDT queue of anything	**Illegal**	**Illegal**
Array of queue (any dimension)	**Illegal**	**Illegal**

(*) In these cases, a middle UDT is needed. For example, if the return type of a function should be an array of string, it should be defined as:

```
UDT array of STR_UDT, and STR_UDT, a string
```

Format:

Example:

```
subroutine F1
return type ARR_STR1, defined as array of string
   STR_QUEUE1, type of parameter P1, defined as queue
```

Erroneous Elements:

Subroutines

(C18097) Subroutines with illegal local variable type

Error In:

Correctness

Description:

Local variables are defined as a User-Defined Type (UDT), as a queue, or an array (of any dimension) of a queue.

Erroneous Elements:

Subroutines

(C18099) Local variables with illegal type

Error In:

Correctness

Description:

Local variables are defined as a user-defined type (UDT), as a queue, or an array (of any dimension) of a queue.

Example:

Erroneous Elements:

Subroutines

(C18101) Subroutines with illegal/missing return command

Error In:

Correctness

Description:

There are functions without a RETURN command, procedures with a RETURN command, or a function with a return type that conflicts with the returned value's type.

Erroneous Elements:

Subroutines

(C18103) Subroutines that call other subroutines whose global elements are missing from the calling subroutine definition

Error In:

Correctness

Description:

Global elements of a subroutine, SUB, must be declared as global elements of any other subroutine that calls SUB.

Erroneous Elements:

Subroutines

(C18105) Subroutines with local variables/parameters overriding parameters/globals

Error In:

Correctness

Description:

There are subroutines with local variables that override parameters or globals, or there are parameters that override globals.

Erroneous Elements:

Subroutines

(C18107) Subroutine with illegal combination of type and implementation

Error In:

Correctness

Description:

There are subroutines with an illegal combination of type and implementation.

Erroneous Elements:

Subroutines

(C18109) Elements containing a truth table with illegal factorization structure

Error In:

Correctness

Description:

United input cells are not nested in a previous union; or, there are two or more rows that share the same input section, but have different output sections.

Erroneous Elements:

Subroutines and actions

(C18111) Elements containing a truth table with illegal combination of inputs

Error In:

Correctness

Description:

Elements are described by truth tables using the same element twice as an input (via aliases). This check ensures that the same element is not used twice as a whole, but does not check overlapping of slices.

Erroneous Elements:

Subroutines and actions

(C18113) Elements containing a truth table with illegal combination of outputs

Error In:

Correctness

Description:

Elements are described by truth tables using the same element twice as an output (via aliases).

Erroneous Elements:

Subroutines and actions

(C18115) Elements containing out of range integer/real assignments

Error In:

Correctness

Description:

Elements contain assignments of integers, where an out-of-range value is assigned to a restricted range integer, or one restricted range integer is assigned to another where there is no intersection of ranges. It tests if an integer or real value is compared with a value outside its range, as well as values assigned to integer or real variable.

Erroneous Elements:

States, actions, data-items, and transitions

(C18117) Switch/Case structure contains more than one default entry

Error In:

Correctness

Description:

The switch_c statement has more than one default case entry, or the case_ada statement has more than one others when_ada entry.

Example:

```
switch_c (X)
{
    case_c 1:
        Y=1;
    default:
        Y=0;
    case_c 2:
        Y=2;
    default:
        Y=3;
}
```

Erroneous Elements:

Actions, states, and transition labels

(C18119) Illegal switch structure: contains conditional break

Error In:

Correctness

Description:

The break action is not supported in if blocks.

Example:

```
switch(X) {
  case RED: y=5;
    if(COND1) then break
    endif;
  break
  .
```

Erroneous Elements:

Actions, states, and transition labels

(C18121) Illegal switch structure: non-unique selected entries

Error In:

Correctness

Description:

The switch_c structure contains a case entry that is repeated. Only the first entry will be executed.

Example:

```
switch_c (X)
{
    case_c 1:
        Y=1;
    case_c 1:
        Y=2;
    default:
        Y=3;
}
```

Erroneous Elements:

Actions, states, and transition labels

(C18123) Inconsistent initial value

Error In:

Correctness

Description:

An element has a default value that is inconsistent with its type and range definition.

Example:

Integer data-item x has a minimum value of 0, maximum value of 20, and a default value A. Integer data-item A is a constant set to 40. Because A is outside the minimum and maximum for A, it is an inconsistent initial value.

Erroneous Elements:

Integer and real data-items

(C18125) Inconsistent range definition

Error In:

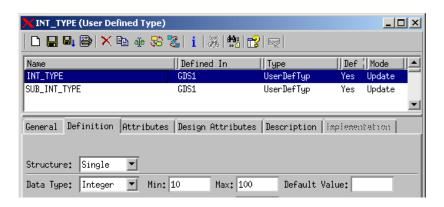
Correctness

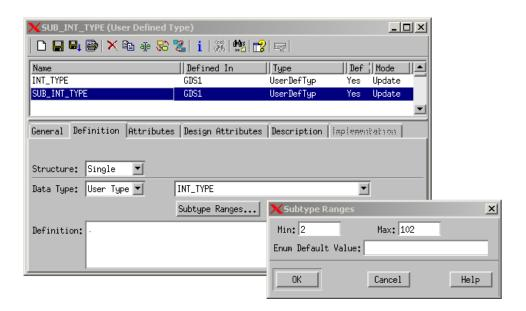
Description:

This test warns about user-defined type definitions where the sub-type ranges are inconsistent with the parent type definition.

Example:

INT_TYPE is an integer User Defined Type and has a defined minimum/maximum range of 10 - 100 (as shown in the first figure below). SUB_INT_TYPE is a User Defined Type of INT_TYPE and has a range defined outside of 10 - 100 (as shown in the second figure below).





Erroneous Elements:

User-defined types

(C18127) Empty information-flows

Error In:

Correctness

Description:

Array index expression does not result in an integer or contain elements with illegal type.

Example:

Case I:

Arr2 is an integer array from LeftInd2 to RightInd2.

LeftInd2 is defined as:

Single, Constant, with Data Type set to None, and definition set to SubDef2

SubDef2 is defined as:

Case II:

Arr1 is an integer array from LeftInd to RightInd.

LeftInd is defined as:

Single, Constant, with Data Type set to None, and definition set to SubDef

SubDef is defined as:

Single String Constant with definition set to 'My Definition'

(C19000) Events(s), 'Its Task' is defined as 'default'

Error In:

Design

Description:

There are Events with their "Its Task" Design-Attribute set to "default".

Erroneous Elements:

Events

(C19001) Events marked as 'Task Event' are not connected with ENTENDED Task.

Error In:

Design

Description:

There are Events, which their "Its Task" Design-Attribute is not referring to a Task of type "Extended".

Erroneous Elements:

Events

(C19002) Either 'send' or receive' are operated on nonmessage elements

Error In:

Design

Description:

There are Data-Items, which are used with the operators send (sn!()) or receive (rc!()), without being defined as Messages in their Design-Attributes.

Erroneous Elements:

Data-Items

(C19003) Either 'get' or 'release', are operated on nonresource elements

Error In:

Design

Description:

There are Conditions, which are used with the operators get (gt!()) or release (rl!()), without being defined as Resources in their Design-Attributes.

Erroneous Elements:

Conditions

(C19004) Data-items or/and conditions, mapping to external symbol, which is not unique

Error In:

Design

Description:

There is more than one Element with the same value to their "Bind Symbol Name" Design-Attribute.

Erroneous Elements:

Data-Items and Conditions

(C19005) Operands in expression, defined neither as double-buffered nor as having buffered access mode

Error In:

Design

Description:

There are Elements that are used with the operators changed (ch()), became-true (tr()) or became-false (fs()), and are not defined as "Double Buffered" or "Buffered Access" in their Design-Attributes.

Erroneous Elements:

Data-Items and Conditions

(C19006) Multiple events, that are 'Task Event', with the same 'Its Task' and the same 'Event Mask'

Error In:

Design

Description:

There is more than one Event that are defined as "Task Event" in their Design-Attributes, and have the same value in their "Event Mask" Design-Attribute.

Erroneous Elements:

Events

(C19007) Events that their its task is not appropriate

Error In:

Design

Description:

There are Events, which their "Its Task" Design-Attribute is set to an invalid "Task" name.

Erroneous Elements:

Events

(C19008) Event(s), that are not 'Task Event", used in flowchart

Error In:

Design

Description:

Event element is defined in a flow chart but in not used as a "Task Event".

Erroneous Elements:

Event Element

(C19009) Derived events that their its task is not appropriate

Error In:

Design

Description:

There are Events that their "Its-Task" Design-Attribute value is referring to a Task that is not any ancestor Activity.

Erroneous Elements:

Data-Items and Conditions

(C19010) Elements unnecessarily defined as double-buffered

Error In:

Design

Description:

There are Elements that defined as "Double Buffered" in their Design-Attributes unnecessarily.

Example:

Data-Item DI1 has its Design-Attribute "Double Buffered" set to "yes", but it is not used with any of the operators tr(), fs() or ch().

Erroneous Elements:

Data-Items and Conditions

(C20003) Usage of incompatible operators/functions

Error In:

Compatibility between MicroC and Statemate

Description:

A statechart is using a built-in operator or function that is not supported by the MicroC Code Generator.

Erroneous Elements:

Actions, conditions, data-items, states, subroutines, and transition labels

(C20004) Usage of incompatible operators on a record data-item

Error In:

Compatibility between MicroC and Statemate

Description:

A statechart is using a built-in operator on a data-item of type record, which is not supported by the MicroC Code Generator.

Erroneous Elements:

Actions, conditions, data-items, states, subroutines, and transition labels

Activity Chart Checks

This section documents the Check Model checks for activity charts. The checks are listed in numerical order.

(C3001) Loops in element definition

Error In:

Correctness

Description:

Textual elements use themselves in their definition via "chain" definitions.

Example:

Compound event E1 is defined as 'E2 or E3'; E2 is defined as 'E1 or E4.'

Erroneous Elements:

All textual elements in the loop

(C3003) Aliases defined as non variable or non bitarray

Error In:

Correctness

Description:

Aliases, illegally defined because of the element appearing in the definition of the alias, are defined as non-variable (compound or constant) or non-bit-array.

Example:

X2 is a single bit-array from 1 to 14, defined in chart TOP. X2_INIT is a single integer, with usage of Alias, defined in chart TOP to be X2(2). The error occurs on data-item X2_INIT.

Erroneous Elements:

Data-items

(C3005) Arrays with an out of range index

Error In:

Correctness

Description:

Arrays or bit-arrays are used with an index value out of the defined index range.

Example:

```
A is an integer array from 1 to 100. There is an action in the model: A(101)=1
```

Erroneous Elements:

Data-items, fields, conditions, and events

(C3007) Arrays with indices in reverse order

Error In:

Correctness

Description:

Arrays or bit-arrays reference slices whose borders are in reverse order relative to their type definition.

Example:

A is a bit-array from 31 down to 0. There is an action in the model:

$$A(0..7) = 3$$

Erroneous Elements:

Data-items, fields, conditions, and events

(C3009) Constants with inconsistent definition

Error In:

Correctness

Description:

One of the following situations:

- There are constant data-items or conditions whose values do not match their type definition
- There are constant strings, arrays, or integers whose length does not match their defined length.
- There are constant integers whose values are not in the defined value range.

Erroneous Elements:

Data-items and conditions

(C3010) Data elements defined as arrays of bit

Error In:

Correctness

Description:

There are elements defined as arrays of a user-defined type (UDT) that is defined as bit.

Example:

DI1 defined as array of BIT1, which is defined as bit

Erroneous Elements:

Data-items, user-defined types, and fields

(C3011) Elements using uninitialized context variables

Error In:

Correctness

Description:

Elements contain action expressions in which an uninitialized context variable is used.

Example:

A transition has the following label:

```
E/Y=$X; $X=Z
```

\$x is used before any value is assigned to it.

Erroneous Elements:

Activities and actions

(C3013) Elements containing infinite While Loops

Error In:

Correctness

Description:

Elements contain action expressions that have infinite while loop statements. The check detects cases where the while loop control expression does not contain a context variable or a break statement in the loop.

Example:

A mini-spec contains the following expression:

```
EV / while COND1 loop
A=B;
end loop
```

The expression contains no context variable or break statement.

Erroneous Elements:

Activities and actions

(C3015) Elements containing For Loops with erroneous range indices

Error In:

Correctness

Description:

Elements contain action expressions that have for loops statements with an invalid range.

Example:

An action contains the following for loop statement:

```
for $I in 10 to 1 loop
```

The correct statement would use downto.

Erroneous Elements:

Activities and actions

(C3017) Numeric expressions using bit-arrays longer than 32 bits

Error In:

Correctness

Description:

Elements contain numeric expressions that have bit-arrays longer than 32 bits. Conversion occurs automatically from a bit-array to a numeric value only for a bit-array with less than or equal to 32 bits.

Erroneous Elements:

Activities and actions

(C3019) Expressions containing operations between arrays with unequal length

Error In:

Correctness

Description:

Elements contain assignments or comparisons between arrays or array slices of different lengths.

Example:

An action contains the following assignment:

```
A=B when A is defined as an array from 1 to 3, and B is an array from 1 to 5.
```

Erroneous Elements:

Activities, events, conditions, and actions

(C3021) Loops in index definition

Error In:

Correctness

Description:

Data elements use constants in their definition in a "circular" manner.

Example:

```
AR is an array from 1 to N while N is defined as rindex (AR) \,
```

Erroneous Elements:

Data-items, conditions, events, and user-defined types

(C3023) Defined data elements that are used incorrectly

Error In:

Correctness

Description:

Elements contain expressions in which data-items that are explicitly defined to be of some data-type are used in a way that does not match the type consistency and conversion rules.

Example:

I is defined as an integer; S is defined as a string. There is an action that contains the following assignment:

I=S

Erroneous Elements:

Activities, events, conditions, data-items, and actions

(C3025) Data elements without type definition that are used inconsistently

Error In:

Correctness

Description:

Unresolved or explicitly defined data-items with no type definition or specified type are used in expressions in an inconsistent manner.

Example:

D=I; D=S

Erroneous Elements:

Data-items, conditions, and user-defined types

(C3027) Predefined functions that are used incorrectly

Error In:

Correctness

Description:

Predefined functions are used with parameters of a wrong type, the wrong number of parameters, or an incorrect return type.

Example:

A mini-spec contains the following expression, where \mathtt{THETA} is defined as a real and \mathtt{C} is defined as a condition:

```
EV /C = sin(THETA)
C should be a real.
```

Erroneous Elements:

Functions

(C3029) User functions that are used inconsistently

Error In:

Correctness

Description:

User functions are used inconsistently in different expressions—for example, with different return type, parameter type, or number of parameters.

Note

When working with MicroC components, this test also reports situations where a subroutine is called with an actual 'out' parameter that is bound to an external symbol with get/set APIs.

Example:

A subroutine SUB_1 is defined as a function with two input parameters that returns an integer. An activity ACT_1 contains the following mini-spec, where Y is defined as an integer:

A second activity on the same chart contains the following mini-spec, where z is defined as a condition:

```
EV_2/Z=SUB_1(A2,B2)
```

The error is generated on the SUB_1 function because the return type is used as an integer in the first activity and as a condition in the second activity.

A third activity on the same chart contains the following mini-spec:

```
EV_3/W=SUB_1(A3,B3,C3)
```

The error is also generated in this case due to an inconsistent number of parameters.

Erroneous Elements:

Functions

(C3031) Loops in compound flow-lines

Error In:

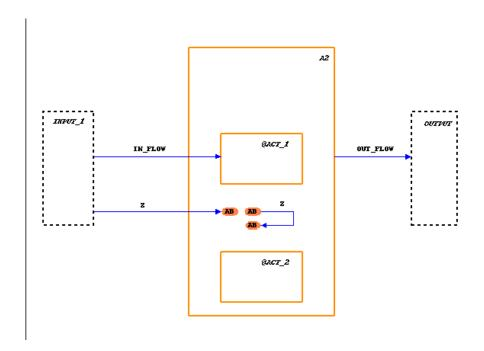
Correctness

Description:

A group of flow-line segments, linked through connectors, create a loop or cycle that does not contain an activity or data-store.

Example:

In the following figure, the data-flow with label z is shown as having the same source and target (diagram connector AB), thus creating a loop.



Erroneous Elements:

Flow-line segments in loops.

(C3033) Compound flow-lines with identical sources and targets

Error In:

Correctness

Description:

Compound flow-lines with identical sources and targets (loopback flow-lines).

Example:

The following figure shows the simplest case:



Erroneous Elements:

Compound flow-lines

(C3035) Flow-line segments with illegal joints

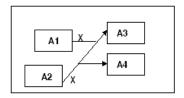
Error In:

Correctness

Description:

Compound flow-lines are constructed by using joint connectors in a confusing order.

Example:



Erroneous Elements:

Components of the erroneous flow-lines

(C3037) Flow-lines between data-stores

Error In:

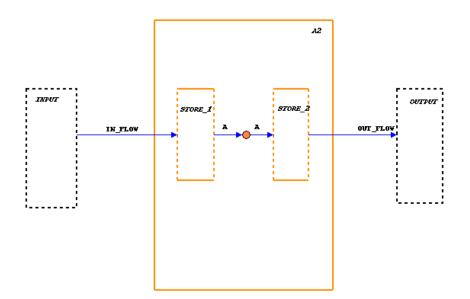
Correctness

Description:

Compound flow-lines denote a flow of information between data-stores, which are passive elements.

Example:

In the following figure, data-item A is shown flowing from STORE_1 to STORE_2 via a junction connector.



(C3039) Flow-lines between external activities

Error In:

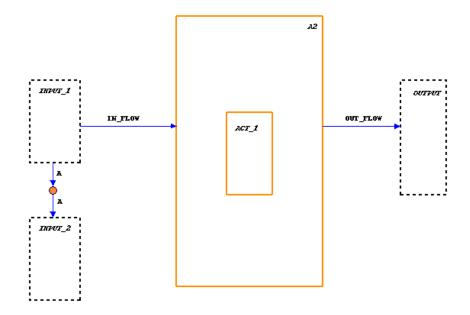
Correctness

Description:

There are compound flow-lines between external activities. These flow-lines, even if they exist, should not be specified in the chart where the source and target activities are external, and therefore out of the description scope.

Example:

In the following figure, data-item A is shown flowing between external activities INPUT_1 and INPUT_2.



Erroneous Elements:

• Components of the erroneous flow-lines

(C3041) Conflicting labels on flow-line components

Error In:

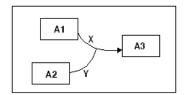
Correctness

Description:

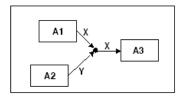
There are compound flow-lines whose segments are labeled with conflicting labels.

Example:

In the following figure, if x and y include different data elements (such as events, conditions, or data-it ems), the flow-line from A1 and A2 to A3 is incorrect.



As shown in the following figure, the compound flow-line from A2 to A3 is incorrect because its labels are x and y. However, the compound flow-line from A1 to A3 is correct.



Erroneous Elements:

Components of the erroneous flow-lines

(C3043) Composition connectors with multiple entrances and multiple exits

Error In:

Correctness

Description:

There are composition connectors with multiple entering flow-lines and multiple exiting flow-lines.

Erroneous Elements:

Connectors

(C3045) Instance off-page connectors with same name as in-page connector

Error In:

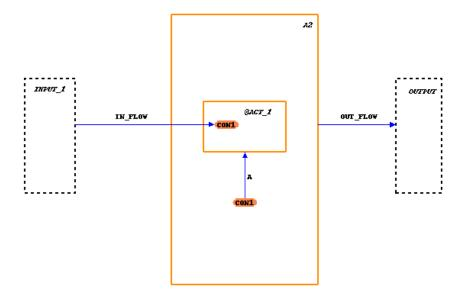
Correctness

Description:

There are off-page diagram connectors drawn in an instance activity that have the same name as another in-page connector in the chart.

Example:

As shown on the following figure, the off-page diagram connector drawn in @ACT_1 has the same name as the in-page connector CON1.



Erroneous Elements:

Instance connectors

(C3047) Multiple instance off-page connectors with conflicting arrow directions

Error In:

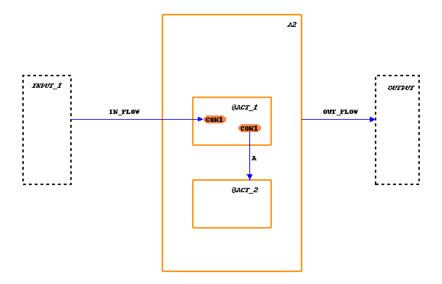
Correctness

Description:

There are off-page diagram connectors drawn in an instance activity in which another connector with the same name, but conflicting arrow directions, is drawn.

Example:

The following figure shows an off-page diagram connector drawn in @ACT_1 with an incoming arrow, which conflicts with a second off-page diagram connector with an outgoing arrow.



Erroneous Elements:

Instance connectors

(C3049) Definition off-page connectors with same name as in-page connector

Error In:

Correctness

Description:

There is a definition off-page connector that matches an instance off-page connector and has the same name as an in-page diagram connector.

This check is performed only when you specify with definition charts. The error is reported in the definition chart.

Erroneous Elements:

Connectors

(C3051) Definition off-page connectors with conflicting arrow directions in instance off-page connector

Error In:

Correctness

Description:

There are definition off-page connectors whose matching connector in the instance chart has a conflicting arrow direction.

This check is performed only when you specify with definition charts. The error is reported in the definition chart.

Erroneous Elements:

Definition off-page connectors

(C3053) Elements that flow to/from instance with contradicting source/target name in definition chart

Error In:

Correctness

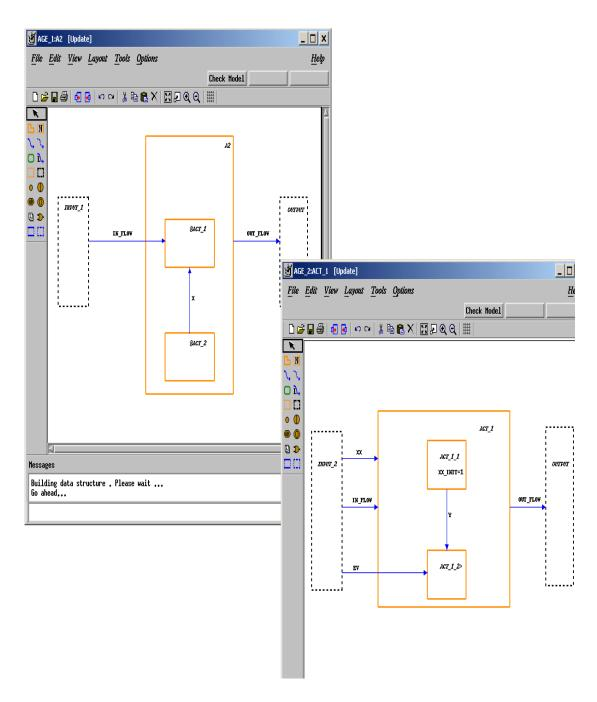
Description:

There are elements that flow to or from both an instance activity and an external activity in the off-page definition chart, but the source or target name in the off-page definition chart is not the same as the name or synonym in the instance chart.

This check is performed only when you specify with definition charts. The error is reported in the instance chart.

Example:

In the following figure, this error is generated when testing chart A2, where IN_FLOW flows from external activity INPUT_1 to instance activity ACT_1. However, in the off-page definition chart, IN_FLOW is shown flowing from external activity INPUT_2.



Erroneous Elements:

Events, conditions, data-items, information-flows, and fields

(C3055) Elements that flow to/from definition with contradicting source/target name in instance chart

Error In:

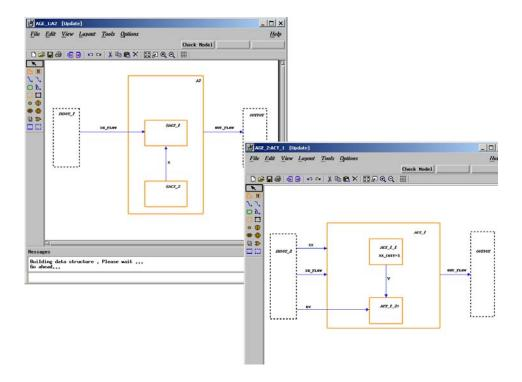
Correctness

Description:

There are elements that flow to or from both an external activity in the off-page definition chart and the instance activity, but the source or target and the name or synonym in the instance are not the same as the name in the off-page definition chart. This check is performed only when you specify with definition charts. The error is reported in the definition chart.

Example:

In the following figure, this error is generated when testing chart AXT1, where IN_FLOW flows from external activity INPUT_2 to activity ACT_1. However, in the off-page definition chart, IN_FLOW is shown flowing from external activity INPUT_1.



Erroneous Elements:

Events, conditions, data-items, and information-flows

(C3059) Generic instances with inconsistent parameter binding

Error In:

Correctness

Description:

There is inconsistency between the actual bindings in the instance box and the defined, formal parameters in the generic chart.

Example:

A generic activity chart has a formal parameter x, which is defined as an integer. An activity chart contains an instance of this generic chart and has an actual parameter x1, which is bound to x. The actual parameter x1 is defined as a condition and is, therefore, inconsistent with the formal parameter definition.

Erroneous Elements:

Instance boxes

(C3061) Controlled-termination activities that contain stop action

Error In:

Correctness

Description:

There are activities of reactive-controlled termination type, with STOP (sp!) action in their mini-spec.

Erroneous Elements:

Activities

(C3063) Self-termination activities that do not contain stop action

Error In:

Correctness

Description:

There are activities of reactive-self termination type, but there is no STOP (sp!) action in their mini-spec.

Erroneous Elements:

Activities

(C3065) Combinational elements aliases of registered elements or vice versa

Error In:

Correctness

Description:

An alias data-item is used as a combinational element and assigned a value in a combinational assignment, but the element that appears in its definition is used as a registered element, or vice versa.

Example:

In the following figure:

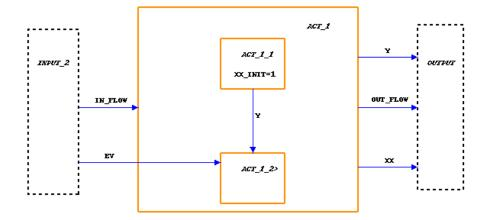
- xx is defined as a bit-array from 1 to 10.
- XX_INIT is defined as a single bit alias of XX defined as XX(1).
- Activity ACT_1_1 contains the following combinational assignment:

XX_INIT=1

• Activity ACT_1_2 contains the following mini-spec:

EV/XX(1)=1

The error is reported on XX_INIT.



Erroneous Elements:

Data-items

(C3067) Combinational elements assigned a value multiple times in the same entity

Error In:

Correctness

Description:

A combinational assignment is assigned a value in two separate, combinational assignments in the tested activity.

Erroneous Elements:

Data-items

(C3069) Elements using field references that do not appear in the record / union definition

Error In:

Correctness

Description:

There are elements that contain expressions in which a field of an explicitly defined record or union is used, but the field does not appear in the definition of the record or union.

Example:

A record data-item REC_1 flows from activity ACT_1. REC_1 is defined to have two fields, F1 and F2, both of which are integers. The activity ACT_1 contains the following mini-spec:

```
EV/REC.F3 = 4
```

The error occurs because F3 does not appear in the definition of REC_1.

Erroneous Elements:

Activities and textual elements

(C3070) Elements erroneously using field references

Error In:

Completeness

Description:

Elements erroneously reference fields.

Erroneous Elements:

Any element referencing fields.

(C3071) Formal parameters whose data-type is not global

Error In:

Correctness

Description:

Formal parameters are defined in terms of a User-Defined Type (UDT), but the UDT is defined in the generic chart. Because the UDT is not visible outside the generic chart, any actual binding cannot have this type. The error is generated in the tested generic chart.

Note

UDTs are normally defined in a Global Definition Set (GDS).

Erroneous Elements:

Data-items with formal parameters

(C3073) Actual binding whose data-type is not global

Error In:

Correctness

Description:

Data-items, used as actual bindings in an instance box, are defined to be of some User-Defined Type (UDT), but the UDT is not global—it is defined in some chart, not in a GDS. Because this UDT is not visible to the generic chart, a formal parameter cannot have this type.

Note

UDTs are normally defined in a GDS.

Erroneous Elements:

Data-items

(C3075) Empty Records/Unions

Error In:

Correctness

Description:

There are data-items or data-types defined to be a record or union, but there are no fields defined in the structure. (This is a correctness error because it is a fatal error situation for some tools.)

Erroneous Elements:

Data-items and user-defined types

(C3077) Non-generic instance blocks with explicit ports

Error In:

Correctness

Description:

There are blocks that are not instances of generic charts and have explicit ports.

Erroneous Elements:

Blocks

(C3079) Blocks containing multiple ports with same name

Error In:

Correctness

Description:

Instance blocks of generic charts have more than one port with the same name.

Erroneous Elements:

Blocks

(C3081) Bus/Signal flowing between two "in ports"

Error In:

Correctness

Description:

There is a bus or signal flowing between two "in" ports.

Erroneous Elements:

The components of the erroneous buses or signals

(C3083) Bus/Signal flowing between two "out ports"

Error In:

Correctness

Description:

There is a bus or signal flowing between two "out" ports.

Erroneous Elements:

The components of the erroneous buses or signals

(C3085) Sub-types that conflict with enumerated type definition

Error In:

Correctness

Description:

One of the following situations:

- Values that do not appear in the definition of an enumerated type are used.
- Values in the subtype definition are not in the same order as in the definition of the enumerated type.
- Values are missing from the subtype definition.

Format:

```
<subtype name> (sub range of <enumerated-type name>):
<enum-value> - missing in <enumerated-type name>
<enum-value> - missing in <subtype name>
<enum-value> - incorrect ordinal in <subtype name>
```

Example:

```
WORKING_DAYS (sub range of DAYS)
MONDAY - missing in DAYS
TUE - missing in WORKING_DAYS
WED - incorrect ordinal in WORKING_DAYS
```

Erroneous Elements:

User-defined types

(C3087) Tasks/procedures that are used incorrectly

Error In:

Correctness

Description:

Tasks can be bound only to activities—any other usage, including expressions, is incorrect. Procedures and functions cannot be bound to activities.

Format:

<subroutine name> (defined as <task/procedure/ function>) used as function/task> in definition of <element name>

Example:

A procedure PROC_1 is bound (using subroutine binding) to a reactive activity ACT_1.

Erroneous Elements:

Subroutines

(C3089) Elements containing out-of-range assignments of enumerated values

Error In:

Correctness

Description:

An element of some subtype is assigned a value that belongs to the enumerated type, but is not in the range of the subtype.

Format:

```
in <definition/mini-spec...> of <element name>
<the assignment expression>
```

Example:

An enumerated type DAYS is defined as {MON, TUE, WED, THU, FRI, SAT, SUN}. WEEKEND is defined as a subtype of DAYS {SAT, SUN}. A mini-spec contains the following expression:

EV/WEEKEND=MON;

Erroneous Elements:

Textual elements, boxes, and arrows

(C3091) Procedures/Functions that are used incorrectly

Error In:

Correctness

Description:

Procedures are used as functions or treated in some expression as if they return a value. Functions are used as procedures, or called in expressions where an action is expected.

Format:

```
<Function/Procedure> <subroutine name>
used as <Procedure/Function> in definition of
<element name> <expression of subroutine call>
```

Example:

Function FACTORIAL (returning an integer) is used as a procedure in the following mini-spec:

 ${\tt EV/FACTORIAL(X,Y)}$

Erroneous Elements:

Subroutines

(C3093) External activities in generic chart with "User-Added Code Bindings"

Error In:

Correctness

Description:

External activities defined in generic charts (or descendants of generic charts) have a subroutine binding to a task, function, or procedure. The error is reported in the tested generic chart.

Format:

<Function/Procedure> <subroutine name>

Erroneous Elements:

Activities

(C3095) Callback procedures that are used/defined incorrectly

Error In:

Correctness

Description:

Procedures are used as callbacks, whose first parameter is either not of type string or of mode Input.

Format:

```
<subroutine name> <parameter name>,
is an <"Output"/"InOut"> parameter
```

Example:

An activity ACT_1 has a callback binding to a subroutine defined as a procedure:

```
C_BACK(X1,Y1)
```

The subroutine is defined with the following parameters:

- x—A string output parameter
- y—An integer output parameter

The error is generated because the first parameter, x1, should be an input string.

Erroneous Elements:

Subroutines

(C3097) Elements containing subroutine calls with conflicting length of parameters

Error In:

Correctness

Description:

There are subroutine calls where the actual parameter's length conflicts with the corresponding formal parameter definition, or whose length is unknown.

Format:

```
<element name>
<expression of subroutine call>
<actual parameters> - Unknown length
```

Example:

Activity ACT_1 contains the following mini-spec:

```
EV/SUB LEN(X1,Y1)
```

In this mini-spec:

- x1 is an unbounded array of integers.
- ◆ y1 is a string.
- SUB_LEN is a subroutine with the following parameters:
 - x—An array of integers, from 1 to 5
 - y—A string

The error is generated because x1 is of unknown length.

Erroneous Elements:

Textual elements, boxes, and arrows

(C3099) Subroutines using recursive calls

Error In:

Correctness

Description:

Subroutines use recursive calls, either directly or by other subroutines.

Format:

```
<subroutine name1> called from <subroutine name2>
<subroutine name2> called from <subroutine name1>
```

Example:

```
SR3 called from SR2 SR2 called from SR3
```

Erroneous Elements:

Subroutines

(C3101) Subroutines that are used incorrectly

Error In:

Correctness

Description:

Subroutines use elements that are not declared as parameters, local variables, or globals. All elements used in the subroutine code should be declared, including constant data-items or conditions, enumerated values, other subroutines, and user-defined types.

Format:

subroutine <subroutine name>
<used element name>

Erroneous Elements:

Subroutines

(C3105) Subroutines that contain references to activities

Error In:

Correctness

Description:

Subroutines contain references to activities. This can happen only by using a global variable that contains a reference to an activity.

Format:

```
subroutine <subroutine name> Activity <activity name>
used in <global variable name>
```

Example:

subroutine F Activity A used in GLOBAL1

Erroneous Elements:

Subroutines

(C3107) Subroutines with illegal parameter type or return type

Error In:

Correctness

Description:

A subroutine uses an illegal parameter type or return type. The following table lists the illegal definitions for UDTs.

Туре	Return Type	Parameter
UDT array of string	(*)	** Illegal **
UDT array of bit-array	(*)	** Illegal **
UDT array of direct record or union	(*)	** Illegal **
UDT queue of anything	** Illegal **	** Illegal **
Array of queue (any dimension)	** Illegal **	** Illegal **

(*) In these cases, an interim UDT is needed. For example, if the return type of a function should be an array of string, it should be defined as UDT array of STR_UDT, and STR_UDT, a string.

Format:

```
subroutine <subroutine name>
return type <user-def type>, defined as <type> <user-def type>, type of
parameter <parameter>, defined as <type>
```

Example:

A subroutine, defined as a function, has a return type <code>T_ARR_STR</code>. <code>T_ARR_STR</code> is defined as an array of strings from 1 to 5. The error is generated because <code>T_ARR_STR</code> is defined directly. To correct this error, an intermediate UDT is required:

```
\ensuremath{\text{T\_ARR\_STR}} is defined as an array from 12 to 5 of UDT \ensuremath{\text{T\_STR}} \ensuremath{\text{T\_STR}} is defined as a string
```

Erroneous Elements:

Subroutines

(C3109) Subroutines with illegal local variables type

Error In:

Correctness

Description:

Local variables are defined as a user-defined type (UDT) that is a queue or an array (of any dimension) of a queue.

Format:

```
subroutine <subroutine name>
<user-def type>, type of local variable
<local variable>, defined as <type>
```

Example:

A subroutine F1, defined as a procedure, has a local variable LV1 defined in terms of a UDT T_LV1. T_LV1 is defined as a queue of integers, which is an illegal type for local variables.

Erroneous Elements:

Subroutines

(C3111) Subroutines with illegal/missing RETURN command

Error In:

Correctness

Description:

There are functions without a RETURN command, procedures with a RETURN command, or a function with a return type that conflicts with the returned value's type.

Erroneous Elements:

Subroutines

(C3113) Subroutines that call other subroutines whose global elements are missing from the calling subroutine definition

Error In:

Correctness

Description:

Global elements of a subroutine, SUB, must be declared as global elements of any other subroutine calling SUB.

Erroneous Elements:

Subroutines

(C3115) Subroutines with local variables/parameters overriding parameters/globals

Error In:

Correctness

Description:

There are subroutines with local variables that override parameters or globals, or parameters overriding globals.

Erroneous Elements:

Subroutines

(C3117) Subroutines with illegal combination of type and implementation

Error In:

Correctness

Description:

There are subroutines with an illegal combination of type and implementation.

Example:

A subroutine is defined as a task, having an implementation of procedural statechart. Procedural statecharts can be only the implementation of either a function or a procedure.

Erroneous Elements:

Subroutines

(C3119) Elements containing a truth table with illegal factorization structure

Error In:

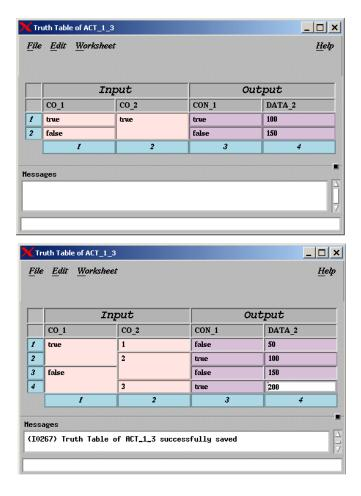
Correctness

Description:

Either joined input cells are not nested in a previous join or there are two or more rows that share the same input section, but have different output sections.

Example:

The following figure show the truth table definition for activity ACT_1. An error is generated because the joined cells in column 2 are not a subset of any previous join. The tool will warn of this situation when you save the truth table.



Erroneous Elements:

Subroutines, actions, and activities

(C3121) Elements containing a truth table with illegal combination of outputs

Error In:

Correctness

Description:

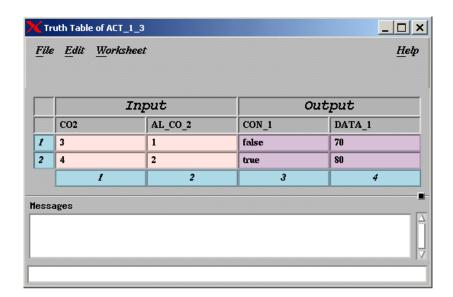
Elements described by truth tables use the same element twice as an output, via aliases.

Note

This check ensures that the same element is not used twice as a whole. The check does *not* compare overlapping of slices.

Example:

The following figure shows the truth table definition for activity ACT_1. CO_2 is defined to be an integer. AL_CO_2 is defined to be an alias of CO_2. An error is generated because CO_2 is the same as AL_CO_2.



Erroneous Elements:

Subroutines, actions, and activities

(C3123) Elements containing a truth table with illegal combination of inputs

Error In:

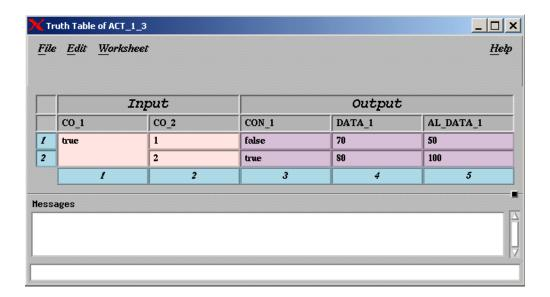
Correctness

Description:

Elements described by truth tables use the same element twice as an input, via aliases.

Example:

The following figure shows the truth table definition for activity ACT_1. DATA_1 is defined to be an integer. AL_DATA_1 is defined to be an alias of DATA_1. An error is generated because DATA_1 is the same as AL_DATA_1.



Erroneous Elements:

Subroutines, actions, and activities

(C3125) Elements containing out of range integer/real assignments

Error In:

Correctness

Description:

Elements contain assignments of integers, where an out-of-range value is assigned to a restricted range integer, or one restricted range integer is assigned to another where there is no intersection of ranges. It tests if an integer or real value is compared with a value outside its range, as well as values assigned to integer or real variable.

Erroneous Elements:

States, actions, data-items, and transitions

(C3127) Activities that contain more than one control activity

Error In:

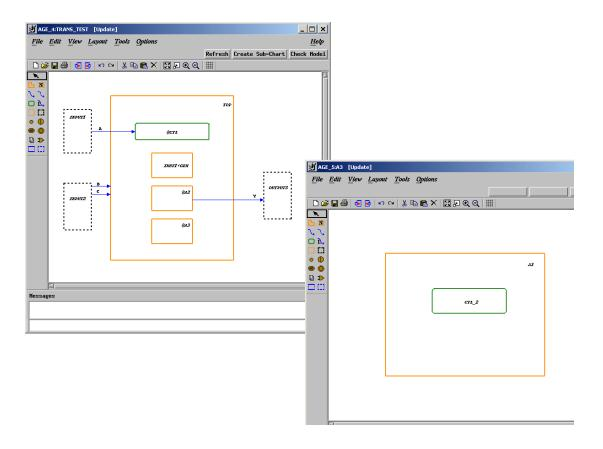
Correctness

Description:

Activities contain more than one control activity, via transparent activities.

Example:

As shown in the following figure, the top-level activity TOP contains a control activity CTL and subactivity A3. A3 is defined within its property as being transparent. The definition chart A3 also contains a control activity CTL_2. The error is generated because activity TOP effectively contains two control activities (because A3 is transparent).



Erroneous Elements:

Activities

(C3129) Activities that contain sub-activities with the same name

Error In:

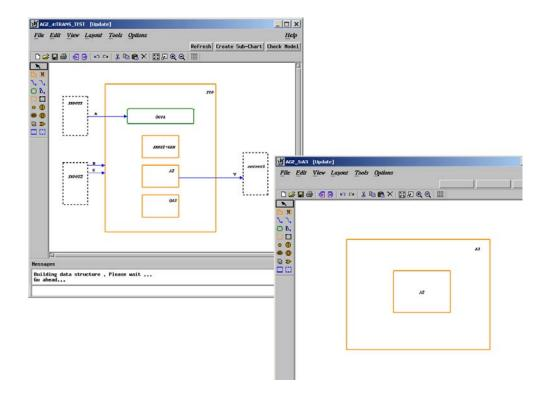
Correctness

Description:

Activities contain subactivities with the same name, via transparent activities.

Example:

As shown in the following figure, the top-level activity TOP contains subactivities A2 and A3. A3 is defined within its property as being transparent. The definition chart A3 also contains a subactivity A2. The error is generated because activity TOP effectively contains two subactivities with the same name (because A3 is transparent).



Erroneous Elements:

Activities

(C3131) Illegal usage of components

Error In:

Correctness

Description:

Illegal usage of components.

Erroneous Elements:

Components

(C3133) Instance components with illegal port bindings

Error In:

Correctness

Description:

A component instance activity has a port connected to an element of incorrect type.

Example:

A port of type integer data-item has been connected to a data-flow flowing to a string data-item

Erroneous Elements:

Component instance activities

(C3135) Continuous instances with inconsistent parameter binding

Error In:

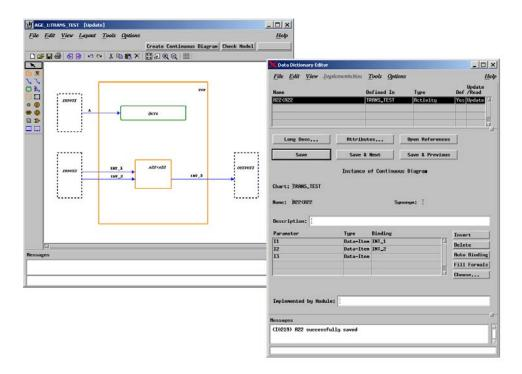
Correctness

Description:

There are continuous instances where the actual parameters are not consistent with the formal parameters of the definition continuous diagram. Parameter bindings might be missing, or parameter types might be inconsistent.

Example:

In the figure, A22<A22 is a continuous instance with actual parameters INT_1, INT_2, and INT_3, all integers. As shown in the properties for this instance, the actual parameter INT_3 is not bound to formal parameter I3, and an error is generated. Similarly, binding I1 (a real) to INT_1 (an integer) also generates this warning.



Erroneous Elements:

Continuous instances

(C3137) Illegal switch structure contains conditional break

Error In:

Correctness

Description:

Switch/Case structures within an activity's mini-spec have a conditional break action.

Example:

Activity ACT_1 contains the following mini-spec:

```
ch(SWITCH_VAL)/switch_c (SWITCH_VAL) {
  case_c 1: OUT1=RED; break;
  case_c 2: OUT1=AMBER; break; if COND1 then break; end if;
  case_c 3: OUT1=GREEN; break;
  default : OUT=AMBER;}
```

The error is generated because there is a conditional break action statement for case_c=2.

Erroneous Elements:

Switch/Case structures

(C3138) Switch/Case structure contain more than one default entry

Error In:

Correctness

Description:

Switch/Case expression with more than one "default" entry.

Example:

The following Statemate Language expression is illegal:

```
/switch_c (DI) {
    case_c 1:
        DI++;
        break;
    default :
        DI--;
        break;
    default :
        DI--;
        break;
}
```

Erroneous Elements:

Activities, States, Action-Box, Transition, Action

(C3138) Switch/Case structure contains more than one default entry

Error In:

Correctness

Description:

Switch/Case structures within an activity's mini-spec have more than one default statement.

Example:

Activity ACT_1 contains the following mini-spec:

```
(SWITCH_VAL)/switch_c (SWITCH_VAL) {
  case_c 1: OUT1=RED; break;
  case_c 2: OUT1=AMBER; break;
  case_c 3: OUT1=GREEN; break;
  default : OUT1=RED;
  default : OUT1=AMBER; }
```

The error is generated because there is more than one default statement.

Erroneous Elements:

Switch/Case structures

(C3139) Illegal switch structure: non-unique selected entries

Error In:

Correctness

Description:

Switch/Case structures within an activity's mini-spec have non-unique entries.

Example:

Activity ACT_1 contains the following mini-spec:

```
ch(SWITCH_VAL)/switch_c (SWITCH_VAL) {
  case_c 1: OUT1=RED;break;
  case_c 2: OUT1=AMBER;break;
  case_c 2: OUT1=GREEN;break;
  default : OUT=AMBER;}
```

The error is generated because two statements reference case_c=2.

Erroneous Elements:

Switch/Case structures

(C3141) Inconsistent initial value

Error In:

Correctness

Description:

Checks that the default or initial value of integer and real data-items is consistent with the minimum and maximum value definitions. Note that this error is likely to occur when constructing data definitions outside of Statemate (for example, when using Dataport). The tool checks that no default value outside the minimum and maximum ranges can be entered using the GUI.

Example:

An integer data-item is defined with a minimum value of 1, maximum value of 5, and an initial or default value of 7.

Erroneous Elements:

Integer and real data-items

(C3143) Inconsistent range definition

Error In:

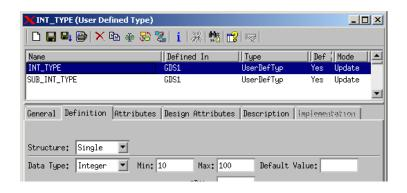
Correctness

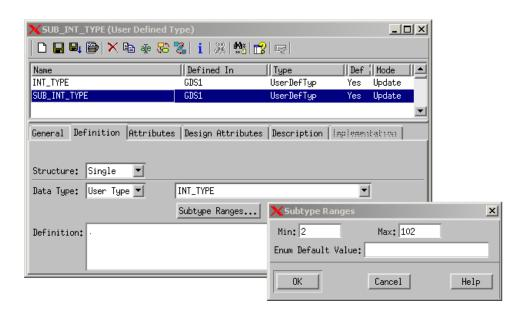
Description:

This test warns about user-defined type definitions where the sub-type ranges are inconsistent with the parent type definition.

Example:

INT_TYPE is an integer User Defined Type and has a defined minimum/maximum range of 10 - 100 (as shown in the first figure below). SUB_INT_TYPE is a User Defined Type of INT_TYPE and has a range defined outside of 10 - 100 (as shown in the second figure below).





Erroneous Elements:

User-defined types

(C3145) Empty information-flows

Error In:

Correctness

Description:

Array index expression does not result in an integer or contain elements with illegal type.

Example:

Case I:

Arr2 is an integer array from LeftInd2 to RightInd2.

LeftInd2 is defined as:

Single, Constant, with Data Type set to None, and definition set to SubDef2

SubDef2 is defined as:

Single None Constant with definition set to 2.34

Case II:

Arr1 is an integer array from LeftInd to RightInd.

LeftInd is defined as:

Single, Constant, with Data Type set to None, and definition set to SubDef

SubDef is defined as:

Single String Constant with definition set to 'My Definition'

(C4001) Empty information-flows

Error In:

Completeness

Description:

There are information-flows whose Consists of field in the properties is empty.

Erroneous Elements:

Information-flows

(C4003) Missing actual values for parameters

Error In:

Completeness

Description:

There is a generic instance activity in whose properties there are formal parameters, but no actual binding.

Erroneous Elements:

Instance activities

(C4005) Elements with incomplete attribute definitions

Error In:

Completeness

Description:

There are elements in whose properties there is an attribute name without a corresponding attribute value, or vice versa.

Erroneous Elements:

Elements of all types

(C4006) Elements with non-unique attribute definitions

Error In:

Completeness

Description:

Element contains more than one attribute with the same name.

Erroneous Elements:

Any element with attributes

(C4007) Elements that are not referenced

Error In:

Completeness

Description:

Textual elements are explicitly defined in the properties, but there is no reference to them in the model.

Erroneous Elements:

Textual elements

(C4009) Elements using redundant context variables

Error In:

Completeness

Description:

Elements contain actions with context variables that are assigned values, but not used in the action.

Example:

```
TICK/$I=0;$J=0;
for $J in 1 to 60 loop
   ARRAY($J)=0;
end loop;
```

Erroneous Elements:

Activities and actions

(C4011) Elements that could be defined lower in the hierarchy of charts

Error In:

Completeness

Description:

Textual elements explicitly defined in the tested chart are used only in other charts, and could be defined lower in the chart hierarchy without changing the resolution results. The lowest chart in which these could be defined is the lowest common ancestor of all the charts in which references to this element exist.

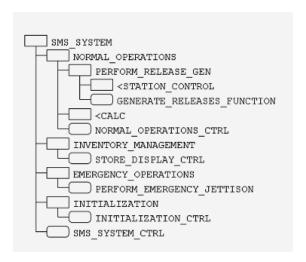
Example:

Consider the following hierarchy of charts:

An element defined in SMS_SYSTEM but used only in PERFORM_RELEASE_GEN and its descendants should be defined in PERFORM_RELEASE_GEN.

Erroneous Elements:

Textual elements



(C4013) Elements containing references to components of non-array elements

Error In:

Completeness

Description:

Elements contain data-item expressions with indices, but the accessed data-item is not an array.

Erroneous Elements:

Actions, activities, conditions, and events

(C4015) Elements containing comparisons of unions: (not supported in Code Generation

Error In:

Completeness

Description:

Elements contain comparisons of two union data-items. The comparisons of two unions is ambiguous, because the result depends on which field of the unions is the current field in each.

Erroneous Elements:

Actions, activities, conditions, and events

(C4017) Unlabeled compound flow-lines

Error In:

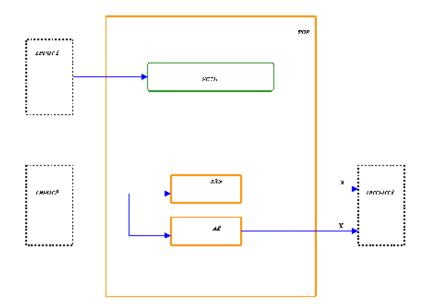
Completeness

Description:

There are compound flow-lines that have unlabeled components.

Example:

Consider the following activity chart.



Erroneous Elements:

Components of erroneous flow-lines

(C4019) Unlabeled flow-lines entering or exiting composition connectors

Error In:

Completeness

Description:

There are flow-line segments whose source or target is a composition connector and to which no label is attached.

Erroneous Elements:

Unlabeled flow-line segments

(C4020) Arrows not a component of any compound data-flow

Error In:

Completeness

Description:

This test is pointing out flow-lines in activity charts which are not recognized as valid flow-lines, and in some cases may cause other Check Model errors like C4058 and C4059.

Erroneous Elements:

Flow Lines

(C4021) Flow-lines with incomplete source definition

Error In:

Completeness

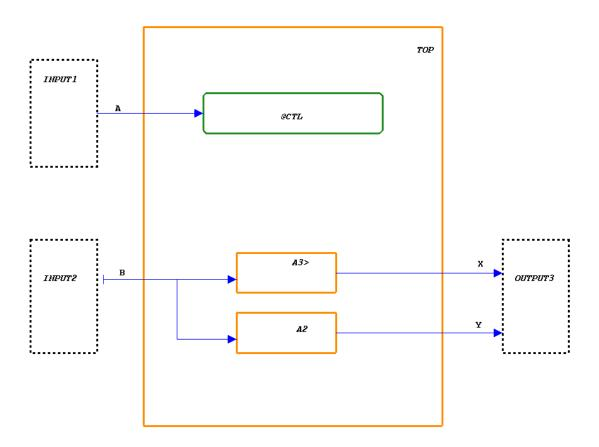
Description:

There are flow-lines whose source is not connected to an activity, data-store, or connector. The source of such flow-lines appears in the activity chart as a small line perpendicular to the flow-line.

Erroneous Elements:

Flow-lines

Example:



(C4023) Flow-lines with incomplete target definition

Error In:

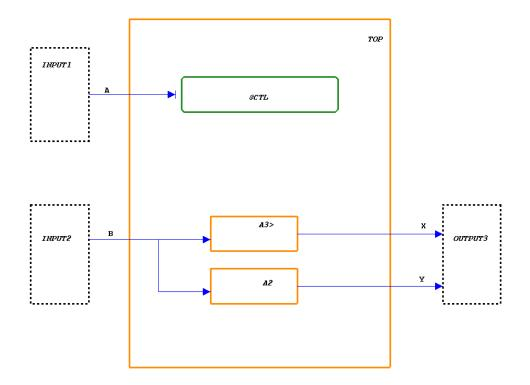
Completeness

Description:

There are flow-lines whose target is not connected to an activity, data-store, or connector. The target of such flow-lines appears in the activity chart as a small line perpendicular to the flow-line.

Example:

Refer to the following figure.



Erroneous Elements:

Flow-lines

(C4025) Compound flow-lines with identical sources

Error In:

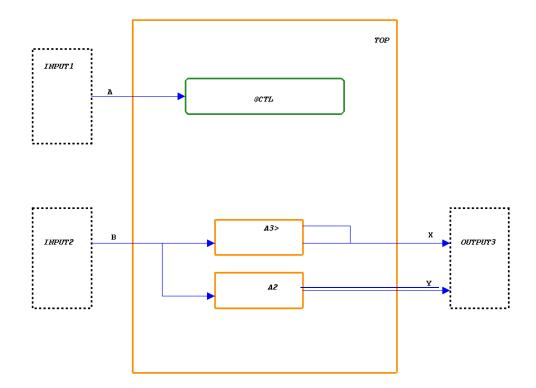
Completeness

Description:

There are compound flow-lines whose source set contains the same activity more than once, or an activity and one of its descendants.

Example:

Components of flow-line x in the following chart:



(C4027) Compound flow-lines with identical targets

Error In:

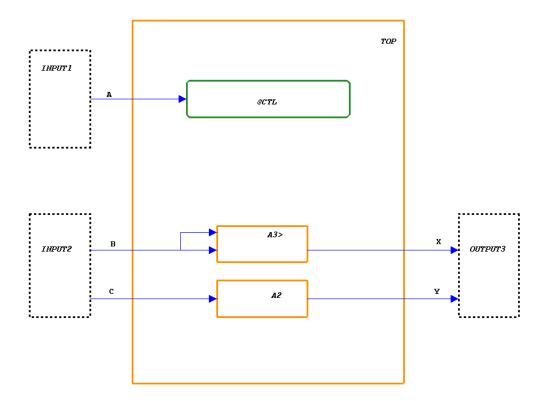
Completeness

Description:

There are compound flow-lines whose target set contains the same activity more than once, or an activity and one of its descendants.

Example:

Components of flow-line B in the following chart.



Erroneous Elements:

Components of compound flow-lines

(C4029) Basic activities without any output

Error In:

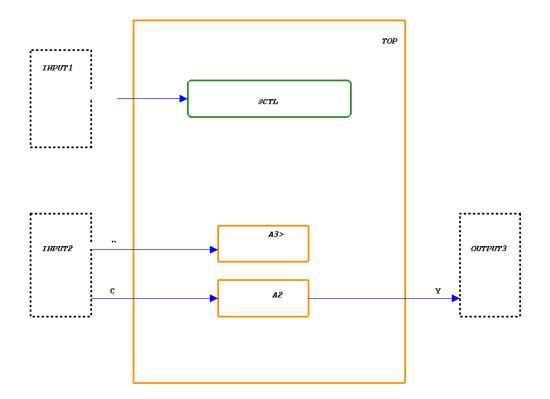
Completeness

Description:

Basic activities and their ancestors have no outgoing flow-lines.

Example:

The output of activity A3 in the following chart. Refer to the following figure.



Erroneous Elements:

Activities

(C4031) Data-stores without incoming flow-lines or without outgoing flow-lines

Error In:

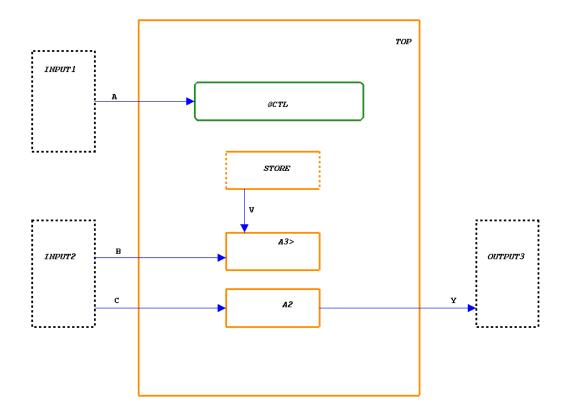
Completeness

Description:

There are data-stores for which there are no input flow-lines, or there are no output flow-lines. Both inputs and outputs must exist.

Example:

The data-store STORE has no input in the following chart. Refer to the following figure.



Erroneous Elements:

Data-stores

(C4033) Activities with a single subactivity or datastore

Error In:

Completeness

Description:

Activities contain a single subelement: an internal activity or a data-store. Activities that contain a control activity but no other subactivities are allowed.

Erroneous Elements:

Activities

(C4035) Activities containing "to-control" connector without control-activity

Error In:

Completeness

Description:

There are activities in which a "to-control" connector is drawn, but do not contain a control activity.

Erroneous Elements:

Activities

(C4037) Composition connectors with illegally located sources or targets

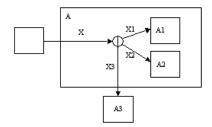
Error In:

Completeness

Description:

There are composition connectors whose components flow from sources or to targets that are outside the activity in which the connectors reside.

Example:



Erroneous Elements:

Connectors

(C4039) Isolated connectors

Error In:

Completeness

Description:

There are connectors with no entrances and no exits.

Erroneous Elements:

Connectors

(C4041) Connectors with an entrance and no exit

Error In:

Completeness

Description:

There are junction or composition connectors, or a group of in-page diagram connectors with the same name, with an entrance but no exit.

Erroneous Elements:

Connectors

(C4043) Connectors with an exit and no entrance

Error In:

Completeness

Description:

There are junction or composition connectors, or a group of in-page diagram connectors of the same name, with an exit but no entrance.

Erroneous Elements:

Connectors

(C4045) Junction or composition connectors with a single entrance and a single exit

Error In:

Completeness

Description:

There are junction or composition connectors with a single entrance and a single exit. Therefore, they are redundant.

Erroneous Elements:

Connectors

(C4047) Composition connectors with missing flow elements

Error In:

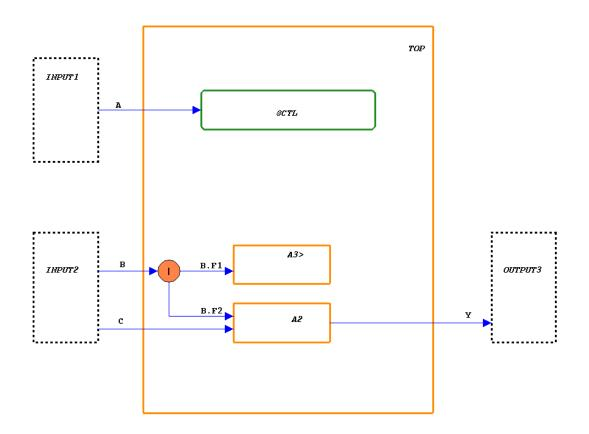
Completeness

Description:

There are composition connectors whose record decomposition is not complete.

Example:

In the figure, data-item B is defined in terms of a record having three fields—F1, F2, and F3. Field F3 is missing from the chart.



Erroneous Elements:

Data-items

(C4048) Unresolved elements

Error In:

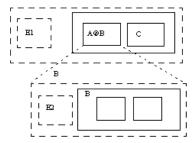
Completeness

Description:

There are reference elements for which no element with the same name is explicitly defined in the relevant scope. This check also checks resolution of external activities in an off-page chart to activities, data-stores, or modules in the parent chart.

Example:

The following figure shows that the external activity E2 in the definition chart B has no matching external activity in the instance chart.



Example 2:

A data-item, used within the mini-spec of an activity, is not defined in the relevant scope. The data-item appears as textual in the properties.

Erroneous Elements:

All types of elements

(C4049) The tested chart is a definition chart with multiple top-level boxes

Error In:

Completeness

Description:

The tested chart is used as an off-page definition of an instance module and has multiple top-level modules.

This check is performed only when you specify with definition charts. The error is reported in the definition chart.

Erroneous Elements:

The tested chart

(C4050) The tested chart is a definition chart with empty top-level box

Error In:

Completeness

Description:

Either the tested chart is used as an off-page definition of an instance activity and has a single, empty, top-level activity; or, a single activity chart is tested that has a single, empty, top-level activity.

This check is performed only when you specify with definition charts. The error is reported in the definition chart.

Erroneous Elements:

The tested chart

(C4051) Instance off-page connectors without a matching definition off-page connector

Error In:

Completeness

Description:

There are instance off-page connectors that have no matching definition diagram connector.

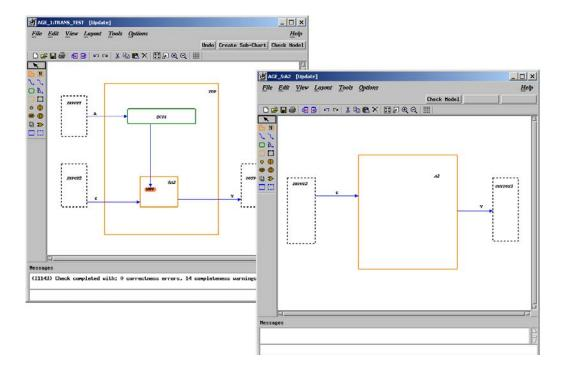
This check is performed only when you specify with definition charts. Both instance and definition charts should be included in the Check Model profile. The error is reported in the instance chart.

Example:

Considering the decomposition of activity A2, the diagram connector shown on the instance chart is not shown on the definition chart.

Erroneous Elements:

Tested chart



(C4052) In parameters not used in the chart

Error In:

Completeness

Description:

There are Input or InOut parameters of a generic chart that are not used (as part of the trigger in any mini-spec or statechart) within the chart. The error is reported when performing a standalone test of the generic chart and when the chart containing the generic instance is tested. The error is reported in the generic definition chart.

Erroneous Elements:

Generic parameters—events, conditions, and data-items

(C4053) Out parameters not affected (generated or modified) in the chart

Error In:

Completeness

Description:

There are Output or InOut parameters of a generic chart that are not affected (as part of the action in any mini-spec or statechart) within the chart. The error is reported when performing a standalone test of the generic chart and when the chart containing the generic instance is tested. The error is reported in the generic definition chart.

Erroneous Elements:

Generic parameters—events, conditions, and data-items

(C4054) In parameters not used in the chart

Error In:

Completeness

Description:

There are Input or InOut parameters that are not used in the chart.

Erroneous Elements:

Textual elements and activities parameters

(C4055) Out parameters not affected in the chart

Error In:

Completeness

Description:

There are Output or InOut parameters that are not affected (modified or generated) in the chart.

Erroneous Elements:

Textual elements and activities parameters

(C4056) In parameters affected in the chart

Error In:

Completeness

Description:

There are Input or InOut parameters that are affected (modified or generated) in the chart.

Erroneous Elements:

Textual elements and activities parameters

(C4057) Out parameters used in the chart

Error In:

Completeness

Description:

There are Output or InOut parameters that are used in the chart.

Erroneous Elements:

Textual elements and activities parameters

(C4058) Elements that flow from/to instance without a matching flow in definition chart

Error In:

Completeness

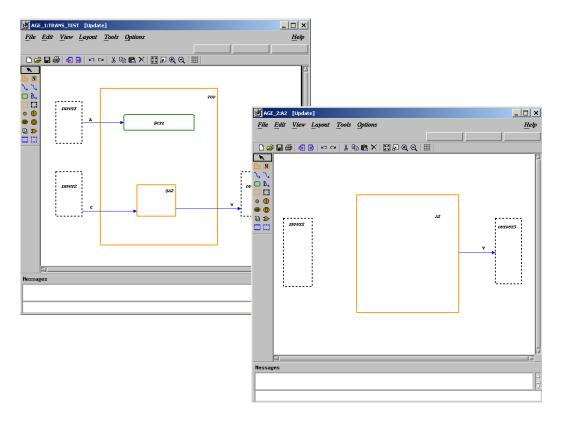
Description:

There are elements that flow from or to the instance activity without matching flow-lines to or from an external activity in the off-page definition chart. Note that the elements flowing on flow-lines are matched, *not* the sources or targets of the flow.

This check is performed only when you specify with definition charts. The error is reported in the instance chart.

Example:

In the following figure, C is an input to the instance @A2. In the off-page definition chart A2, there is no matching flow from an external activity.



Erroneous Elements:

Events, conditions, data-items, information-flows, and fields

(C4059) Elements that flow from/to definition without a matching flow in instance chart

Error In:

Completeness

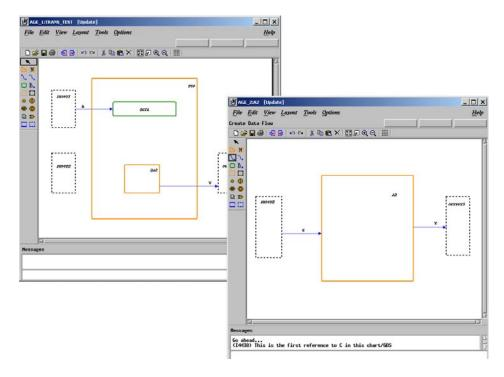
Description:

There are elements that flow to or from an external activity in the definition chart without matching flow-lines from or to the instance. Note that the elements flowing on the flow-lines are matched, *not* the sources or targets of the flow.

This check is performed only when you specify with definition charts. The error is reported in the definition chart.

Example:

In the following figure, c is an input to an activity A2 in the off-page definition chart. However, in the chart containing the instance @A2, there is no matching flow.



Erroneous Elements:

Events, conditions, data-items, information-flows, and fields

(C4061) Elements that are input to an activity and output of another activity without a flow-line between the two activities

Error In:

Completeness

Description:

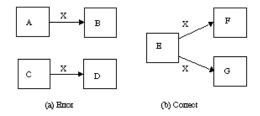
There are elements that flow on separate flow-lines.

If an activity that is a source of one flow-line changes the value of the element and this value is used by a target activity of the other flow-line, the drawing may be misleading.

Example:

In Figure a, x is changed by activity A and is used by D, but there is no flow-line between A and D. Therefore, an error is generated.

However, the separate flow-lines in Figure b are allowed because they have the same source. Therefore, no error is generated.



Erroneous Elements:

Events, conditions, data-items, information-flows, and fields

(C4063) Actual parameters not flowing to/from generic instance

Error In:

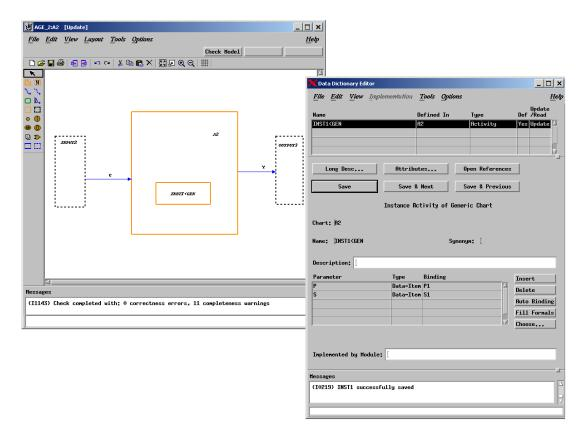
Completeness

Description:

There are actual parameters bound to some Input/Output formal parameter in an instance box, but are not shown graphically as being Input/Output to that box. Parameters must be defined.

Example:

In the following figure, the actual parameters P1 and S1 are bound to the formal parameters in the properties, but they are not shown as being input or output to the instance box in chart A2.



Erroneous Elements:

Events, conditions, data-items, and fields

(C4065) Elements that flow to/from generic instance but are not used as actual parameters

Error In:

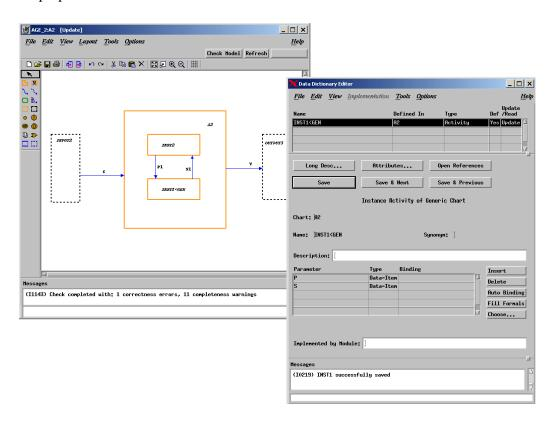
Completeness

Description:

There are elements that flow into or from an instance box of a generic chart, but are not declared as actual Input or Output parameters. Parameters *must* be defined.

Example:

In the following figure, the actual parameters P1 and S1 are shown as being input/output to the instance box in chart A2, but they have not been bound to the formal parameters in the properties.



Erroneous Elements:

Events, conditions, data-items, and fields

(C4067) External elements not declared as formal parameters

Error In:

Completeness

Description:

There are elements that flow to or from an external activity, to or from the top-level activity in a generic chart, but do not appear as In or Out formal parameters of the generic chart.

Erroneous Elements:

Events, conditions, and data-items

(C4069) Formal parameters not appearing on external flow-lines

Error In:

Completeness

Description:

There are elements declared as In or Out parameters of a generic activity chart, but they do not flow into or out of the top-level activity to an external box in the generic chart.

Erroneous Elements:

Events, conditions, and data-items

(C4071) Elements affected by an activity but are neither used internally nor output

Error In:

Completeness

Description:

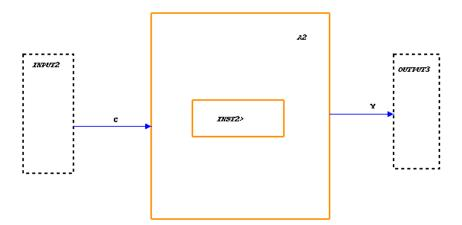
There are elements that are affected (modified or generated) in the mini-spec of an activity, but are neither used in this mini-spec nor as output of the activity.

Example:

In the figure, activity INST2 has the following mini-spec:

$$C/X=4;Y=2$$

x is not shown as an output on the chart and is not used internally within the mini-spec; however, it is affected by INST2.



Erroneous Elements:

Events, conditions, and data-items

(C4073) Elements that are used by an activity but are neither input nor affected internally

Error In:

Completeness

Description:

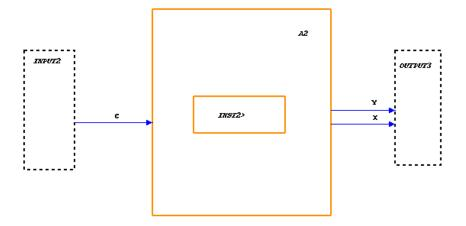
There are elements used in the mini-spec of an activity, but they are neither input nor affected (modified or generated) in the mini-spec.

Example:

In the figure, activity INST2 has the following mini-spec:

C and
$$D/X=4;Y=2$$

D is not shown as an input to the chart and is not affected internally within the mini-spec; however, it is used by INST2.



Erroneous Elements:

Events, conditions, and data-items

(C4075) Elements output from activity that are not affected internally

Error In:

Completeness

Description:

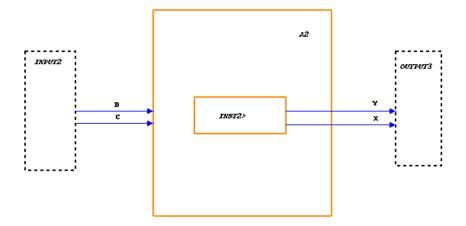
There are elements that are output of an activity, but they are not affected (modified or generated) in its mini-spec.

Example:

In the figure, activity INST2 has the following mini-spec:

C and D/Y=2

x is shown as an output from activity INST2, but is not affected within the mini-spec of INST2.



Erroneous Elements:

Events, conditions, and data-items

(C4076) Flow of empty Information flow

Error In:

Completeness

Description:

There are Information-Flows with no Elements in their "Consist Of" matrix.

Erroneous Elements:

low-lines

(C4077) Elements input to activity that are not used internally

Error In:

Completeness

Description:

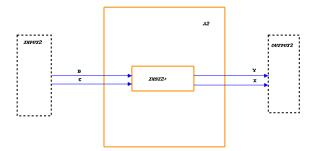
There are elements that are input to an activity, but they are not used in its mini-spec.

Example:

In the figure, activity INST2 has the following mini-spec:

$$C/X=4;Y=2$$

D is shown as an input to activity INST2, but is not used within the mini-spec of INST2.



Erroneous Elements:

Events, conditions, and data-items

(C4079) Data elements with incomplete type definition

Error In:

Completeness

Description:

There are data elements whose type definition is missing or incomplete.

Example:

Element x is defined within the chart A2. x is defined in terms of a user-defined type (UDT) T_X , where T_X has not been defined.

Erroneous Elements:

Events, conditions, data-items, and UDTs

(C4081) Constant parameter arrays with incomplete length definition

Error In:

Completeness

Description:

There are constant parameter arrays where either the definition of the formal parameter in the generic chart is incomplete, or they are bound to an actual parameter of undefined length.

Erroneous Elements:

Data-items and conditions

(C4083) Defined elements that can be merged with elements from ancestor charts

Error In:

Completeness

Description:

There are textual elements explicitly defined in a chart that have matching, explicitly defined elements with the same name in ancestor charts. Both elements have the same type in both charts; therefore, they could probably be merged.

Erroneous Elements:

Textual elements

(C4085) Activities whose mini-specs contain `started' trigger or `stop' action (in HW style)

Error In:

Completeness

Description:

There are activities whose mini-specs contain started triggers or stop actions. This is improper in HW style, where all activities are always active.

Erroneous Elements:

Activities

(C4087) Procedure-like or self-terminated activities (in HW style)

Error In:

Completeness

Description:

There are activities defined in the properties as procedure-like or reactive self-terminated activities. This is improper in HW style, where all activities are always active.

Erroneous Elements:

Activities

(C4089) Activities with combinational assignments

Error In:

Completeness

Description:

There are activities with combinational assignments.

Erroneous Elements:

Activities

(C4091) The tested activity chart contains no activities

Error In:

Completeness

Description:

The tested activity chart contains no activities.

Erroneous Elements:

The tested activity chart

(C4093) Elements overriding global definitions

Error In:

Completeness

Description:

There are textual elements with the same name as elements defined in a global definition set.

Erroneous Elements:

Textual elements

(C4095) Subroutines not implemented in any language

Error In:

Completeness

Description:

There are subroutines that have no implementation in the Statemate Action Language, Procedural Statechart/Flowchart, Ada Code, K&R C Code, ANSI C Code, and so on.

Erroneous Elements:

Subroutines

(C4097) Elements containing triggers that use functions with potential side effects

Error In:

Completeness

Description:

Functions are used in the trigger part of labels, static reactions, or mini-specs and have side effects (that is, they affect global data).

Format:

```
<element name>
Function <function name> accessing global data, used in trigger: <trigger
expression>
```

Example:

Activity A1 has the following mini-spec, where F1 is a function returning an integer that accesses global data (through Globals Usage in the properties):

```
EV and [F1(X)==6]/Y=4
```

Erroneous Elements:

States, activities, and transitions

(C4099) Textual subroutines using uninitialized local variables

Error In:

Completeness

Description:

Local variables of a textual subroutines are used before they are affected or assigned a value.

Format:

```
<local variable name> in <subroutine name>
```

Example:

Subroutine F1 is defined to be a function with input parameter x that returns an integer y and has two local variables (A and B) defined:

```
A=B;
B=X+3;
Y=B;
return(Y)
```

In this case, B is used before it is initialized.

Erroneous Elements:

Subroutines

(C4101) Textual subroutines using redundant local variables

Error In:

Completeness

Description:

Local variables of a textual subroutines are affected (modified or generated) but not used.

Format:

```
<local variable name> in <subroutine name>
```

Example:

Subroutine F1 is defined to be a function with input parameter x that returns an integer y and has two local variables (A and B) defined:

```
A=B;
B=X+3;
Y=B;
return(Y)
```

In this case, A is a redundant local variable.

Erroneous Elements:

Subroutines

(C4103) Subroutines containing parameters defined as a non-unique user-defined type

Error In:

Completeness

Description:

A parameter of a subroutine is defined as a user-defined type (UDT), whose name is not unique in the model.

Example:

DAYS, a parameter of function F1 is defined in terms of a UDT T_DAYS. This UDT is defined twice in the model and therefore is not unique.

Erroneous Elements:

Subroutines

(C4105) Enumerated types with non-unique value names

Error In:

Completeness

Description:

There are enumerated types with values that appear in other unrelated enumerated type definitions (not in a subtype).

Example:

The enumerated value BLUE exists in both UDTs colors and MOOD.

Erroneous Elements:

User-defined types

(C4106) Data-Elements with Enumerated Value names

Error In:

Correctness

Description:

Textual element has same name as enumerated values.

Erroneous Elements:

Textual elements

(C4107) Subroutines containing wrong usage of parameters or globals

Error In:

Completeness

Description:

Subroutines contain the wrong usage of parameters or globals. For example:

- In parameters that are affected by the subroutine.
- In parameters that are not used by the subroutine.
- Out parameters that are used by the subroutine.
- Out parameters that are not affected by the subroutine.
- InOut parameters that are not used by the subroutine.
- InOut parameters that are not affected by the subroutine

Example:

DAYS, an input parameter of function FUNC1, is not used within the subroutine.

Erroneous Elements:

Subroutines

(C4109) Subroutines with incomplete type definition

Error In:

Completeness

Description:

Local variables are not used in the subroutine code.

Example:

DAYS, an input parameter of function Func1, is not defined within the model.

Erroneous Elements:

Subroutines

(C4111) Local variable not used in the subroutine

Error In:

Completeness

Description:

Local variables are not used in the subroutine code.

Format:

subroutine <subrtn name> Local variable <local var name> not used

Example:

DAYS, a local variable of function FUNC1, is not used within the model.

Erroneous Elements:

Subroutines

(C4113) Elements with illegal "Selected Implementation"

Error In:

Completeness

Description:

The selected implementation is not one of the existing implementations of the element.

Example:

Subroutine function FUNC1 is described with an implementation of action language. However, the Selected Implementation in the properties is set to procedural statechart, an implementation that does not actually exist.

Erroneous Elements:

Subroutines

(C4115) Elements containing a truth table with empty default row

Error In:

Completeness

Description:

Elements described by truth tables contain a default row with the output columns blank and the action section empty.

Erroneous Elements:

Subroutines and actions

(C4117) Elements containing a truth table with empty cells

Error In:

Completeness

Description:

Elements described by truth tables contain blank cells (that is, cells that are not part of the default row).

Erroneous Elements:

Subroutines and actions

(C4118) Elements containing a truth table with no inputs

Error In:

Completeness

Description:

Elements contain a truth table with no input column(s).

Erroneous Elements:

Elements containing truth tables

(C4119) Activities with attribute TRANSPARENT_LEVEL set to ON which are not instances of an off-page activity chart

Error In:

Completeness

Description:

Activities contain an attribute named TRANSPARENT_LEVEL that is set to ON when there are not instances of an off-page activity chart.

Note

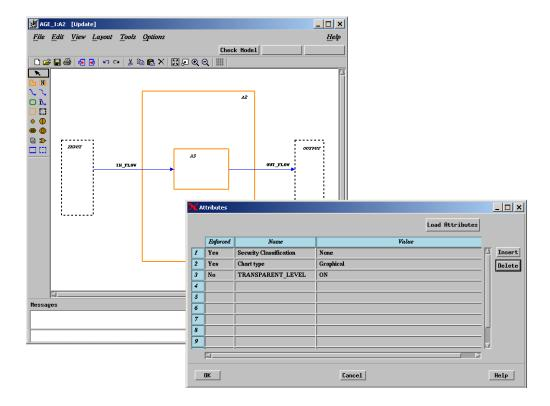
Check Model does not report on top-level activities of transparent activities.

Example:

The following chart contains an activity A3, which has an attribute called TRANSPARENT_LEVEL set to ON. However, A3 is not decomposed onto an off-page chart (no @ symbol); therefore, the warning is generated.

Erroneous Elements:

Activities



(C4121) Continuous instances with Algebraic loops

Error In:

Completeness

Description:

The logic in a continuous diagram contains an algebraic loop, which makes it impossible to calculate the output values.

Erroneous Elements:

Continuous diagrams

(C4123) Actual port binding not flowing to/from continuous diagram instance

Error In:

Completeness

Description:

Textual elements, bound to the parameters of a continuous diagram, are not shown as flowing to or from the continuous instance.

Example:

Activity chart A2 contains an instance of a continuous diagram CALC. A data-item is bound to one of the parameters of CALC in the properties of the instance. However, x is not shown flowing to the instance of CALC in chart A2.

Erroneous Elements:

Textual elements

(C4125) Elements that flow to/from continuous instance but are not used as actual parameters

Error In:

Completeness

Description:

Textual elements, flowing to or from a continuous instance, are not used as actual parameters.

Example:

Activity chart A2 contains an instance of a continuous diagram CALC. Data-item x is shown flowing into the instance of CALC; however, x is not bound to one of the parameters of CALC in the properties of the instance.

Erroneous Elements:

Textual elements

(C4129) "When others" not last in case structure

Error In:

Completeness

Description:

In a Switch/Case expression written in the Ada style, when_others must be the last statement in the expression.

Example:

The following expression within an activity's mini-spec will generate an error:

It can be corrected as follows:

Erroneous Elements:

Mini-specs

(C4131) Switch/Case structure missing default entry

Error In:

Completeness

Description:

A Switch/Case expression within an activity's mini-spec has no default statement.

Example:

The following expression will generate an error:

```
ch(SWITCH_VAL)/switch_c SWITCH_VAL {
  case_c 1: OUT1=RED;break;
  case_c 2: OUT1=GREEN;break;
  case_c 3: OUT1=AMBER;break;
}
```

It can be corrected as follows:

```
ch(SWITCH_VAL)/switch_c SWITCH_VAL {
   case_c 1: OUT1=RED;break;
   case_c 2: OUT1=GREEN;break;
   case_c 3: OUT1=AMBER;break;
   default: OUT1:NONE;
}
```

Erroneous Elements:

Mini-specs

(C4132) Elements input to router that are not output

Error In:

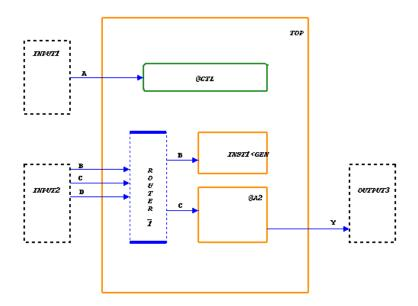
Completeness

Description:

Textual elements (data-items, conditions, and events) that are shown flowing into a router on an activity chart are not shown flowing out.

Example:

In the figure, data-item D is shown as an input to ROUTER_1, but is not shown flowing out of ROUTER_1.



Erroneous Elements:

Textual elements

(C4133) Elements output from router that are not input

Error In:

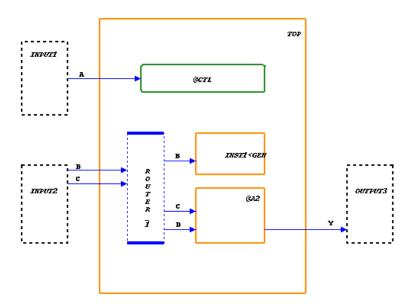
Completeness

Description:

Textual elements (data-items, conditions, and events) that are shown flowing out of a router on an activity chart are not shown flowing in.

Example:

In the figure, data-item D is shown as an output of ROUTER_1, but is not shown flowing into ROUTER_1.



Erroneous Elements:

Textual elements

(C4135) Elements that flow from/to router without a matching flow in descendant chart

Error In:

Completeness

Description:

There are elements that flow from or to the router without matching flow-lines in descendant charts lower in the hierarchy.

Note that this test avoids warnings for empty information-flows. (This behavior is consistent with Check-Model tests C4058 and C4059.)

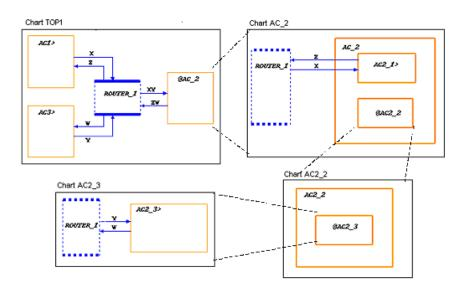
Example:

Consider the example in the following figure - Tested Activity-chart: TOP1

(C4135) Elements that flow from/to router without a matching flow in descendent chart:

Y flows to @AC_2 through ROUTER_1 from AC3

W flows from @AC_2 through ROUTER_1 to AC3



Erroneous Elements:

Events, conditions, data-items, information-flows, and fields

(C4137) Elements that flow from/to router without a matching flow in ancestor chart

Error In:

Completeness

Description:

There are elements that flow from or to the router without matching flow-lines higher in the hierarchy.

Note that this test avoids warnings for empty information-flows. (This behavior is consistent with Check-Model tests C4058 and C4059.)

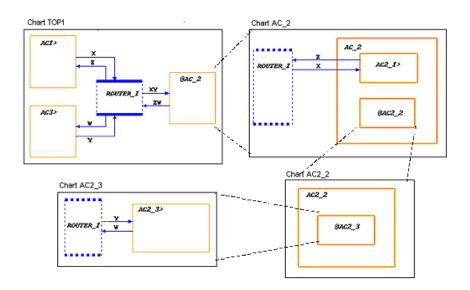
Example:

Consider the example in the following figure - Tested Activity-chart: AC2_3

(C4137) Elements that flow from/to router without a matching flow in ancestor chart:

Y flows from ROUTER_1 to AC2_3

W flows from AC2_3 to ROUTER_1



Erroneous Elements:

Events, conditions, data-items, information-flows, and fields

(C4139) Elements that flow from/to instance without a matching flow in descendant chart

Error In:

Completeness

Description:

There are elements that flow from or to the instance activity without matching flow-lines to or from an external activity in a descendant chart.

This test is similar to C4058, but is reported when working in "Non-Strict External-Activity Resolution" mode, or when the regarded flow-lines pass through routers.

Erroneous Elements:

Events, conditions, data-items, information-flows, and fields

(C4141) Elements that flow from/to definition chart without a matching flow in ancestor chart

Error In:

Completeness

Description:

There are elements that flow to or from an external activity in the definition chart without matching flow-lines in an ancestor chart higher in the hierarchy.

This test is similar to C4059, but is reported when working in "Non-Strict External-Activity Resolution" mode, or when the regarded flow-lines pass through routers.

Erroneous Elements:

Events, conditions, data-items, information-flows, and fields

(C4143) Elements flowing to router from basic activity without flowing from the router to another target

Error In:

Completeness

Description:

This test warns about elements that flow to a router from a basic activity and the only possible target is the same basic activity (flow-line loopback).

Erroneous Elements:

Events, conditions, data-items, information-flows, and fields

(C4145) Elements flowing from router to basic activity without flowing to the router from another source

Error In:

Completeness

Description:

This test warns about elements that flow from a Router to a basic activity and the only possible source is the same basic activity (flow-line loopback).

Erroneous Elements:

Events, conditions, data-items, information-flows, and fields

(C13000) Events marked as 'Task Event' are not connected with EXTENDED Task

Error In:

Design

Description:

There are Events, which their "Its Task" Design-Attribute is not referring to a Task of type "Extended".

Erroneous Elements:

Events

(C13001) Multiple tasks with the same priority

Error In:

Design

Description:

There is more than one Activity defined as "Task" in its Design-Attributes, and that have the same value in their "Priority" Design-Attribute.

Erroneous Elements:

Activities

(C13002) Nested tasks

Error In:

Design

Description:

There is an Activity defined as "Task" in its Design-Attributes, and that have a Parent Activity that is defined as "Task" too.

Erroneous Elements:

Activities

(C13003) Event(s), 'Its Task' is defined as default

Error In:

Design

Description:

There are Events, which their "Its Task" Design-Attribute is set to "default".

Erroneous Elements:

Events

(C13004) Either 'send' or 'receive' are operated on nonmessage elements

Error In:

Design

Description:

There are Data-Items, which are used with the operators send (sn!()) or receive (rc!()), without being defined as Messages in their Design-Attributes.

Erroneous Elements:

Data-Items

(C13005) Either 'get' or 'release' are operated on non-resource elements

Error In:

Design

Description:

There are Conditions, which are used with the operators get (gt!()) or release (rl!()), without being defined as Resources in their Design-Attributes.

Erroneous Elements:

Conditions

(C13006) Data-items or/and conditions, mapping to external symbol, which is not unique

Error In:

Design

Description:

There is more than one Element with the same value to their "Bind Symbol Name" Design-Attribute.

Erroneous Elements:

Data-Items and Conditions

(C13007) Operands in expressions, defined neither as double-buffered nor as having buffered access mode

Error In:

Design

Description:

There are Elements that are used with the operators changed (ch()), became-true (tr()) or became-false (fs()), and are not defined as "Double Buffered" or "Buffered Access" in their Design-Attributes.

Erroneous Elements:

Data-Items and Conditions

(C13008) Multiple events, that are 'Task Event', with the same 'Its Task' and the same 'Event Mask'

Error In:

Design

Description:

There is more than one Event that are defined as "Task Event" in their Design-Attributes, and have the same value in their "Event Mask" Design-Attribute.

Erroneous Elements:

Events

(C13009) Events that their its task is not appropriate

Error In:

Design

Description:

There are Events, which their "Its Task" Design-Attribute is set to an invalid "Task" name.

Erroneous Elements:

Events

(C13010) Derived events that their task is not appropriate

Error In:

Design

Description:

There are Events that their "Its-Task" Design-Attribute value is referring to a Task that is not any ancestor Activity.

Erroneous Elements:

Data-Items and Conditions

(C13011) Elements unnecessary defined as double-buffered

Error In:

Design

Description:

There are Elements that defined as "Double Buffered" in their Design-Attributes unnecessarily.

Example:

Data-Item DI1 has its Design-Attribute "Double Buffered" set to "yes", but it is not used with any of the operators tr(), fs() or ch().

Erroneous Elements:

Data-Items and Conditions

(C14002) Functions implemented with incompatible language

Error In:

Compatibility between MicroC and Statemate

Description:

A subroutine is implemented using a language such as Ada, that is not supported by the MicroC Code Generator.

Erroneous Elements:

Subroutine

(C14006) Usage of incompatible operators/functions

Error In:

Unsupported functions in MicroC Code Generation

Description:

An activity chart is using a built-in operator or function that is not supported in the MicroC Code Generator.

Erroneous Elements:

Actions, activities, conditions, data-items, and subroutines

(C14007) Usage of incompatible operators on a record data-item

Error In:

Unsupported operators in MicroC Code Generation

Description:

An activity chart is using a built-in operator on a data-item of type record that is not supported by the MicroC code generator.

Erroneous Elements:

Actions, activities, conditions, data-items, and subroutines

Module Chart Checks

This section documents the Check Model checks for module charts. The checks are listed in numerical order.

(C5001) Loops in element definition

Error In:

Correctness

Description:

Textual elements use themselves in their own definition, via the "chain" definitions.

Example:

```
Compound event E1 is defined as 'E2 or E3' E2 is defined as 'E1 or E4'
```

Erroneous Elements:

All textual elements in the loop

(C5003) Aliases defined as non variable or non bitarray

Error In:

Correctness

Description:

Aliases are illegally defined because the element appearing in the definition of the alias is defined as a non-variable compound or constant, or it is not a bit-array.

Erroneous Elements:

Data-items

(C5005) Arrays with an out of range index

Error In:

Correctness

Description:

Arrays or bit-arrays are used with an index value that is out of the defined index range.

Example:

```
A is an integer array from 1 to 100 There is an action in the model: \A(101):=1
```

Erroneous Elements:

Data-items, fields, conditions, and events

(C5007) Arrays with indices in reverse order

Error In:

Correctness

Description:

There are arrays or bit-arrays for which there are references to slices whose borders are in a reverse order relative to their type definition.

Example:

```
A is a bit-array from 31 down to 0 There is an action in the model: A(0...7):=3
```

Erroneous Elements:

Data-items, fields, conditions, and events

(C5009) Constants with inconsistent definition

Error In:

Correctness

Description:

There are either constant data-items or conditions whose values do not match their type definition; constant strings, arrays, or integers whose length does not match their defined length; or a constant integer whose value is not in the defined value range.

Erroneous Elements:

Data-items and conditions

(C5010) Data elements defined as arrays of bit

Error In:

Correctness

Description:

Elements are defined as array of a user-defined type (UDT), which is defined as bit.

Example:

```
DI1 defined as array of BIT1, which is defined as bit
```

Erroneous Elements:

Data-items, user-defined types, and fields

(C5011) Elements using uninitialized context variables

Error In:

Correctness

Description:

Elements contain action expressions that use an uninitialized context variable.

Example:

There is a transition labeled as follows:

```
E / Y := $X; $X := Z
```

\$x is used before any value is assigned to it.

Erroneous Elements:

Actions

(C5013) Elements containing infinite While Loops

Error In:

Correctness

Description:

Elements contain action expressions in which there are infinite while loop statements. This check detects cases in which the while loop control expression does not contain a context variable and there is no break statement in the loop.

Erroneous Elements:

Actions

(C5015) Elements containing For Loops with erroneous range indices

Error In:

Correctness

Description:

Elements contain action expressions in which there are for loops statements with invalid ranges.

Example:

There is an action that contains the following for loop statements:

```
for $I in 10 to 1 loop
...
for $I in 1 down to 10 loop
...
```

Erroneous Elements:

Actions

(C5017) Numeric expressions using bit-arrays longer than 32 bits

Error In:

Correctness

Description:

There are elements containing numeric expressions that use bit-arrays longer than 32 bits. There is an automatic conversion from a bit-array to a numeric value only for bit-array with less than or equal to 32 bits.

Erroneous Elements:

Actions

(C5019) Expressions containing operation between arrays with unequal length

Error In:

Correctness

Description:

Elements contain assignments or comparisons between arrays or array slices of different lengths.

Example:

An action that contains the assignment A=B, where A is defined as an array from 1 to 3, and B is an array from 1 to 5.

Erroneous Elements:

Events, conditions, and actions

(C5021) Loops in index definition

Error In:

Correctness

Description:

Data elements use constants in their definition in a "circular" manner.

Example:

AR is an array from 1 to N, while N is defined as rindex(AR).

Erroneous Elements:

Data-items, conditions, events, and user-defined types

(C5023) Defined data elements that are used incorrectly

Error In:

Correctness

Description:

Elements contain expressions in which data-items that are explicitly defined to be of some data-type are used in a way that does not match the type consistency and conversion rules.

Example:

I is defined as an integer; S is defined as a string. There is an action that contains the following assignment:

I=S

Erroneous Elements:

Events, conditions, data-items, and actions

(C5025) Data elements without type definition that are used inconsistently

Error In:

Correctness

Description:

There are unresolved or explicitly defined data-items with no type definition that are used in expressions in an inconsistent manner.

Example:

D is an unresolved element (it is not explicitly defined); I is an integer; S is a string. D appears in the following assignments:

D=I; D=S

Erroneous Elements:

Data-items, conditions, and user-defined types

(C5027) Predefined Statemate functions that are used incorrectly

Error In:

Correctness

Description:

Predefined Statemate functions are used with parameters of a wrong type, the wrong number of parameters, or the wrong return type.

Erroneous Elements:

Functions

(C5029) Subroutines that are used incorrectly

Error In:

Correctness

Description:

User functions are used inconsistently in different expressions (for example, with different return type, different parameter type, or different number of parameters).

Erroneous Elements:

Functions

(C5031) Loops in compound flow-lines

Error In:

Correctness

Description:

A group of flow-line segments, linked through connectors, create a loop or cycle that does not contain a module.

Erroneous Elements:

Flow-line segments in the loops

(C5033) Compound flow-lines with identical sources and targets

Error In:

Correctness

Description:

There are compound flow-lines, each of whose source set and target set contain the same basic module

Erroneous Elements:

Compound flow-lines

(C5035) Flow-line segments with illegal joints

Error In:

Correctness

Description:

Compound flow-lines are constructed by using joint connectors in a confusing order.

Erroneous Elements:

Components of the erroneous flow-lines

(C5037) Flow-lines between storage modules

Error In:

Correctness

Description:

Compound flow-lines denote a flow of information between storage modules, which are passive elements.

Erroneous Elements:

Components of the erroneous flow-lines.

(C5039) Flow-lines between environment modules

Error In:

Correctness

Description:

There are compound flow-lines between external modules. These flow-lines, even if they exist, should not be specified in the chart where the source and target modules are external and, therefore, out of the description scope.

Erroneous Elements:

Components of the erroneous flow-lines

(C5041) Conflicting labels on flow-line components

Error In:

Correctness

Description:

There are compound flow-lines whose segments are labeled with conflicting labels.

Erroneous Elements:

Components of the erroneous flow-lines

(C5043) Composition connectors with multiple entrances and multiple exits

Error In:

Correctness

Description:

There are composition connectors with multiple entering and exiting flow-lines.

Erroneous Elements:

Connectors

(C5045) Instance off-page connectors with same name as in-page connector

Error In:

Correctness

Description:

Off-page diagram connectors drawn in an instance module have the same name as another inpage connector in the chart.

Erroneous Elements

: Instance connectors

(C5047) Multiple instance off-page connectors with conflicting arrow directions

Error In:

Correctness

Description:

Off-page diagram connectors are drawn in an instance module in which another connector having the same name, but conflicting arrow directions, is drawn.

Erroneous Elements:

Instance connectors

(C5049) Definition off-page connectors with same name as in-page connector

Error In:

Correctness

Description:

Definition off-page connectors match to an instance off-page connector and have the same name as an in-page diagram connector.

The test is performed only when "with definition charts" is specified. The error is reported in the definition chart.

Erroneous Elements:

Connectors

(C5051) Definition off-page connectors with conflicting arrow directions in instance off-page connector

Error In:

Correctness

Description:

There are definition off-page connectors whose matching connector in the instance chart has a conflicting arrow direction.

The test is performed only when "with definition charts" is specified. The error is reported in the definition chart.

Erroneous Elements:

Definition off-page connectors

(C5053) Elements that flow to/from instance with contradicting source/target name in definition chart

Error In:

Correctness

Description:

There are elements that flow to or from an instance module and an external module in the off-page definition chart, but the source or target name in the off-page definition chart is not the same as the name or synonym in the instance chart.

The test is performed only when "with definition charts" is specified. The error is reported in the instance chart.

Erroneous Elements:

Events, conditions, data-items, information-flows, and fields

(C5055) Elements that flow to/from definition with contradicting source/target name in instance chart

Error In:

Correctness

Description:

There are elements that flow to or from an external module in the off-page definition chart and the instance module, but the source or target name in the instance chart is not the same as the name or synonym in the off-page definition chart.

The test is performed only when "with definition charts" is specified. The error is reported in the definition chart.

Erroneous Elements:

Events, conditions, data-items, information-flows, and fields

(C5057) Instance modules with contradicting information in definition module

Error In:

Correctness

Description:

There are instance modules whose type or describing activity chart is different from the type or describing activity chart entered in the properties of the top-level module in the off-page definition chart.

This test is performed only when "with definition charts" is specified. The error is reported in the instance chart.

Erroneous Elements:

Instance modules

(C5059) Generic instances with inconsistent parameter binding

Error In:

Correctness

Description:

There is inconsistency between the actual bindings in the instance box and the defined formal parameters in the generic chart.

Erroneous Elements:

Instance boxes

(C5061) Elements using field references that do not appear in the record / union definition

Error In:

Correctness

Description:

Elements contain expressions in which a field of an explicitly defined record or union is used, but the field does not appear in the record or union definition.

Erroneous Elements:

Textual elements

(C5062) Elements erroneously using field references

Error In:

Completeness

Description:

Elements erroneously reference fields.

Erroneous Elements:

Any element referencing fields.

(C5063) Formal parameters whose data-type is not global

Error In:

Correctness

Description:

Formal parameters are defined to be a particular user-defined type (UDT), but the UDT is defined in the generic chart. Because the UDT is not visible outside the generic chart, an actual binding cannot have this type.

Erroneous Elements:

Data-items of formal parameters

(C5065) Actual binding whose data-type is not global

Error In:

Correctness

Description:

Data-items, used as actual bindings in an instance box, are defined to be a particular user-defined type (UDT), but the UDT is not global (the UDT is defined in a chart, not in a GDS). Because this UDT is not visible to the generic chart, a formal parameter cannot have this type.

Erroneous Elements:

Data-items

(C5067) Empty Records/Unions

Error In:

Correctness

Description:

Data-items or data-types are defined to be a record or union, but there are no fields defined in the structure. This is a correctness error because it is a fatal error situation for some tools.

Erroneous Elements:

Data-items and user-defined types

(C5069) Sub-types that conflict with enumerated type definition

Error In:

Correctness

Description:

One of the following situations:

- Values do not appear in the definition of the enumerated type.
- Values in the subtype definition are not in the same order as in the enumerated type definition.
- Values are missing from subtype definition.

Format:

```
<subtype name> (sub range of <enumerated-type name>):
<enum-value> - missing in <enumerated-type name>
<enum-value> - missing in <subtype name>
<enum-value> - incorrect ordinal in <subtype name>
```

Example:

```
WORKING_DAYS (sub range of DAYS)
MONDAY - missing in DAYS
TUE - missing in WORKING_DAYS
WED - incorrect ordinal in WORKING_DAYS
```

Erroneous Elements:

User-defined types

(C5071) Tasks/Procedures that are used incorrectly

Error In:

Correctness

Description:

Tasks can be bound only to activities; any other usage, such as expressions, is erroneous. Procedures and functions cannot be bound to activities.

Format:

```
<subroutine name> (defined as <task/procedure/function>)
used as cprocedure/function/task> in definition of <element name>
```

Example:

TASK PRINTER is used as procedure/function in definition of SCH:AN1

Erroneous Elements:

Subroutines

(C5075) Elements containing out of range assignments of enumerated values

Error In:

Correctness

Description:

An element of some subtype is assigned a value that belongs to the enumerated type, but is not in the range of the subtype.

Example:

In definition of SCH_ADA:ACTION WORKING_DAY:=SAT

Erroneous Elements:

Textual elements, boxes, and arrows

(C5077) Procedures/functions that are used incorrectly

Error In:

Correctness

Description:

Procedures are used as functions and treated in some expression as if they return a value, or functions are used as procedures and. called in an expression where an action is expected.

Format:

<Function/Procedure> <subroutine name>
used as <Procedure/Function> in definition of
<element name>:<expression of subroutine call>

Example:

Function FACTORIAL used as Procedure in definition of SCH_ADA:ACTION: FACTORIAL(Y)

Erroneous Elements:

Subroutines

(C5079) Callback procedures that are used/defined incorrectly

Error In:

Correctness

Description:

Procedures are used as callbacks, whose first parameter is either not of type string or of mode Input.

Erroneous Elements:

Element

(C5081) Elements containing subroutine calls with conflicting length of parameters

Error In:

Correctness

Description:

There are subroutine calls where the actual parameter's length conflicts with the corresponding formal parameter definition, or whose length is unknown.

Example:

```
STATE1
CALLBACK(A,ARRAY,3)
ARRAY - Unknown length
```

Erroneous Elements:

Textual elements, boxes, and arrows

(C5083) Subroutines using recursive calls

Error In:

Correctness

Description:

Subroutines use recursive calls either directly or by other subroutines.

Example:

```
SR3 called from SR2
SR2 called from SR3
```

Erroneous Elements:

Subroutines

(C5085) Subroutines using element not declared as parameters, local variables or globals

Error In:

Correctness

Description:

Subroutines use elements not declared as parameters, local variables, or globals. All elements used in the subroutine code should be declared, including constant data-items and conditions, enumerated values, other subroutines, and user-defined types.

Format:

subroutine <subroutine name><used element name>

Example:

subroutine F L2

Erroneous Elements:

Subroutines

(C5087) Subroutines that contain references to activities

Error In:

Correctness

Description:

Subroutines contain references to activities. This occurs only when using a global variable, which contains a reference to an activity.

Example:

subroutine F Activity A used in GLOBAL1

Erroneous Elements:

Subroutines

(C5089) Subroutines with illegal parameter type or return type

Error In:

Correctness

Description:

There is a subroutine where a User-Defined Type (UDT) is the return type, or the type of a parameter. The following table below lists the illegal definitions for UDTs.

Туре	Return Type	Parameter
UDT array of string	(*)	**Illegal**
UDT array of bit-array	(*)	**Illegal**
UDT array of direct R/U	(*)	**Illegal**
UDT queue of anything	**Illegal**	**Illegal**
Array of queue (any dimension)	**Illegal**	**Illegal**

(*) In these cases, a middle UDT is needed. For example, if the return type of a function should be an array of string, it should be defined as:

```
UDT array of STR_UDT, and STR_UDT, a string
```

Example:

```
subroutine F1 return type ARR_STR1, defined as array of string STR_QUEUE1, type of parameter P1, defined as queue
```

Erroneous Elements:

Subroutines

(C5091) Subroutines with illegal local variables type

Error In:

Correctness

Description:

Local variables are defined as a user-defined type (UDT), as a queue or an array (of any dimension) of a queue.

Example:

```
subroutine F1 STR_QUEUE1, type of local variable LV1, defined as queue
```

Erroneous Elements:

Subroutines

(C5093) Subroutines with illegal/missing RETURN command

Error In:

Correctness

Description:

There are functions without a RETURN command, procedures with a RETURN command, or a function with return type that conflicts with the returned value's type.

Erroneous Elements:

Subroutines

(C5095) Subroutines that call other subroutines whose global elements are missing from the calling subroutine definition

Error In:

Correctness

Description:

Global elements of a subroutine, SUB, must be declared as global elements of any other subroutine calling SUB.

Erroneous Elements:

Subroutines

(C5097) Subroutines with local variables/parameters overriding parameters/globals

Error In:

Correctness

Description:

There are subroutines with local variables that override parameters or globals, or there are parameters that override globals.

Erroneous Elements:

Subroutines

(C5099) Subroutines with illegal combination of type and implementation

Error In:

Correctness

Description:

There are subroutines with an illegal combination of type and implementation.

Erroneous Elements:

Subroutines

(C5101) Elements containing a truth table with illegal factorization structure

Error In:

Correctness

Description:

United input cells are not nested in a previous union; or, there are two or more rows that share the same input section, but have different output sections.

Erroneous Elements:

Subroutines and actions

(C5103) Elements containing a truth table with illegal combination of inputs

Error In:

Correctness

Description:

Elements are described by truth tables using the same element twice as an input (via aliases). This check ensures that the same element is not used twice as a whole, but does not compare overlapping of slices.

Erroneous Elements:

Subroutines and actions

(C5105) Elements containing a truth table with illegal combination of outputs

Error In:

Correctness

Description:

Elements are described by truth tables using the same element twice as an output (via aliases).

Erroneous Elements:

Subroutines and actions

(C5107) Elements containing out of range integer/real assignments

Error In:

Correctness

Description:

Elements contain assignments of integers, where an out-of-range value is assigned to a restricted range integer, or one restricted range integer is assigned to another where there is no intersection of ranges. It tests if an integer or real value is compared with a value outside its range, as well as values assigned to integer or real variable.

Erroneous Elements:

States, actions, data-items, and transitions

(C5109) Inconsistent initial value

Error In:

Correctness

Description:

There is a Data-Item, with one of the following data in its definition:

- Its "Min" value is smaller than its "Default Value" value.
- Its "Max" value is greater than its "Default Value" value.
- Its "Default Value" needs more bits than defined in the "Bits#" field.

Erroneous Elements:

Data-Items

(C5111) Inconsistent range definition

Error In:

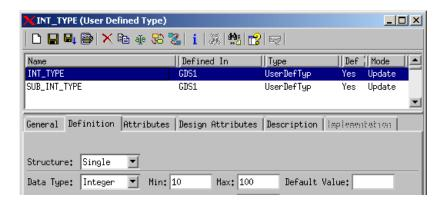
Correctness

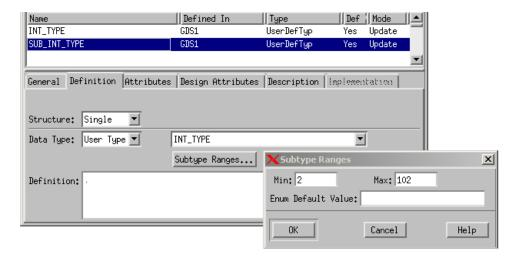
Description:

This test warns about user-defined type definitions where the sub-type ranges are inconsistent with the parent type definition.

Example:

INT_TYPE is an integer User Defined Type and has a defined minimum/maximum range of 10 - 100 (as shown in the first figure below). SUB_INT_TYPE is a User Defined Type of INT_TYPE and has a range defined outside of 10 - 100 (as shown in the second figure).





Erroneous Elements:

User-defined types

(C5113) Empty information-flows

Error In:

Correctness

Description:

Array index expression does not result in an integer or contain elements with illegal type.

Example:

Case I:

Arr2 is an integer array from LeftInd2 to RightInd2.

LeftInd2 is defined as:

Single, Constant, with Data Type set to None, and definition set to SubDef2

SubDef2 is defined as:

Single None Constant with definition set to 2.34

Case II:

Arr1 is an integer array from LeftInd to RightInd.

LeftInd is defined as:

Single, Constant, with Data Type set to None, and definition set to SubDef

SubDef is defined as:

Single String Constant with definition set to 'My Definition'

(C6001) Empty information-flows

Error In:

Completeness

Description:

There are information-flows whose Consists of field in the properties is empty.

Erroneous Elements:

Information-flows

(C6003) Missing actual values for parameters

Error In:

Completeness

Description:

There is an instance box in whose properties there are formal parameters without actual bindings.

Erroneous Elements:

Instance boxes

(C6005) Elements with incorrect or incomplete attribute definitions

Error In:

Completeness

Description:

There are elements in whose properties there is an attribute name without a corresponding attribute value, or vice-versa.

Erroneous Elements:

Elements of all types

(C6006) Elements with non-unique attribute definitions

Error In:

Completeness

Description:

Element contains more than one attribute with the same name.

Erroneous Elements:

Any element with attributes

(C6007) Elements that are never referenced

Error In:

Completeness

Description:

Textual elements are explicitly defined in the properties, but are not referenced in the model.

Erroneous Elements:

Textual elements

(C6009) Elements using redundant context variables

Error In:

Completeness

Description:

Elements contain actions with context variables that are assigned a value, but are not used in the action.

Erroneous Elements:

Actions

(C6011) Elements that could be defined lower in the hierarchy of charts

Error In:

Completeness

Description:

There are textual elements explicitly defined in the tested chart that are used only in other charts, which could be defined in the lower chart hierarchy without changing the resolution results.

The lowest chart in which they could be defined is the lowest common ancestor of all the charts in which references to this element exist.

Erroneous Elements:

Textual elements

(C6013) Elements containing references to components of non-array elements

Error In:

Completeness

Description:

Elements contain data-item expressions with indices, but the accessed data-item is not an array.

Erroneous Elements:

Actions, conditions, and events

(C6015) Elements containing comparisons of unions: (not supported in Code Generation)

Error In:

Completeness

Description:

Elements contain comparisons of two union data-items. The comparisons of two unions is ambiguous because the result depends on which field of the unions is the current field in each element.

Erroneous Elements:

Actions, conditions, and events

(C6017) Unlabeled compound flow-lines

Error In:

Completeness

Description:

There are compound flow-lines, all of whose components are unlabeled.

Erroneous Elements:

Components of erroneous flow-lines

(C6019) Unlabeled flow-lines entering or exiting composition connectors

Error In:

Completeness

Description:

There are flow-line segments whose source or target is a composition connector and to which no label is attached.

Erroneous Elements:

Unlabeled flow-line segments

(C6021) Flow-lines with incomplete source definition

Error In:

Completeness

Description:

There are flow-lines whose source is not connected to a module or connector. The source of such flow-lines appears in the module chart as a small line perpendicular to the flow-line.

Erroneous Elements:

Flow-lines

(C6023) Flow-lines with incomplete target definition

Error In:

Completeness

Description:

There are flow-lines whose target is not connected to a module or connector. The target of such flow-lines appears in the activity chart as a small line perpendicular to the flow-line.

Erroneous Elements:

Flow-lines

(C6025) Compound flow-lines with identical sources

Error In:

Completeness

Description:

There are compound flow-lines whose source set contains the same module more than once, or a module and one of its descendants.

Erroneous Elements:

Components of the erroneous flow-lines

(C6027) Compound flow-lines with identical targets

Error In:

Completeness

Description:

There are compound flow-lines whose target set contains the same module more than once, or a module and one of its descendants.

Erroneous Elements:

Components of the erroneous flow-lines

(C6029) Composition connectors with illegally located sources or targets

Error In:

Completeness

Description:

There are composition connectors whose components flow from sources or to targets that are outside the module in which the connector resides.

Erroneous Elements:

Connectors

(C6031) Isolated connectors

Error In:

Completeness

Description:

There are connectors with no entrances and no exits.

Erroneous Elements:

Connectors

(C6033) Connectors with an entrance and no exit

Error In:

Completeness

Description:

There are junction or composition connectors, or a group of in-page diagram connectors with the same name, with an entrance, but no exit.

Erroneous Elements:

Connectors

(C6035) Connectors with an exit and no entrance

Error In:

Completeness

Description:

There are junction or composition connectors, or a group of in-page diagram connectors, with the same name, with an exit, but no entrance.

Erroneous Elements:

Connectors

(C6037) Junction or composition connectors with a single entrance and a single exit

Error In:

Completeness

Description:

There are junction or composition connectors with a single entrance and a single exit and, therefore, are probably redundant.

Erroneous Elements:

Connectors

(C6039) Composition connectors with missing flow elements

Error In:

Completeness

Description:

There are composition connectors whose record decomposition is not complete.

Erroneous Elements:

Data-items

(C6041) Unresolved elements

Error In:

Completeness

Description:

There are reference elements for which no element with the same name is explicitly defined in the relevant scope. This check also checks resolution of external modules in an off-page chart to modules in the parent chart.

Erroneous Elements:

All types of elements

(C6043) The tested chart is a definition chart with multiple top-level boxes

Error In:

Completeness

Description:

The tested chart is used as an off-page definition of an instance module and has multiple top-level modules.

The test is performed only when "with definition charts" is specified. The error is reported in the definition chart.

Erroneous Elements:

Tested chart

(C6045) The tested chart is a definition chart with empty top-level box

Error In:

Completeness

Description:

The tested charts is used as an off-page definition of an instance module and has a single, empty, top-level module.

The test is performed only when "with definition charts" is specified. The error is reported in the definition chart.

Erroneous Elements:

Tested chart

(C6047) Instance off-page connectors without a matching definition off-page connector

Error In:

Completeness

Description:

Instance off-page connectors have no matching definition diagram connector.

The test is performed only when "with definition charts" is specified. The error is reported in the definition chart.

Erroneous Elements:

Connectors

(C6049) Elements that flow from/to instance without a matching flow in definition chart

Error In:

Completeness

Description:

There are elements that flow from or to the instance module without matching flow-lines to or from an external module in the off-page definition chart. Note that the elements flowing on flow-lines are matched, not the sources or targets of the flow.

The test is performed only when "with definition charts" is specified. The error is reported in the instance chart.

Erroneous Elements:

Events, conditions, data-items, information-flows, and fields

(C6051) Elements that flow from/to definition without a matching flow in instance chart

Error In:

Completeness

Description:

There are elements that flow to or from an external module in the definition chart without matching flow-lines from or to the instance. Note that the elements flowing on the flow-lines are matched, not the sources or targets of the flow.

The test is performed only when "with definition charts" is specified. The error is reported in the definition chart.

Erroneous Elements:

Events, conditions, data-items, information-flows, and fields

(C6053) Actual parameters not flowing to/from generic instance

Error In:

Completeness

Description:

Actual parameters are bound to some Input or Output formal parameter in an instance box, but are not specified as Input or Output to that box.

Erroneous Elements:

Events, conditions, data-items, and fields

(C6055) Elements that flow to/from generic instance but are not used as actual parameters

Error In:

Completeness

Description:

There are elements flowing into or out of an instance box of a generic chart, but they are not declared as an actual input or output parameter.

Erroneous Elements:

Events, conditions, data-items, and fields

(C6057) External elements not declared as formal parameters

Error In:

Completeness

Description:

There are elements that flow from or to an external module, to or from the top-level module in a generic chart, but do not appear as In or Out formal parameters of the generic chart.

Erroneous Elements:

Events, conditions, and data-items

(C6059) Formal parameters not appearing on external flow-lines

Error In:

Completeness

Description:

There are elements declared as In or Out parameters of a generic module chart, but they do not flow into or out of the top-level module to an external box in the generic chart.

Erroneous Elements:

Events, conditions, and data-items

(C6061) Data elements with incomplete type definition

Error In:

Completeness

Description:

There are data elements whose type definition is missing or incomplete.

Erroneous Elements:

Events, conditions, data-items, and user-defined types

(C6063) Constant parameter arrays with incomplete length definition

Error In:

Completeness

Description:

There are constant parameter arrays where either the definition of the formal parameter in the generic chart is incomplete, or they are bound to an actual parameter of undefined length.

Erroneous Elements:

Data-items and conditions

(C6065) Defined elements that can be merged with elements from ancestor charts

Error In:

Completeness

Description:

There are textual elements explicitly defined in a chart that have matching, explicitly defined elements with the same name in ancestor charts. Both elements have the same type in both charts; therefore, they could probably be merged.

Erroneous Elements:

Textual elements

(C6067) The tested Module chart contains no modules

Error In:

Completeness

Description:

The tested module chart contains no modules.

Erroneous Elements:

Tested module chart

(C6069) Elements overriding global definitions

Error In:

Completeness

Description:

There are textual elements with the same name as elements defined in a global definition set.

Erroneous Elements:

Textual elements

(C6071) Subroutines not implemented in any language

Error In:

Completeness

Description:

There are subroutines that have no implementation in the Statemate Action Language, Procedural Statechart/Flowchart, Ada Code, K&R C Code, ANSI C Code, and so on.

Format:

<subroutine name>

Example:

CALLBACK

Erroneous Elements:

Subroutines

(C6073) Subroutine parameters of a non-unique userdefined type

Error In:

Completeness

Description:

A parameter of a subroutine is defined as a user-defined type (UDT), whose name is not unique in the model.

Example:

P2 parameter of procedure CALLBACK Using nonunique user-defined type DAYS

Erroneous Elements:

Subroutines

(C6075) Enumerated types with non-unique user-defined type

Error In:

Completeness

Description:

There are enumerated types with values that appear in other unrelated enumerated type definitions (not in a subtype).

Example:

```
user-defined type COLORS
BLUE, exists also in SCH:MOODS
```

Erroneous Elements:

User-defined types

(C6076) Data-Elements with Enumerated Value names

Error In:

Correctness

Description:

Textual element has same name as enumerated values.

Erroneous Elements:

Textual elements

(C6077) Textual subroutines using uninitialized local variables

Error In:

Completeness

Description:

Local variables of a textual subroutine are used before they are affected or assigned some value.

Format:

<local variable name> in <subroutine name>

Example:

LOCAL1 in F1

Erroneous Elements:

Subroutines

(C6079) Textual subroutine using redundant local variables

Error In:

Completeness

Description:

Local variables of a textual subroutine are affected, but not used.

Format:

<local variable name> in <subroutine name>

Example:

LOCAL1 in F1

Erroneous Elements:

Subroutines

(C6081) Subroutines containing wrong usage of parameters or globals

Error In:

Completeness

Description:

Subroutines contain the wrong usage of parameters or globals. For example:

- In parameters that are affected by the subroutine.
- In parameters that are not used by the subroutine.
- Out parameters that are used by the subroutine.
- Out parameters that are not affected by the subroutine.
- InOut parameters that are not used by the subroutine.
- InOut parameters that are not affected by the subroutine

Example:

subroutine CALLBACK
Input parameter P1 not used

Erroneous Elements:

Subroutines

(C6083) Subroutines with incomplete type definition

Error In:

Completeness

Description:

There are subroutines with incomplete type definitions.

Erroneous Elements:

Subroutines

(C6085) Local variables not used in the subroutine

Error In:

Completeness

Description:

Local variables are not used in the subroutine code.

Example:

subroutine A Local variable L3 not used

Erroneous Elements:

Subroutines

(C6087) Elements with illegal "Selected Implementation"

Error In:

Completeness

Description:

The selected implementation is not one of the existing implementations of the element.

Erroneous Elements:

Subroutines

(C6089) Elements containing a truth table with empty default row

Error In:

Completeness

Descriptions:

Elements described by truth tables contain a default row with its the output columns blank and the action section empty.

Erroneous Elements:

Subroutines and actions

(C6091) Elements containing a truth table with empty cells

Error In:

Completeness

Description:

Elements described by truth tables contain blank cells (that is, cells that are not part of the default row).

Erroneous Elements:

Subroutines and actions

(C6093) Elements containing a truth table with no inputs

Error In:

Completeness

Description:

Elements contain a truth table with no input column(s).

Erroneous Elements:

Elements containing truth tables

Global Definition Set Checks

This section documents the Check Model checks for Global Definition Sets (GDSs). The checks are listed in numerical order.

(C7001) Elements with incorrect or incomplete attribute definitions

Error In:

Completeness

Description:

There are elements whose properties contain an attribute name without a corresponding attribute value, or vice-versa.

Erroneous Elements:

Elements of all types

(C7002) Elements containing references to components of non-array elements

Error In:

Completeness

Description:

Elements contain data-item expressions with indices, but the accessed data-item is not an array.

Erroneous Elements:

Element

(C7003) The tested global definition set contains no elements

Error In:

Completeness

Description:

There are no elements defined in the tested global definition set (GDS).

Erroneous Elements:

The tested GDS

(C7004) Elements that are not referenced in Statemate Expressions and Definitions

Error In:

Completeness

Description:

Checks for elements that are defined in GDS but are not referenced in the model.

Erroneous Elements:

Element

(C7005) Unresolved elements

Error In:

Completeness

Description:

There are reference elements for which no elements with the same name are explicitly defined in the relevant scope.

Erroneous Elements:

All types of elements

(C7006) Elements with non-unique attribute definitions

Error In:

Completeness

Description:

Element contains more than one attribute with the same name.

Erroneous Elements:

Any element with attributes

(C7007) Data elements with incomplete type definition

Error In:

Completeness

Description:

There are data elements whose type definition is missing or incomplete.

Erroneous Elements:

Conditions, data-items, and user-defined types

(C7009) Subroutines not implemented in any language

Error In:

Completeness

Description:

Subroutines have no implementation in the Statemate Action Language, Procedural Statechart/Flowchart, Ada Code, K&R C Code, ANSI C Code, and so on.

Example:

CALLBACK

Erroneous Elements:

Subroutines

(C7011) Subroutines containing parameters defined as a non-unique User-defined type

Error In:

Completeness

Description:

A parameter of a subroutine is defined a user-defined type, but its name is not unique in the model.

Example:

```
P2 parameter of procedure CALLBACK Using nonunique user-defined type DAYS
```

Erroneous Elements:

Subroutines

(C7013) Enumerated types with non-unique value names

Error In:

Completeness

Description:

Enumerated types with values appear in other, unrelated enumerated type definitions (not in a subtype).

Example:

```
user-defined type COLORS
BLUE, exists also in SCH:MOODS
```

Erroneous Elements:

User-defined types

(C7014) Data-Elements with Enumerated Value names

Error In:

Correctness

Description:

Textual element has same name as enumerated values.

Erroneous Elements:

Textual elements

(C7015) Textual subroutines using uninitialized local variables

Error In:

Completeness

Description:

Local variables of a textual subroutine are used before they are affected or assigned some value.

Example:

LOCAL1 in F1

Erroneous Elements:

Subroutines

(C7017) Textual subroutines using redundant local variables

Error In:

Completeness

Description:

Local variables of a textual subroutine are affected, but not used.

Example:

LOCAL1 in F1

Erroneous Elements:

Subroutines

(C7019) Subroutines containing wrong usage of parameters or globals

Error In:

Completeness

Description:

Subroutines contain the wrong usage of parameters or globals, such as:

- In parameters that are affected by the subroutine.
- In parameters that are not used by the subroutine.
- Out parameters that are used by the subroutine.
- Out parameters that are not affected by the subroutine
- InOut parameters that are not used by the subroutine
- InOut parameters that are not affected by the subroutine

Example:

subroutine CALLBACK
Input parameter P1 not used

Erroneous Elements:

Subroutines

(C7020) Subroutines with incomplete type definition

Error In:

Completeness

Description:

There are subroutines with incomplete type definitions.

Erroneous Elements:

Subroutines

(C7021) Local variables not used in the subroutine

Error In:

Completeness

Description:

A subroutine's selected implementation defines a local variable that is never used in the implementation.

Erroneous Elements:

Subroutine

(C7022) Elements containing a truth table with no inputs

Error In:

Completeness

Description:

Elements contain a truth table with no input column(s).

Erroneous Elements:

Elements containing truth tables

(C7023) Elements with illegal "Selected Implementation"

Error In:

Completeness

Description:

The selected implementation is not one of the existing implementations of the element.

Erroneous Elements:

Subroutines, actions, and truth tables

(C7024) Elements containing a truth table with empty default row

Error In:

Completeness

Description:

The element is described by a truth table that contains an empty default row (the output columns are blank and the action section is empty).

Erroneous Elements:

Subroutines, actions, and truth tables

(C7025) Elements containing a truth table with empty cells

Error In:

Completeness

Description:

The element is described by a truth table that contains empty cells that are not part of the default row.

Erroneous Elements:

Subroutines, actions, and truth tables

(C7101) Loops in element definition

Error In:

Correctness

Description:

Elements use themselves in their definition, via chain definitions.

Example:

Data-type T1 is defined as integer with a minimum value of K1 and a maximum value of K2; K1 a constant data-item defined to be of type T1.

Erroneous Elements:

All elements in the loop

(C7103) Arrays with indices in reverse order

Error In:

Correctness

Description:

There are arrays or bit-arrays for which there are references to slices whose borders are in a reverse order, relative to their type definition.

Example:

A is a bit-array from 31 down to 0. There is an action in the model:

A (0..7) = 3

Erroneous Elements:

Data-items, fields, conditions, and events

(C7105) Constants with inconsistent definition

Error In:

Correctness

Description:

One of the following:

- There are constant data-items or conditions whose values do not match their type definition
- There are constant strings, arrays, or integers whose length do not match their defined length.
- There are constant integers whose values are not in the defined value range.

Erroneous Elements:

Data-items and conditions

(C7106) Data elements defined as arrays of bits

Error In:

Correctness

Description:

Elements are defined as an array of a user-defined type (UDT) defined as bit.

Example:

DI1 defined as array of BIT1, which is defined as bit

Erroneous Elements:

Data-items, UDTs, and fields

(C7107) Defined data elements that are used incorrectly

Error In:

Correctness

Description:

Elements contain expressions in which data-items explicitly defined as a particular data-type are used in a way that does not match the type consistency and conversion rules.

Example:

I is defined as an integer; S is defined as a string. There is an action that contains the following assignment:

I=S

Erroneous Elements:

States, transitions, events, conditions, data-items, and actions

(C7109) Data elements without type definition that are used inconsistently

Error In:

Correctness

Description:

Elements contain expressions in which data-items are not explicitly defined to be of a particular data-type are used in a way that does not match the type consistency and conversion rules.

Example:

I is used as an integer; S is used as a string. There is an action that contains the following assignment:

I=S

Erroneous Elements:

States, transitions, events, conditions, data-items, and actions

(C7110) Subroutines that are used incorrectly

Error In:

Correctness

Description:

There are subroutine calls with expressions, constants, or compound elements used as Out or InOut parameters. Only variable/alias data-items or conditions can be used as output parameters.

Example:

```
subroutine SR1
Output parameter P1:
assigned the expression A1+B in ACH:ACT2:
SR1(A1+B)
```

Erroneous Elements:

Subroutines

(C7111) Elements having multiple definitions

Error In:

Correctness

Description:

Elements with the same name appear in multiple global definition sets.

Erroneous Elements:

User-defined types, data-items, and conditions

(C7112) Elements using field references that do not appear in the record/union definition

Error In:

Correctness

Description:

There are elements that contain expressions in which a field of an explicitly defined record or union is used, but the field does not appear in the definition of the record or union.

(C7113) Empty Records/Unions

Error In:

Correctness

Description:

Data-types are defined to be a record or union, but there are no fields defined in the structure. This is a correctness error because it is a fatal error situation for some tools.

Erroneous Elements:

User-defined types

(C7114) Elements erroneously using field references

Error In:

Completeness

Description:

Elements erroneously reference fields.

Erroneous Elements:

Any element referencing fields.

(C7116) Tasks/Procedures that are used incorrectly

Error In:

Correctness

Description:

Tasks can be bound to activities only—any other usage, such as in expressions, is incorrect. Procedures and functions cannot be bound to activities.

Example:

TASK PRINTER is used as procedure/function in definition of SCH:AN1

Erroneous Elements:

Subroutines

(C7119) Elements containing subroutine calls with conflicting length of parameters

Error In:

Correctness

Description:

There are subroutine calls where the actual parameter's length conflicts with the corresponding formal parameter definition, or whose length is unknown.

Example:

```
STATE1
CALLBACK(A,ARRAY,3)
ARRAY - Unknown length
```

Erroneous Elements:

Textual elements, boxes, and arrows

(C7121) Subroutines using recursive calls

Error In:

Correctness

Description:

There are subroutines using recursive calls (either directly or by other subroutines).

Example:

```
SR3 called from SR2
SR2 called from SR3
```

Erroneous Elements:

Subroutines

(C7123) Subroutines using elements not declared as parameters, local variables, or globals

Error In:

Correctness

Description:

Subroutines use elements that are not declared as parameters, local variables, or globals. All elements used in the subroutine code should be declared, including constant data-items and conditions, enumerated values, other subroutines, and user-defined types.

Example:

subroutine F L2

Erroneous Elements:

Subroutines

(C7125) Subroutines that contain references to activities

Error In:

Correctness

Description:

Subroutines contain references to activities. This is possible only when using a global variable, which contains a reference to an activity.

Example:

```
subroutine F
Activity A used in GLOBAL1
```

Erroneous Elements:

Subroutines

(C7127) Subroutines with illegal parameter type or return type

Error In:

Correctness

Description:

In a subroutine where a UDT is the return type or the type of a parameter, the UDT has an illegal definition. The following table lists the illegal definitions for UDTs.

Туре	Return Type	Parameter
UDT array of string	(*)	** Illegal **
UDT array of bit-array	(*)	** Illegal **
UDT array of direct R/U	(*)	** Illegal **
UDT queue of anything	** Illegal **	** Illegal **
Array of queue (any dimension)	** Illegal **	** Illegal **

(*) In these cases, a middle user-defined type, is needed. For example, if the return type of a function is an array of string, it should be defined as:

```
UDT array of STR_UDT, and STR_UDT, a string
```

Example:

```
subroutine F1 return type ARR_STR1, defined as array of string STR_QUEUE1, type of parameter P1, defined as queue \,
```

Erroneous Elements:

Subroutines

(C7129) Subroutines with illegal local variables type

Error In:

Correctness

Description:

A local variable is defined as a user-defined type (UDT), which is a queue or an array (of any dimension) of a queue.

Example:

```
subroutine F1 STR_QUEUE1, type of local variable LV1, defined as queue
```

Erroneous Elements:

Subroutines

(C7131) Subroutines with illegal/missing RETURN command

Error In:

Correctness

Description:

There are functions without a RETURN command, procedures with a RETURN command, or a function with a return type that conflicts with the returned value's type.

Erroneous Elements:

Subroutines

(C7133) Subroutines with local variables/parameters overriding parameters/globals

Error In:

Correctness

Description:

There are subroutines with local variables that override parameters or globals, or parameters override globals.

Erroneous Elements:

Subroutines

(C7134) Subroutines with illegal combination of type and implementation

Error In:

Correctness

Description:

A subroutine has a selected implementation that is not supported for the subroutine type (task, function, or procedure).

Erroneous Elements:

Subroutine

(C7135) Elements containing a truth table with illegal factorization structure

Error In:

Correctness

Description:

United input cells are not nested in a previous union, or two or more rows share the same input section, but have different output sections.

Erroneous Elements:

Subroutines, actions, and truth tables

(C7136) Elements containing a truth table with illegal combination of inputs

Error In:

Correctness

Description:

Elements described by truth tables use the same element twice as an input, via aliases. The check ensures that the same element is not used twice as a whole (but the check will not compare overlapping of slices).

Erroneous Elements:

Subroutines, actions, and truth tables

(C7137) Elements containing a truth table with illegal combination of outputs

Error In:

Correctness

Description:

Elements described by truth tables use the same element twice as an output, via aliases.

Erroneous Elements:

Subroutines, actions, and truth tables

(C7139) Elements containing out of range integer/real assignments

Error In:

Correctness

Description:

Elements contain assignments of integers, where an out-of-range value is assigned to a restricted range integer; or one restricted range integer is assigned to another, where there is no intersection of ranges. It tests if an integer or real value is compared with a value outside its range, as well as values assigned to integer or real variable.

Erroneous Elements:

States, actions, data-items, transitions, and subroutines.

Global elements of a subroutine, SUB, must be declared as global elements of any other subroutine calling SUB.

(C7141) Inconsistent initial value

Error In:

Correctness

Description:

An element has a default value that is inconsistent with its type and range definition.

Example:

Integer data-type x has a minimum value of 0, and max value 20 and Default Value A. Integer data-item A is a constant set to 40. A is outside the Min and Max for X so it is an inconsistent initial value.

Erroneous Elements:

Integer and real data-items

(C7143) Inconsistent range definition

Error In:

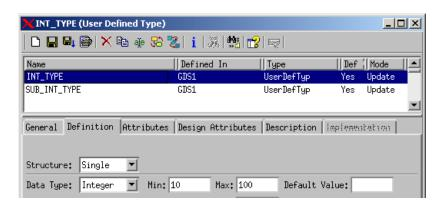
Correctness

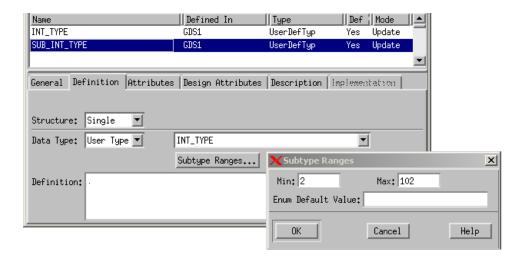
Description:

This test warns about user-defined type definitions where the sub-type ranges are inconsistent with the parent type definition.

Example:

INT_TYPE is an integer User Defined Type and has a defined minimum/maximum range of 10 - 100 (as shown in the first figure below). SUB_INT_TYPE is a User Defined Type of INT_TYPE and has a range defined outside of 10 - 100 (as shown in the second figure below).





Erroneous Elements:

User-defined types

(C7145) Empty information-flows

Error In:

Correctness

Description:

Array index expression does not result in an integer or contain elements with illegal type.

Example:

Case I:

Arr2 is an integer array from LeftInd2 to RightInd2.

LeftInd2 is defined as:

Single, Constant, with Data Type set to None, and definition set to SubDef2

SubDef2 is defined as:

Single None Constant with definition set to 2.34

Case II:

Arr1 is an integer array from LeftInd to RightInd.

LeftInd is defined as:

Single, Constant, with Data Type set to None, and definition set to SubDef

SubDef is defined as:

Single String Constant with definition set to 'My Definition'

Sequence Diagram Checks

This section documents the Check Model checks for sequence diagrams. The checks are listed in numerical order:

(C7801) Unlabeled message-lines

Error In:

Completeness

Description:

A message line was drawn but not labeled.

Erroneous Elements:

Message lines

(C7802) Message-lines with incomplete source definition

Error In:

Completeness

Description:

The source of a message line was not drawn on a life-line. The offending message line is indicated on the sequence diagram with a small "x" at its source and target.

Erroneous Elements:

Message lines

(C7803) Message-lines with incomplete target definition

Error In:

Completeness

Description:

The target of a message line was not drawn on a life-line. The offending message line is indicated on the sequence diagram with a small "x" at its source and target.

Erroneous Elements:

Message-lines

(C7804) Unlabeled timing constraints

Error In:

Completeness

Description:

A timing constraint was drawn but not labeled.

Erroneous Elements:

Timing constraints

(C7805) Life-Lines without any input or output

Error In:

Completeness

Description:

A life-line in a sequence diagram is neither the source nor the target for any message lines.

Erroneous Elements:

Life-lines

(C7806) The tested sequence-diagram contains no lifelines

Error In:

Completeness

Description:

A sequence diagram was created, but no life-lines were drawn in the diagram.

Erroneous Elements:

Sequence diagrams

(C7807) Unresolved elements

Error In:

Completeness

Description:

The sequence diagram contains references to elements that are not explicitly defined in the relevant scope. The scope for a sequence diagram is set in the chart properties for the sequence diagram.

Erroneous Elements:

All life-lines and all elements used in message-line labels

Statechart and Activity Chart Relation Checks

This section documents the Check Model checks for Statechart (SC) and Activity Chart (AC) relation checks. The checks are listed in numerical order:

(C7201) The control activity is not connected to a statechart

Error In:

Completeness

Description:

The control activity of the tested activity is not connected to a statechart.

Erroneous Elements:

Control activity

(C7203) The control activity is connected to an unresolved statechart

Error In:

Completeness

Description:

The control activity of the tested activity is connected to a statechart that does not exist in the workarea.

Erroneous Elements:

Control activity

(C7205) Unresolved elements

Error In:

Completeness

Description:

Activities referenced by the statechart are not defined in the activity controlled by the statechart.

Erroneous Elements:

Activities

(C7207) Input elements not used in the statechart

Error In:

Completeness

Description:

Data elements specified in the activity chart as direct input to the control activity of the tested activity are not used inside the statechart.

Erroneous Elements:

Events, conditions, data-items, and information-flows

(C7209) Output elements not affected by the statechart

Error In:

Completeness

Description:

Data elements specified in the activity chart as direct output of the control activity of the tested activity are not affected, changed, or generated inside the statechart.

Erroneous Elements:

Events, conditions, data-items, and information-flows

(C7211) Elements that are used in a statechart but are neither input nor affected internally

Error In:

Completeness

Description:

Variable events, conditions, or data-items are used (evaluated) in the statechart, but are not specified in the activity chart as input to the control activity (directly or to one of its ancestors), nor are they generated or modified by actions in the statechart.

Erroneous Elements:

Events, conditions, and data-items

(C7213) Elements affected by the statechart that are neither used nor output

Error In:

Completeness

Description:

Elements are affected (modified or generated in actions) by the statechart, but they are neither specified as output of the control activity nor used in the statechart.

Erroneous Elements:

Events, conditions, and data-items

(C7215) Elements affected and used in the statechart but are neither input nor output

Error In:

Completeness

Description:

Elements are affected in actions and are used in the statechart (for example, in triggers), but are defined outside the statechart (in an ancestor activity chart) and do not flow into or from the control activity described by the statechart.

Erroneous Elements:

Events, conditions, and data-items

(C7217) Subactivities not activated by the statechart

Error In:

Completeness

Description:

Subactivities of the tested activity are neither started in any action, nor performed throughout or within any state in the controlling statechart.

Erroneous Elements:

Activities

(C7219) Missing termination connector in the statechart of a self-terminated activity

Error In:

Completeness

Description:

The tested activity is defined with termination type reactive self, but there is no termination connector in the statechart connected to the control activity.

Erroneous Elements:

Tested activity

(C7221) Controlled-termination subactivities that are not stopped by the statechart

Error In:

Completeness

Description:

Activities with termination type reactive controlled (which are subactivities of the tested activity) are neither stopped in any action, nor performed throughout any state in the statechart connected to the control activity.

Erroneous Elements:

Activities

(C7223) Procedure-like subactivities that are stopped by the statechart

Error In:

Completeness

Description:

Activities with a procedure-like termination type are stopped in actions or static reactions in the statechart connected to the control activity.

Erroneous Elements:

Activities

(C7225) Activities suspended by the Statechart but not resumed, or vice versa

Error In:

Completeness

Description:

Activities are suspended by actions in the controlling statechart, but are not resumed in actions, or vice versa.

Erroneous Elements:

Activities

(C7227) Empty controlling statechart

Error In:

Completeness

Description:

The statechart that describes the control activity contains no states.

Erroneous Elements:

Controlling statechart

(C7301) Controlled-termination subactivities of self-terminating activity

Error In:

Correctness

Description:

This check is generated when an activity of termination type reactive controlled (which is a subactivity of an activity of termination type reactive self) has no control activity.

Erroneous Elements:

Activities

(C7303) Elements containing references to transparent activities

Error In:

Correctness

Description:

The control activity contains references to an activity defined to be a transparent level. The references should be made to the activity's nontransparent subactivities.

Erroneous Elements:

Activities

Activity and Module Chart Relation Checks

This section documents the Check Model tests for activity-chart and module chart relation checks. The checks are listed in numerical order.

(C7401) Unresolved elements

Error In:

Completeness

Description:

Activities, data-stores, and modules referenced in the properties in the fields is activity/data-store and implemented by module are not found in the expected scope in the workarea.

The modules are searched in the entire workarea; the activities and data-stores are searched only in the activity-chart that describes the implementing module.

Erroneous Elements:

Activities, data-stores, and modules

(C7403) Elements that flow in the activity chart without corresponding flow in the module chart

Error in:

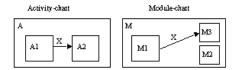
Correctness

Description:

Data elements are specified as flowing between activities in the activity-chart, but they do not flow between the corresponding modules in the module chart.

Example:

In the following figure, assume that A1 is implemented by M1 and A2 is implemented by M2. X flows between A1 and A2 in the activity-chart. X will be detected as an erroneous element because it does not flow between the modules that implement A1 and A2.



Erroneous Elements:

Events, conditions, data-items, and information-flows

(C7405) Elements that flow in the module chart without corresponding flow in the activity chart

Error In:

Completeness

Description:

Data elements specified as flowing between modules in the module chart do not flow between the corresponding activities in the activity-chart.

Erroneous Elements:

Events, conditions, data-items, and information-flows

(C7407) Basic activities not allocated to any module

Error In:

Completeness

Description:

There are activities that are not decomposed into other activities and data-stores, and are not specified as implemented by any module.

Erroneous Elements:

Activities

(C7409) Data-stores not allocated to any module

Error In:

Completeness

Description:

There are data-stores that do not reside in any module.

Erroneous Elements:

Data-stores

(C7411) Basic modules to which no activity or datastore is allocated

Error In:

Completeness

Description:

There are basic modules (descendants of the module described by the tested activity-chart) that implement no activity and in which no data-store resides.

Erroneous Elements:

Modules

(C7501) Activities or data-stores whose allocation in modules violates the hierarchy rules

Error In:

Correctness

Description:

There are activities and data-stores whose hierarchy as specified in the activity-chart is not consistent with the hierarchy of modules to which they are allocated.

Example:

In the following figure, A represents an activity and M is a module. Assume that it is specified in the properties that "A is implemented by M1" and "A1 is implemented by M2". Because A1 is a subactivity of A, this does not match the relation between M1 and M2.





Erroneous Elements:

Activities and data-stores

Index

Activity chart relation checks C7401 387 C7403 388 C7405 388 C7407 389 C7409 389 C7411 389 C7501 390 Activity charts 163 checks 163 hierarchy 4 no activities 264 relation checks 379, 387 router on 279 Analyzing results 6	C1051 39 C1053 40 C1055 40 C1057 41 C1059 41 C1061 42 C1062 42 C1063 43 C1065 43 C1067 44 C1071 44 C1075 45 C1077 45 C1079 46 C1081 46 C1083 47 C1085 47 C1087 48
C1001 23 C1003 23 C1005 24 C1007 24 C1009 25 C1010 25 C1011 26 C1013 26 C1015 27 C1017 27 C1019 28 C1021 28 C1021 28 C1023 29 C1025 29 C1027 30 C1029 30 C1033 31 C1033 31 C1033 32 C1037 33 C1039 34 C1041 35 C1041 36 C1042 36 C1044 36 C1045 36 C1047 37 C1049 38	C1089 48 C1093 49 C1095 50 C1097 51 C1099 51 C1101 52 C1103 52 C1105 53 C1107 53 C1107 53 C1109 54 C1111 54 C1113 55 C1115 55 C1117 56 C1119 56 C1112 57 C1125 58 C1127 59 C1133 60 C1135 61 C1137 63 C14002 290 C14006 291 C14007 291 C16000 96 C16003 97 C16007 97 C16008 98

C17001 99	C18017 126
C17001 99 C17003 99	
	C18019 127
C17004 100	C18021 127
C17005 100	C18023 128
C17007 101	C18025 129
C17009 101	C18027 129
C17011 102	C18029 130
C17013 102	C18031 130
C17015 103	C18033 131
C17017 103	C18043 132
C17019 104	C18045 132
C17015 104 C17025 104	C18047 133
C17045 104	C18049 134
C17051 105	C18051 135
C17053 105	C18053 136
C17055 106	C18057 136
C17057 106	C18061 137
C17058 107	C18062 137
C17059 107	C18063 138
C17060 108	C18065 138
C17061 108	C18067 139
C17063 108	C18075 139
C17065 108 C17065 109	C18073 137
	C18077 140 C18079 140
C17071 109	
C17075 110	C18081 141
C17077 110	C18085 141
C17079 111	C18086 141
C17081 111	C18087 142
C17083 112	C18089 142
C17085 112	C18091 143
C17086 113	C18093 143
C17087 113	C18095 144
C17089 114	C18097 145
C17091 114	C18099 145
C17093 115	C18101 146
C17095 115	C18103 146
C17097 116	C18105 147
C17099 116	C18107 147
C17101 117	C18109 148
C17103 117	C18111 148
C17105 118	C18113 149
C17107 118	C18115 149
C17108 119	C18117 150
C17109 119	C18119 151
C17111 120	C18121 152
C18000 120	C18123 152
C18001 121	C18125 153
C18002 121	C18127 155
C18002 121 C18003 122	C19000 155
C18004 122	C19001 156
C18005 123	C19002 156
C18007 123	C19003 157
C18009 124	C19004 157
C18010 124	C19005 158
C18011 125	C19006 158
C18013 125	C19007 159
C18015 126	C19008 159

C19009 159	C2099	87
C19009 139 C19010 160	C2101	
C20003 160	C2101	
C20003 100 C20004 161	C2105	
C20004 101 C2001 64	C2105	
	C2100	
C2003 64		
C2004 64	C2111	
C2005 65	C2113	
C2007 65	C3001	
C2009 66	C3003	164
C2011 66	C3005	164
C2013 67	C3007	
C2015 67	C3009	
C2017 57	C3010	166
C2021 68	C3011	167
C2023 68	C3013	168
C2025 69	C3015	169
C2027 70	C3017	
C2028 60	C3019	
C2029 70	C3021	170
C2031 70	C3023	171
C2031 70 C2033 71	C3025	
C2035 71		173
C2037 72	C3029	
C2039 72	C3031	175
C2041 73		176
C2043 73	C3035	177
C2045 74	C3037	178
C2047 74	C3039	
C2049 75	C3041	180
C2051 75	C3043	181
C2053 75	C3045	181
C2055 76	C3047	183
C2057 76	C3049	184
C2058 77	C3051	184
C2059 77		185
C2060 77	C3055	187
C2061 78	C3059	
C2063 78	C3061	189
C2065 79	C3063	189
C2067 79	C3065	190
C2069 80	C3067	
C2071 80	C3069	
C2073 81	C3070	
C2075 81	C3071	193
C2077 81	C3073	194
C2079 82	C3075	
C2081 82	C3077	
C2083 83	C3079	195
C2085 83	C3081	195
C2086 84	C3083	196
C2087 84	C3085	196
C2089 85	C3087	197
C2091 85	C3089	
C2093 86	C3091	199
C2095 86	C3093	
C2097 87	C3095	
 ** · * ·	22373	_01

C3097	202	C4057	250
C3099		C4058	
C3101		C4059	252
C3105	205	C4061	253
C3107		C4063	254
C3111	208	C4065	255
C3113	208	C4067	256
C3115		C4069	256
C3117	209	C4071	257
C3119	210	C4073	258
C3121	212	C4075	259
C3123	213	C4076	260
C3125	214	C4077	260
C3127	214	C4079	261
C3129	216	C4081	261
C3131	217	C4083	263
C3133		C4085	263
C3135	218	C4087	264
C3137		C4089	264
C3138	221	C4091	264
C3139	222	C4093	265
C3141	223	C4095	265
C3143	224	C4097	266
C3145	226	C4099	267
C4001	227	C4101	268
C4003	227	C4103	269
C4005	227	C4105	269
C4006	228	C4106	270
C4007	228	C4107	270
C4009	229	C4109	271
C4011	230	C4111	271
C4013	231	C4113	272
C4015	231	C4115	272
C4017	232	C4117	273
C4019	233	C4118	273
C4021		C4119	
C4023		C4121	
C4025	236	C4123	
C4027		C4125	
C4029		C4129	
	239	C4131	
C4033		C4132	
C4035		C4133	280
C4037		C4135	
C4039		C4137	
C4041	= :=	C4139	
C4043		C4141	
C4045		C4143	
C4047		C5001	
C4048		C5003	
C4049		C5005	
C4050		C5007	
C4051		C5009	
C4052		C5010	
C4053		C5011	
C4055		C5013	
C4056	249	C5015	297

C5017	298	C6017 329
C5019		C6019 329
C5021		C6021 329
C5023		C6023 330
C5025	300	C6025 330
C5027		C6027 330
C5029		C6029 331
	301	C6031 331
C5033		C6033 331
C5035		C6035 331
C5037		C6037 332
C5039		C6039 333
	303	C6041 333
	303	C6041 333
C5045		C6045 334
C5047		C6047 335
C5049		C6049 335
	305	C6051 336
	306	C6051 336
	306	C6055 330
C5057		C6057 337
C5057		C6057 337
C5059		C6061 338
C5062		C6063 339
C5062		C6065 339
	309	C6067 340
C5067		C6069 340
C5069		C6071 341
C5071		C6073 341
C5075		C6075 342
C5077		C6076 342
C5079		C6077 343
C5081		C6079 344
	314	C6081 344
	315	C6083 345
C5087		C6085 345
C5089		C6087 346
C5091	317	C6089 346
C5093		C6091 347
C5095		C6093 347
C5097		C7001 349
C5099		C7002 349
	320	C7003 350
	320	C7005 350
C5105		C7006 351
C5107		C7007 351
C5111		C7009 351
C5113		C7011 352
C6001		C7013 352
C6003		C7014 353
C6005		C7015 353
C6006		C7017 354
C6007		C7019 354
C6009		C7020 355
C6011		C7021 355
C6013		C7022 356
C6015	528	C7023 356

C7024 357 C7025 357 C7101 358 C7103 358 C7105 359 C7106 359 C7107 360 C7109 360 C7110 361 C7111 362 C7112 362 C7113 362 C7114 363 C7116 363 C7119 364 C7121 364 C7121 365 C7127 366 C7127 366 C7129 367 C7131 367 C7131 367 C7131 368 C7134 368 C7135 369 C7136 369 C7136 369 C7137 370 C7141 371 C7143 371 C7145 373 C7201 379 C7203 379 C7203 379 C7201 380 C7207 380 C7207 380 C7207 380 C7207 380 C7207 380 C7207 380 C7211 381 C7213 381 C7215 382 C7217 382 C7217 382 C7217 382 C7217 383 C7223 384 C7225 384 C7227 385 C7301 385 C7303 386 C7401 387 C7403 388 C7403 388	C7607 19 C7609 19 C7611 20 C7701 21 C7703 21 C7705 21 C7707 22 C7708 22 C7801 375 C7802 375 C7803 376 C7804 376 C7805 376 C7806 377 C7807 377 C9101 49 Charts 1 checking a single 2 checks 17 illegal usage type 18 inconsistent usage 19 missing in workarea 21 Charts relation checks C7601 17 C7603 18 C7605 18 C7607 19 C7609 19 C7611 20 C7701 21 C7705 21 C7707 22 C7709 22 Check model 1 activity chart checks 163 activity chart relation checks 379, 387 chart checks 17 creating profile 2 enabling and disabling checks 10 GDS checks 349 general preferences 13 module chart relation checks 387 results 6 scope 4 sequence diagram checks 375 statechart checks 23 test sets 14 Checks 1
	sequence diagram checks 375
C7405 388	Checks 1
C7407 389	enabling and disabling 10
C7409 389	global definition set 349
C7411 389	sequence diagrams 375
C7501 390	single chart 2
C7601 17	suppressing 9
C7603 18	Configure test settings 14
C7605 18	

D	C17101	
Diagrams 1	C17103	
continuous 276	C17105 C17107	
global settings 12	C17107	
sequence 375	C17108	
Disable checks 10	C17103	
	C17111	
-	C18001	
E	C18001	
Enable checks 10	C18003	
Errors	C18004	
fixing 6	C18005	
unresolved elements setting 13	C18007	
Exclude from scope 4	C18009	
	C18010	124
F	C18011	125
Г	C18013	125
Flow charts checks	C18015	126
C17001 99	C18017	
C17003 99	C18019	
C17004 100	C18021	
C17005 100	C18023	
C17007 101	C18025	
C17009 101	C18027	
C17011 102	C18029	
C17013 102	C18031	
C17015 103	C18033	
C17017 103	C18043	
C17019 104	C18045	
C17025 104	C18047	
C17045 104	C18049	
C17051 105	C18051 C18053	
C17053 105 C17055 106	C18055	
C17055 106 C17057 106	C18061	
C17037 106 C17058 107	C18062	
C17058 107 C17059 107	C18063	
C17060 108	C18065	
C17060 108 C17061 108	C18067	
C17063 108	C18075	
C17065 109	C18077	
C17071 109	C18079	
C17075 110	C18081	
C17077 110	C18085	141
C17079 111	C18087	142
C17081 111	C18089	
C17083 112	C18091	143
C17085 112	C18093	
C17086 113	C18095	
C17087 113	C18097	
C17089 114	C18099	
C17091 114	C18101	
C17093 115	C18103	
C17095 115	C18105	
C17097 116	C18107	
C17099 116	C18109	148

G10111	
	C7116 262
C18111 148	C7116 363
C18113 149	C7119 364
C18115 149	C7121 364
C18117 150	C7123 365
C18119 151	C7125 365
C18121 152	C7127 366
C18123 152	C7129 367
C18125 153	C7131 367
C19000 155	C7133 368
C19001 156	C7134 368
C19002 156	C7135 369
C19003 157	C7136 369
C19004 157	C7137 370
C19005 158	C7141 371
C19006 158	C7143 371
C19007 159	C7145 373
C19008 159	GDS relation checks
C19009 159	C7601 17
C19010 160	C7603 18
C20003 160	C7605 18
C20004 161	C7607 19
	C7609 19
	C7611 20
G	C7701 21
GDS checks 349	C7703 21
7013 352	C7705 21
7015 353	C7707 22
7019 354	C7709 22
	Global
C7001 349	
C7002 349	definition set checks 349
C7003 350	settings 12
C7005 350	
C7006 351	
	1
C7007 351	
C7007 351 C7009 351	Include in Scope 4
C7007 351 C7009 351 C7011 352	
C7007 351 C7009 351 C7011 352	Include in Scope 4
C7007 351 C7009 351 C7011 352 C7014 353	Include in Scope 4 Incompatible operators 291
C7007 351 C7009 351 C7011 352 C7014 353 C7017 354	Include in Scope 4 Incompatible operators 291 Information flows 8
C7007 351 C7009 351 C7011 352 C7014 353 C7017 354 C7020 355	Include in Scope 4 Incompatible operators 291 Information flows 8
C7007 351 C7009 351 C7011 352 C7014 353 C7017 354 C7020 355 C7021 355	Include in Scope 4 Incompatible operators 291 Information flows 8
C7007 351 C7009 351 C7011 352 C7014 353 C7017 354 C7020 355 C7021 355 C7022 356	Include in Scope 4 Incompatible operators 291 Information flows 8
C7007 351 C7009 351 C7011 352 C7014 353 C7017 354 C7020 355 C7021 355	Include in Scope 4 Incompatible operators 291 Information flows 8 M Model profiles 4
C7007 351 C7009 351 C7011 352 C7014 353 C7017 354 C7020 355 C7021 355 C7022 356	Include in Scope 4 Incompatible operators 291 Information flows 8 M Model profiles 4 Module chart checks 387
C7007 351 C7009 351 C7011 352 C7014 353 C7017 354 C7020 355 C7021 355 C7022 356 C7023 356 C7024 357	Include in Scope 4 Incompatible operators 291 Information flows 8 M Model profiles 4 Module chart checks 387 Module chart relation check
C7007 351 C7009 351 C7011 352 C7014 353 C7017 354 C7020 355 C7021 355 C7022 356 C7023 356 C7024 357 C7025 357	Include in Scope 4 Incompatible operators 291 Information flows 8 M Model profiles 4 Module chart checks 387 Module chart relation check C7401 387
C7007 351 C7009 351 C7011 352 C7014 353 C7017 354 C7020 355 C7021 355 C7022 356 C7023 356 C7024 357 C7025 357 C7101 358	Include in Scope 4 Incompatible operators 291 Information flows 8 M Model profiles 4 Module chart checks 387 Module chart relation check C7401 387 C7403 388
C7007 351 C7009 351 C7011 352 C7014 353 C7017 354 C7020 355 C7021 355 C7022 356 C7023 356 C7024 357 C7025 357 C7101 358 C7103 358	Include in Scope 4 Incompatible operators 291 Information flows 8 M Model profiles 4 Module chart checks 387 Module chart relation check C7401 387 C7403 388 C7405 388
C7007 351 C7009 351 C7011 352 C7014 353 C7017 354 C7020 355 C7021 355 C7022 356 C7023 356 C7024 357 C7025 357 C7101 358 C7103 358 C7105 359	Include in Scope 4 Incompatible operators 291 Information flows 8 M Model profiles 4 Module chart checks 387 Module chart relation check C7401 387 C7403 388
C7007 351 C7009 351 C7011 352 C7014 353 C7017 354 C7020 355 C7021 355 C7022 356 C7023 356 C7024 357 C7025 357 C7101 358 C7103 358 C7105 359 C7106 359	Include in Scope 4 Incompatible operators 291 Information flows 8 M Model profiles 4 Module chart checks 387 Module chart relation check C7401 387 C7403 388 C7405 388 C7407 389
C7007 351 C7009 351 C7011 352 C7014 353 C7017 354 C7020 355 C7021 355 C7022 356 C7023 356 C7024 357 C7025 357 C7101 358 C7103 358 C7105 359 C7106 359	Include in Scope 4 Incompatible operators 291 Information flows 8 M Model profiles 4 Module chart checks 387 Module chart relation check C7401 387 C7403 388 C7405 388 C7407 389 C7409 389
C7007 351 C7009 351 C7011 352 C7014 353 C7017 354 C7020 355 C7021 355 C7022 356 C7023 356 C7024 357 C7025 357 C7101 358 C7103 358 C7105 359 C7106 359 C7107 360	Include in Scope 4 Incompatible operators 291 Information flows 8 M Model profiles 4 Module chart checks 387 Module chart relation check C7401 387 C7403 388 C7405 388 C7407 389 C7409 389 C7411 389
C7007 351 C7009 351 C7011 352 C7014 353 C7017 354 C7020 355 C7021 355 C7022 356 C7023 356 C7024 357 C7025 357 C7101 358 C7103 358 C7105 359 C7106 359 C7107 360 C7109 360	Include in Scope 4 Incompatible operators 291 Information flows 8 M Model profiles 4 Module chart checks 387 Module chart relation check C7401 387 C7403 388 C7405 388 C7407 389 C7409 389
C7007 351 C7009 351 C7011 352 C7014 353 C7017 354 C7020 355 C7021 355 C7022 356 C7023 356 C7024 357 C7025 357 C7101 358 C7103 358 C7105 359 C7106 359 C7107 360 C7109 360 C7110 361	Include in Scope 4 Incompatible operators 291 Information flows 8 M Model profiles 4 Module chart checks 387 Module chart relation check C7401 387 C7403 388 C7405 388 C7407 389 C7409 389 C7411 389
C7007 351 C7009 351 C7011 352 C7014 353 C7017 354 C7020 355 C7021 355 C7022 356 C7023 356 C7024 357 C7025 357 C7101 358 C7103 358 C7105 359 C7106 359 C7107 360 C7109 360 C7110 361 C7111 362	Include in Scope 4 Incompatible operators 291 Information flows 8 M Model profiles 4 Module chart checks 387 Module chart relation check C7401 387 C7403 388 C7405 388 C7407 389 C7409 389 C7411 389 C7501 390
C7007 351 C7009 351 C7011 352 C7014 353 C7017 354 C7020 355 C7021 355 C7022 356 C7023 356 C7024 357 C7025 357 C7101 358 C7103 358 C7105 359 C7106 359 C7107 360 C7109 360 C7110 361 C7111 362 C7112 362	Include in Scope 4 Incompatible operators 291 Information flows 8 M Model profiles 4 Module chart checks 387 Module chart relation check C7401 387 C7403 388 C7405 388 C7407 389 C7409 389 C7411 389
C7007 351 C7009 351 C7011 352 C7014 353 C7017 354 C7020 355 C7021 355 C7022 356 C7023 356 C7024 357 C7025 357 C7101 358 C7103 358 C7105 359 C7106 359 C7107 360 C7109 360 C7110 361 C7111 362	Include in Scope 4 Incompatible operators 291 Information flows 8 M Model profiles 4 Module chart checks 387 Module chart relation check C7401 387 C7403 388 C7405 388 C7407 389 C7409 389 C7411 389 C7501 390
C7007 351 C7009 351 C7011 352 C7014 353 C7017 354 C7020 355 C7021 355 C7022 356 C7023 356 C7024 357 C7025 357 C7101 358 C7103 358 C7105 359 C7106 359 C7107 360 C7109 360 C7110 361 C7111 362 C7112 362	Include in Scope 4 Incompatible operators 291 Information flows 8 M Model profiles 4 Module chart checks 387 Module chart relation check C7401 387 C7403 388 C7405 388 C7407 389 C7409 389 C7411 389 C7501 390

P	Subroutines
Panulata Information flows 9	contain references to activities 49
Populate Information flows 8	incomplete type definition 87
Port binding 276 Preferences 13	missing globals 52
	nonunique user-defined type 83
Profiles 4	not implemented in any language 82
creating 2	same name 21
settings 10	used incorrectly 30
using to perform a check 5	using elements not declared as parameters, local vari-
	ables, or globals 49
R	using recursive calls 48
	using redundant local variables 86
Relation	using uninitialized local variables 86
chart checks 17	with illegal combination of type and
GDS checks 17	implementation 53
Results 6	with illegal local variables type 51
Router input 279	with illegal parameter type or return type 50
	with illegal/missing return command 52
S	with local variables/parameters 53
3	wrong usage of parameters or globals 87
Sequence diagram checks	Suppress check 9
Č7801 375	Switch case 91
C7802 375	Ada language 277
C7803 376	
C7804 376	Т
C7805 376	I
C7806 377	Test setting configurations 14
C7807 377	Textual elements 276, 279
Sequence diagrams 375	Types
checks 375	charts 18
life-lines 376	of checks 1
unresolved elements 377	
Settings	11
check model 13	U
global 12	Unresolved elements 13, 29
profiles 10	sequence diagrams 377
Statecharts 23	sequence diagrams 377
procedural 22	
unresolved 379	W
	WorkareaCharts relation checks
	C7703 21