

WebSphere Application Server for z/OS:

Keeping Things Close ... The practicalities of collocating business logic & data on z/OS

_		_			1	
_			-		_	
	D** -		1.00	1.71		
	3		_			
		1				
	-	_				

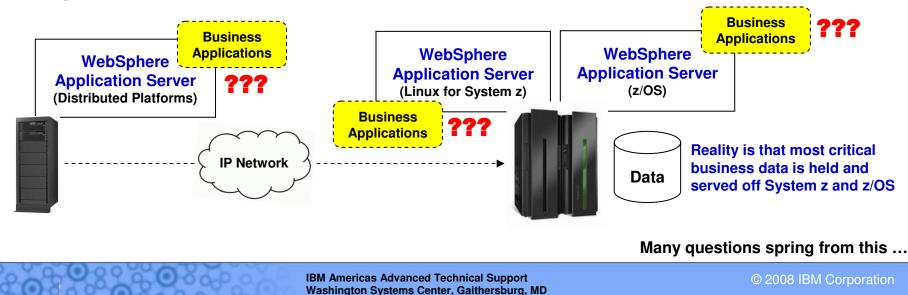
Introduction

In the "old days," things were relatively simple and easy to understand:



This was the world ... there was no issue of where to locate the applications vs. the data ... it *all* was on the mainframe.

But things are different now ... we live in a "distributed" world with servers running on the mainframe and elsewhere.



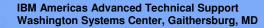


No Shortage of Questions ...

- What does "local" mean in today's world?
- What do I gain? What do I lose?
- What other evaluation criteria should I consider?

That is what this presentation is all about ... to present a framework of evaluation so you can weigh the considerations and make a reasoned decision regarding where to locate the applications relative to the data

Agenda ...



Agenda



Connector Considerations

Exploring the different connector/connectivity options between WebSphere Application Server and data on z/OS

Application Considerations

Application-level efficiencies when application and data are in the same operating system image

Security Considerations

Security efficiencies when application and data are in the same operating system image

zIIP and zAAP Considerations

The role of the specialty engines based on the connectivity configuration

Management Considerations

Some advantages of having the application-data system in the same place







Overview of Connecting Applications To Data From WebSphere

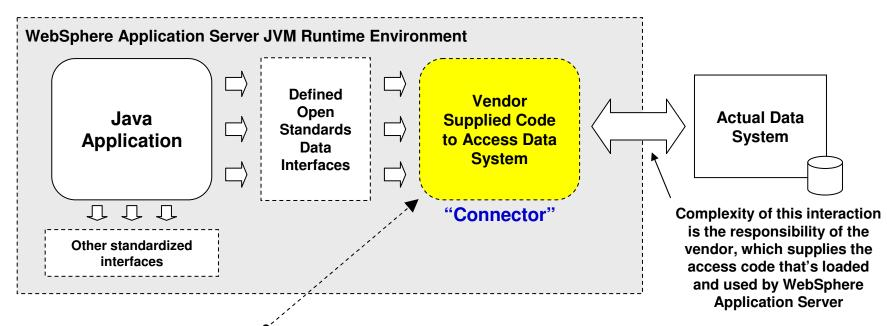


IBM Americas Advanced Technical Support Washington Systems Center, Gaithersburg, MD



Basics of WebSphere's Connector Framework

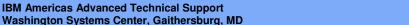
WebSphere Application Server's design allows for different access code to be used when connecting to different backend data resources:



This is installed and configured by the WebSphere Application Server Administrator, based on what backend data systems are being utilized Examples: DB2 and JDBC drivers; or CICS and JCA resource adapter

Let's explore the arrow between the connector and the data system

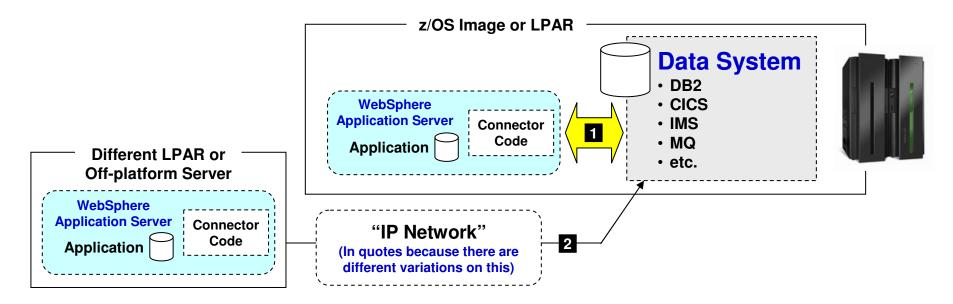
"Local" vs. "Remote" ...



-	-			1.000	
1000				-	
	-	-	200		
			_		

Communications May be "Local" or "Remote"

There are two basic ways in which the vendor connector code can access the backend data system -- cross memory local or "remote" using network



"Local" -- uses native code to directly access the data system cross-memory. This is often referred to as "Type 2" though that phrase is really for JDBC connectors. CICS, IMS and MQ have same thing, but they have different labels.

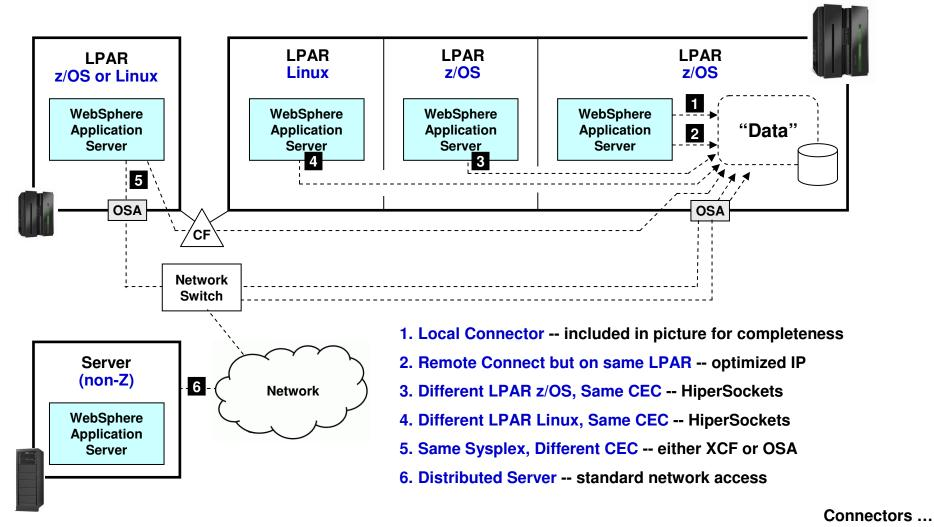
2 "Remote" -- uses Java code to form up TCP/IP requests that flow over the "network" to the data system, where it's picked up and acted upon. Network is in quotes because, as we'll see, there are different variations on this that can make a difference.

Note: it is possible to do "remote" even though you're on the same z/OS instance.

	and the second distance of the second distanc		
-	-	1	
1.000		s lands	and the second se
	Section 2.	1 200	1000
- 2.	and statements	i landan	and some
And St.	27 and inter-	diama dia	a Canada a se
	-	Address of	and the second second

Different Variations on "Network"

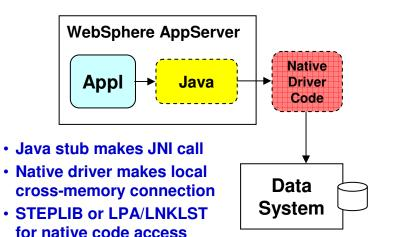
They all make use of IP, but the degrees of optimization and the inherent bandwidth and latency are different:

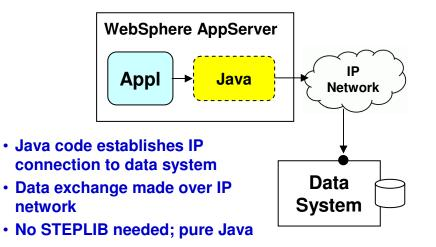


Cross-Memory vs. TCP-based Connectivity

This chart summarizes the terminology used by different data systems for access:

Coding Language	Some Java, Mostly Native Code	Pure Java
Type of Access	Direct cross memory	Network (IP)
JDBC - DB2, other relational	"Туре 2"	"Type 4"
JCA - CICS, IMS, other non-relational	"Local"	"Remote"
JMS - MQ when defined as JMS provider	"Bindings Mode"	"Client Mode"



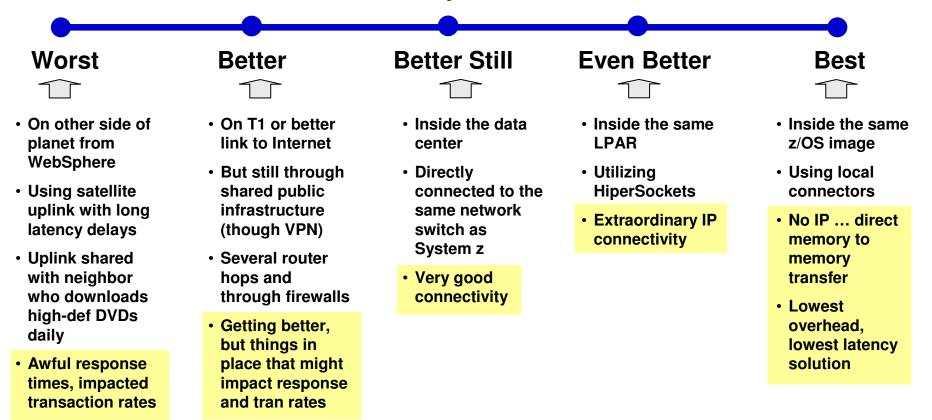


IBM Americas Advanced Technical Support Washington Systems Center, Gaithersburg, MD



The Continuum of Network Access Quality

We've all experienced good network connections and bad network connections. Connections for data access are really no different ...



The point is that remote data connectivity can be impaired by sub-optimum bandwidth, throughput and latency

The impact is dependent on the nature of the application

Update on Type 2 support ...

IBM Americas Advanced Technical Support Washington Systems Center, Gaithersburg, MD



Recent Updates to DB2 Type 2 Connector Support

2008 saw delivery of some updates to the DB2 Type 2 connector support to further enhance the performance:

JCC 3.5.1

- DB2 Version 8 ... APAR PK63584
- DB2 Version 9 ... APAR PK68428

A bunch of fixes as well as the capability to do "Multi-Row Fetch"

Type 4 connectors had the ability for some time to fetch back multiple rows of a result set in one response, but Type 2 did not. Now Type 2 does as well.

JCC 3.5.2

• DB2 Version 8 and 9 ... APAR PK65069

More fixes, as well as "pureQuery" support

pureQuery makes it easier to program and access relational data from an objectoriented environment like Java.

Article on pureQuery:

http://www.ibm.com/developerworks/db2/library/techarticle/dm-0708ahadian/

Summary ...



IBM Americas Advanced Technical Support Washington Systems Center, Gaithersburg, MD

TEH	_			_	-
		100			-
			-	and the R	
	120	100			1

Checkpoint Summary

- Two basic data access methods: local cross memory and network based "remote"
- Local connectors often referred to as "Type 2" and remote connectors often referred to as "Type 4" ... though that language is from the JDBC connector world

(CICS, IMS and MQ use different phrases, but concepts the same)

- Local connectors employ native code; remote are pure Java (Which means with local you have to give WebSphere access to the native libraries -- STEPLIB or LPA/LNKLIST)
- Not all "IP networks" are the same in terms of bandwidth, latency and overall quality of service

(Depending on the application -- the frequency and quantity of data -- that can make a big difference in the perceived performance/quality of the application)

There's more to this story than simple data transfer speed

Application considerations ...



IBM Americas Advanced Technical Support Washington Systems Center, Gaithersburg, MD



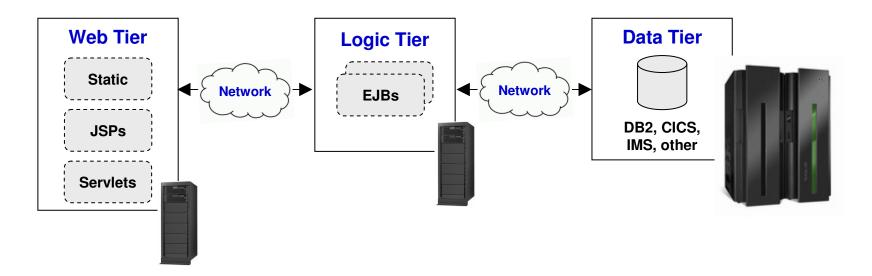


Application Considerations



Setting the Context: The Three-Tier Architecture Model

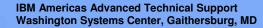
The three-tier architecture model is very common in today's environment:



We've already explored the issue of networks

There's another piece to this that isn't commonly known ... it has to do with serializing and de-serializing objects and queries/result-sets to pass them across the network

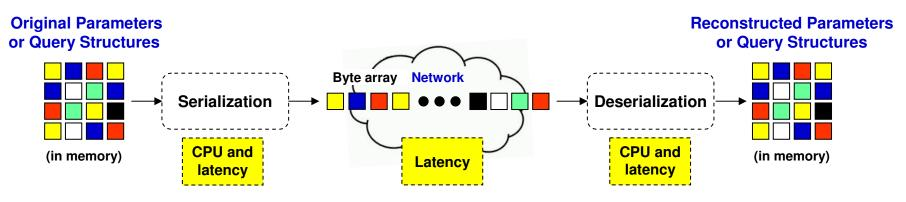
Serialization / de-serialization ...



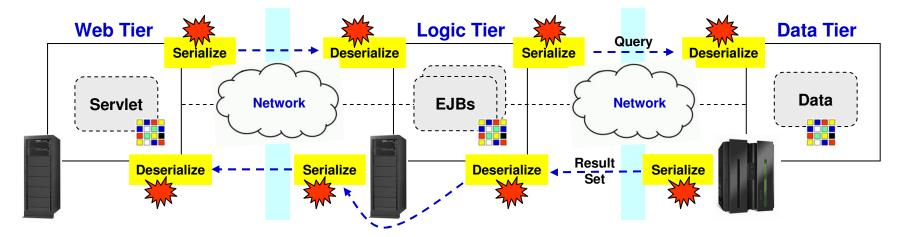
IEM

Overview of Object Serialization / Deserialization

In an object-oriented environment, invoking objects across a network involves "serializing" to send across the wire and deserializing on the other side:



Now consider again the "three-tier" architecture:



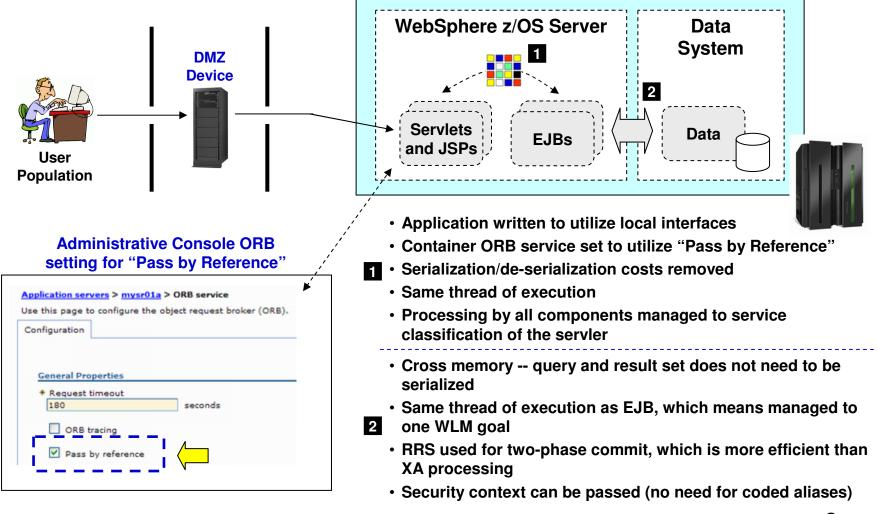
Logical three / physical one ...

IBM Americas Advanced Technical Support Washington Systems Center, Gaithersburg, MD

	-	1	I and	1	٣
·9.	9		Sec. 1	1.00	
	100				
	-	-		7 E	-

Collapsing to a Logical Three-Tier Architecture

It's possible to have a logical three-tier architecture, but have it be implemented as a physical one-tier:



Summary ...





Checkpoint Summary

- Collapsing to a physical one-tier (but logical three) allows for the elimination of object and query serialization/de-serialization costs The impact can be significant (25% or more) depending on the nature of the application.
- Avoids network latency as well

Depending on the nature of the network between hops, and the frequency and size of the objects being passed back and forth, this could add up to worthwhile savings.

One thread of execution -- managed to one WLM goal within a single managed environment

This gets to the question of leveraging the single management point value of z/OS

Security context can be passed

Avoids coding aliases and the exchange of passwords -- both of which are greatly frowned upon by security administrators. More on this in the next section.

Security considerations ...







Security Considerations

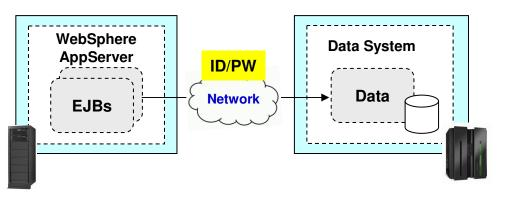


IEM

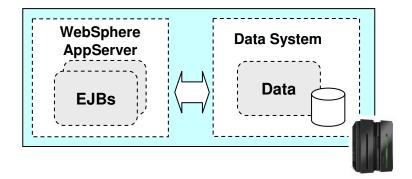
Flowing Identity to the Backend Data System

Backend data system require some knowledge of who is asking for the data. How this identity flows depends on the nature of the data connector:

If Remote ...



If Co-Located ...



- Flow authentication alias (ID/PW pair) to the data system's listening port
- Some security administrators do not like this:
 - Represents yet another place where userids and passwords are maintained
 - One userid per defined alias, which means ID will likely *not* be the requester ID but a common alias. Reduces granularity of audit.
- WebSphere z/OS has more options for passing identity:
 - Client requester, servant region ID, identity associated with a role
 - Data access can be more easily restricted by ID
 - Greater granularity for auditing
- · No password is required; no password is transmitted
- Cross-memory as opposed to cross-network
- All flows inside of a trusted environment, which minimizes the security system checking that's required (no password checks needed)

Summary ...

IBM Americas Advanced Technical Support Washington Systems Center, Gaithersburg, MD





Checkpoint Summary

- Everything is within a single, integrated security domain Better control and security process management
- Allows avoidance of authentication aliases

Which are frowned upon by many security administrators -- they reduce granularity of auditing, and they imply storing userid/password pairs in WebSphere Application Server (encrypted, but it's still "yet another place" where they're maintained)

- Allows for greater granularity of security access and auditing Authentication aliases typically result in some common ID being flowed back to data systems, where co-locating allows for the flow of the requester ID, the servant region ID, or an ID associated with an EJB role
- Reduces or eliminates the flow of passwords on network wires Generally frowned upon, though encryption in some cases makes this palatable.

zllPs and zAAPs ...







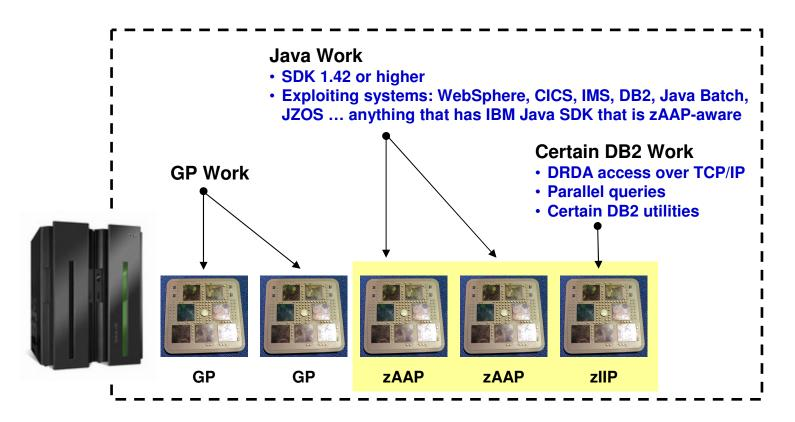
zIIP and zAAP Considerations



_	_		1 Francisco
_	Contract parts	-	and in case of the local division of the loc
		3 L.	on Wannahard
	and the second s	P 1 200	and a strength of the
	and the second se	1.000	States of Lots of Lots
1.00	10000	1.000	Name of Street, or other
		A Country	1 No. 4 Common

Refresher: zAAPs and zIIPs

These "speciality engines" offload certain types of work from the general processors:



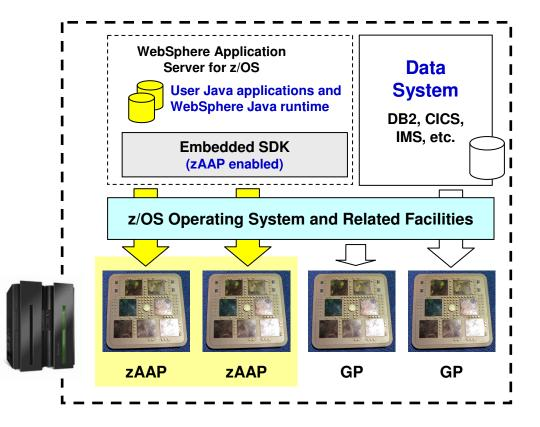
Advantages: frees GP capacity for critical work; offloads eligible work to value-priced speciality engines; provides processor capacity "hidden" from other sofware license charges

zAAPs ...



Offloading Java Work to zAAPs

The cost of bringing Java workload to z/OS can be reduced by offloading that Java work to zAAP processors.



Benefits

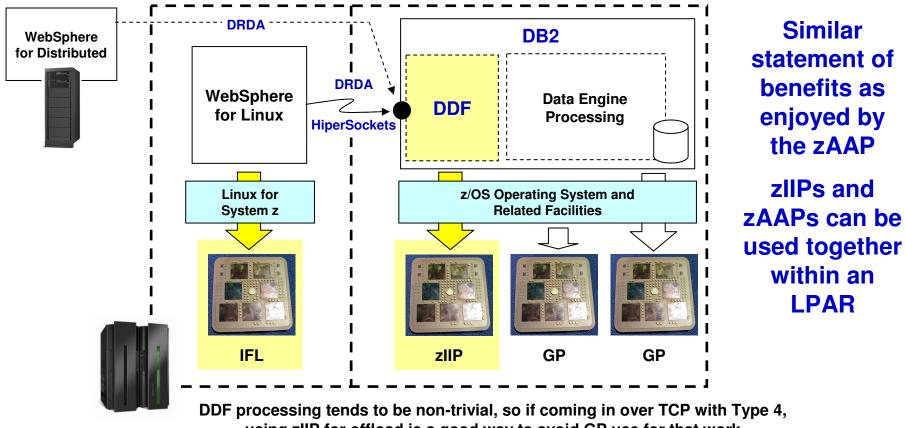
- License manager "sees" the GPs but not the zAAPs. Key software costs do not increase despite processing offloaded to zAAP
- Potentially avoid acquiring additional GPs to handle additional workload. Reduces acquisition costs and software costs
- Expansion of overall capacity at a lower cost/cycle since zAAPs are a lower cost of acquisition

zAAP engines have proven to be very popular and very successful with those customers who have acquired and made use of them

	1	
	Control I	Concernsion of the local division of the loc
8.	and the second second	the second second

Offloading DDF Processing to zIIP

If you have remote connection to DB2, that implies cycles spent by DDF to handle the requests. Those can be offloaded to zIIP processors.



using zIIP for offload is a good way to avoid GP use for that work

IBM Americas Advanced Technical Support Washington Systems Center, Gaithersburg, MD Summary ...



Checkpoint Summary

- zAAP speciality engines help with Java workload on z/OS Which can make justifying bringing WebSphere to z/OS easier.
- zIIP speciality engines help with certain kinds of DB2 workload Which can help when DDF processing takes place for inbound queries from remote WebSphere servers
- Reduced use of General Processors for those workloads means potential for fewer GPs

Potential for lower software costs; potential to avoid capital investment in additional GPs to handle growth in processor demands

Management considerations ...







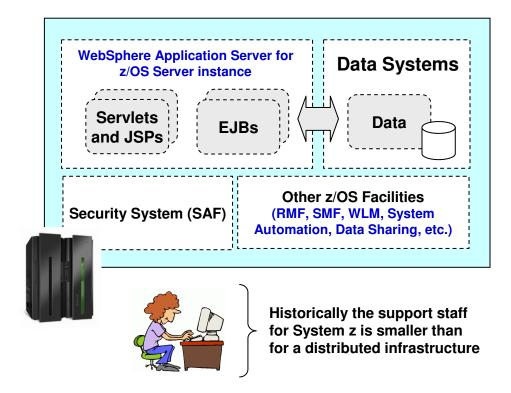
Management Considerations





Tighter Management Control; Do More With Less

One of the benefits of an integrated environment is that management of the environment is more controlled and less widely dispersed:



- Better capacity planning
- Better accountability and chargeback
- WLM helps meet SLAs
- Tighter control of security infrastructure
- Less downtime due to network
 component outages
- Less controversy over who is responsible for problem determination

These are often viewed as "soft" values because they're not *directly* expressed in performance numbers ... but the value *is* there, and it adds up.

Overall summary ...





Overall Summary



IBM Americas Advanced Technical Support Washington Systems Center, Gaithersburg, MD

	-				
_				1	-
	-	A	And in case of the local division of the loc	of the local division of the local divisiono	
	1.00	-	and the second		
	No.	Concerna III	Long Sec.	100 C	
1	94 <u></u>	1 mar 1	<u> </u>		L .
_	-	_			~

A Layered Picture

The co-location story is not simply one of network access speeds, or reduced cycle times. It's a cummulative picture of value adding up to a whole:

Cross memory speed Avoidance of serialization/deserialization Management under single WLM goal **Propagation of security context** Cost model enhanced with zAAP/zIIP Consolidated/integrated management

Total System View