





DBRC Enhancements

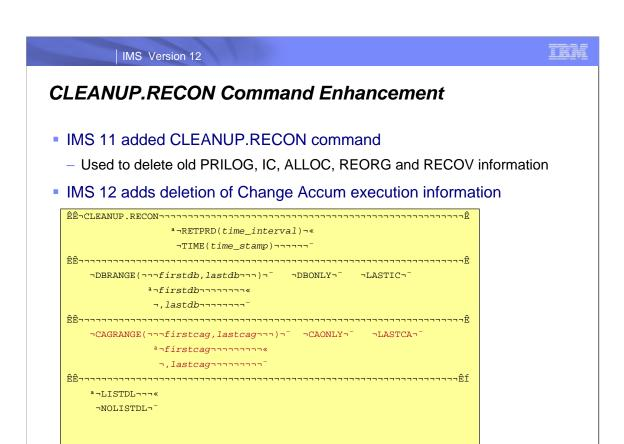
- CLEANUP.RECON command includes CA records
- VOLLIST, FILESEQ, and UNIT optional with CATDS
- DELETE.LOG without a LOGALL record
- Enhanced Serviceability for BPE-based DBRC Regions
- GENJCL enhancements
- LIST command enhancements
- User information in IC, RECOV, REORG and CA records
- CA retention period added to CA Group record
- LIST.HISTORY enhancements
- LIST.RECON enhanced to show the number of registered databases





DBRC Enhancements

- CLEANUP.RECON command includes CA records
- VOLLIST, FILESEQ, and UNIT optional with CATDS
- DELETE.LOG without a LOGALL record
- Enhanced Serviceability for BPE-based DBRC Regions
- GENJCL enhancements
- LIST command enhancements
- User information in IC, RECOV, REORG and CA records
- CA retention period added to CA Group record
- LIST.HISTORY enhancements
- LIST.RECON enhanced to show the number of registered databases
- DBRC Request User Exit (IMS 11 SPE)



IMS 12 enhances the CLEANUP.RECON command which was introduced in IMS 11. In IMS 11 the command was used to delete PRILOG, IC, ALLOC, REORG and RECOV records from the RECONs. The user specified either a time interval or a timestamp. Records older than the specification were deleted from the RECONs with one exception. The last IC record for a database data set was not deleted unless the LASTIC parameter was specified. The DBONLY parameter could be used to limit the records which were deleted to IC, ALLOC, REORG and RECOV records. That is, DBONLY would not result in the deletion of PRILOG records.

IMS 12 adds CA execution records to those that are deleted.

CLEANUP.RECON Command Enhancement

CLEANUP.RECON command for CA execution records

- CAGRANGE limits the command to acting on a range of CA Groups
- CAONLY limits the command to deletion of CA execution records
 - Default includes deletion of CA execution records unless DBONLY or DBRANGE is specified
- LASTCA allows the deletion of the last CA execution record for a CA Group
 - Without LASTCA, the last execution record will not be deleted
- Benefit
 - Additional information is cleaned from the RECONs.

739

By default, IMS 12 will delete CA execution records when processing the CLEANUP.RECON command. If the user specifies CAGRANGE, only the CA execution records in the specified range are deleted.

If CAONLY is specified, only CA execution records are deleted. PRILOG, IC, ALLOC, REORG and RECOV records are not deleted.

LASTCA is analogous to LISTIC. It allows the deletion of the last CA execution record for a CA Group. If LASTCA is not specified, the latest CA execution record for a CA Group will not be deleted even when it is older than the specified time.

The expansion of the CLEANUP.RECON command to include CA execution records provides for more complete cleanup of the RECONs.

VOLLIST, FILESEQ and UNIT Optional with CATDS

- When CATDS is specified, IMS 12 does not require VOLLIST, FILESEQ and UNIT
 - CATDS indicates that CA, IC and LOG data sets are cataloged
 - INIT.RECON CATDS or CHANGE.RECON CATDS
 - NOCATDS is default for INIT.RECON
- Commands affected:
 - INIT.CA, NOTIFY.IC and NOTIFY.CA
 - INIT.IC
 - This command is now more restrictive
 - IMS 11 allows INIT.IC without VOLLIST when NOCATDS is in effect
 - Even though this is an error
 - IMS 12 requires VOLLIST when NOCATDS is in effect
- Benefit
 - Simplified command; Unnecessary information is not required

740

IMS 12 eliminates the requirement to specify VOLLIST, FILESEQ and UNIT to DBRC when CATDS is specified. CATDS indicates that Change Accum data sets, Image Copies and logs are cataloged. The volume, file and unit information are not needed.

INIT.IC is now more restrictive. Before IMS 12 one could issue the INIT.IC command without VOLLIST when NOCATDS was in effect. This was an error. Without CATDS, VOLLIST would be needed. IMS 12 eliminates this problem. IMS 12 requires VOLLIST on the INIT.IC command when NOCATDS is in effect. FILESEQ and UNIT are not required since they have default values.

IMS 12 no longer issues message DSP0201I.

IMS 12 issues DSP0140I when VOLLIST is not specified when NOCATDS is in effect. DSP0140I REQUIRED parameter PARAMETER NOT SPECIFIED

IMS 12 issues DSP0105I if FILIESEQ or UNIT is specified without VOLLIST DSP0105I parm1 PARAMETER SPECIFIED WITHOUT CORRESPONDING parm2 PARAMETER This message exists in previous IMS versions.



DELETE.LOG Without a LOGALL Record

- A PRILOG record should always have a corresponding LOGALL record
 - In some rare error cases the LOGALL did not exist
- IMS 12 allows the DELETE.LOG INACTIVE|TOTIME command to be processed when the LOGALL record does not exist
 - RC=4 warning return code is produced
 - Previous versions failed the command with RC=12
- PRILOG compression will still fail without a LOGALL record
- Benefit
 - Users may more easily recover from this error situation

741

A PRILOG record should always have a corresponding LOGALL record. In the past, some users have encountered an error situation where the LOGALL record did not exist. When they tried to delete the PRILOG record, the command failed due to the lack of the LOGALL record. IMS 12 allows the DELETE.LOG command to succeed. It returns a RC=4 to indicate that the error situation had existed.

An example of the command and its response follows:

```
IMS VERSION 12 RELEASE 1 DATA BASE RECOVERY CONTROL

DELETE.LOG TOTIME('09.338 17:48:12.272977')

DSP0115I LOGALL RECORD NOT FOUND IN RECON

DSP0115I RECORD TIME=09.338 16:13:46.267604

DSP1216I THE PRILOG FAMILY WITH TIME=09.338 16:13:46.267604 AND SSID=IMS1 WAS DELETED DSP0126I NUMBER OF INACTIVE PRILOG RECORDS DELETED WAS 00001

DSP0203I COMMAND COMPLETED WITH CONDITION CODE 04

DSP0220I COMMAND COMPLETION TIME 09.338 23:15:45.266240
```

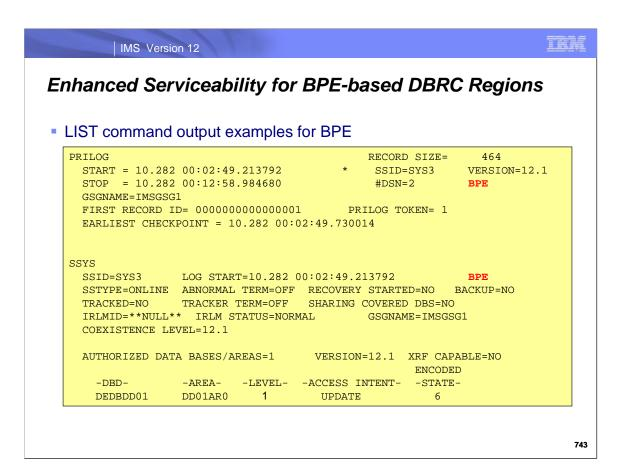
The PRILOG record can be deleted without a LOGALL record; however, PRILOG compression cannot be done without a LOGALL record.

Enhanced Serviceability for BPE-based DBRC Regions

- IMS 11 introduced the BPE-base DBRC online region
 - Optional
- IMS 12 adds serviceability enhancements
 - 'BPE' is added to the output of LIST commands for BPE-base regions
 - PRILOG, PRISLDS, SECLOG, SECSLDS and SUBSYS records
 - BPE flag added to the DBRC API log and subsystem output blocks
 - DSPAPQLG
 - DSPAPQSS
 - Abend U2490 (internal DBRC error) enhanced with reason code
 - Quicker problem diagnosis
- Benefits
 - Enhanced serviceability and usability

742

IMS 11 added the optional BPE-based DBRC region for online systems. IMS 12 enhances the support for these regions. First, it adds 'BPE' to the output of LIST commands for PRILOG, PRISLDS, SECLOG and SECSLDS records and subsystem records which are associated with systems using BPE-based DBRC regions. Second, it enhances the DBRC API support to include flags in the log and subsystem output blocks used by the API. The flags indicate that the subsystem has a BPE-based DBRC region. Finally, it has enhanced the U2490 abend to include a reason code indicating the particular reason for the abend. The U2490 abend is an internal DBRC error.



This shows examples of the output of a LIST command for PRILOG and SUBSYS records where the IMS system is using a BPE-based DBRC region. 'BPE' appears in the list for these records.

GENJCL Enhancements

- IMS 12 increases the number of user keys in skeletal JCL from 32 to 64
- %DBTYPE keyword may be used when selecting DBDS allocation (ALLOC) records
 - %DBTYPE will be set to FP, DLI or PDATA
 - This is similar to %SELECT DBDS in previous IMS versions
- Example

%SELECT ALLOC(PRILOG,LAST)
%DBNAME %DBTYPE

– Could produce:

ABC00D01 DLI
ABC00D02 DLI
ABC00H01 PDATA

- Benefits
 - Greater flexibility with user written skeletal JCL

744

IMS 12 introduces two enhancements for users of GENJCL who write their own skeletal JCL.

First, the number of user keys that may be specified has been increased from 32 to 64.

Second, the %DBTYPE keyword may be used when selecting DBDS allocation (ALLOC) records. %DBTYPE is replaced by the type of database, either FP for Fast Path, DLI for full function non-HALDB, or PDATA for HALDB data data sets. The example shows a possible use of %DBTYPE. The %SELECT statement selects the last PRILOG record in the RECONs. It is followed by a statement that writes the database name (%DBNAME) and database type (%DBTYPE) for each of the DBDS allocation records associated with this log record. The output shows three databases. The first two are full function non-HALDB database data sets. The last is a HALDB data data set.

These enhancements give writers of skeletal JCL more flexibility in the JCL or other data they create.



List Command Enhancements

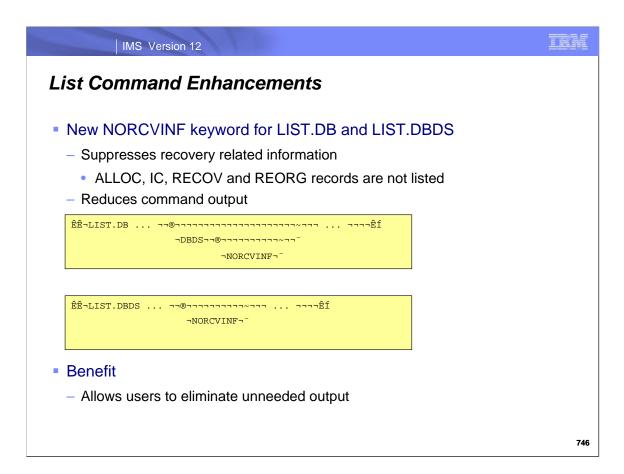
- /RMLIST command output > 32K
 - Only for commands entered through OM API
 - Online DBRC only
 - Output size is restricted by the DBRC private storage available for buffering the output message or OM limitations
 - Warning: There may be a performance impact from reading and reserving the RECONs for an extended amount of information

Benefit

Increased data available to OM API users, e.g. TSO SPOC

745

The /RMLIST command is used for DBRC LIST commands entered through an online IMS system. The output of these commands has been restricted to 32K. IMS 12 enhances the /RMLIST command to allow output greater than 32K when the command is entered through the OM API. This means that the response size is only limited by either the DBRC region private storage or any OM limitation. Users should be aware that /RMLIST commands with extremely large output could have an effect on the performance of other users of the RECONs. This is true since the RECONs are reserved or RECON records are locked by the /RMLIST command unless Parallel RECON Access (PRA) is used with the LIST.xxx CONCURR option.



IMS 12 has added a new keyword for use with LIST.DB and LIST.DBDS commands. It is NORCVINF. It suppresses listing the information from ALLOC, IC, REORG and RECOV records. This is useful when users don't need this recovery related information. The reduction in the size of the listing may be substantial.

User Information in IC, RECOV, REORG and CA Records

- IMS 12 adds capability to put user data in IC, RECOV, REORG and CA records
 - User data is listed when the RECON record is listed
 - User data is available via the DBRC API
- User data added by CHANGE and NOTIFY commands
 - CHANGE.IC and CHANGE.CA
 - NOTIFY.IC, NOTIFY.CA, NOTIFY.RECOV and NOTIFY.REORG
 - UDATA('string')
 - String may be up to 80 characters
 - User data for UICs was available in previous IMS versions
- Benefits
 - User may keep additional information in these RECON records

747

The user data must be specified in character format with single quotes within parentheses, such as UDATA('DONE BY BILL AS PART OF UNIT TESTING').

The new DBRC API fields are DSPAPQIC for IC, DSPAPQRV for RECOV, DSPAPQRR for REORG and DSPAPQCA for CA.

The IC, REORG, RECOV and CA records are 80 bytes longer if user data is specified. Their size does not increase when user data is not specified. There is no change in the size of records for user image copies since user data was supported for user image copies in previous IMS versions.

Since there are no CHANGE.RECOV or CHANGE.REORG commands, the only way to add or change the user data is to delete these records and reinsert them. For example, one could issue a DELETE.REORG command followed by a NOTIFY.REORG with UDATA('...') specified.

An example of the output for the listing of a RECOV record with user data is:

```
RECOV
```

```
RUN = 09.082 00:00:26.351867 * RUN USID = 000000001
USERDATA= DONE BY BILL AS PART OF UNIT TESTING
```

CA Retention Period Added to CA Group Record

- IMS 12 adds a retention period to the CA Group record
 - Added with RECOVPD() keyword on INIT.CAGRP or CHANGE.CAGRP
 - Use to control DBRC's keeping of CA execution records
 - When GRPMAX is exceeded, CA execution record is kept if RECOVPD value is not exceeded
 - RECOVPD() is specified as 0 to 999 days
 - Default is 0 there is no retention period
 - Similar to RECOVPD for ICs

Benefit

 Allows users to keep record of CA executions even when GRPMAX is exceeded

748

IMS 12 adds a retention period for CA execution records. This is similar to the RECOVPD specification for Image Copies. When RECOVPD is specified for a CA group, execution records for the group will only be deleted when both the GRPMAX value has been exceeded and the RECOVPD value has been exceeded. The GRPMAX value tells DBRC how many CA execution records to keep for the CA group. The RECOVPD value tells DBRC to keep more than the GRPMAX number of execution records when the oldest records are not older than the number of days specified in the RECOVPD value. That is, DBRC will retain any CA execution record that is not older than the value specified in RECOVPD.

RECOVPD is specified in days. It must be a value from 0 to 999. The default is 0. 0 indicates that there is no retention period and CA execution records will be deleted by using the GRPMAX value. This is how DBRC worked with versions previous to IMS 12.

The CA retention period allows users to keep DBRC records of CA executions even when the GRPMAX value is exceeded.

The RECOVPD value is shown in the CAGRP record listing as this example shows.

```
GRPNAME=CAGRP1 GRPMAX=3 CA AVAIL=0 CA USED=1

NOREUSE CAJCL=CAJCL

DEFLTJCL=**NULL**

#MEMBERS=2 -DBD- -DDN-

DEDBJN21 DB21AR1

DEDBJN21 DB21AR2
```

LIST.HISTORY Enhancements

- LIST.HISTORY output has been enhanced
 - Full precision timestamps are included
 - Column positions have moved to accommodate the extra 5 characters
 - Page number references have been removed
 - Additional HALDB information
 - Active DBDSs
 - DDNames of inactive DBDSs
 - Current reorganization number for partition
 - Last digit of the reorg# for online reorgs and timestamp recoveries
 - Deallocation record indicates if deallocation was due to database quiesce
 - · 'DQ' instead of "D" indicates database quiesce
- Benefits
 - More complete information for database data sets

749

The output of the LIST.HISTORY command for database data sets has been enhanced.

First, full precision timestamps are listed. These include times to the microsecond. Previously, times were only listed to the tenth of a second. This required the moving of column positions and the deletion of page references which used to appear at the right end of lines.

If you have programs which read the output of LIST.HISTORY they may need to be modified for these changes.

These enhancements provide more complete information about database data sets.

An example of LIST.HISTORY output appears on the next page.

Second, additional HALDB information is listed. In the heading there is information about the currently active data set and the DDNAME of the inactive partner data set. The current reorganization number for the partition is listed. In the timeline, the last digit of the reorganization number is listed for online reorganizations and timestamp recoveries.

Third, when a data set is deallocated by database quiesce, this is indicated in the timeline by 'DQ.' Other deallocations list only 'D."

IMS Version 12	111			IRI
09.125 15:52:17.512345		LIST	ING OF RECON PAG	E 0086
REC ACTIVE DBDS	USID=000000 CEIVE=000000 G=M-V	003	AUTHORIZED=00000003 HARD=00000003 OTHER DDN=POHIDKDA REORG#=	
	IC REORG RECOV	 t CA 1	-+ S Subsystem D Logs and Allocs	
09.105 13:04:54.612745 09.105 13:07:22.371362 09.105 13:07:22.587345 09.105 13:07:45.212300 09.105 13:09:08.216336 09.105 13:09:09.112382 09.105 13:09:20.441345 09.105 13:09:33.000775	GLy4 s		IMS1 s A s s s	
In the timeline, only the REORG: G = REC s = Stor y/n = Or to The last Logs: SSID = C	DRG, GL = ON time if on aline reorg o recovery digit of the	it of NLINE line n may k the re	USID is shown. REORG eorg e used as input org# is shown if the reorg# is r g Close,	
Logs: SSID = 0 v = Vol	pen time, (close, s =	C = Lo DS cl	g Close,	

This is an example of a LIST.HISTORY output for a HALDB database data set. The data set is DD POHIDKDM. The M-V data sets are active for this partition. The partner data set for POHIDKDM is POHIDKDA. The reorganization number for the partition is 4.

In this example, subsystem IMS1 opened its log at 09.105 13:04:54.612745. The next line shows that the log was switched. At time 09.105 13:07:22.587345 GLy4 indicates that the database data set was reorganized (G), the reorganization was online (L), the log records may be used for recovery (y) and the reorganization number for the partition is 4. An ALLOC record was created at this time. The next two lines show that the log was switched. Online reorg ended at time 09.105 13:09:09.112382.

LIST.RECON Enhancement

- LIST.RECON output includes the number of registered databases
 - DBRC has a limit of 32,767 registered databases
 - When RECONs are upgraded to IMS 12, DBRC always maintains a DMB table record to keep track of which DMB numbers are in use
 - Number also available through the DBRC API RECON Status block (DSPAPQRC)

```
RECON
RECOVERY CONTROL DATA SET, IMS V12R1
DMB#=30756 INIT TOKEN=10057F1940162F
NOFORCER LOG DSN CHECK=CHECK44 STARTNEW=NO

.
.
.
.
NUMBER OF DATABASES REGISTERED: 12889
```

- Benefit
 - Users will know if they are near the limit of 32,767 registered databases

751

IMS 12 keeps track of the number of registered databases in the RECONs. This information is available in the output of a LIST.RECON command. It is also available through the DBRC API since it is kept in the RECON Status block.

After the RECONs are upgraded to IMS 12, DBRC always maintains a DMB table record. This means that IMS 11 and IMS 10 systems will update the table if the RECONs have been upgraded to IMS 12. DBRC keeps track of the DMB numbers which are currently being used. Before IMS 12 the DMB table record was only created when the high used DMB number reached 32767 and previously used DMB numbers were reused. This means that the DMB table record will probably be new for most RECONs.

The example shown here shows that 12889 databases are registered. The next DMB number is 30756. This indicates that many databases that were previously registered have been deleted from the RECONs. Before IMS 12 users would not know if a high value for the DMB# would also mean that there were many databases currently registered. IMS 12 solves this problem by directly tracking and reporting this number.



APAR: PK93338

- IMS 11 SPE adds exit to BPE-based DBRC region
 - Exit invoked by requests to DBRC
 - Driven before request is given to DBRC
 - Driven after request is processed by DBRC
 - Exit is required for IMS tool
 - Tool uses alias for DSPCRTR0 for non-BPE DBRC
 - DSPCRTR0 is not invoked by BPE-based DBRC
 - Exit is specified with DBRC User Exit List PROCLIB member
 - Example:

EXITDEF(TYPE=REQUEST, EXITS=(ZDBRCRQ0), ABLIM=8, COMP=DBRC)

- Exit is not invoked by batch, IMS utilities, DBRC utilities, or IMS online DBRC regions which do not use BPE
- Benefit
 - Provides support for IMS tool in BPE-based DBRC environment

752

APAR PK93338 adds a new exit for DBRC regions which execute under BPE. This is the DBRC Request User exit. It is invoked both before a request is given to DBRC and after the request is processed by DBRC. The exit was added to IMS for an IMS tool. For non-BPE DBRC regions the tool uses an alias for DSPCRTR0, but DSPCRTR0 is not invoked in BPE-based DBRC regions. The exit provides a means for the tool to interface with DBRC when it is run in a BPE region. The exit is specified on the EXITDEF statement in the DBRC User Exit List PROCLIB member as shown on this page. The exit is only invoked in BPE-based DBRC regions. It is not invoked in batch, IMS utility, DBRC utility or non-BPE based online DBRC regions.





DBRC Enhancements Summary

- CLEANUP.RECON command includes CA records
- VOLLIST, FILESEQ, and UNIT optional with CATDS
- DELETE.LOG without a LOGALL record
- Enhanced Serviceability for BPE-based DBRC Regions
- GENJCL enhancements
- LIST command enhancements
- User information in IC, RECOV, REORG and CA records
- CA retention period added to CA Group record
- LIST.HISTORY enhancements
- LIST.RECON enhanced to show the number of registered databases





DBRC Enhancement Summary

- CLEANUP.RECON command includes CA records
- VOLLIST, FILESEQ, and UNIT optional with CATDS
- DELETE.LOG without a LOGALL record
- Enhanced Serviceability for BPE-based DBRC Regions
- GENJCL enhancements
- LIST command enhancements
- User information in IC, RECOV, REORG and CA records
- CA retention period added to CA Group record
- LIST.HISTORY enhancements
- LIST.RECON enhanced to show the number of registered databases
- DBRC Request User Exit (IMS 11 SPE)



Supported Migrations and Coexistence

- IMS 10 to IMS 12
 - Apply DBRC coexistence SPE APAR PM05243 to IMS 10
 - PTF UK62970
 - Upgrade RECONs from IMS 10 to IMS 12
- IMS 11 to IMS 12
 - Apply DBRC coexistence SPE APAR PM05244 to IMS 11
 - PTF UK62971
 - Upgrade RECONs from IMS 11 to IMS 12

756

IMS 10 RECONs may be upgraded directly to IMS 12. Similarly, IMS 11 RECONs may be upgraded to IMS 12. There is no support to upgrade RECONs from previous releases directly to IMS 12.

PM05243 is an IMS 10 SPE (Small Programming Enhancement) APAR. It allows IMS 10 to use RECONs which have been upgraded to IMS 12. The PTF associated with this SPE is UK62970.

PM05244 is an IMS 11 SPE APAR. It allows IMS 11 to use RECONs which have been upgraded to IMS 12. The PTF associated with this SPE is UK62971.

These APARs should be applied to IMS 10 or IMS 12 before its RECONs are upgraded to IMS 12.

RECON Listings

- "COEXISTENCE LEVEL" in subsystem record listing
 - Added by IMS 10
 - May be used to determine if subsystems would cause an upgrade failure

```
LOG START=10.267 18:45:47.2
SSTD=TMS1
SSTYPE=ONLINE ABNORMAL TERM=OFF RECOVERY STARTED=NO TRACKED=NO TRACKER TERM=OFF SHARING COVERED DBS=NO
                                                                 BACKUP=N
IRLMID=**NULL** IRLM STATUS=NORMAL
                                                  GSGNAME = * * NULL * *
COEXISTENCE LEVEL=12.1
AUTHORIZED DATA BASES/AREAS=4
                                       (VERSION=10.1) XRF CAPABLE=NO
                                                          ENCODED
                 -AREA- -LEVEL- -ACCESS INTENT- **NULL** 0 UPDATE
                                                           -STATE-
                 **NULL** 0
  PDHDOKA
  PDHDOKB
                                          UPDATE
                                                              6
  PDHDOKC
                 **NULL**
                               0
                                          UPDATE
  PDHDOKD
                 **NULL**
                               0
                                          UPDATE
                                                              6
```

 In this example the subsystem is at 10.1 but has the 12.1 coexistence maintenance applied

757

IMS 10 added the coexistence level to the RECON listing of subsystem records. The VERSION= field indicates the IMS release level of the subsystem. The COEXISTENCE LEVEL= field indicates if the coexistence maintenance for a later release has been applied. In this example, the IMS 12 DBRC coexistence maintenance has been applied to the IMS 10 system used by this subsystem. This listing could have been produced by an IMS 10 or IMS 11 DBRC utility with the IMS 12 coexistence SPE applied or it could have been produced by the IMS 12 DBRC utility.

CHANGE.RECON UPGRADE

- Upgrade reads all database records to ensure that the high-order bit is on in all DMB numbers
 - If high-order bit is not on (should not occur)
 - High order bit is turned on if database is not authorized
 - Message issued:

```
DSP1235W THE INTERNAL REPRESENTATION OF THE DMB NUMBER FOR DATABASE xxxxxxx IS INCORRECT
```

- High order bit is not turned on if database is authorized
 - Message issued:

```
DSP1236E THE INTERNAL REPRESENTATION OF THE DMB NUMBER FOR DATABASE XXXXXXXX COULD NOT BE CORRECTED BECAUSE THE DATABASE IS AUTHORIZED
```

This condition causes upgrade to fail

758

IMS 12 RECON upgrade has a new check. It verifies that the high-order bit is on for all DMB numbers in database records. By convention, this bit should always be on. If it is not on, the upgrade process turns the bit on if the database is not authorized. If it is authorized, the upgrade cannot turn the bit on. When a DMB number is found without the high-order bit on, the upgrade issues either the DSP1235W or DSP1236E message. DSP1235W is issued when the upgrade is able to correct the bit setting. DSP1236E is issued when the upgrade cannot correct the bit setting because the database is authorized. If DSP1236E is issued, the upgrade must be done when the database is not authorized.



CHANGE.RECON UPGRADE CHECKUP

- New CHECKUP keyword added for use with UPGRADE
 - Upgrade is not done
 - Maybe used to check if upgrade would be successful
 - Only reads records which could stop upgrade
 - Messages are issued indicating whether upgrade would be successful
 - DSP1238I RECON UPGRADE CHECKUP IS BEGINNING
 - DSP1239I RECON UPGRADE CHECKUP COMPLETED WITH NO ERRORS FOUND
 - RC=0
 - RC=4
 - When DSP1235W issued (found high-order bit off in the DMB number and the database or area is not authorized)
 - DSP1240E RECON UPGRADE CHECKUP COMPLETED AND FOUND ERROR RC=12
 - DSP1236E issued (found high-order bit off in the DMB number and the database or area is authorized)

759

IMS 12 adds the new CHECKUP keyword for the CHANGE.RECON UPGRADE command. When CHECKUP is included in the command, an upgrade is not done; however, all records which could prevent an upgrade from being successful are read. This includes the database records mentioned on the previous page. The DFS1235W and DFS1236E messages are issued when the high-order bit of database records are not on.

- RECONs are upgraded after IMS 12 is installed
 - Upgrade must use the IMS 12 DBRC utility (DSPURX00)
- Two RECONs and a spare must be available for concurrent upgrade
 - Only one RECON is required if there is no subsystem record
- CHANGE.RECON UPGRADE
 - May be executed while subsystems are running
 - Upgrade fails if there is a subsystem record for an IMS 10 or IMS 11 subsystem without the DBRC coexistence SPE
 - Some utilities do not create subsystem records
 - They are not protected by the check for subsystem records
 - If they are running without the SPE, unpredictable results may occur
 - Examples: Change Accumulation, Log Archive, DSPURX00, HALDB Partition Definition Utility (PDU), some DBRC API applications
 - May be invoked using the DBRC API

760

RECONs are upgraded to IMS 12 by using the DBRC CHANGE.RECON UPGRADE command with the IMS 12 DBRC utility (DSPURX00).

The concurrent upgrade process requires that there are two active RECON data sets with an available spare. On the other hand, if there are no subsystem records, the upgrade may be done with one RECON. The upgrade process upgrades the records in COPY1 and then copies COPY1 to COPY2.

The upgrade may be run while the RECONs are allocated to and being used by IMS 10 or IMS 11. Of course, these systems must be able to use IMS 12 RECONs. The upgrade checks the RECONs to ensure that any subsystems using the RECONs are capable of using IMS 12 RECONs. It does this by examining the SUBSYS records in the RECONs. Some IMS utilities do not create SUBSYS records. Thus, the upgrade cannot determine if they are running. Users must ensure that any IMS utility which is running at the time of the upgrade has the appropriate maintenance (PM05243 or PM05244) which allows it to read IMS 11 RECONs.

IMS 10 added the capability to issue DBRC commands from programs using the DBRC API. This includes the capability to issue the CHANGE.RECON UPGRADE command.

- RECON record sizes are not increased by upgrade from IMS 11 to 12
 - Records will become larger if user data is added to IC, CA, REORG or RECOV records after the upgrade
- DMB Table record is added if it does not exist
- Some RECON records are larger in IMS 12 than IMS 10
 - Examples:
 - RECON header extended by 44 bytes for 'RECON qualifier'
 - Change Accum execution record extended by 16 bytes
 - Database/Area Authorization records extended by 20 bytes
 - Upgrade from IMS 10 may increase the size of the RECONs
- Recommendation for upgrades from IMS 10
 - Ensure that RECONs have room for expanded records
 - May require availability of secondary extents

761

The upgrade of RECONs from IMS 11 to IMS 12 does not increase the size of the records. On the other hand, the size of IC, CA, REORG and RECOV records could be larger if user data is added to them by NOTIFY or CHANGE commands. The upgrade will add a DMB Table record if it does not already exist. It probably does not exist because it was only built in previous releases of IMS when the global DMB number reached 32,767 and reuse of these numbers was begun.

The upgrade of RECONs from IMS 10 to IMS 12 will increase the size of some RECON records. The RECON header is extended by 44 bytes to accommodate the RECON qualifier which was added in IMS 11. The Change Accum execution records are extended by 16 bytes. Authorization records for databases and areas are extended by 20 bytes. This means that an upgrade from IMS 10 to IMS 12 may increase the size of the RECON data sets; however, it is unlikely that this will be a significant increase in the overall size. Nevertheless, you should ensure that the RECONs have room for the expanded records.

- Upgrade processing from IMS 11 to IMS 12
 - Reads SSYS records to check for DBRC SPE
 - Reads all database records
 - Turns on high-order bit if it is not on and database is not authorized
 - · Fails if high-order bit is not on and database is authorized
 - Builds DMB table record
 - Updates RECON header record
 - Sets version indicator and MINVERS value
 - Updates RECON header extension record
 - Sets version indicator
 - After COPY1 is upgraded, it is copied to COPY2

762

The upgrade of the RECONs includes the reading of the subsystem (SSYS) records to ensure that these subsystems are running with the DBRC coexistence SPE. If not, the subsystem could not use the RECONs and the upgrade fails.

The update changes a few records in the RECONs.

All database records are read. A check is made to ensure that the high-order bit of the DMB numbers is on. If it is not on and the database is not authorized, the bit is turned on. If the high-order bit is not on and the database is authorized, the upgrade fails. The count of database records is kept. If the DMB table does not exist, it is built. If it does exist, it is rebuilt. The count of database records is kept.

The version indicator is set to 12 and the MINVERS value is set to '10.1' if it previously was '9.1'. The Cross DBRC Service Level ID (CDSLID) is set to the higher of the value in the RECONs before the upgrade and "1".

The version indicator in the RECON header extension record is set to 12.

The upgrade is done by upgrading the records in COPY1 and then copying it to COPY2.

- Upgrade processing from IMS 10 to IMS 12
 - Reads SSYS records to check for DBRC SPE
 - Reads all database records
 - Turns on high-order bit if it is not on and database is not authorized
 - · Fails if high-order bit is not on and database is authorized
 - Builds DMB table record
 - Updates RECON header record
 - Expands record by 44 bytes for 'RECON qualifier' field used by DBRC Security Override support
 - Sets version indicator and MINVERS value
 - Updates RECON header extension record
 - Sets version indicator
 - Updates Change Accumulation execution records
 - Expands records by 16 bytes
 - Updates Database/Area Authorization records
 - Expands records by 20 bytes to support future enhancements
 - After COPY1 is upgraded, it is copied to COPY2

763

The upgrade of the RECONs includes the reading of the subsystem (SSYS) records to ensure that these subsystems are running with the DBRC coexistence SPE. If not, the subsystem could not use the RECONs and the upgrade fails.

The update changes a few records in the RECONs.

All database records are read. A check is made to ensure that the high-order bit of the DMB numbers is on. If it is not on and the database is not authorized, the bit is turned on. If the high-order bit is not on and the database is authorized, the upgrade fails. The count of database records is kept. If the DMB table does not exist, it is built. If it does exist, it is rebuilt. The count of database records is kept.

The header record is expanded for support of DBRC Security Override for Copies of RECONs. The version indicator is set to 12 and the MINVERS value is set to '10.1' if it previously was '9.1'. The Cross DBRC Service Level ID (CDSLID) is set to the higher of the value in the RECONs before the upgrade and "1".

The version indicator in the RECON header extension record is set to 12.

The Change Accumulation Execution records are expanded for support of user data.

The Database records and Area Authorization records are expanded by 20 bytes to support future enhancements.

The upgrade is done by upgrading the records in COPY1 and then copying it to COPY2.

- Parallel RECON Access processing
 - RECON activity is quiesced
 - RECONs are closed and reopened in LSR mode
 - Records are upgraded
 - COPY1 is copied to COPY2
 - RECONs are reopened in PRA mode
 - Quiesce is ended

764

If Parallel RECON Access is in effect, there cannot be any shunted I/O when the upgrade begins. The process begins with a quiesce close and a check for shunted I/O. The RECONs are closed and reopened in LSR mode. The records are upgraded as they are for non-PRA. This includes upgrading the records in COPY1 and then copying COPY1 to the spare. After the upgrade completes, the RECONs are reopened in PRA mode and the quiesce is ended.

MINVERS

- IMS 12 MINVERS valid values
 - '10.1', '11.1', and '12.1'
- Upgrade of RECONs
 - MINVERS('9.1') changed to MINVERS('10.1')
 - MINVERS('10.1') remains MINVERS('10.1')
 - MINVERS('11.1') remains MINVERS('11.1')
- MINVERS 10.1 or higher forces the use of extended precision timestamps by DBRC
 - DBRC commands use timestamps with microsecond values
- MINVERS 11.1 or higher is required for Database Quiesce
- MINVERS 12.1 is required for XCF use by APPC synchronous conversations and OTMA CM1 (send-then-commit)

765

MINVERS is the parameter on the INIT.RECON and CHANGE.RECON commands which controls the minimum level of IMS which may use the RECONs. The minimum level of IMS which can use IMS 12 RECONs is IMS 10. If the previous MINVERS value was for 9.1', it is changed to '10.1' by the upgrade. Otherwise, upgrades do not change the MINVERS value.

When the RECONs are upgraded to IMS 12 the minimum MINVERS value is 10.1. MINVERS 10.1 or higher causes DBRC to use timestamp with microsecond values. With MINVERS 9.1 or lower, the timestamps were only sensitive to tenths of seconds. Some DBRC commands must specify timestamps. For example, a command used to specify an IC record must specify its timestamp. These commands must specify these timestamps with microsecond accuracy when MINVERS 10.1 or higher is used.

MINVERS 11.1 is required for the use of the Database Quiesce function which was introduced in IMS 11.

MINVERS 12.1 is required for XCF use (instead of RRS) by APPC synchronous conversations and OTMA CM1 (send-then-commit).



Log Archive (DFSUARC0) Region Size

- After RECONs are upgraded to IMS 12, then IMS 11 or IMS 10 Log Archive jobs will use additional memory
 - Both the IMS 12 and either IMS 10 or IMS 11 versions of RECON records are kept in memory
 - DBRC converts the records to IMS 10 or IMS 11 for processing by IMS 10 or IMS 11
- Recommendation
 - Use REGION=0M for IMS 10 and IMS 11 archive jobs

766

When the RECONs are at a higher level than the Log Archive utility, the utility keeps two copies of each RECON record. One is at the higher level. It is read from the RECONs or written to the RECONs. The other copy is at the lower level. It is processed by the utility. Records are converted from one level to the other when necessary. The second copy of each RECON record uses extra memory. This increases the memory requirement for the utility when it uses RECONs at a higher level.

DBRC Migration Steps

- 1. Install IMS 10 or IMS 11 DBRC Migration/Coexistence SPEs
- 2. Install IMS 12 DBRC Type 4 SVC
 - The IMS 12 Type 4 SVC may be used with IMS 10 or IMS 11
- 3. Upgrade RECONs using the IMS 12 SDFSRESL library
- Recommendation: CHANGE.RECON specifying RECON qualifier when migrating from IMS 10 to IMS 12
- Begin using IMS 12
- 6. Discontinue all use of IMS 10 and IMS 11
- 7. CHANGE.RECON MINVERS('12.1')

767

This shows the DBRC steps for migration to IMS 12.

The first set of steps allows you to begin using IMS 12. The migration/coexistence SPE must be installed on the old release before you upgrade the RECONs to IMS 12. The IMS 12 DBRC Type 4 SVC must be installed before you may use IMS 12. The upgrade of the RECONs to IMS 12 requires that you use the SDFSRESL library created by the installation of IMS 12. The upgrade using this library will be to the IMS 12 format. Once the RECONs have been upgraded, you may begin using IMS 12. You may also continue to use IMS 10 or IMS 11. If you are upgrading from IMS 10, you may want to specify the RECON qualifier by issuing the CHANGE.RECON command after the upgrade completes.

If you are migrating from IMS 10 to IMS 11 you may want to take advantage of the RECON qualifier that was introduced in IMS 11. The RECON qualifier makes it easier to use copies of RECONs when security is being used. Security is only invoked when the RECON qualifier is included in the data set name of COPY1 of the RECONs. It is assumed that you will not want security for a copy.

When you upgrade the RECONs to IMS 12, the MINVERS value will be 10.1 or higher. Full precision timestamps will be used by DBRC. If the MINVERS value was previously, '9.1' this will be a change.

Once you have discontinued all use of IMS 10 and IMS 11, you can change the MINVERS value to '12.1'.



DBRC Migration Considerations

- LIST.HISTORY
 - Output format has changed
 - Programs which process the output may need to be changed
- LIST.RECON
 - Output line added for number of registered databases
- DBRC Command Security
 - Add resources for new keywords on CLEANUP.RECON
 - Add resource for new CHECKUP keyword on CHANGE.RECON UPGRADE

768

The output of the LIST.HISTORY command is formatted differently. If you have programs which process this output, they will probably need to be modified to handle the new format.

The output of the LIST.RECON command has a new line which lists the number of registered databases. If you have programs which process this output, they may need to be modified to handle the new line.

If you use DBRC Command security, you may want to add the new command keywords to your list of resources and authorize the appropriate people to use them.

DBRC Migration Considerations

- CLEANUP.RECON may take longer
 - CA records are processed and cleaned up
- INIT.IC require VOLLIST when NOCATDS is in effect
 - VOLLIST was optional in IMS 10 and IMS 11
- TRACK and DBDS keywords removed from NOTIFY.RECOV
 - Track recovery has not been supported by IMS for many releases
 - TRACK was used to indicate a track recovery
 - DBDS was used to indicate a non-track (i.e. full or timestamp) recovery

769

When CLEANUP.RECON is executed in IMS 12 it may take longer than it would under IMS 11. With IMS 12 it cleans up Change Accumulation execution records. This does not occur with IMS 11.

INIT.IC requires that the VOLLIST keyword be specified when NOCATDS is in effect. Previous IMS versions did not require this on the command, although the VOLLIST parameter was required for the actual use of the data sets.

The TRACK and DBDS keywords have been removed from the NOTIFY.RECOV command. TRACK was used to indicate a track recovery. DBDS was used to indicate any other recovery, that is, full or timestamp. Since track recovery has not been supported by IMS for many releases, there is no use for these keywords. DBDS was the default. In IMS 12 it cannot be specified.