

Slide 2



In this presentation, we will cover the lifecycle of software testing, beginning with the gathering and capturing of requirements in a process we call Business Driven Development, all the way to runtime performance testing. Our objective is to show why testing is becoming even more critical to the success of software projects, and why an integrated set of testing tools tied into tools for team, project, and requirements management can

.





Software is at the core of the transformation in business processes that must be made to compete successfully in the On Demand world.

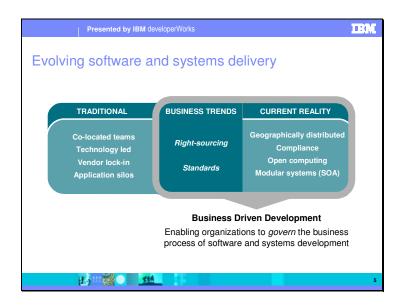
#### Software is now:

In the critical path of almost every product or project The "smarts" and differentiators of most products and systems It's no surprise, therefore, that CIOs, IT directors and managers tell us they are challenged with keeping IT aligned with the On Demand business priorities. They're challenged with improving the effectiveness of their project teams and existing technologies to deliver better business results. And, they are challenged with managing business and technical risk to lower the costs of the software innovation and change necessary for business resilience and growth. [Note to presenter: Data shown under "On Demand Business focus" is extrapolated from a survey IBM conducted in 2004 to find out what was on the minds of CEOs. The study was performed by BCS's Strategy & Change practice and Institute for Business Value, together with The Economist and Nikkei Research. More than 450 CEOs participated.]

The bottom line is that Global business trends are impacting both the type of business initiatives software delivery supports and well as the process of software delivery itself.

### Slide 4





Business of all sizes are enjoying whole new degrees of freedom in the way they perform work. Market forces and technology are leveling the playing field. Basically, any business activity or process that can be digitized can be sourced to the most knowledgeable workers, no matter the partner company they work for or where they are located in the world. This focus on exploiting new opportunities in a world without boundaries is reflected in the software delivery challenges facing IT organizations today.

## **Business Trends:**

First, we see a progression in how and where work is done – a work realignment. This is a change in focus from where work happens to how work can be aligned to:

- meet domestic markets and extend global reach

- and support customers and their experience as cost effectively as possible Second, the evolution of right sourcing. Right sourcing models today have move from the outsourcing of non-critical IT functions to more critical business processes being distributed and performed by wherever most cost effective – sometimes by partners, sometimes by distributed work teams, sometimes by global system integrators – and this requires both great greater flexibility and greater control in the underlying software systems and the workforces that support such systems

## **Current Reality:**

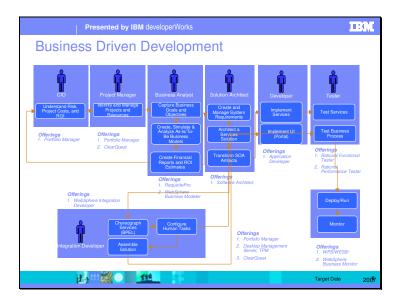
Geographically distributed teams needs to work together effectively to deliver high quality solution solutions.

Distributed, multi-sourced business processes increases the complexity of compliance for both internal control and external standards and regulations. Compliance demands that you prove the processes are working and that you can validate the platform and deliverables.

Open computing breaks down walls among technologies, processes, and people to support information flow, process automation, collaboration, and innovation. Development of modular systems enable businesses to leverage existing technologies in new ways and accelerate initiatives for faster time to value.

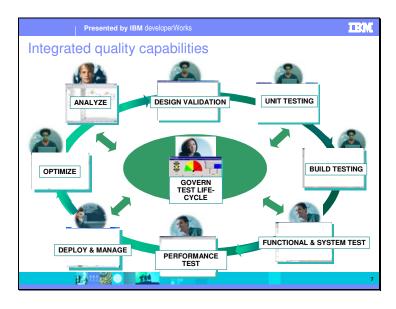
All of these trends impact not only development teams, but teams who are chartered with ensuring a high quality software system. These trends are what we call Business Driven Development – we are enabling business organizations to govern the business process of development across the entire lifecycle.





The term IBM uses to describe this new application development process is called Business Driven Development. Application development is tied to the needs of the business and supported by a platform which enables the exchange of information, models, and results data through all aspects of the development process.





The full lifecycle of software development is continual flow of activities in a team process. Quality needs to be a factor from the very beginning, and threaded throughout the process. At each step, the team members will be performing the functions of the step, but need to be aware of the software quality aspects for that step – both what has happened in the previous step, and what will happen later. With an integrated set of tools supporting all aspects of the development process, team members have direct access to the quality elements created in previous steps, the quality elements being created by team members in the current step. For example: During the analysis and requirements phase, you need to be considering testability

In the design phase, we are validating the proposed architectures for reliability along with the other design requirements

In development, Unit Testing plays a critical role in testing individual code units and components, and is the primary tool for doing build testing


With a completed Build, we do functional testing – both regression testing for unmodified functions, and new functional testing for the added features. Automated testing, and tests tied to a particular version allow functionality to be verified quickly. New functional tests can be created for the new features, and the new version.

With completed functional testing, we can test applications to see if they are both scaleable, that they perform to the required level in the desired system platform.

Since many applications are deployed on multiple different platforms and sites, testing the application performance on a particular deployment platform is important. Things that are out of requirements compliance can be noted as change requests directly back into the configuration management tool. At this stage, it is important that system performance be continually monitored, and that the system be able to respond to changing usage patterns. Our Tivoli product line does this.

And finally, what has been learned and observed during the full process needs to be analyzed and feed back into the next development iteration.





The Rational Software Development Platform has tools covering all aspects of software quality, and is surrounded by what we call a "Governance Dashboard".

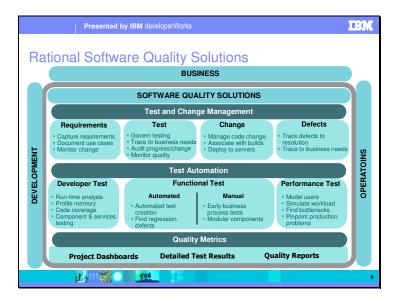
In Process and portfolio management, we are tied into the business itself, understanding what the business requirements and priorities are.

In requirements and analysis, we have tools for creating and maintaining the requirements along with the ability to tie these requirements to code, tests, and activities.

In design and construction, we have a set of tools that allow us to build the application; from architecting, modeling, to code creation.

In software quality, we have the tools which focus on this aspect ranging from component and code analysis with Purify, full system and real-time testing. Underlying all of this is a set of tools for change and configuration management – insuring we are following the correct processes, insuring those processes are auditable and compliant, and version control of the software assets.

Rational ClearQuest will tie all of these tools together and give a management and governance platform.



From a software quality perspective, there are three aspects which are important.

## **Test and Change Management**

We manage requirements, and create the tests for those requirements. From this, we manage the change requests as well as the identified defects, rolling them back into the requirements process for the next version.

## **Test Automation**

Automation is an important part of overall quality. Automated testing tools along with the automation that comes from an understood and agreed upon process are the two main components – they provide reproducibility both with manual steps such as unit testing or manual testing, and automated tests tied to specific versions of the application.

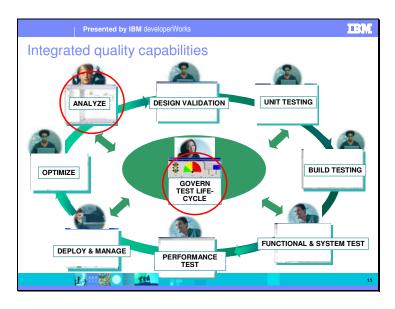
## **Quality Metrics**

Management of the overall process is critical. Different views of the state of a project – dashboards, test results, and reports - are needed both for business management and project management.

.







The first aspect of software quality we will focus on is the governance of the application lifecycle, and the management of the requirements which define what we are doing. The tool we will be primarily using is ClearQuest and the Test Manager






So, what is Test Management? The objective here is simple: determine the current status of the testing project.

Key to consider here are the ability to get a quick report on test status. You'll want to be able to know where you are at any given point – especially when the project manager comes calling in a panic. You'll also want to be able to keep up with underlying requirement changes.

Requirement, or motivator changes pose a great problem for testers. If a requirement changes, is the associated test still valid? That's a decision that you'll have to make – but you'll only be able to make that decision if you know the requirement changes! TestManager will let you know.





If we look at the challenges of test management, there are four principal areas of challenge.

### Comprehensiveness

Test management efforts need to be comprehensive. We need to keep track of all test assets created – scripts, test logs, results, reports – everything related to the test effort. We also need to know that we are covering all of the requirements, and be able to demonstrate this coverage by linking back tests to particular requirements.

#### **Distributed Teams**

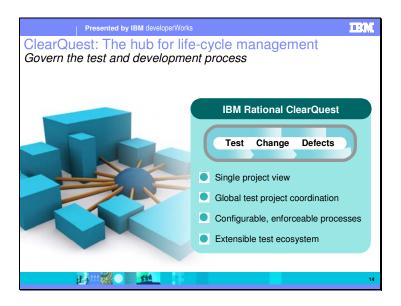
Test management needs to respond to the global nature of many development projects. Everyone on the development, testing, and project management teams needs access to these test assets, so they need to be distributed and accessible geographically.

#### Extensibility of the testing tools

To lower the cost of the overall testing effort, we need a test platform that is integrated and extensible for all the testing efforts. Stand-alone testing tools can break this integrated linkage. With the Eclipse platform, specialized testing tools from different venders can be integrated into the full development environment.

#### Configurability of the testing tools

Finally, our testing tools need to be configurable to respond to changes in process, and changes in external regulations such as individual sign-off of tests as part of an audit trail using electronic signatures.



The tool that we provide for test management is Rational ClearQuest. You can think of this as the central hub both for test management and overall project management. If we look at how ClearQuest responds to the four challenges, we have;

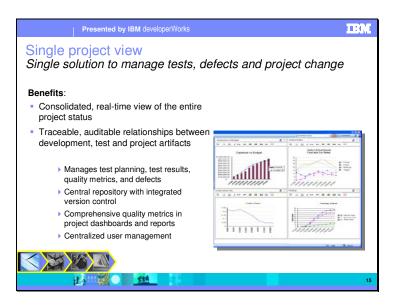
A single project view. You can see all of your test assets and projects from a single view.

Global coordination of both the testing and the project. Test and project assets can be maintained in a single repository, or across multiple replicated repositories.

Configurable and enforceable processes. Development processes can be fully customized, and it comes with and electronic signature package to support test auditing.

Extensible test ecosystem. The platform that the Rational products are based on allows for the integration of other tests into the development tool. This comes from the Eclipse framework which we will talk about later.

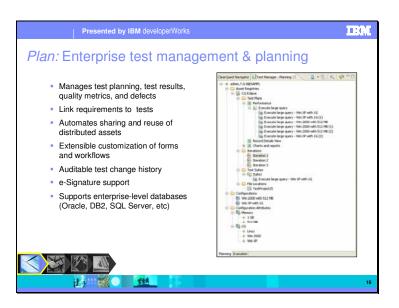




The single project view that Rational ClearQuest gives not only gives a single view of testing, but also of the full project. Requirements, change requests, and defects can be tracked through the development process and into the testing process. Configurable views and reports of the project and testing allow managers to understand the state and health of the development project. This can significantly reduce the risks associated with software development projects.


ClearQuest, along with ClearCase, provide full versioning of this process along with the assets associated with a particular version. Together they form the center of configuration management and project control.





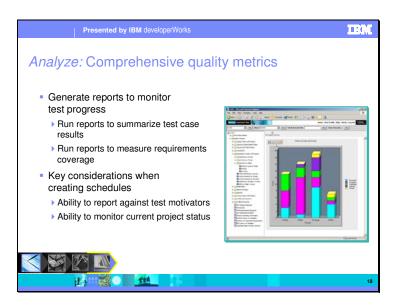
Out of the box, Rational ClearQuest has all the features you need for effective test management and planning. But most important, is that the internal view of software development process – Rational Unified Process (RUP) – is fully configurable to conform to your own internal process. This customized process can then be used with all the integrated development tools to help automate the production of quality code and applications.





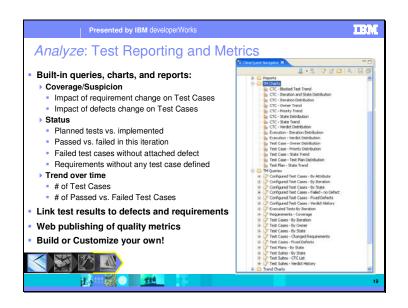
In creating and executing tests, the Rational test tools can be extended either with internally developed test tools, or third party tool such as SPI Dynamics and QAInspect. This is possible because all of the Rational development tools are built on top of the Eclipse Framework. Eclipse is an open source framework for tools development. In testing, we take advantage of the Eclipse TPTP – Test and Performance Tools Platform. This provides us links to a common API allowing integration with third party tools that are also built on Eclipse. This extensibility gives you access to the testing tools you need, and at the same time lowering overall cost for testing.





Inside ClearQuest, there are a number of prepared report formats out of the box, you are free to customize the charts, metrics and reports you need to manage project success. These reports can be automated, and ad hoc.



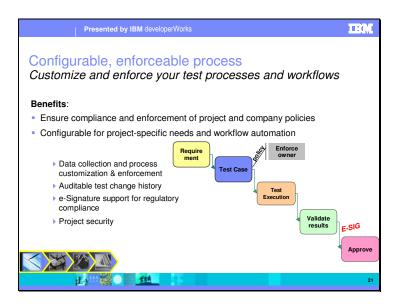


Above are some examples of the kinds of test reporting and the underlying metrics that are available out of the box. These tests are based on the Rational Unified Process model and are fully configurable. Additionally, all of the reports are available through a web based client. This gives access to test results and metrics to all interested parties.

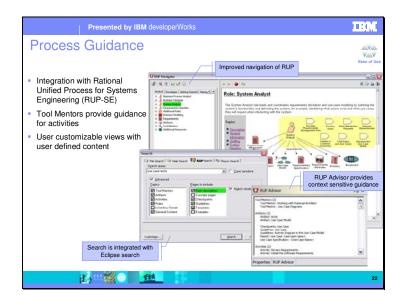


ClearQuest, under the covers, simplifies the complexity of geographically distributed development teams. This gives access to testing personnel and test assets regardless of their location. This can done via a single central data repository, or a highly scaleable ClearQuest multi-site version with full replication.

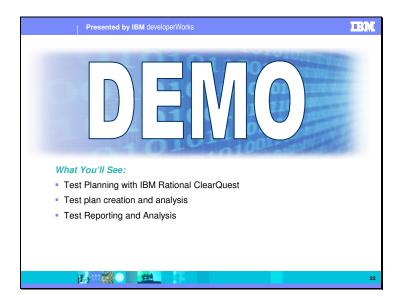





We mentioned before that automation of processes helps reduce cost, and increase quality. To get the full benefits of this in a development project, the processes need to be part of the tools themselves. This helps to "automate" compliance to the process, and can give a clear audit trail for the full development lifecycle. For this to be effective though, the process enforced by the tools needs to be configurable to reflect the real development processes used. It also needs to be able to change to respond new business and external governance rules. A good example of this is the use of electronic signatures to show sign-off at various key stages in the process – testing, validation of results, approval, etc.











Hopefully we've given you a realistic view of what you can expect as you take your first step towards automated test asset management. Let's review some of the keys to delivering quality on time...

Crucial is the ability to support all types of testing...performance, functional and manual. By automating all phases of the testing life cycle, from planning through execution to data analysis, the tools will ensure your test group runs at maximum efficiency.

Finally, the tools enable you to effortlessly track your testing progress. By taking care of all the data gathering and reporting for you, ClearQuest can instantly keep you up to date on test progress reporting, requirement changes and configuration testing ... to name a few.

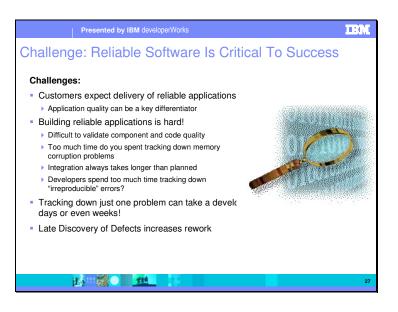


In this section, we will look at the testing that goes on during the development process – Code and Unit Testing.

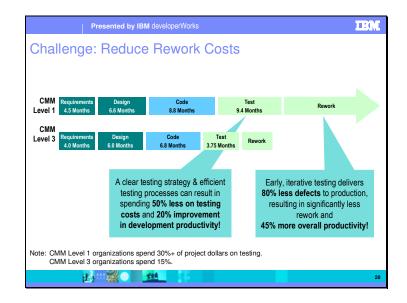


In focusing on improving software quality, software engineering techniques have been pushing more and more of the testing into an earlier stage. In this section we are going to look at how this effects the architecture, design, and coding stages.





Its clear that software quality is critical to success. The connection between how a company does business and the underlying IT system is direct. But adding quality into development at an early stage is a hard problem. With a focus on delivering code on schedule, chasing down problems can take a developer days and even weeks. It is easy to justify differing problem resolution to later stages, but this only makes the problem worse. Late discovery of defects increases rework, and costs.




SEI (Software Engineering Institute) claims that CMMi level 3 projects will show around 20% productivity increase. This requires institutionalization of common processes, methods and tools across an organization with a common line of business, plus objective metrics, plus maturity in best practices gets an organization to improving return on investment from project to project.

This benefit is mostly visible during the testing activities : defining a clear testing strategy and implementing an efficient testing process can drive to a 50% decrease of the global testing costs.

More, with earlier and smarter tests, the applications are delivered with 80% bug less, reducing the rework (working on residual bugs) and the overall productivity is increased by 45%.

That's why the testing strategy must be the concern of all the organization, at all levels.

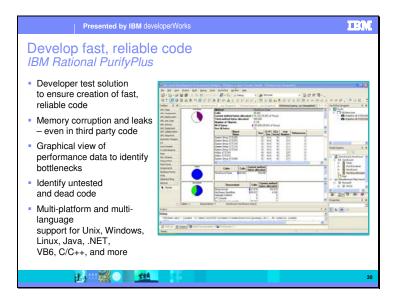


## **Opportunity:**

Modular systems are the most cost-effective way to provide the flexible, agile systems demanded by On Demand Business. They enable businesses to "deconstruct" critical business processes into components that can then be "reconstructed" into new processes more quickly. Modular systems are also based on open computing to maximize interoperability. And they are scalable. As a result businesses can react rapidly to new customer demands and market opportunities, as well as competitive threats.

To ensure rapid testing of modular systems, Rational provides customers with a multi-layer approach to testing. The key benefit is to identify defects at an early stage which reduces the overall costs.

During development, we are intereested in such things as; automated unit testing – JUnit, testing of web services using published WSDL definitions, data driven testing, automated code reviews, static and runtime analysis, etc.

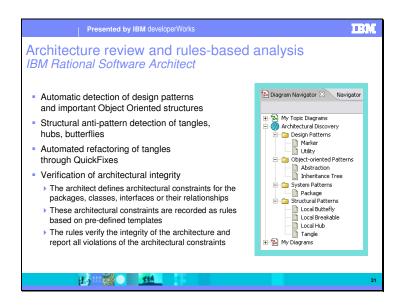


So to develop fast, reliable code, you need a tool that automatically pinpoints hard-to-find bugs, highlights performance bottlenecks, and helps you avoid shipping untested code, I.e. you need Rational PurifyPlus.

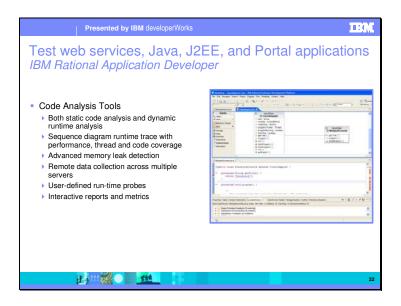
It combines the strengths of three industry leading products in one box: Rational Purify – memory leaks, memory corruption, Rational Quantify – performance bottlenecks Rational PureCoverage – see line by line the code coverage for tests

Purify Plus supports multiple languages, and multiple platforms Inxi, Windows, Linux, Java, .NET, VB6, C/C++, and more.





If our goal is to discover defects at early stages, then we can find architectural and design flows before they even reach the coding stage. Rational Software Architects supports a number of architectural and design analysis tools. These tools can examine UML models to discover anti-patterns such as tangles, hubs, and butterflies. In some case, the QuickFix wizards are able to offer fixes for the problem. Out of the box, Rational Software Architect has a rich set of bestpractices built into the analysis tools. These best practices can be customized and extended to support team and project design and coding guidelines. This helps drive quality earlier into the development cycle.



IBM Rational Application Developer is a comprehensive, integrated development environment, with full support for the J2EE programming model including Web, Java, Web services and EJB development, that accelerates Java development. With integrated Portal development, UML modeling, code analysis, and automated test and deployment tools, Rational Application Developer give Java developers everything they need to be productive and to ensure their code is well-designed, scaleable and ready for production. Built-in version control and team tools enable developers working on complex projects or within large teams coordinate versioning and protect team assets.

Rational Application Developer will assist you in building scaleable Web, Web services (including Web services that participate in SOA) Java, J2EE or Portal applications. And it will help you:

• Help improve code quality with automated tools for coding standard reviews, component and Web Service unit testing and multi-tier runtime analysis

 Visualize and graphically edit code through the UML Visual Editor for Java and EJB

• Collaborate and share assets across the team using the included Rational ClearCase LT version control

• Adapt and extend your development environment with Eclipse-based plug-ins to match your needs

• Quickly build and deploy interactive reports using drag-and-drop UI components and Crystal Reports software

With these benefits, developers might expect to sacrifice flexibility and the ability to customize their software. Not true here. Rational Application Developer offers a full complement of tools that support traditional code-centric and other low-level controls over middleware artifacts. It also allows you to build, test, debug and deploy your applications without leaving your IDE. And of course, Rational


Application Developer is optimized for WebSphere software while supporting multi-vendor runtime environments. For example, in V6 we've added a feature called WebSphere Rapid Deploy to make it easier than ever before to system test and deploy applications to WebSphere Application Server. And for portal development, Rational Application Developer v6 contains enhanced tools for building portlet and portal applications that support both the IBM portlet API as well as the JCP industry standard API.

The end result is that Rational Developer products simplify and accelerate Web, Web services, Java, J2EE, and Portal application development.





From here we are going to move into the testing stage of development. At this point, builds of the application have been created and made available to the testing team for functional testing. In the next two sections, we are going to break down functional testing into two areas – Manual Functional Testing, testing done manually from written scripts, and Automated Functional Testing, testing done by a tool from prepared scripts and data. We will discuss Manual Functional Testing first.




Using human labor to validate the business use cases and fitness for use of an application, system or device

Includes labor to plan, design, execute and evaluate the status of the application or device under test

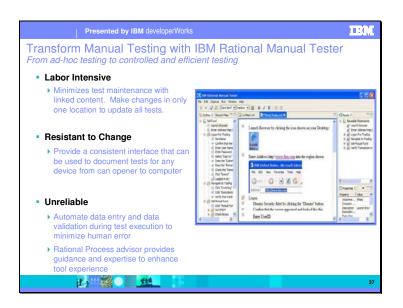
Experience indicates over 75% of the testing done today is performed manually

In many organizations, tools like Word and Excel are used to document and collate the results of manuals tests



Every testing project has different processes, standards to be met or skills sets. This results in reinventing the testing standards for each project Attempts at automation may have failed due to inability to find a tool that will meet the needs of testing diverse applications, hardware and systems. Further, manual tests can be unreliable due to human error. It is difficult to go through a long manual test script without error, and even harder to reproduce the same test. These are all serious chalanges for manual testing.





By dedicating focus on manual testing productivity, Rational Manual Tester helps teams overcome risks to the success of a project. The result is greater focus of time and effort on completing high value, informative manual tests, building a better picture of application quality and greater exposure of functionality requiring improvement before you ship.

IBM Rational Manual Tester is designed to support the diverse skill sets of the people often tasked with manual testing – business analysts, subject-matter experts, and testers

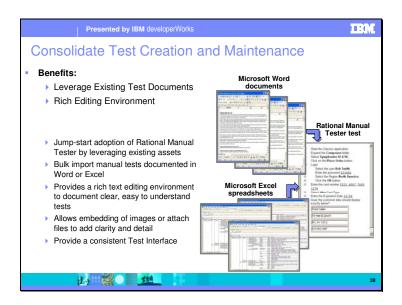
With Rational Manual Tester you can create detailed robust manual tests that are easy for the test executor to follow.

Rational Manual Tester also promotes the usage of linked content, which is the ability to mark test steps as reusable components that can be shared across multiple tests. The advantage is time and cost savings as well as greater control over test script quality and consistency

Rational Manual Tester reduces the likelihood of human area in the areas most prone to mistakes – data entry and data verification


Rational Manual Tester is also designed to support diverse usage models – including support for individuals, teams and mobile workers and diverse processes by allowing customization to reflect a teams internally defined process metrics and values.

Rational Manual Tester is built upon both the Eclipse architectural framework and its test, trace and monitoring extension, named Hyades. Both are open source projects that provide shared, open source services across tooling environments that target application development, testing, deployment and monitoring. This infrastructure provides benefits ranging from the elimination of proprietary datastore formats to enabling support for both internal and third party customization and contribution. An investment in tools based on Eclipse and Hyades avoids vendor lock-in and encourages future innovation

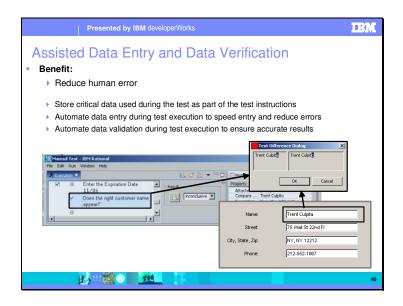


RMT allows you to reuse preexisting Word or Excel test documents – either from earlier versions, or from documents created during the analysis phase. It provides the ability to bulk or selectively import information in those documents to jump-start the development of manual tests without have to recreate existing test documentation.

Pictures, validation values, commentary can all be embedded into the manual test document. Additionally, check points where validation should occur can be made part of the test document.



Rational Manual Tester promotes the usage of linked content – the ability to define particular test step blocks as reusable components that can be shared across multiple tests. The advantage is not simply reuse, a time and cost saving measure under any circumstance. The advantage is also greater control over test script quality and consistency. Modification of linked content is automatically reflected in all test scripts using that content, ensuring change is communicated accurately to the entire test team.



Second, data copied from an application user interface is automatically compared with expected values, automating the comparison and storing the result in a consolidated test report.

These capabilities ensure that data is entered accurately and quickly and that data validation of large amounts of data can be done without introducing the possibility of human error.







With Rational Manual Tester, we can move beyond just the use of Word documents or Excel spreadsheets. With a rich text editor, we can import existing tests, and get reuse of tests by linking to test modules.

This satisfies the diverse needs in testing across multiple different projects. It supports the needs of distributed teams, and generates test results in spreadsheet ready results data. With the assisted data entry feature, we can eliminate much of the sources of human error by doing automated results verification.

.





.





In this section, we will move on to Automated Functional testing. It is similar in concept to manual testing, but the testing functions are done without human intervention, and are controlled by test scripts and test data pools.






Automated functional testing using automation tools to take action based on a script format. Basically this means capturing the user interactions on an application such as field entries. This gets captured into a script language which can be played back at a later time duplicating the user interactions. It's a three step process.

You create the script typically buy capturing a user session. The scripting language can be either VB.NET of Java.

You can optionally enhance the script by directly editing it. About 80% of the time, the captured session is sufficient for testing, but there are instances where iterating over sections with different data values, or other variations can enhance the test.

Execute the scripts. Since this can be a lengthy process, doing them overnight is a good idea. You collect the report the next day.



Before we go on to discuss an automation use case, let's discuss first why we need automation.

This graph depicts the relationship between the number of tests and the time it takes to run them. In a manual environment, if you run all your tests on build 1 it takes a certain amount of time.

Now, in build 2, you need to rerun all the tests you did in build 1, and that takes the same amount of time it did before, and...


...the new tests you've added for the new functionality in Build 2 require even more time. It's easy to see where the continuation of this process eventually takes us....

Manual testing can't keep pace with an iterative environment.

The difficulty lies in the amount of time each test cycle takes vs. the speed at which Development can deliver new builds. In this example, the QA group starts a test cycle on build 3, but before they are finished Development delivers build #4...and 5 and 6... and so on.

Ironically, the problem arises from the fact that iterative development works!

Modern GUI development technology is very advanced. It offers the developer rapid development power. This means they can change the application very quickly and deliver new versions to testing. In fact, many companies deliver a new build <u>every day.</u> It is physically impossible for any number of people manually testing to keep up with this rapid development.



There are three challenges with using automated testing:

#### Controlling the cost of test automation

Automated testing tools can have steep learning curves. There is more investment in learning an automated tool then there is in running a manual script. Also, automated test scripts need to be maintained as the project grows. From build to build, we will be getting more functionality, which means more scripts, and these scripts need to be maintained. Developers look at visual changes in a user interface – moving a button, changing a label or color – as inconsequential, but to a testing script, they are not. All this takes tie and money

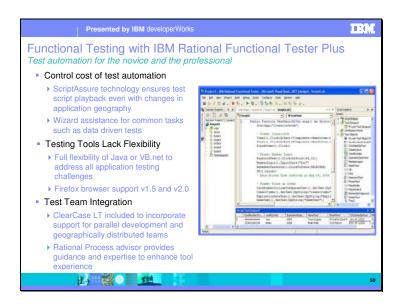
#### Lack of flexibility in testing tools

Testing tools in the past have lacked flexibility. This "tied the hands" of power users that wanted more flexibility from the scripting language.

#### Integration of test teams with development

With rapid development and iterative builds, there needs to be a tighter linkage between the development teams and the testing teams. We want to be able to share test assets with the development team – test scripts, test results, and defects. We also need to manage script changes with parallel development. The testing team needs to be able to be working on multiple versions of a testing script for the different builds of the application.





The Rational Functional Tester addresses these issues effectively. Looking at the same three issues:

### Controlling the cost of test automation

Inside Rational Functional Tester is a technology we call Script Assure. It helps with the maintenance of test scripts from one build to another by being able to ignore superficial changes to user interfaces.

To help accelerate the productivity of new testers, there are wizards that assist in the common tasks done in script production such as data driven tests. This allow inexperienced testers to become productive quickly.

### Lack of flexibility in testing tools

For experienced testers, they have the full power of the scripting language to work with – either Java, or VB .net. Both scripting languages are widely used, and powerful tools for building complex scripts.

### Integration of test teams with development

The Rational Functional Tester is integrated with the development teams in two ways. The tool itself is integrated into the same framework as the development teams – Eclipse for Java development, and VB .Net for .Net development. Second, use of a configuration management tool such as Rational ClearCase allows the test assets to be associated with the right build versions. Rational Functional Tester comes with a license for ClearCase LT, a good solution for small teams – local, or geographically distributed.

Enhancements and defects can be controlled with Rational ClearQuest, and associated with the correct build. This further helps in the integration of the two

test and development teams ans mitigates many of the problems associated with rapid development.

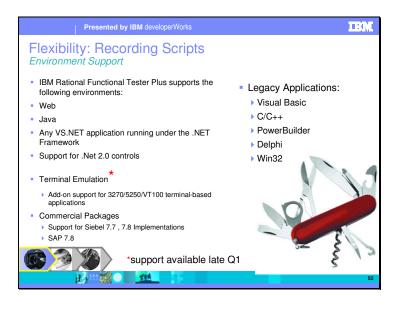




With scripts that are recorded, we can play them back at any time and do the same level of testing. This helps to lower the cost of application testing, because we now have a reusable asset. Further, this asset becomes one of the artifacts with a particular build so we can always go back to previous versions and have all of the test for that version available.

Because the scripts are created on the fly as the tester navigates through the application functionality. This means as you go along you can insert data driven scripts, or script verification points with out having to stop. You don't have to go back and add those in later.

Broad support for both modern and legacy application environments, and resiliency to changes further reduces the costs of doing testing.



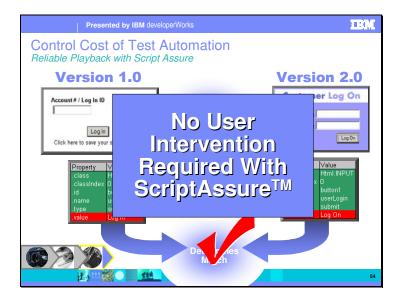
This picture shows the range of environments and languages in those environments that are supported by the Rational Functional Tester. In future releases these environments will be expanded.

Note: Terminal Emulation does not work in the current Caspian release. Customers using this package should not upgrade to Caspian. This will be fixed in a late Q1 07 release.



The Functional Tester uses Jave or VB.net as the scripting language. When you install the product, you can choose to use a Eclipse shell and use Java scripting, use Visual Studio and VB.net. The benefits of both is that you can use a standard scripting language to augment the scripts that are produced during recording. With a standard scripting language, you can leverage existing assets from a wide range of sources; books, internet groups, and developerWorks.

In addition, within the scripts, you have full access to the GUI objects, and can use the datapool facility to create data driven tests.



Let's take a closer look at the ScriptAssure technology. ScriptAssure is the technology that makes test scripts immune to object name changes between software builds. This is a critical feature to reduce script maintenance and increase script reliability.

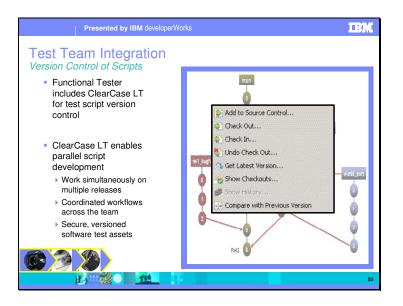
Here we have two builds of the same application.

The scripting tool sees the underlying attributes which allow the tool to uniquely identify the objects being testing. The problem is, when the attributes are changed build to build as the application gets constructed, the test scripts can no longer uniquely identify the object to be tested, thus breaks. In the past, the Tester would need to manually intervene using a GUI Mapper to identify to the script what it is was supposed to test.

Unique to Rational, the new technology tool can identify objects even after the identifiers have changed. It uses many different attributes, weighs them proportionately, then uses a sensitivity setting to identify the object. This way, should one or a few properties – such as an object name – change between builds, it can still recognize the correct object.

<<< WAIT FOR CHECK MARK TO APPEAR >>>

The benefit is that even as object properties change between builds, the scripts will still playback. This decreases script failures by making scripts more resilient to change. Of course, all of this translates to less script maintenance and more time for the Tester.



One aspect of team integration is through the Configuration Management system. All of the Rational testing products ship with a license for ClearCase LT.

ClearCase LT enables test script version control. This means that test scripts that are associated with a particular build or version of a product can be stored independent of other versions. It allows parallel script development across geographically dispersed development teams, and can easily be scaled to support replicated multiple sites. The benefits are that work can happen simultaneously on multiple releases, and the testing workflows can be coordinated across the whole team, and that the software test assets are maintained in a secure versioned form.



Rational's software quality tools are committed to the support of open and standard development environments and languages in order to ensure easy sharing of data among team members and tools, tight integration to the practitioner's natural environments and the ability to leverage the skill sets that are commonly used among software development team members.

## NOTE TO SPEAKER Details if needed:

RFT integrates into either Eclipse or VS.NET IDE

RFT supports both Java and VB.net scripting languages so practitioners can use the language they are most familiar with

TPTP is an open source Eclipse project with a standard format for storing and sharing test and performance data. Use of this format allows us to share data among practitioner development and testing tools and Tivoli application monitoring tools

API's for test management integration allow the inclusion of 3rd party test tools in our test management ecosystem.

Visit our **Software Automation Framework Support** SAFSDEV project on SourceForge.

Welcome to the SAFSDEV project!

Our focus is on implementing tools and frameworks for strategic, long-term success in functional test automation. To that end we work on "**keyword-driven**" engines, also sometimes called "data-driven" engines. What we are dealing with, actually, are tools and full implementations of testing frameworks for "**action-based testing**" or "the action word approach" for functional test automation. Read more about the benefits of keyword-driven testing in the Test Automation Frameworks whitepaper.

Larger portions of our tools development are intended to benefit functional test automation in general. This is an effort to provide functionality and tools that augment, or can be used independent of, the commercial automation solutions used by many automators. These tools are not only suitable for the keyworddriven engines that are the focal point of our effort, but they are also useful for any number of other software test automation projects.

We have dubbed the "general-purpose" nature of our work, **Software Automation Framework Support**, or **SAFS**. We then take these generalpurpose tools and apply them to specific keyword-driven engine implementations we call, **SAFS Engines**. Our primary goal is to implement a common keyworddriven engine design across multiple tools and testing platforms for robust automation that can be immune to the course of any one particular testing tool. This helps us realize the concept:

"We must minimize the impact caused by changes in the applications we are testing,

and changes in the tools we use to test them."

This strategy allows us to separate our tests from the automation tools that will execute them. So, we can actually migrate tests from one automation tool to another, or even use multiple automation tools during a single test. For example, we could use IBM Rational Robot, Abbot, and IBM Rational Functional Tester at the same time to accomplish our goals. We could also have IBM Rational Robot execute the test on Windows, but use Abbot to run the same test on Unix.

Slide 57





We believe that Rational Functional Tester has some key benefits which address automated testing issues. The three key areas are;

### **Cost Control**

The Functional Tester helps control test costs in two primary ways. It helps tester productivity by giving the ability to create data driven tests without any coding. It also helps extend the life of automated tests over successive builds by making them more robust with Script Assure.

### Flexibility

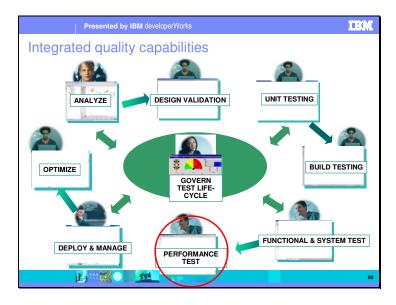
Flexibility is achieved by the use of standard well know scripting languages – Java Script, and VB.net.

### **Team Integration**

Team integration is achieved with use of the included ClearCase LT configuration management system providing version control of test scripts, and through the integration of the testing tool on top of the same development IDE – either Eclipse, or VisualStudio.net based.


.





After functional testing has been completed, testing the product for performance and scalability is the next step.



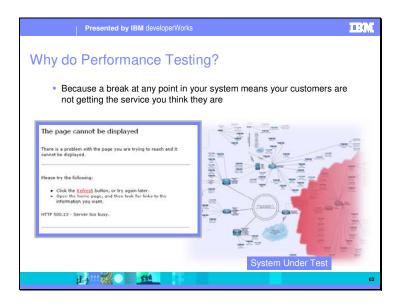


First, what is performance testing?

It is the process of exercising an application by emulating actual users putting a load on your system for the purpose of finding system bottlenecks. This load is generally created by a load generation tool. You typically have a master computer that is controlling other computers – as well as 'virtual testers' – to emulate this production load.

Once the test run is complete all the data is returned to the master where the user analyzes the data to find the performance bottlenecks.

There are probably a million different definitions which we could use, but I'm hoping we can just start from here and build on this. From here we'll move forward take a look at the various challenges of performance testing.



The question is not so much "Why should you do performance testing?", it is more "What is the cost of not doing performance testing?" Enterprise websites are one of the primary sales channels for many companies. If a transaction is perceptibly slow to the user, or times out and is lost because of server performance, there is a good chance of loosing that sale, and possibly the customer. It is not sufficient to functionally test at just normal loads, you need to test simulating the unusual loads.

Just as we want to find functional errors before the customer finds them, we want to find performance "errors" as well.




In performance testing, the same basic steps are much the same as in functional testing.

**Script Creation.** Here we are recording a script. The difference here is that we are capturing the traffic going back and forth between the client and the server. What that does is enable us to scale up that traffic easily and quickly. Using the visual test editor, we can vary the input data to simulate different users.

**Scheduling Considerations.** Here we want to simulate different usage patterns. We can simulate normal expected types of usage, and unusual types of usage. This will give us the information about the full range of usage patterns.

Execute and Analyze. Here we want to validate the results and responses, and analyze the system to find performance bottlenecks. One of the Performance Tester's key strengths is analysis, helping us to quickly identify performance bottlenecks.

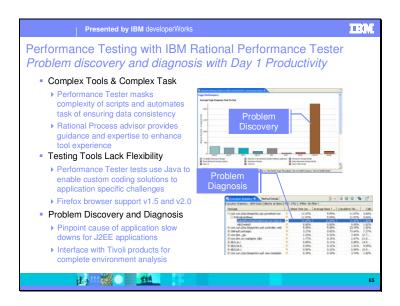


Some of the challenges of performance testing. Like the functional testing, there are three issues.

**Tool Complexity.** Tool complexity, along with lack of knowledge of performance testing in general are often barriers to doing performance testing.

**Flexibility**. Power users are often limited in what the can do with a tool – tying their hands so to speak.

**Discovery and Diagnosis.** The final challenge is determining the root cause of the performance bottleneck from all the data that is collected.




Rational Performance Tester addresses these issues in the following ways.

**Tool Complexity.** Creation of the scripts is made easy by the tool. You are primarily working within a graphical editor to both create the scripts and modify them. It will also automate the task of insuring data consistency by correlating the data used.

**Flexibility**. From a flexibility standpoint, the experienced tester can directly access the created script and modify it if desired. In the performance tester, Java Script is used.

**Discovery and Diagnosis.** The tool has powerful analysis and diagnostic capabilities which can help you understand the results and identify and pinpoint performance bottlenecks in J2EE applications.



IBM Rational Performance Tester simplifies performance test creation, execution and analysis to help teams validate the ability of their applications to accommodate high multi-user loads before deployment. Introducing a variety of ease-of-use features to help teams rapidly detect system bottlenecks, Rational Performance Tester ensures both the novice and expert tester achieve day-one productivity, improving a team's ability to validate Web scalability and reliability Highlights:

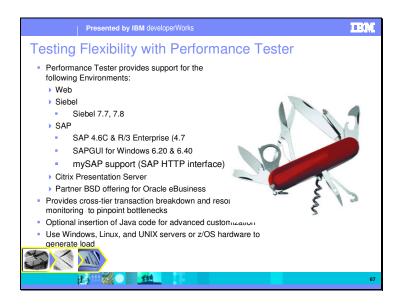
Simple, tree-based tests – Underlying test code is hidden from the tester, ensuring day one productivity by even novice members of the test or IT operations team. However, custom Java code can be inserted by advanced testers to perform advanced data processing and analysis.

Flexible modeling – Crucial to successful performance testing is accurate replication of true user activity. The test scheduler contains a variety of customization options to increase the accuracy of the user simulations generated during test execution.

Automated identification and variation of dynamic data – All string values returned by the Web server or sent during test recording are detected and identified. During playback, strings returned by the Web server – typically different for each simulated user – can be analyzed independently using custom Java code. Strings entered by the user during test recording can be replaced by data pulled from datapools, enabling data-driven testing in which each simulated user "appears" unique to the server under test.

Real-time reporting – Web server response times are graphically displayed in real-time, ensuring live feedback that can be used for rapid detection of system bottlenecks. Additional server resource information (e.g. queue time, processor time) can be gathered and displayed – important for diagnosing hardware root causes.

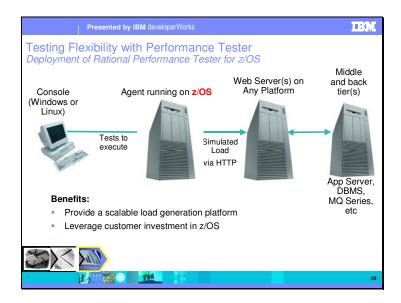
Low memory and processor footprint – High emulated user loads can be achieved with existing hardware resources



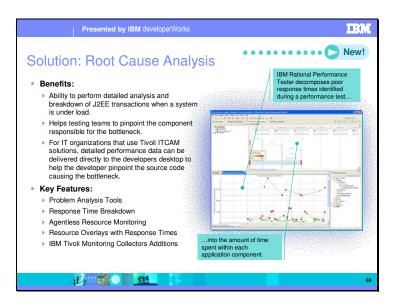
For Flexibility, we provide support for a range of test environments. Along with web based J2EE applications, we have support for Siebel, SAP, and Citrix applications.

Additionally, we can validate scalability under a range of multi-user loads. Also, we can give a breakdown of cross-tier transactions, monitoring the use of resources to pinpoint bottlenecks.

The use of standard Java Scripting along with support for a wide range of server environments – Windows, Unix, Linux or z/OS – further provides flexibility.

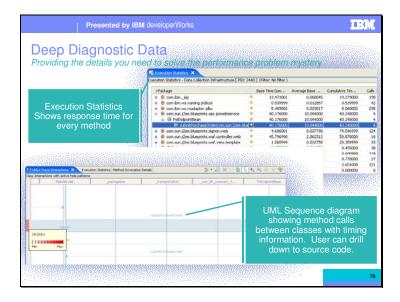


In this example, we are running our console client on either a Windows or Linux client, and have the test agent installed on a z/OS system. This allows us to generate very large loads using the z/OS machine, and protects your investment in z/OS by enabling its use as a test server.



Rational Performance testers incorporate Tivoli's self-managing autonomic computing technology to provide the ability to perform detailed analysis and breakdown of J2EE transactions when a system is under load. This transaction breakdown helps testing teams to pinpoint the component responsible for the bottleneck.

For IT organizations that use Tivoli ITCAM solutions, this detailed performance data can be delivered directly to the developers desktop to help the developer pinpoint the source code causing the bottleneck.



With the Root Cause Analysis tool you can jump to the lowest possible level showing response time for every method. Also, you can see a UML Sequence diagram generated during the test which graphically shows the interactions between system objects, and response time for the interactions.









To wrap up, Rational Performance Tester can reduce complexity by giving productivity – Day 1. We do this by masking much of the complexity with an easy to use visual editor, letting you create code free tests. Flexibility is enhanced with automated data variation and synchronization, and creation of testing schedules with out coding.

The low resource requirements lets you do large load simulations, and the desktop integration into the Eclipse IDE gives the needed integration with the development teams. All this helps to lower the cost of performance testing.

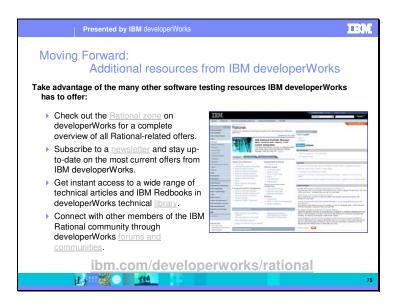
.

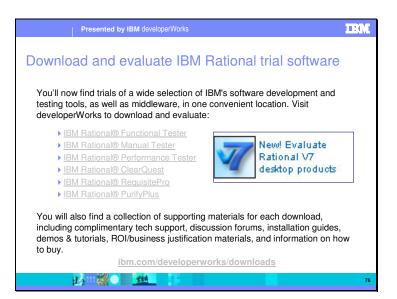





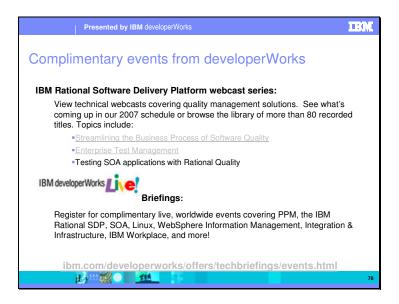


New technology for testing of web services and SOA - coming soon



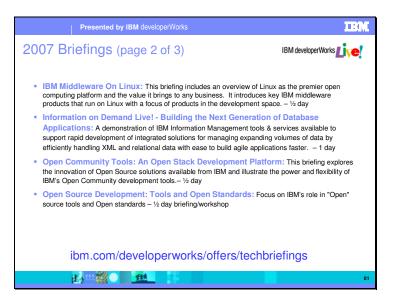


















If you just can't get enough! Visit this URL regularly to find the latest Podcasts available.



http://www.ibm.com/developerworks/offers/lp/demos/











Slide 91

