
IBM

IBM WebSphere CloudBurst Appliance V2.0

Dynamic virtual machine operations




© 2010 IRM Compration

This presentation will cover the virtual machine dynamic operations introduced in WebSphere CloudBurst Appliance V2.0.

Agenda Overview Overview Summary Dynamic virtual machine operations 2 Dynamic virtual machine operations

This presentation will start by providing an overview of what dynamic operations are available. Next, you are shown how to use the various operations provided by this new feature. Finally, a brief summary of the content covered will be presented to help solidify your understanding.



This section will give an overview of the new dynamic operations.

HEY.

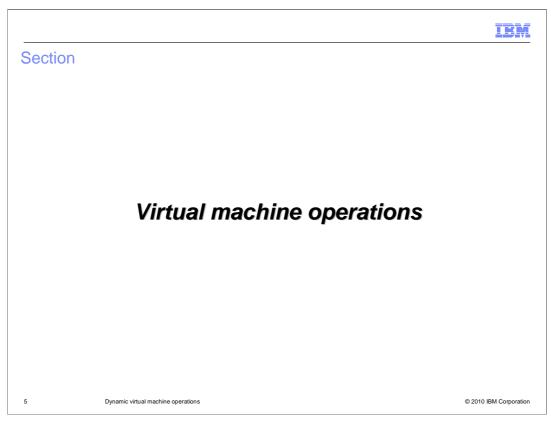
Dynamic virtual machine operations

- Create a clone of an existing virtual machine to handle increased workload
 - Script packages marked for "on virtual system creation" are executed
- Delete a clone of an existing virtual machine when workload decreases or virtual machine is behaving improperly
 - Script packages marked for "on virtual system deletion" are executed
- Manual intervention required
 - Your responsibility to monitor the environment and clone or delete the virtual machines
 - Your responsibility to regenerate routing rules on virtual machine clone
 - Your responsibility to drain active activity of clone before virtual machine delete

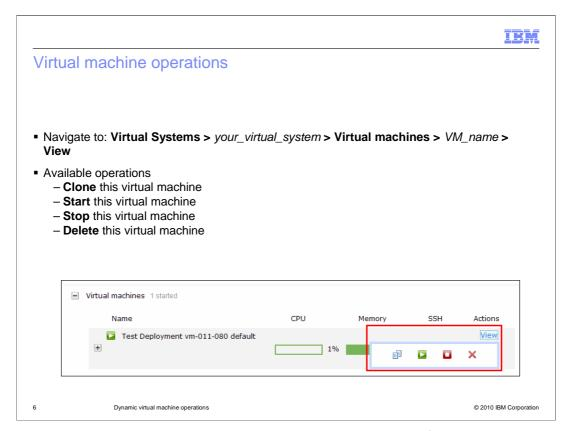
4 Dynamic virtual machine operations

© 2010 IBM Corporation

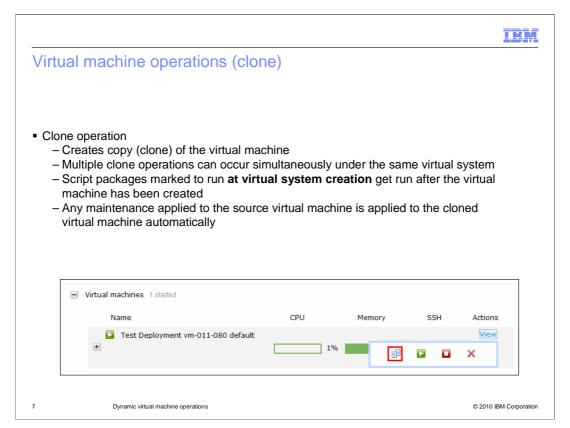
The WebSphere CloudBurst dynamic virtual machine operations give you the ability to add and remove individual virtual machines post deployment. This feature gives you a great deal of flexibility to react to your changing environment workload, but it is your responsibility to monitor the environment and start the actions when appropriate.



This section will cover the virtual machine operations.



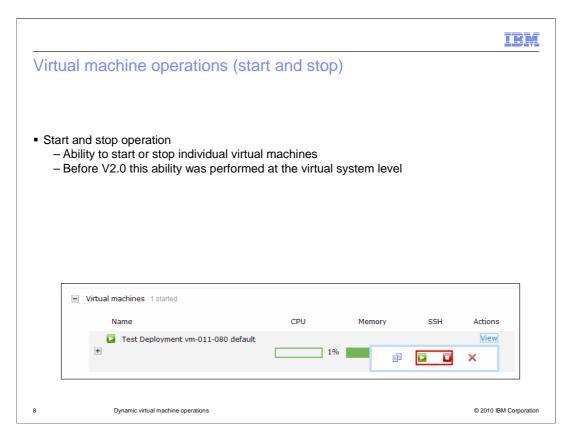
Each virtual machine that makes up the virtual system now has four additional operations. Those operations are "Clone", "Start", "Stop" and "Delete". Each of the operations is covered in more detail in follow up slides. To view or use these operations navigate to "Virtual Systems > your_virtual_system > Virtual machines" and click the "View" link next to the virtual machine that you are interested in performing an action against.



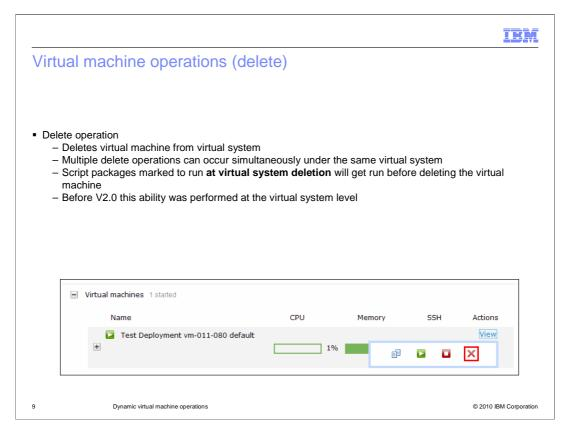
The clone operation allows you to create a copy of the virtual machine. This feature can be used when the workload has exceeded the resources of the existing virtual machines. Cloning a virtual machine is a manual process and requires that you monitor your environment and initiate a clone operation when appropriate.

If the virtual machine you are cloning contains any script or maintenance packages, those script packages and maintenance packages are applied to the newly created virtual machine. Script packages are applied to the new virtual machine using the same "executes" preferences that you had specified for the original virtual machine. For example, if any of your script packages were marked to run "at virtual system creation" those script packages get run at virtual machine creation. The same logic applies to script packages marked to be run "when I initiate it" and "at virtual system deletion". In addition, if you are cloning a virtual machine that is a "custom node", WebSphere CloudBurst will invoke the "addNode" command against the new node to add it to the cell.

The ability to start multiple clone operations at the same time can save you time. The only limiting factor is that the virtual machines must all belong to the same virtual system.




Before V2.0, you cannot start or stop a virtual machine independent of the virtual system. You had to stop or start all virtual machines under a virtual system. With V2.0 you can now start or stop individual virtual machines. This ability allows you to more precisely react to changing workload or to a misbehaving server.



The delete operation allows you to delete a virtual machine. This feature can be used when the virtual machines far exceed the workload or if a virtual machine is misbehaving. As with cloning a virtual machine, the deletion of a virtual machine requires that you monitor your environment and initiate a delete operation when appropriate.

During the delete operation any script packages whose "execute" field is marked with "at virtual system deletion" will get run before deleting the virtual machine. In addition, if you are deleting a virtual machine that is a "custom node", WebSphere CloudBurst will invoke the "removeNode" command against the node to remove it from the cell. One caveat is that the node must be in a started state in order for the "removeNode" command to be executed and the node removed from the cell. If your node is in a stopped state then it is not removed. To remove the node in this scenario you run the "cleanNode" command.

The ability to start multiple delete operations at the same time can save you time. The only limiting factor is that the virtual machines must all belong to the same virtual system.



This section will cover a summary of the presentation.

IBM

Summary

- Ability to clone, start, stop and delete individual virtual machines that make up a virtual system
- Increase or decrease virtual machines based on demand
- Manual step required to clone, start, stop or delete an individual virtual machine

Dynamic virtual machine operations

© 2010 IBM Corporation

The new dynamic virtual machine operations give you the capability to clone, start, stop and delete individual virtual machines that make up a virtual system. Before V2.0, you were not able to clone a virtual machine and you were limited to acting on the entire virtual system as a whole. Based on demand you can now create and teardown virtual machines to keep your environment healthy. These operations are not performed automatically, so manual monitoring and initiation is required.

IBM

Feedback

Your feedback is valuable

You can help improve the quality of IBM Education Assistant content to better meet your needs by providing feedback.

- Did you find this module useful?
- Did it help you solve a problem or answer a question?
- Do you have suggestions for improvements?

Click to send e-mail feedback:

mailto:iea@us.ibm.com?subject=Feedback_about_CB20_DynamicVirtualMachineOperations.ppt

This module is also available in PDF format at: ../CB20_DynamicVirtualMachineOperations.pdf

12 Dynamic virtual machine operations

© 2010 IBM Corporation

You can help improve the quality of IBM Education Assistant content by providing feedback.



Trademarks, disclaimer, and copyright information

IBM, the IBM logo, ibm.com, CloudBurst, and WebSphere are trademarks or registered trademarks of International Business Machines Corp., registered in many jurisdictions worldwide. Other product and service names might be trademarks of IBM or other companies. A current list of other IBM trademarks is available on the Web at "Copyright and trademark information" at http://www.ibm.com/legal/copytrade.shtml

THE INFORMATION CONTAINED IN THIS PRESENTATION IS PROVIDED FOR INFORMATIONAL PURPOSES ONLY. WHILE EFFORTS WERE MADE TO VERIFY THE COMPLETENESS AND ACCURACY OF THE INFORMATION CONTAINED IN THIS PRESENTATION, IT IS PROVIDED "AS IS" WITHOUT WARRANTY OF ANY KIND, EXPRESS OR IMPLIED. IN ADDITION, THIS INFORMATION IS BASED ON IBM'S CURRENT PRODUCT PLANS AND STRATEGY, WHICH ARE SUBJECT TO CHANGE BY IBM WITHOUT NOTICE. IBM SHALL NOT BE RESPONSIBLE FOR ANY DAMAGES ARISING OUT OF THE USE OF, OR OTHERWISE RELATED TO, THIS PRESENTATION OR ANY OTHER DOCUMENTATION. NOTHING CONTAINED IN THIS PRESENTATION IS INTENDED TO, NOR SHALL HAVE THE EFFECT OF, CREATING ANY WARRANTIES OR REPRESENTATIONS FROM IBM (OR ITS SUPPLIERS OR LICENSORS), OR ALTERING THE TERMS AND CONDITIONS OF ANY AGREEMENT OR LICENSE GOVERNING THE USE OF IBM PRODUCTS OR SOFTWARE.

© Copyright International Business Machines Corporation 2010. All rights reserved.

13 © 2010 IBM Corporation