z/OS RRS Exploitation for IMS and the IMS e-business Connectors

Jack Yuan



© IBM Corporation 2002





To IMS restart/RRS expert, Jerry Zentner, who helped and encouraged me when it was really needed. I thank him from the bottom of my heart.









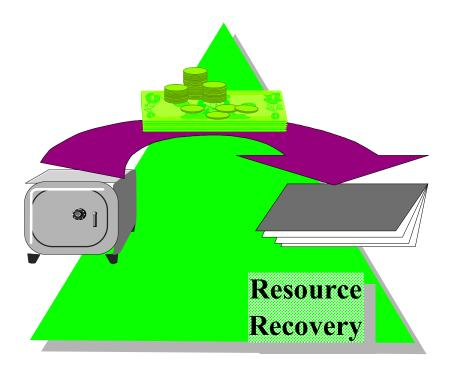
- Basic Concepts of z/OS Resource Recovery
- IMS OTMA and APPC Protected Transaction
- IMS Batch Support of RRS
- RRS Multisystem Cascaded Transactions
- IMS V8 OTMA/APPC Shared Queue exploitation
- IMS V8 RRS support for e-business connectors
- Considerations
- Summary



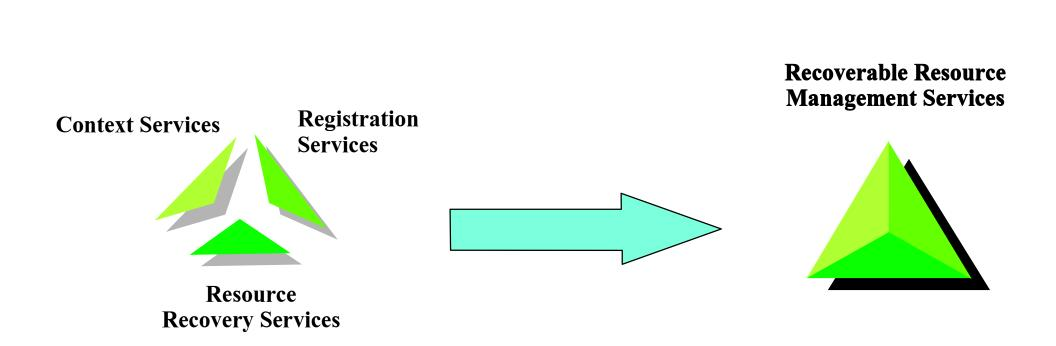




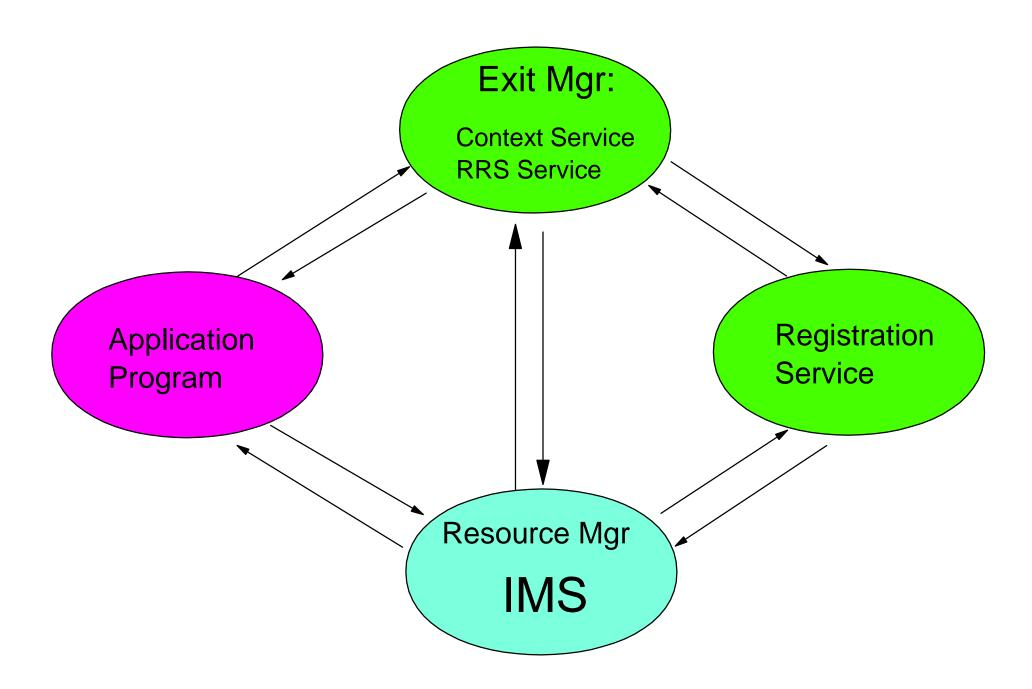
The z/OS Resource Recovery consists of the protocols and program interfaces that allow an application program to make consistent changes to multiple protected resources. (Protected resources are sometimes called recoverable resources.)



RRMS and RRS



z/OS Resource Recovery



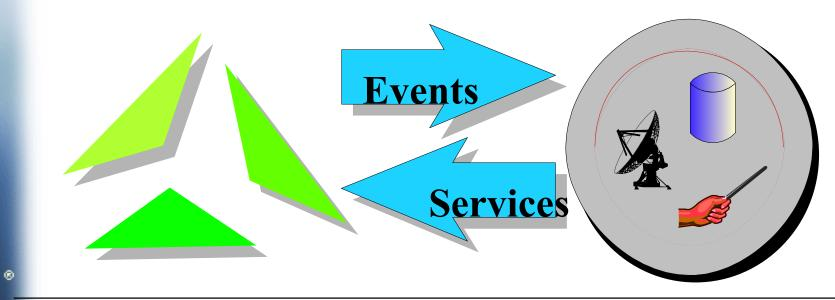
O Exit Managers - Providing Services to Resource Managers



e-business

Exit Managers,

- Context Service and Resource Recovery Services
- ► Provide **services** to RMs
- Inform RMs of events via exits

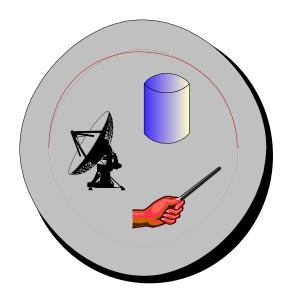








- All resource managers (RM):
 - Are authorized
 - Register with the system
 - Supply exit routines
 - Have a system unique name



- Additionally, RRS compliant resource managers:
 - ► Go through RRS restart processing
 - Have a Sysplex unique name
 - Respond to syncpoint events



Types of Resource Managers

There are 3 types of Resource Managers

Data Managers – DB2 DB, IMS DL1, VSAM



Communications Managers - APPC/PC, TRPC, MQ

Work Managers

- IMS TM, CICS TS, DB2 Stored Procedures

*Q*Registration Services - Connecting
RMs and EMs



e-business

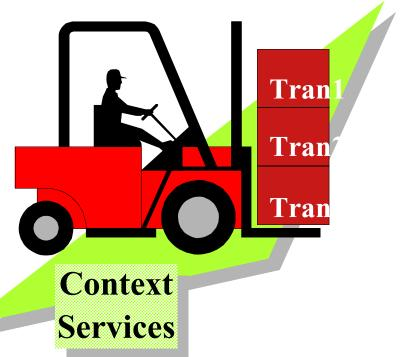
- Always available
 Is informed by EMs and RMs when they are available
- Informs EMs when RMs come and go
- Informs RMs when EMs come and go
- Provides global anchors for each





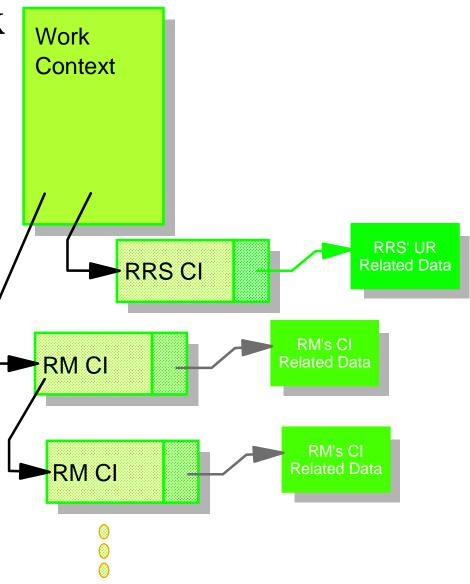
Context Services - Moving Transactions Around

Used by a Work Manager (WM) WM tells CS where the work request is running WMs tells CS when the work request moves **RMs are told by CS** when the work request is completed



Context Services - Basic Structures

The Context (or Work Context) is the base structure When a RM expresses interest in a Context, a CI is created for it. When **RRS** expresses interest in a context it gets a "special" CI Each CI has "user data" associated with it



There are Two Types of Contexts

Du Native Context	Private Context
Always associated with a TCB	Doesn't have to be associated with any TCB
Can never move	Can move from TCB to TCB even across spaces
Created on first reference	Explicitly created by WM
Ends when address space or TCB ends or when WM says to end it	End as Native, also when WM ends or unregisters, if unassociated
Context end cannot be stopped	WM can stop Context end

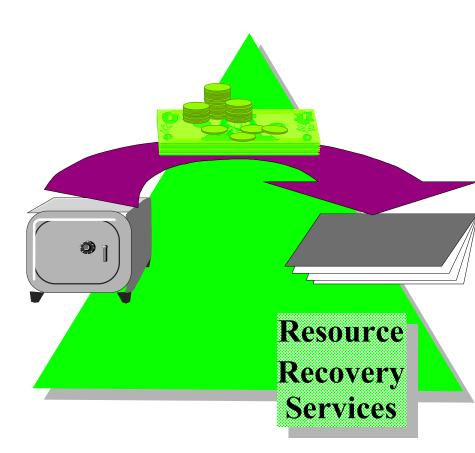
Resource Recovery Services - The Syncpoint Coordinator



e-business



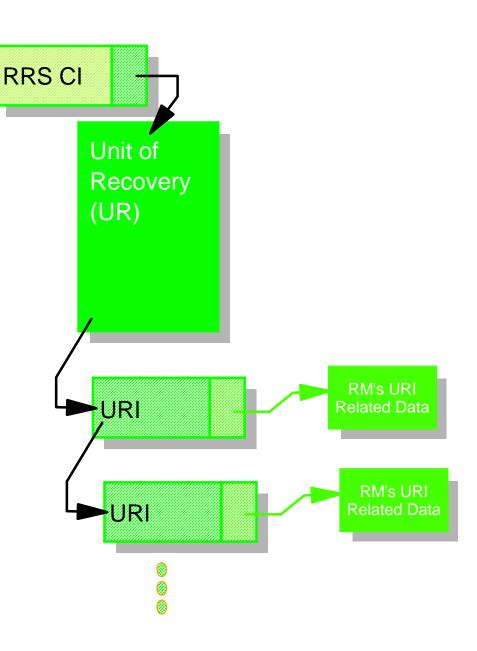
- Creates an association between a Unit of Recovery (UR) and a Work Context
- Preserves UR state across all failures



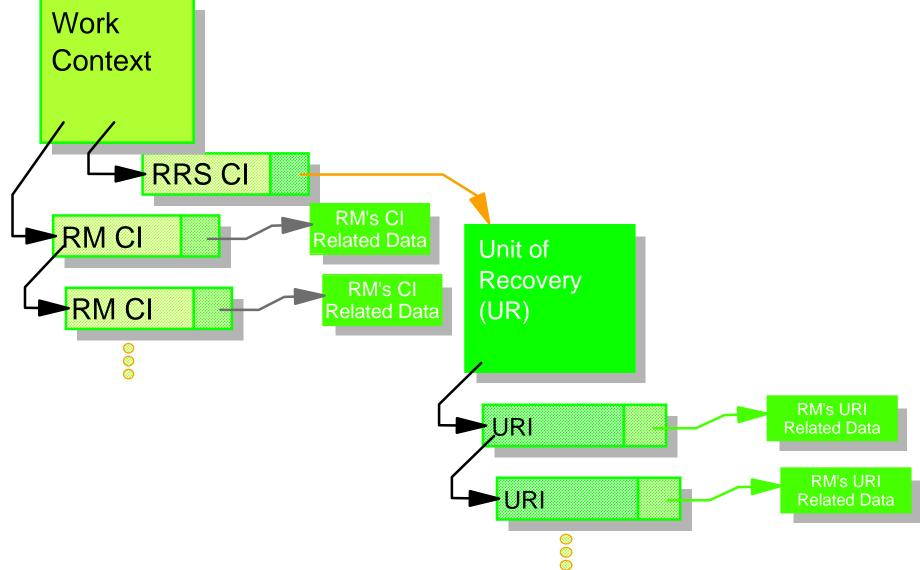


RRS - Basic Structures

The Unit of Recovery (UR) is the base structure Each time an RM expresses interest a new URI is created Each URI has persistent and **non-persistent** "user data" associated with it

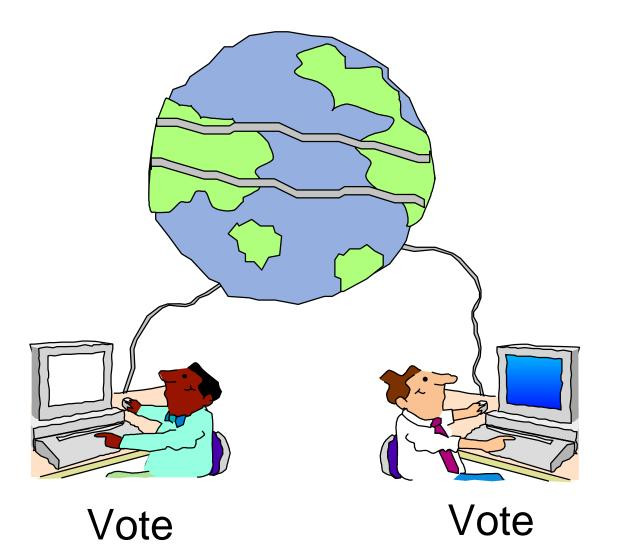


Context Services & RRS - Basic Structures Combined



Sync Point Processing:

Sync Point Phase 1 - "Prepare" : Each resourece manager votes Sync Point Phase 2 - "Commit" : Changes are committed











- ► Work changes in process
- IN-DOUBT
 - Work changes between phase 1 and phase 2
- = IN-COMMIT
 - Work changes are committed
- IN-BCKOUT
 - Work changes are backed out

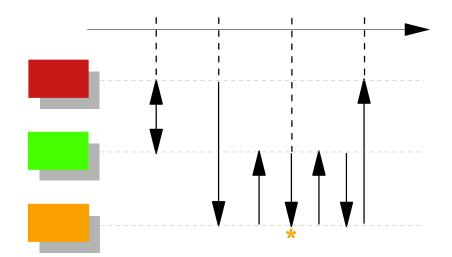






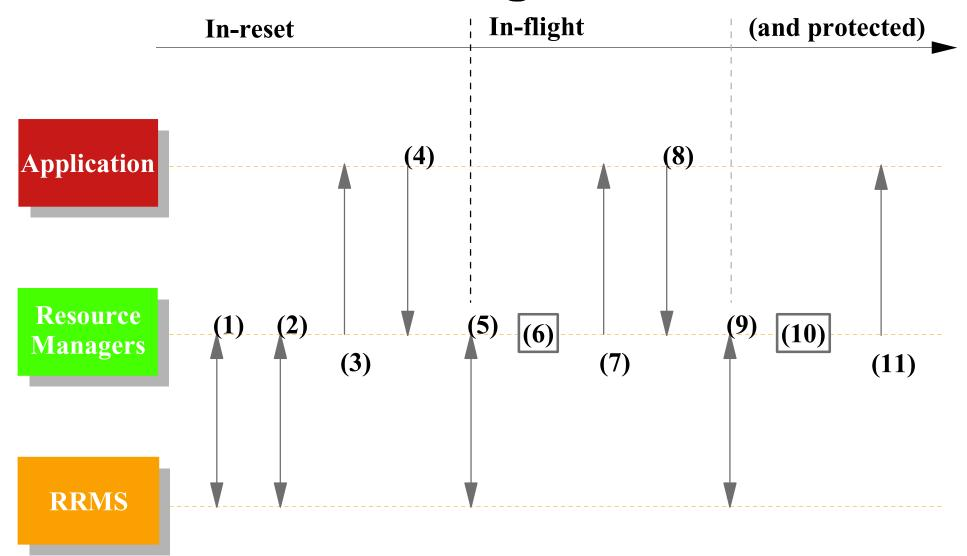






© IBM Corporation

Part 1 - The Application Makes Changes

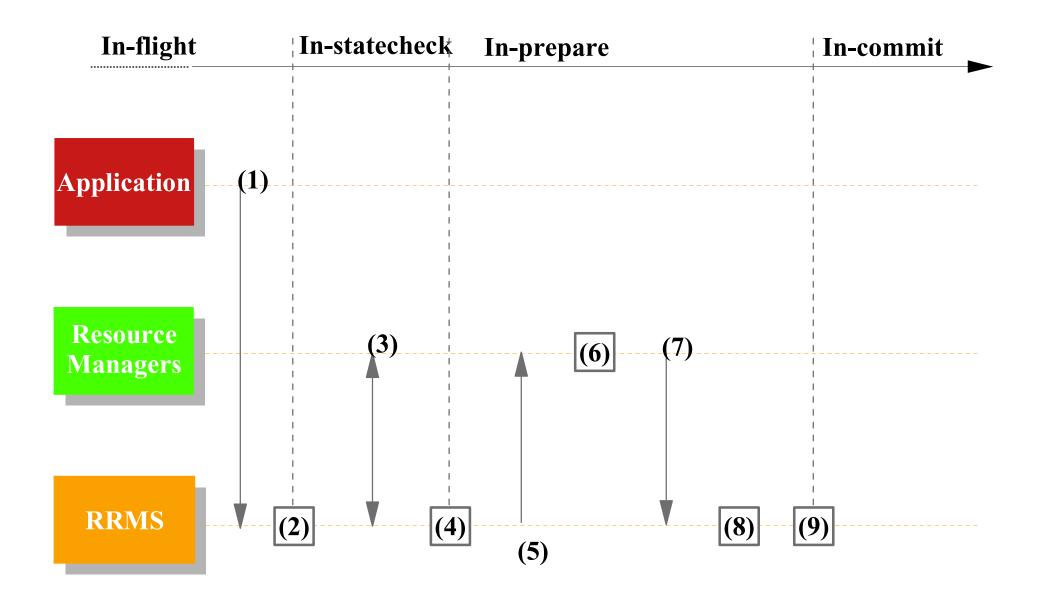


art 1 - The Application Makes Changes

- , Work Manager gets a private Context from Context Services.
- . Work Manager associates Context with a task (via CS).
- . Work Manager dispatches application.
- . Application makes read request to Data RM1.
- . RM1 expresses unprotected interest in UR, UR and URI1 for RM1 are created.
- . RM1 locks and reads data
- . RM1 returns to application.
- . Application makes write request to Data RM2.
- . RM2 expresses protected interest in UR, URI2 for RM2 is created.
- 0. RM2 locks data then makes and logs changes.
- 1. RM2 returns to application

Note: Steps 4,6-7 and 8,10-11 can be repeated.

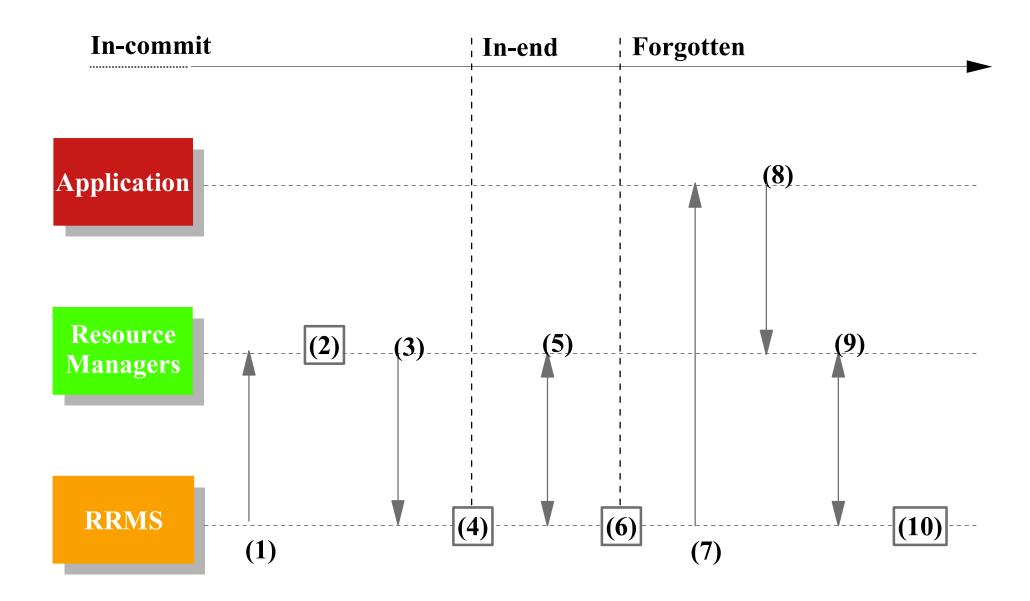
Part 2 - Syncpoint Processing Begins



art 2 - Syncpoint Processing Begins

- . Application requests all changes be committed.
- . RRS starts syncpoint process [In-statecheck begins].
- . RRS drives all RM's (optional) statecheck exits and they return.
- . [In-prepare begins] If any RM requested presume nothing protocols, RRS logs a PRP (prepare) record.
- . RRS drives All RM's (required) prepare exits.
- . RMs take prepare actions
- a. RM1 (read only) releases data locks.
- b. RM2 forces undo/redo records.
- . RMs return from prepare exits
- a. RM1 (read-only) votes forget. It is no longer involved in the UR.
- b. RM2 votes OK.
- . RRS determines overall result (in this case it is OK).
- . RRS logs a CMT (commit) record. This is the "Atomic Instant" [in-commit begins].

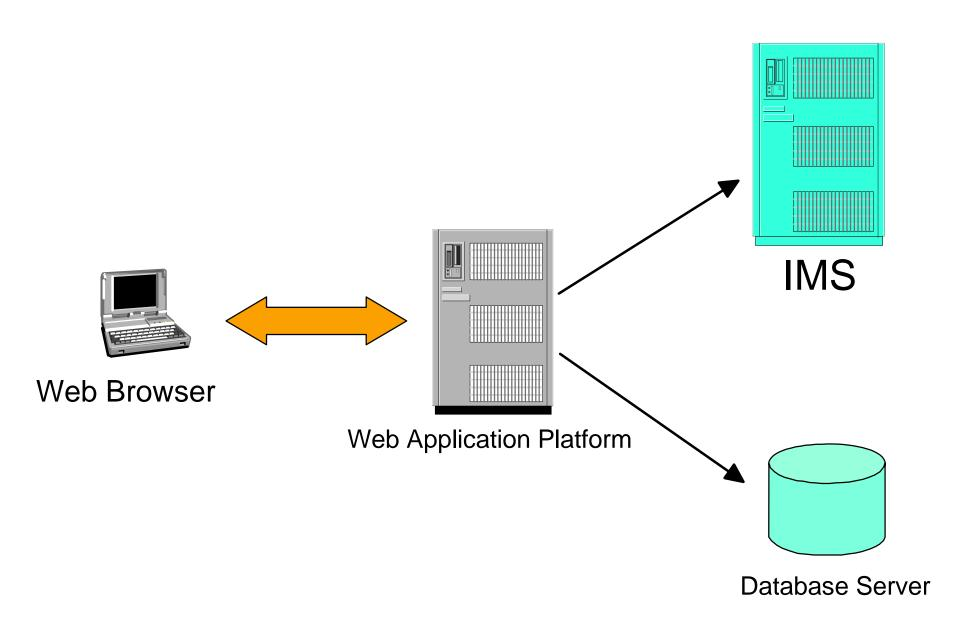
Part 3 - Committed and Forgotten



art 3 - Committed and Forgotten

- . RRS drives RM2's (required) commit exit. (RM1 has forgotten and so its exits are no longer driven).
- . RM2 takes commit action by releasing data locks. The changes are now visible to other work requests.
- . RM2 returns to RRS.
- . RRS begins end processing [in-end begins].
- . RRS drives RM2's (optional) end-UR exit and it returns.
- . UR processing is completed. RRS logically deletes the CMT record from the log.
- . RRS returns to the application informing it that the commit request completed successfully.
- . Application completes and returns to its Work Manager. . Work Manager ends the private Context.
- 0. Sometime later as part of log cleanup, RRS physically deletes the CMT record from the log

Extending the Enterprise with RRS



(e) IMS Connecting to RRS

e-business

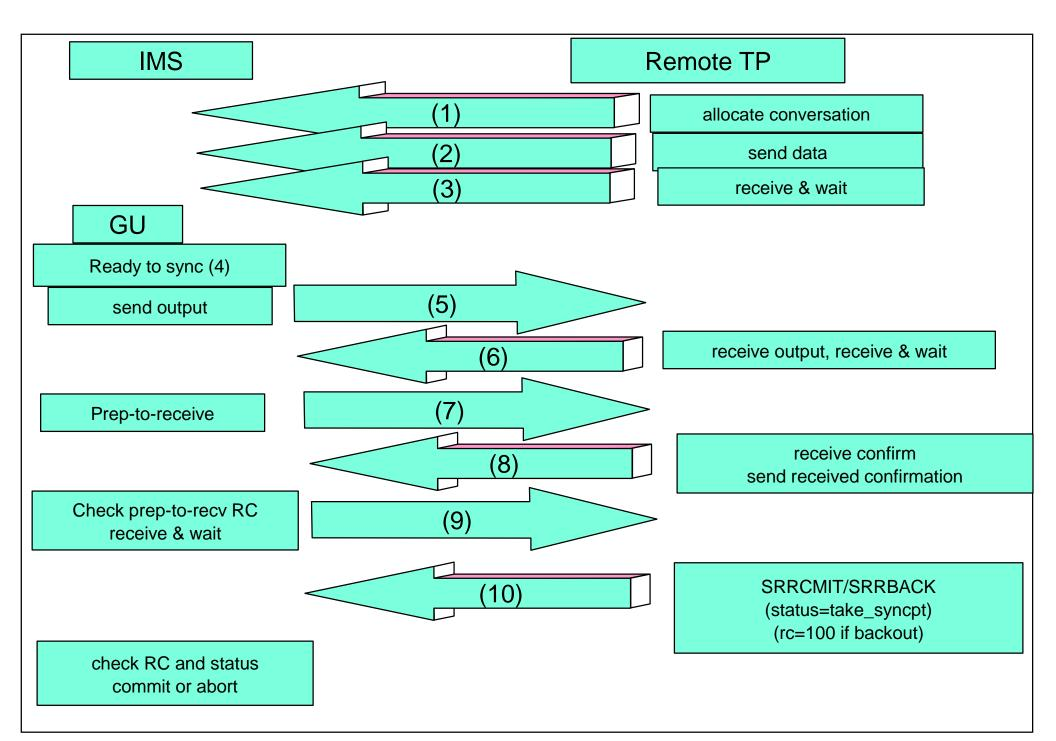




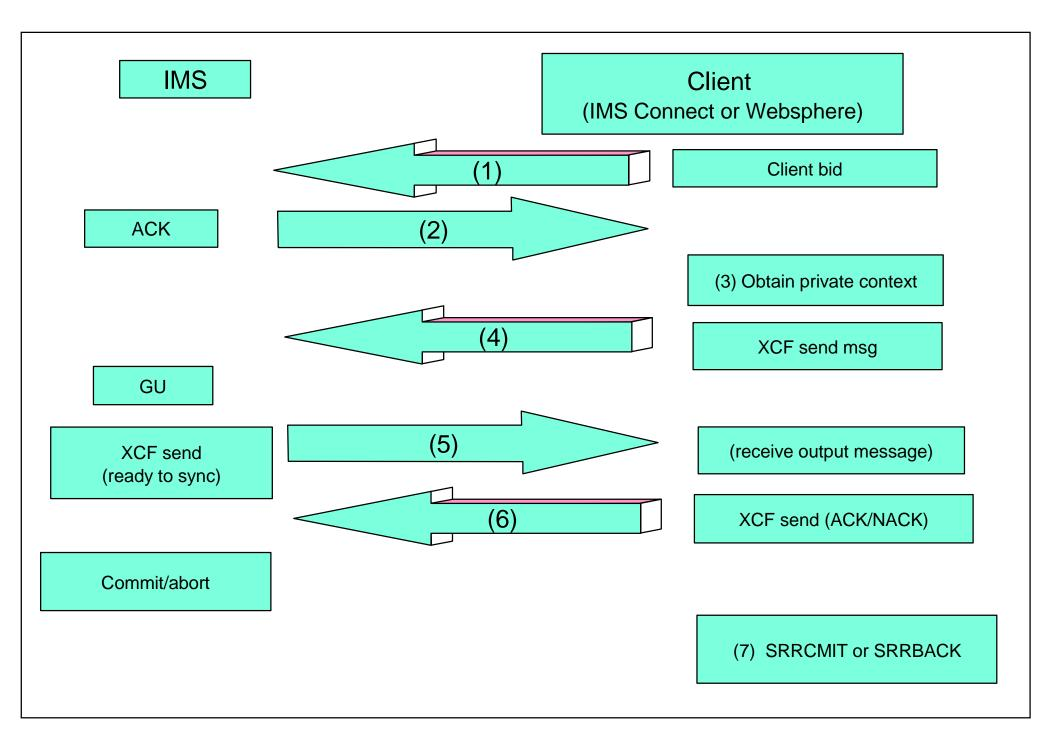
OTMA/APPC Synchronization Level (Sync_Level) None : synchronization not required Confirm : confirmation is required before the syncpoint SYNCPT: RRS coordinated two-phase commit flows



IMS-APPC/PC Conversation Flow



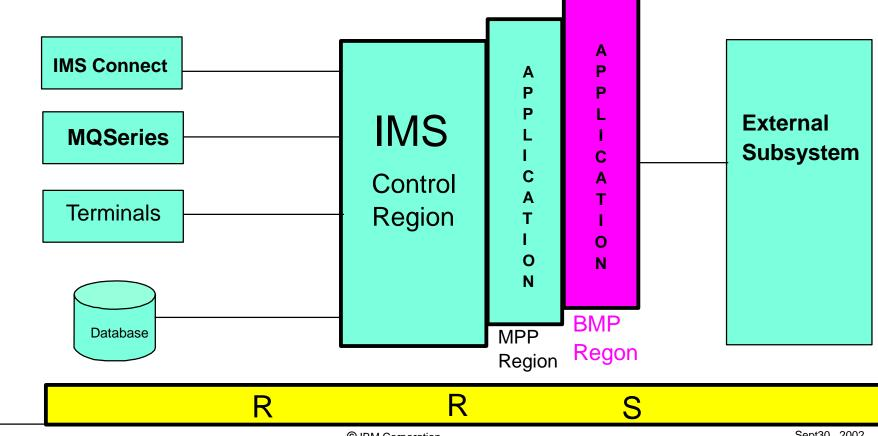
OTMA Conversation Flow



IMS Batch Support of RRS



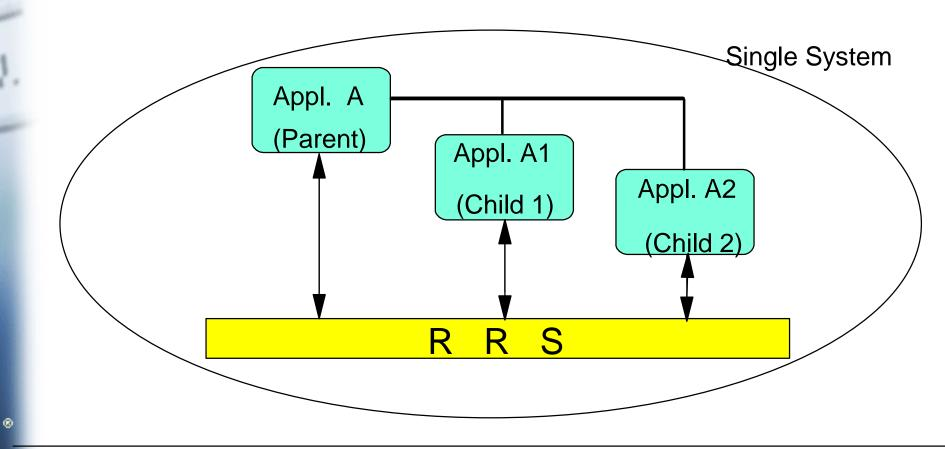
- V7 APAR PQ51895 supports the 2-phase commit process for batch application programs.
- Users have batch applications which can access and update the resources of more than one resource managers, like IMS or DB2.
- The "RRS=" in DBBBATCH and DLIBATCH can be used to activate or deactivate the function.



RRS Single-System Cascaded Transaction

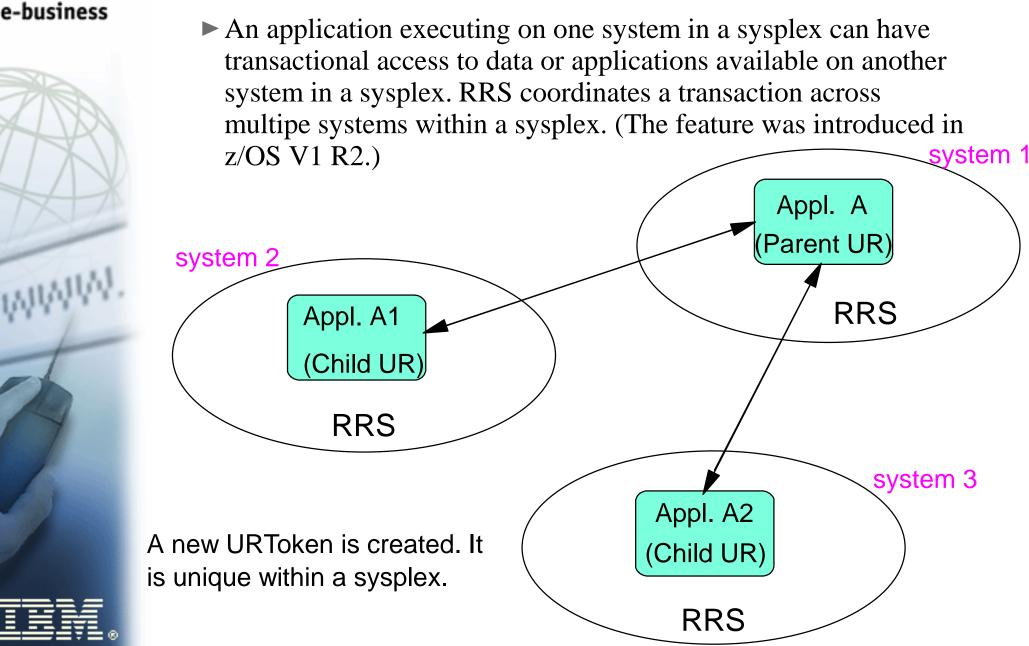


When a single work request needs to run multiple application parts in parallel, the application can create multiple threads each executing part of a cascaded transaction. All of the changes made by the separate applications can then be part of a single commit scope managed localy by RRS. (The feature was introduced in OS/390 V2 R9.)



RRS Multisystem Cascaded Transaction





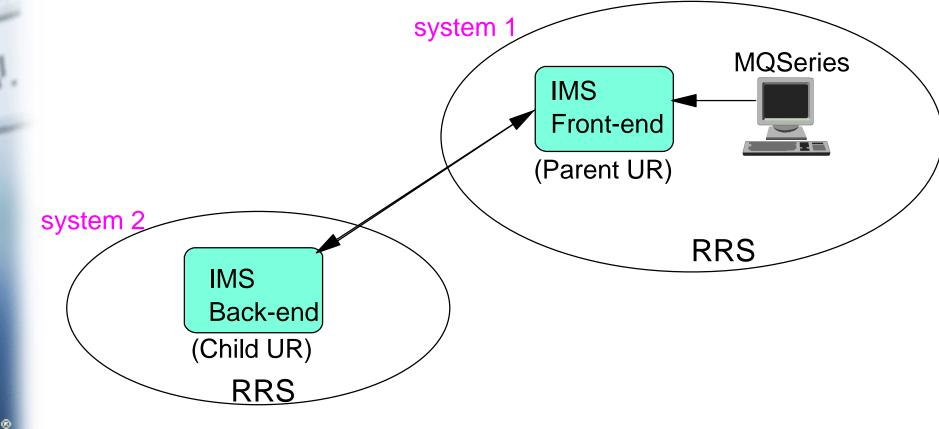
RRS Multisystem Cascaded Transaction application in IMS V8





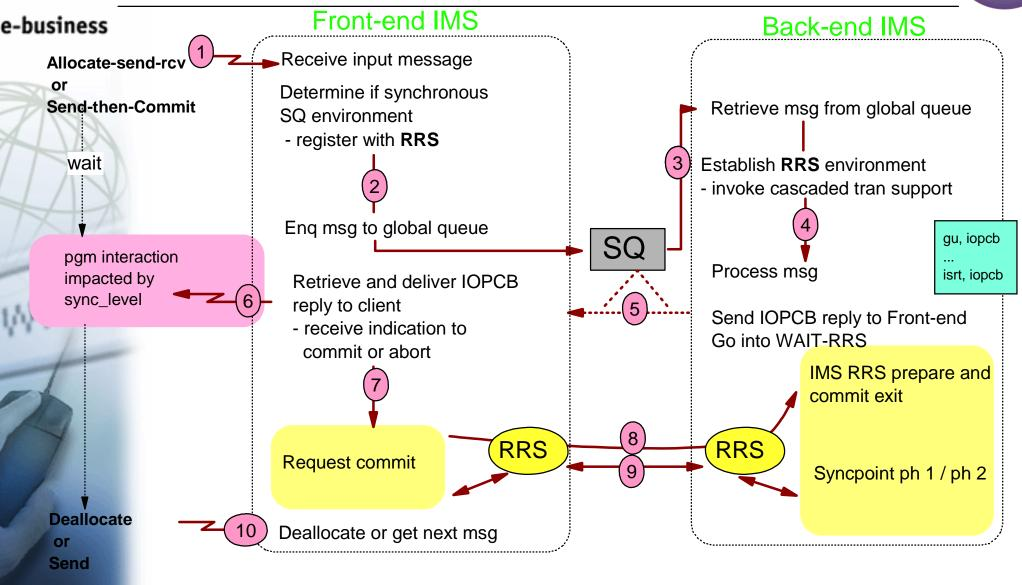
e-business

 IMS V8 Synchronous APPC and OTMA Shared Queues Enablement is one of RRS applications using RRS multisystem cascaded transaction feature. The new V8 APPC/OTMA function allows Synchronous APPC/OTMA workload to be distributed and executed on any of the IMS systems in the Shared Queues group.





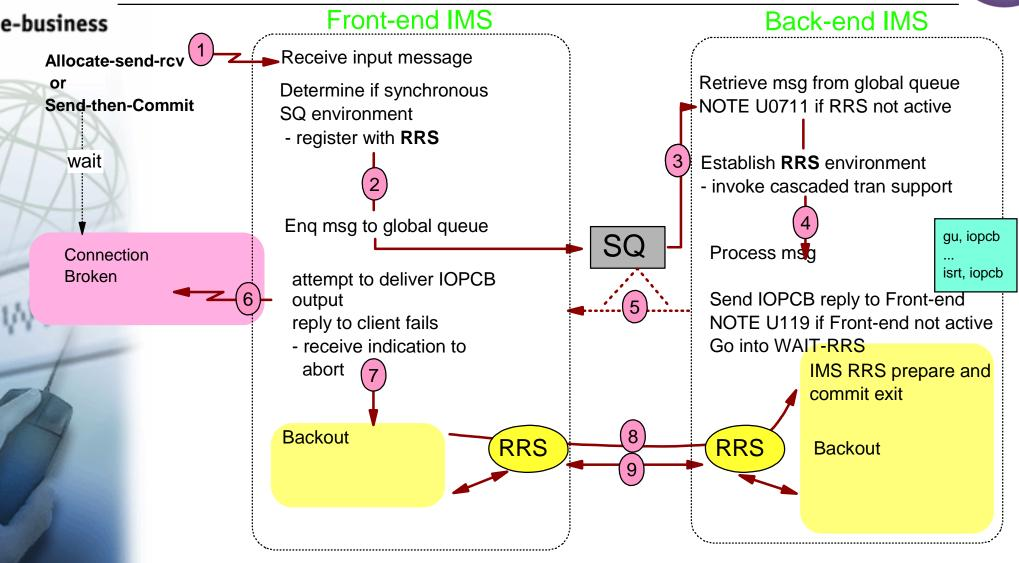
IMS OTMA/APPC Shared Queue with RRS cascaded transaction (commit flow)







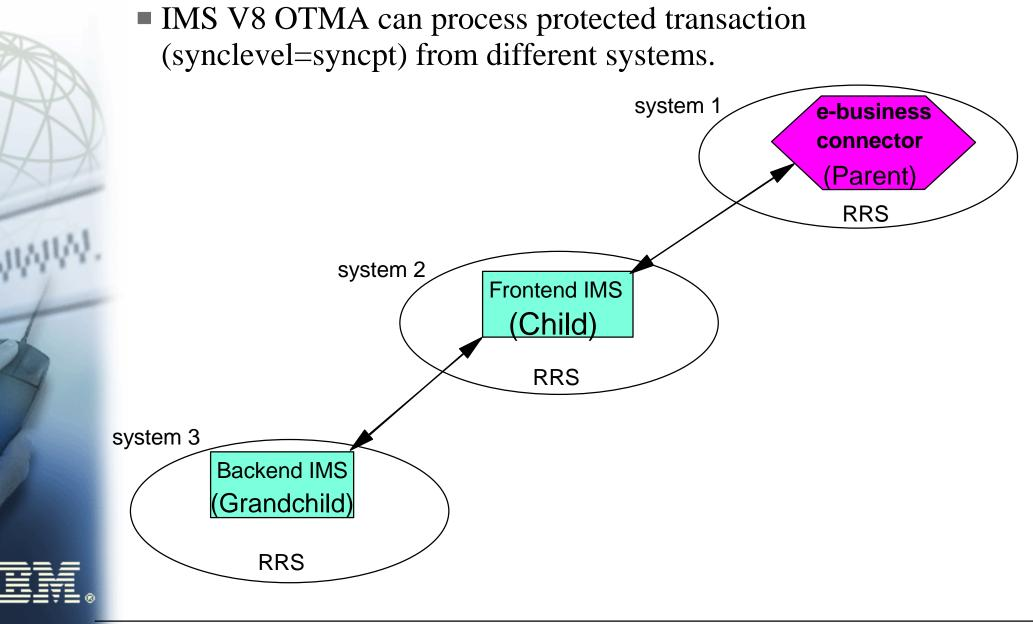
IMS OTMA/APPC Shared Queue with RRS cascaded transaction (backout flow)



RRS Multisystem Cascaded Transaction application for IMS e-business connectors



e-business



RRS Considerations for IMS Customers



e-business

- Performance will be impacted by using RRS
 - RRS logs many activities related to the RRS events and services.
 - RRS ARCHIVE logging is the major one. Customer can delete the ARCHIVE logstream.
- Waits due to RRS processing can occur in dependent regions on the IMS control region.

► Dump the RRS asid when they have a wait/hang

 ABENDU0711 could occur when a system error related to RRS is detected, even when the RRS is not used for the 2-phase commit.





RRS Diagnostic Info

e-business



- RRS CTRACE
 - ► Start by issuing 'TRACE CT,100M,ON,COMP=SYSRRS' or larger
 - -Rxx,OPTIONS=(EVENT(ALL))
 - ► Stop by issuing 'TRACE CT,OFF,COMP=SYSRRS'
- RRS Panel
 - ► look at the status of URs and RMs in ISPF
- IMS Logrecords (4098, 5615, 5616, and 67D0)
- IMS /DIS UOR command
 - ► Shows outstanding UORs that IMS knows about
- /TRA SET ON TABLE RRST command in a V8 SPE APAR
 - ► Trace abnormal RRS events in IMS
- Reference
 - ► MVS Programming: Resource Recovery GC28-1739
 - ► IMS FAST manual for ABENDU0711 return codes









• ABENDU0711:

- ► When U0711 is a pseuoabend
 - A type 67D0 logrecord will be cut
 - DFS554A will be issued
 - Application terminates, dependent region does not
 - In most cases, the trans and program will need to be restarted
- ► When U0711 is a stardard abend
 - A dump of dependent region or control region will be produced











- To disable/enable the RRS connection via a CTL region RRS= parm
 - ► PQ62874 for V7
 - ► PQ62873 for V8

To disable/enable the batch support for RRS

- ► PQ59157 for V7
- ► PQ51895 for V8





- e-business
- z/OS Resource Recovery allows an application program to make consistent changes to multiple protected resources.
 - OTMA/APPC synchronous synclevel = syncpt message, "protected transaction", is supported by using RRS.
 - IMS RRS= parm were introduced to disable/enable the RRS function for IMS.
 - IMS V8 OTMA/APPC synchronous messages (CM1) are allowed to be processed by any backend IMS using RRS.
 - IMS V8 OTMA will support protected transactions from different systems with RRS multisystem cascaded feature.



