IBM Software

Business Analytics Forum 2010

See The Future Of Decision Making

November 3-5, 2010 Gold Coast – QLD – Australia

Discover the Valuable Insights Hidden in Text Data

Eric Martin IBM Ö



Welcome

IIII S

Why this is Important to Know...

Text analytics helps uncover insights from people's words and use that insight to make better predictions about future outcomes.

SPSS makes it easier for customers to leverage this rich data source as part of their predictive analytics efforts.

Speaking to you today...

Eric Martin WW Predictive Analytics Solutions Leader IBM



Information Explosion

In volume. 15 petabytes

Amount of new information being generated every day, 8x more than the information in all U.S. libraries.

200 billion

More than 200 billion emails are sent every day.

988 exabytes

Amount of digital information that will exist in 2010—equivalent to a stack of books from the sun to Pluto and back.

In variety. 80%


New data growth that is unstructured content, generated largely by email, with increasing contribution by documents, images, video and audio.

30 billion

By 2010, up to 30 billion RFID tags will be produced globally, embedded into products, passports, buildings—even animals.

\$5.7 million

For every 1,000 knowledge workers it employs, a company loses \$5.7 million annually in time wasted reformatting information between applications.



Why Are We Here?

An organization's ability to learn, and translate that learning into action rapidly, is the ultimate competitive advantage.

-Jack Welch



Because people communicate with words, not numbers, it has become critical for information based businesses to be able to mine text for its meaning and to sort, analyze, and understand it in the same way that data has been tamed. In fact, the two basic types of information complement each other, with data supplying the "what" and text supplying the "why."




TextAnalytics:Software'sMissingPiece?



The Value in Unstructured Data

 "80-90% of information on the net and corporate networks is unstructured" - Goldman Sachs






Structured Data (10-40%) Unstructured Data (60-90%)

The Importance of Text

"While data mining analyzes the contents of relational databases, taking the data in each cell of the database as building blocks for finding the patterns, trends, and relationships within the database, it ignores the bulk of information that most organizations must understand, if they are to plan and make decisions, respond to customer demands, or mitigate risks."

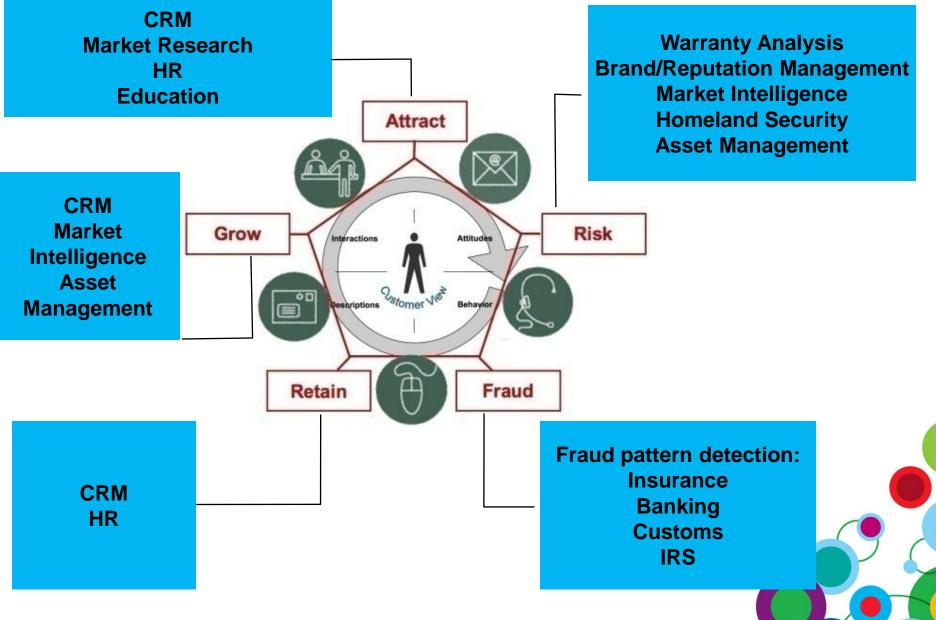






j)Cj

SPSS Text Analytics Business Applications



Ś

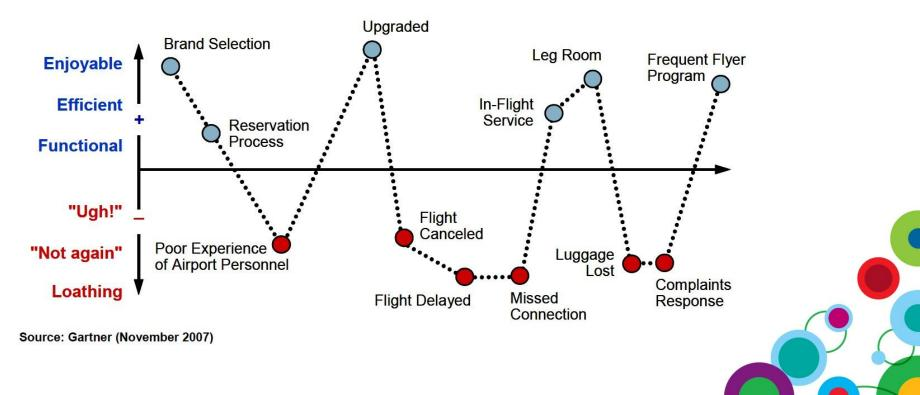
Types of Analysis

- Typical analysis (reporting)
 - Measure. Compare. Report. Study.
 - Point-in-time analysis and progress dashboards
- Predictive analytics/data mining
 - Algorithms automatically "learn" significant patterns
 - Models make predictions for current/new cases
 - Insight delivered to drive better business decisions
- Adding text as a new dimension
 - Extracting usable knowledge from unstructured text data, through identification of core concepts and sentiment
 - Unlocking insights and connections between concepts and sentiment within text data
 - Increasing model accuracy ("lift")



Moment of Truth

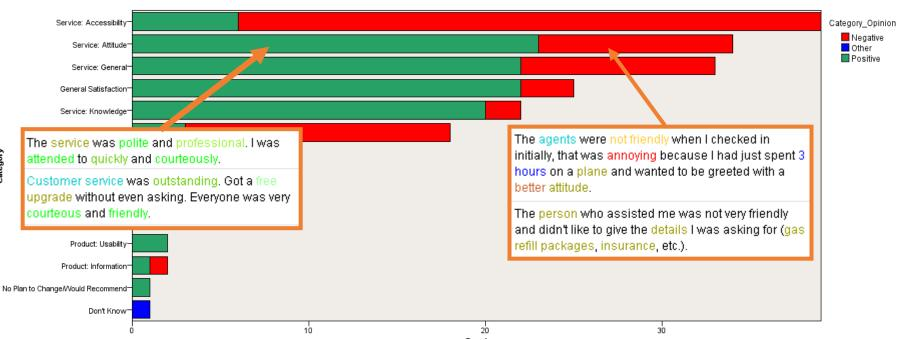
 At every customer interaction touchpoint, there is at least one "moment of truth"—an interaction that can disproportionately positively or negatively affect the customer experience



Ö

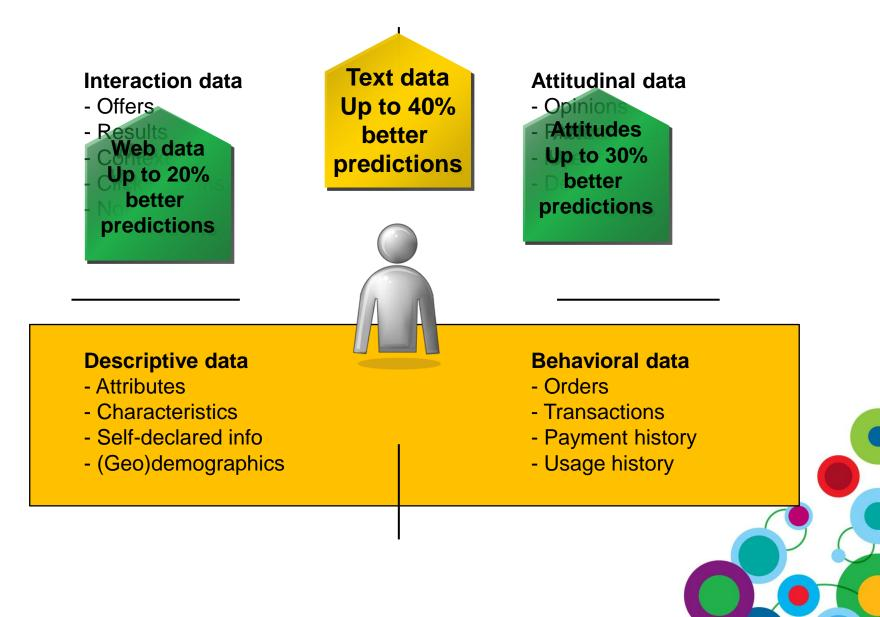
Sentiment Analysis

Comments regarding customer experience:



Sentiment Analysis enables organizations to categorize a person's own words based on semantic relationships between *business issues* and *customer opinions*

More Data Creates Better Predictions



Two Approaches

Core Capabilities

- ✓ Structure the unstructured
- Explore linkages and associations
- ✓ Sentiment analysis
- ✓ Integrate into analytics

IBM SPSS Text Analytics for Surveys

3

IBM SPSS Modeler Premium



- Open-ended comments in surveys
- Categorize captured text for analysis
- Link text to structured survey data
- Ad-hoc analysis and hypothesis testing

- Operational data, files, Web 2.0
- Create text models
- Combine with structured operational data
- Apply predictive modeling techniques
- Increase modeling accuracy

Introducing IBM SPSS Modeler 14.1

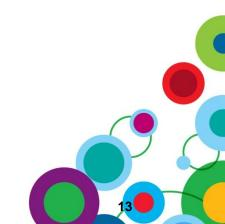
Two Editions

IBM SPSS Modeler Professional

- Data access and transformation
- Automatic data preparation
- Modelling algorithms
- Automatic model generation
- Output and visualization

IBM SPSS Modeler Premium

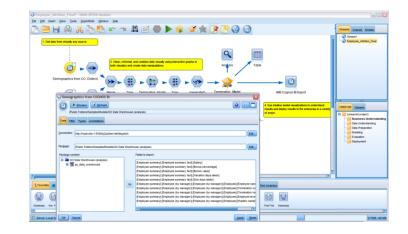
- All of the above PLUS
- Interactive text mining workbench

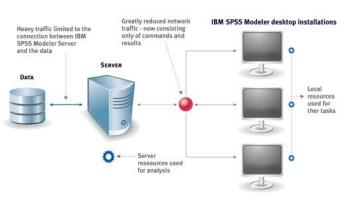


IBM SPSS Modeler Deployment Options

Client (Desktop)

- Access local files
- Connect to operational databases
- ✤Connect to Cognos BI
- Processing performed on local installation






Client/Server

- Data operations/processing on server
- In-database data mining
- SQL pushback
- Modeler Batch
- SuSE Linux Enterprise Server 10 (zLinux)
- Inclusion in Smart Analytics System for Power (AIX) (Professional only)



What's New in Text

- New industry-specific text analysis packages (TAPs)
- Ability to build and re-use hierarchical category structures
- User-friendly text-rule editor with simulation
- (for English) New semantic network for better classification results
- Ability to import and export pre-built categories for unstructured text easier
- Faster extraction built to handle large unstructured datasets
- All supported languages within the same product: Dutch, English, French, German, Italian, Japanese, Portuguese, Spanish.





Ö

How Text Analytics Leverages Predictive Analytics...

Summary

- Modeler brings repeatability to ongoing decision making with predictive modeling.
- Ability to leverage structured and unstructured data provides the most accurate predictive insight
- IBM SPSS Modeler
 - Provides ability to use predictive intelligence in decisions across all levels of the organization – strategic, operational and tactical
 - Provides insight into the factors that drive outcomes and the relationships therein to better mitigate risk and drive improvements
 - Intuitive visual interface, automation and simplified graphical views
 - Offers high performance, rich feature/functionality and integration
 - An open, platform agnostic architecture that "snaps into" any existing IT environment

Summary

IBM SPSS Modeler puts "predictive" into Predictive Analytics

Modeler Professional is a data mining workbench for the analysis of structured numerical data to model outcomes and make predictions that inform business decisions with predictive intelligence Modeler Premium allows organizations to tap into the predictive intelligence held in all forms of data. Modeler Premium goes beyond the analysis of **structured** numerical data alone and includes information from unstructured data such as web activity, blog content, customer feedback, e-mails, articles, and more to create the most accurate predictive models possible.






Additional Resources

<u>IBM SPSS Modeler</u> on <u>www.</u>ibm.com

- <u>http://www.ibm.com/software/analytics/spss/products/modeler/</u>
- NEW & Updated Collateral
 - IBM SPSS Modeler Professional Spec Sheet
 - IBM SPSS Modeler Premium Spec Sheet
 - IBM SPSS Modeler and IBM Cognos 8 Business Intelligence Brochure
 - IBM SPSS Modeler and IBM InfoSphere Warehouse Brochure
- Questions about this presentation:
 - Eric Martin, eric.martin@fr.ibm.com





WIN an Apple iPad

Please remember to complete your session evaluation online at the Communication Station or point your Smart Phone browser to:

www.spss.com/goldcoast



For a chance to win an Apple® iPad

Disclaimer

© Copyright IBM Corporation 2010. All rights reserved.

U.S. Government Users Restricted Rights - Use, duplication or disclosure restricted by GSA ADP Schedule Contract with IBM Corp.

THE INFORMATION CONTAINED IN THIS PRESENTATION IS PROVIDED FOR INFORMATIONAL PURPOSES ONLY. WHILE EFFORTS WERE MADE TO VERIFY THE COMPLETENESS AND ACCURACY OF THE INFORMATION CONTAINED IN THIS PRESENTATION, IT IS PROVIDED "AS IS" WITHOUT WARRANTY OF ANY KIND, EXPRESS OR IMPLIED. IN ADDITION, THIS INFORMATION IS BASED ON IBM'S CURRENT PRODUCT PLANS AND STRATEGY, WHICH ARE SUBJECT TO CHANGE BY IBM WITHOUT NOTICE. IBM SHALL NOT BE RESPONSIBLE FOR ANY DAMAGES ARISING OUT OF THE USE OF, OR OTHERWISE RELATED TO, THIS PRESENTATION OR ANY OTHER DOCUMENTATION. NOTHING CONTAINED IN THIS PRESENTATION IS INTENDED TO, NOR SHALL HAVE THE EFFECT OF, CREATING ANY WARRANTIES OR REPRESENTATIONS FROM IBM (OR ITS SUPPLIERS OR LICENSORS), OR ALTERING THE TERMS AND CONDITIONS OF ANY AGREEMENT OR LICENSE GOVERNING THE USE OF IBM PRODUCTS AND/OR SOFTWARE.

IBM, the IBM logo, ibm.com, IBM Cognos 8, IBM InfoSphere, IBM SPSS Modeler, IBM SPSS Statistics, and IBM SPSS Collaboration and Deployment Services are trademarks or registered trademarks of International Business Machines Corporation in the United States, other countries, or both. If these and other IBM trademarked terms are marked on their first occurrence in this information with a trademark symbol (® or ™), these symbols indicate U.S. registered or common law trademarks owned by IBM at the time this information was published. Such trademarks may also be registered or common law trademarks in other countries. A current list of IBM trademarks is available on the Web at "Copyright and trademark information" at <u>www.ibm.com/legal/copytrade.shtml</u>

Other company, product, or service names may be trademarks or service marks of others.



APPENDIX


New IBM SPSS Modeler Premium Feature



Hierarchical Category

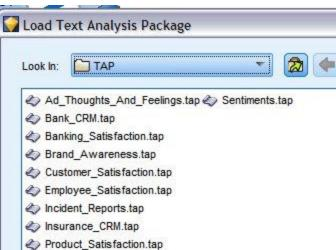
- More accurate and more detailed classification through hierarchical categories
- Hierarchical categories can be build as part of normal extraction and classification process
- Users can modify and refine the hierarchies to better suit the level of detail they want to capture
- Can use the top level or the detail or select detail in text models

Category	Descriptors
- All Documents	
🖨 😭 Technical Features	
- 🖰 Battery	
- 🖰 Storage Capacity	1
🔄 💾 Sound Quality	
😑 😭 Comfort	
- 🚔 Ease of Use	
- 🝵 Portability	
- 👮 Size	
🛄 😁 Weight	



Industry-Specific Text Templates and Text Analysis Packages

- Easier and more accurate text extraction and classification
- New semantic network
 - English-only
 - Supports hundreds of general themes and topics such as health, entertainment and politics
 - Makes classification results more accurate



Please choose the resource template to load:						
Template	Owner	Version	Date	Annotati	TLA	Lang /
Basic Resources (Dutch)	jmh	1	2009-12			Dutch
Opinions (Dutch)	jmh	1	2009-12		-1-	Dutch
Ads Opinions (English)	jmh	1	2009-12		-1-	English
Bank CRM (English)	jmh	1	2009-12		-1-	English
Bank Satisfaction Opinio	jmh	1	2009-12		-1-	English
Basic Resources (English)	jmh	1	2009-12		-1-	English
CRM (English)	jmh	1	2009-12		-1-	English
Customer Satisfaction O	jmh	1	2009-12		-1-	English
Employee Satisfaction 0	jmh	1	2009-12		-1-	English
Gene Ontology (English)	jmh	1	2009-12		-1-	English
Genomics (English)	jmh	1	2009-11		-1-	English
Insurance CRM (English)	jmh	1	2009-12		-1-	English
T (English)	jmh	1	2009-12		-1-	English
Market Intelligence (Engli	jmh	1	2009-12		-1-	English
MeSH (English)	jmh	1	2009-12			English
Opinions (English)	jmh	1	2009-12		-1-	English
Product Satisfaction Opin	jmh	1	2009-12		-1-	English
Security Intelligence (Eng	jmh	1	2009-10		-1-	English
Basic Resources (French)	jmh	1	2009-12		-1-	French
Opinions (French)	jmh	1	2009-12		-1-	French
Security Intelligence (Fre	jmh	1	2009-11		-1-	French
Basic Resources (Germa	jmh	1	2009-12			German
Opinions (German)	jmh	1	2009-12		-1-	German
Basic Resources (Italian)	jmh	1	2009-12		-1-	Italian
Basic Resources (Italian) Basic Resources (Portug	jmn jmh	1	2009-12			Portugi

Ö

Help

Cancel

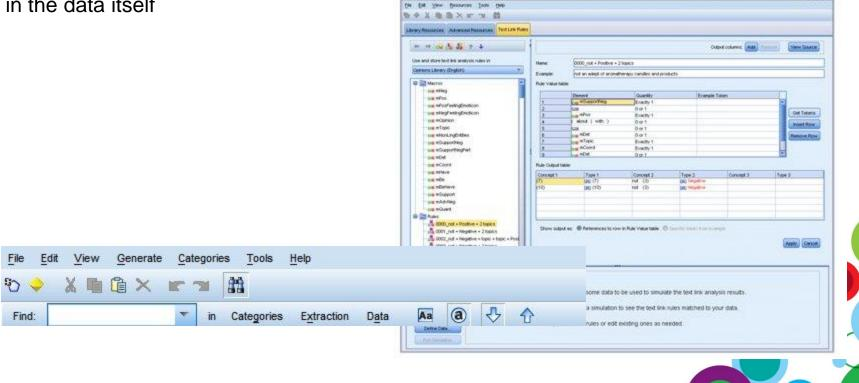
OK

Show only templates for licensed language(s)

Import... Export...

User-Friendly Text Link Rule Editor

- Create, modify and test text rules for better sentiment of facts and events analysis
- Simulate rules on a sub-set of the text to make sure it is generating the right results
- New toolbar option makes it easier to find text strings in categories, extraction results or in the data itself



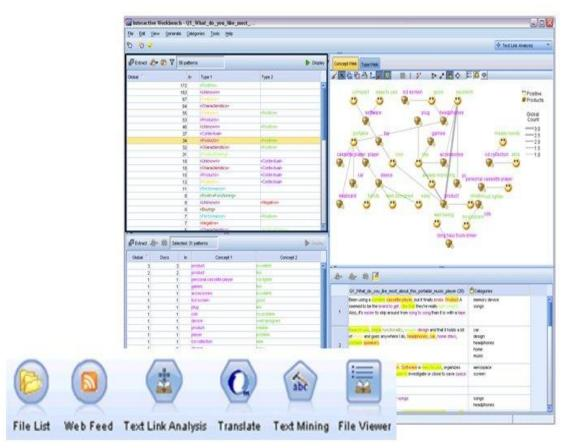
PASW Text Analytics Template Edito

ð M

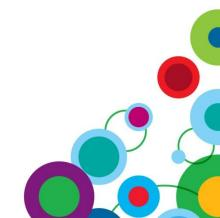
616

.....

New Look and Feel Reinforces Consistency Across Portfolio



New Text Mining Interface



Ö



Wizard-Based Import and Export

- Wizard-based import for pre-existing category structures, including hierarchies
- Import annotations and keywords
- Export to Excel from interactive session, including hierarchies

B Technical Feature

Magort Predefined C	iategories Wizard 🛛 🕅
Import Steps:	File Format
Choose Data File	Choose the format in which the categories are structured. Choose "Automatic" if you want the wizard to choose for you.
Choose File Format	Attempt to auto-detect format O Flat list format: no subcategories (Detects most common structures)
Review Content Settings	
Define & Preview Output	
	Indented format: indentation denotes hierarchy O Compact format: code level value denotes hierarchy
	1 300000 2 VYYY 2 3 </td

1	Technical Features			
	10	Battery	any positive comment about battery life	
		_long-lasting		
		Storage Capacity		
	12	Sound Quality	any positive comment about sound and quali	gà
2	Comfort			
	20	Ease of Use	any positive comment indicating that the dev	rice is easy to use
	21	Portability	any positive comment indicating that the dev	rice is portable
		_handy		
	22	Size	any positive comment related to size, such a	as small
		Category	Extend 🗙 💽 🔪 🖰	Descriptors
			🖡 Extend 🗙 📴 💽 📐 😁	Descriptors
				Descriptors
		Category		Descriptors
		Category All Docum	nents	Descriptors
		Category All Docum	nents tegorized	Descriptors
		Category All Docum	nents tegorized fechnical Features	1
		Category All Docum	nents tegorized fechnical Features	1
		Category Category Category Cunca Cun	nents tegorized fechnical Features Battery Storage Capacity	1
		Category - All Docum - Unca - Unca - 1 - 1	nents tegorized fechnical Features Battery Storage Capacity Sound Quality	1 1 1 0 0
		Category - All Docum - Unca - Unca - 1 - 1	nents tegorized rechnical Features Battery Storage Capacity Sound Quality Comfort	1 1 1 0 0
		Category - All Docum - Unca - Unca - 1 - 1	hents tegorized fechnical Features Battery Storage Capacity Sound Quality Comfort Ease of Use	1



Japanese Extractor

- Enable customers working with Japanese text to leverage full capabilities of Modeler Premium
- Japanese text templates and text analysis packages available

	209397970		-	
	Fカチゴリ Vieb の制		1,000	
ABMEFEA	メントルコードのカ	テゴリを表示		
9-2146062	93VEam			
9-9 146961	573VCF4AX3		122-1956	FRAKLA
	ンモブトリアコピー:	コンモフトとパ	9-5-F	
10+208203				
	#16x-236-	コンセプトとイ	9-2-	





