

Leveraging z/OS Communications Server Application Transparent Transport Layer Security (AT-TLS) for a Lower Cost and More Rapid TLS Deployment

> SHARE Session 12775 February 5, 2013 Lin Overby – overbylh@us.ibm.com z/OS Communications Server

Trademarks, notices, and disclaimers

The following terms are trademarks or registered trademarks of International Business Machines Corporation in the United States or other countries or both:

 Advanced Peer-to-Peer Networking® AIX® alphaWorks® AnyNet® AS/400® BladeCenter® Candle® CICS® DataPower® DB2 Connect DB2® DRDA® e-business on demand® e-business (logo) e business(logo)® ESCON® FICON® 	 GDDM® GDPS® Geographically Dispersed Parallel Sysplex HiperSockets HPR Channel Connectivity HyperSwap i5/OS (logo) i5/OS® IBM eServer IBM (logo)® IBM 2Enterprise™ System IMS InfiniBand ® IP PrintWay IPDS iSeries LANDP® 	 Language Environment® MQSeries® MVS NetView® OMEGAMON® Open Power OpenPower Operating System/2® Operating System/400® OS/2® OS/390® OS/400@ Parallel Sysplex® POWER® POWER® POWER7® PowerVM PR/SM pSeries® RACF® 	 Rational Suite® Rational® Redbooks Redbooks (logo) Sysplex Timer® System i5 System x® System z® System z10 Tivoli (logo)® Tivoli® VTAM® WebSphere® xSeries® z9® z10 BC z10 EC 	 zEnterprise zSeries® z/Architecture z/OS® z/VM® z/VSE * All other products may be trademarks or registered trademarks of their respective companies.
	arks or registered trademarks of Intern ript, and the PostScript logo are either red			

- Cell Broadband Engine is a trademark of Sony Computer Entertainment, Inc. in the United States, other countries, or both and is used under license there from.
- Java and all Java-based trademarks are trademarks of Sun Microsystems. Inc. in the United States, other countries, or both.
- Microsoft, Windows, Windows NT, and the Windows logo are trademarks of Microsoft Corporation in the United States, other countries, or both.
- InfiniBand is a trademark and service mark of the InfiniBand Trade Association.
- Intel, Intel logo, Intel Inside, Intel Inside logo, Intel Centrino, Intel Centrino logo, Celeron, Intel Xeon, Intel SpeedStep, Itanium, and Pentium are trademarks or registered trademarks of Intel Corporation or its subsidiaries in the United States and other countries.
- UNIX is a registered trademark of The Open Group in the United States and other countries.
- Linux is a registered trademark of Linus Torvalds in the United States, other countries, or both.
- ITIL is a registered trademark, and a registered community trademark of the Office of Government Commerce, and is registered in the U.S. Patent and Trademark Office.
- IT Infrastructure Library is a registered trademark of the Central Computer and Telecommunications Agency, which is now part of the Office of Government Commerce.

Notes:

- Performance is in Internal Throughput Rate (ITR) ratio based on measurements and projections using standard IBM benchmarks in a controlled environment. The actual throughput that any user will experience will vary depending upon considerations such as the amount of multiprogramming in the user's job stream, the I/O configuration, the storage configuration, and the workload processed. Therefore, no assurance can be given that an individual user will achieve throughput improvements equivalent to the performance ratios stated here.
- IBM hardware products are manufactured from new parts, or new and serviceable used parts. Regardless, our warranty terms apply.
- All customer examples cited or described in this presentation are presented as illustrations of the manner in which some customers have used IBM products and the results they may have achieved. Actual environmental costs and performance characteristics will vary depending on individual customer configurations and conditions.
- This publication was produced in the United States. IBM may not offer the products, services or features discussed in this document in other countries, and the information may be subject to change without notice. Consult your local IBM business contact for information on the product or services available in your area.
- · All statements regarding IBM's future direction and intent are subject to change or withdrawal without notice, and represent goals and objectives only.
- Information about non-IBM products is obtained from the manufacturers of those products or their published announcements. IBM has not tested those products and cannot confirm the performance, compatibility, or any other claims related to non-IBM products. Questions on the capabilities of non-IBM products should be addressed to the suppliers of those products.
- Prices subject to change without notice. Contact your IBM representative or Business Partner for the most current pricing in your geography.

Refer to www.ibm.com/legal/us for further legal information.

Page 2

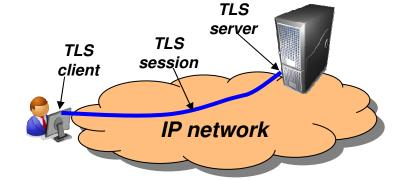


Agenda

- SSL/TLS Overview
- What is AT-TLS?
- Why use AT-TLS?
- How does AT-TLS work?
- Configuring AT-TLS

Transport Layer Security (TLS/SSL) overview

- Transport Layer Security (TLS) is defined by the IETF **
 - Based on Secure Sockets Layer (SSL)
 - TLS defines SSL as a version of TLS for compatibility
- Provides secure connectivity two TLS security session endpoints
 - TLS session
- Full application payload encryption and data authentication / integrity
- TLS security session endpoint plays either a client or server role
- Session endpoint authentication typically via X.509 certificates
 - Server authentication required
 - Client authentication optional (mutual authentication)



Full application payload encryption

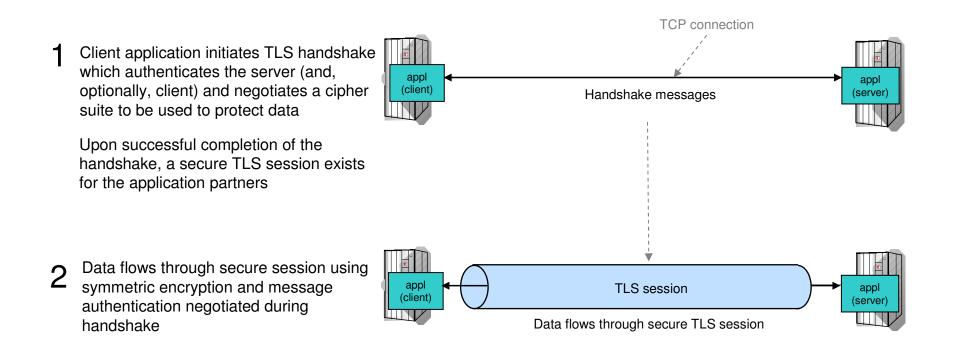
TLS/SSL	SrcIP	DestIP	SrcPort	DestPort	Data
encryption:	192.168.100.1	192.168.1.1	50002	443	@%\$#*&&^^!:"J)*GVM><

** For our purposes, SSL and TLS are equivalent and one term implies the other



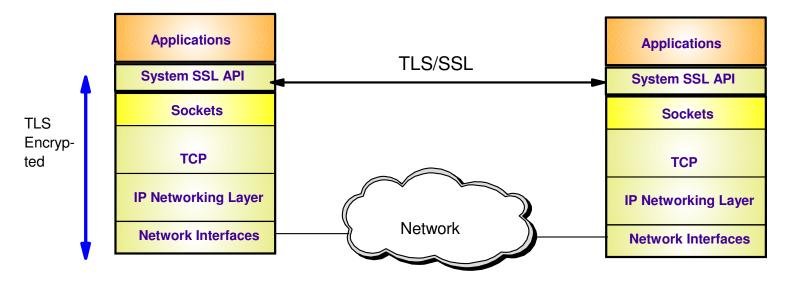


TLS/SSL protocol basics



Transport Layer Security enablement





- TLS traditionally provides security services as a socket layer service
 - TLS requires reliable transport layer,
 - Typically TCP (but architecturally doesn't have to be TCP)
 - UDP applications cannot be enabled with traditional TLS
 - There is now a TLS variant called Datagram Transport Layer Security (DTLS) which is defined by the IETF for unreliable transports
- On z/OS, System SSL (a component of z/OS Cryptographic Services) provides an API library for TLS-enabling your C and C++ applications
- Java Secure Sockets Extension (JSSE) provides libraries to enable TLS support for Java applications
 - However, there is an easier way...
 - ... Application Transparent TLS!

z/OS Application Transparent TLS overview



Stack-based TLS AT-TLS policy - TLS process performed in TCP layer (via System SSL) administrator without requiring any application change (transparent) usina Configuration AT-TLS policy specifies which TCP traffic is to be TLS AT-TLS Assistant protected based on a variety of criteria policy • Local address, port z/OS userid, jobname Remote address, port • Time, day, week, month Connection direction TCP/IP **Application** Application transparency Sockets API z/OS CS Policy infrastructure - Can be fully transparent to application - An optional API allows applications to inspect or control Transport (TCP) certain aspects of AT-TLS processing - "applicationaware" and "application-controlled" AT-TLS, respectively **AT-TLS** System SSL Available to TCP applications Includes CICS Sockets Networking encrypted - Supports all programming languages except PASCAL IPv4, IPv6 DLC Supports standard configurations - z/OS as a client or as a server - Server authentication (server identifies self to client) Client authentication (both ends identify selves to other) Uses System SSL for TLS protocol processing

- Remote endpoint sees an RFC-compliant implementation
- interoperates with other compliant implementations $_{\text{Page 7}}$

Some z/OS applications that use AT-TLS



- CommServer applications
 - -TN3270 Server
 - -FTP Client and Server
 - -CSSMTP
 - -Load Balancing Advisor
 - -IKE NSS client
 - -NSS server
 - -Policy agent
- DB2 DRDA
- IMS-Connect
- JES2 NJE

- Tivoli Netview applications

 MultiSystem Manager
 NetView Management Console
- RACF Remote Sharing Facility
- CICS Sockets applications
- 3rd Party applications
- Customer applications

© 2013 IBM Corporation

- Application development

Beduce costs

Advantages of using AT-TLS

- Cost of System SSL integration
- Cost of application's TLS-related configuration support
- Consistent TLS administration across z/OS applications
- Gain access to new features with little or no incremental development cost
 - Complete and up-to-date exploitation of System SSL features
 - AT-TLS makes the vast majority of System SSL features available to applications
 - AT-TLS keeps up with System SSL enhancements as new features are added, your applications can use them by changing AT-TLS policy, not code
- Ongoing performance improvements Focus on efficiency in use of System SSL
- Great choice if you haven't already invested in System SSL integration Even if you have, consider the long-term cost of keeping up vs. short term
- cost of conversion Page 9











AT-TLS application types



Not enabled

- No policy or policy explicitly disables AT-TLS for application traffic
- Application may optionally use System SSL directly
- Applications that use the Pascal API and Web Fast Response Cache Accelerator (FRCA) fall into this category



Basic

- Policy enables AT-TLS for application traffic
- Application is unchanged and unaware of AT-TLS
- Application protocol unaffected by use of AT-TLS (think HTTP vs. HTTPS)



Aware

- Policy enables AT-TLS for application traffic
- Application uses the SIOCTTLSCTL ioctl to extract AT-TLS information such as partner certificate, negotiated version and cipher, policy status, etc.

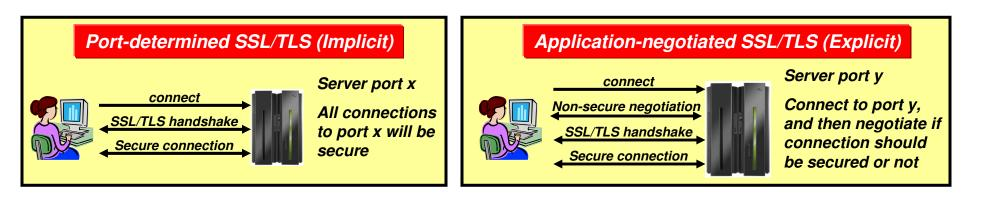
Controlling



- Policy enables AT-TLS and specifies ApplicationControlled ON for application traffic
- Application protocol may negotiate the use of TLS in cleartext with its partner
- Application uses the SIOCTTLSCTL ioctl to extract AT-TLS information (like an aware application) and to control TLS operations:
 - Start secure session
 - Reset session
 - Reset cipher



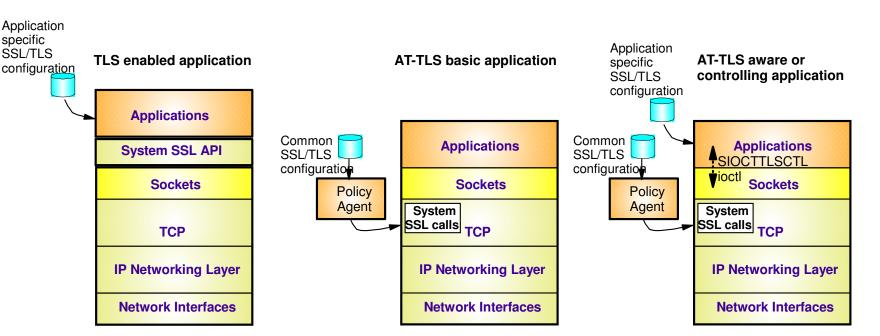
SSL/TLS application types



- As soon as a connection has been established with the server, the SSL/TLS handshake starts
- Examples are the HTTPS port (443), and FTP's secure port (990)
- AT-TLS considerations:
 - Can be done totally transparent to application code
 - This is referred to as an AT-TLS "Basic" application
 - Optionally the application may query SSL/TLS attributes, such as client user ID (if client authentication is used, cipher suite in use, etc)
 - This is referred to as an AT-TLS "Aware" application

- Application protocol includes verbs to negotiate security protocol and options
- Examples are FTP that uses the AUTH FTP command to negotiate use of SSL/TLS or Kerberos, and in some cases a TN3270 server port (Conntype NegtSecure)
- AT-TLS considerations:
 - Application needs to "tell" AT-TLS when to start the SSL/TLS handshake
 - This is referred to as an AT-TLS
 "Controlling" application
 - Otherwise, use of AT-TLS is transparent to application
 - Optionally the application may query SSL/TLS attributes, such as client user ID (if client authentication is used, cipher suite in use, etc)

TLS configuration cases by application type



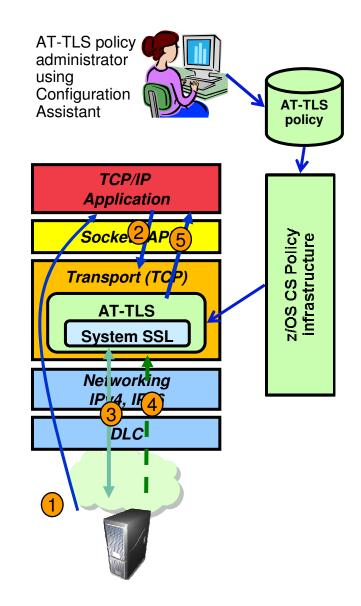
- TLS enabled application
 - Each application has its own configuration to control security policy and TLS functions
- AT-TLS basic application
 - All applications' security policy and TLS functions are governed by a single, consistent AT-TLS policy system-wide
- AT-TLS aware or controlling applications
 - Application specific policy retained but reduced to what application needs for awareness or controlling functions
 - AT-TLS policy continues to control overall AT-TLS function for the application

AT-TLS operation (z/OS as server)

Setup: AT-TLS policy is configured and deployed for the TCP application and the TCP application is started.

- 1. Client connects to server and connection is established
- 2. After accepting the new connection, the server issues a read request on the socket. The TCP layer checks AT-TLS policy and sees that AT-TLS protection is configured for this connection. As such, it prepares for the client-initiated TLS handshake
- 3. The client initiates the SSL handshake and the TCP layer invokes System SSL to perform the TLS handshake under identity of the server.
- 4. Client sends data traffic under protection of the new TLS session
- 5. TCP layer invokes System SSL to decrypt the data and then delivers the cleartext inbound data to the server



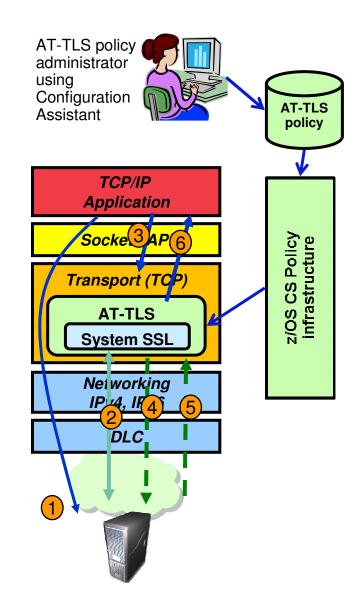


AT-TLS operation (z/OS as client)

Setup: AT-TLS policy is configured and deployed for the TCP application and the TCP application is started.

- 1. z/OS client connects out to server and connection is established
- 2. TCP layer invokes System SSL to perform the TLS handshake under identity of the client application
- 3. z/OS client sends data to server
- 4. TCP layer invokes System SSL to encrypt queued data and then sends it to server
- 5. Server sends encrypted data, TCP layer invokes System SSL to decrypt it
- 6. TCP delivers inbound data to z/OS client in the clear

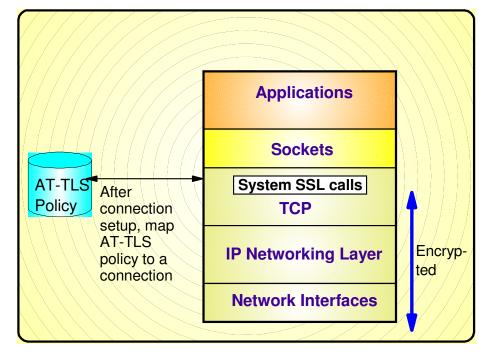




Mapping AT-TLS policy to a TCP connection



- An AT-TLS policy rule describes TLS requirements for a TCP connection
- <u>Policy rule</u> is mapped to a connection based on policy condition
 - TCP/IP resource attributes
 - Connection type attributes
 - Local application attributes
- An AT-TLS policy rule is mapped to a connection at well defined points
 - Outbound Connect
 - First Select/Send/Receive
 - SIOCTTLSCTL ioctl
- If a rule match is found, TCP/IP stack provides TLS protocol control based on the <u>policy action</u>
- Alternate method of mapping policy to a connection
 - Secondary Map
 - Used for applications that have one or more "secondary" connections and one "primary" connection
 - Examples: FTP, rsh, rexec





AT-TLS policy conditions

Criteria	Description
Local address	Local IP address
Remote address	Remote IP address
Local port	Local port or ports
Remote port	Remote port or ports
Connection direction	 Inbound (applied to first Select, Send, or Receive after Accept) Outbound (applied to Connect) Both
User ID	User ID of the owning process or wildcard user ID
Jobname	Jobname of the owning application or wildcard jobname
Time, Day, Week, Month	When filter rule is active

AT-TLS policy actions



Criteria	Description
TLS enablement	Specifies whether TLS is enabled for connection matching the policy rule
TLS/SSL versions allowed	SSLv2, SSLv3, TLSv1, TLSv1.1
Cipher suites	Set of potential cryptographic algorithms (in order of preference) that this TLS server or client will accept during the TLS handshake
Role	 TLS client TLS server TLS server with client authentication
Client authentication type	 Passthru (bypass checking) Required Full (Accepted if provided by client) SAFCheck
Authentication information	 Keyring identifier Certificate label used for authentication LDAP for certificate revocation list (CRL) processing
Data trace	Specifies whether to trace cleartext in datatrace or ctrace
AT-TLS trace levels	Specifies level of tracing
Handshake timeout	Time to wait for handshake to complete
Session key lifetime	When session key has been used this specified time period, a new session key must be created
Session ID requirements	Session ID cache size, Session ID timeout, Use sysplex-wide session ID cache
Secondary map used	Specifies whether a matching connection should be used as a "primary" connection in the "secondary policy mapping method"

AT-TLS support for TLS v1.2 and Related Features



...Added in z/OS V2R1

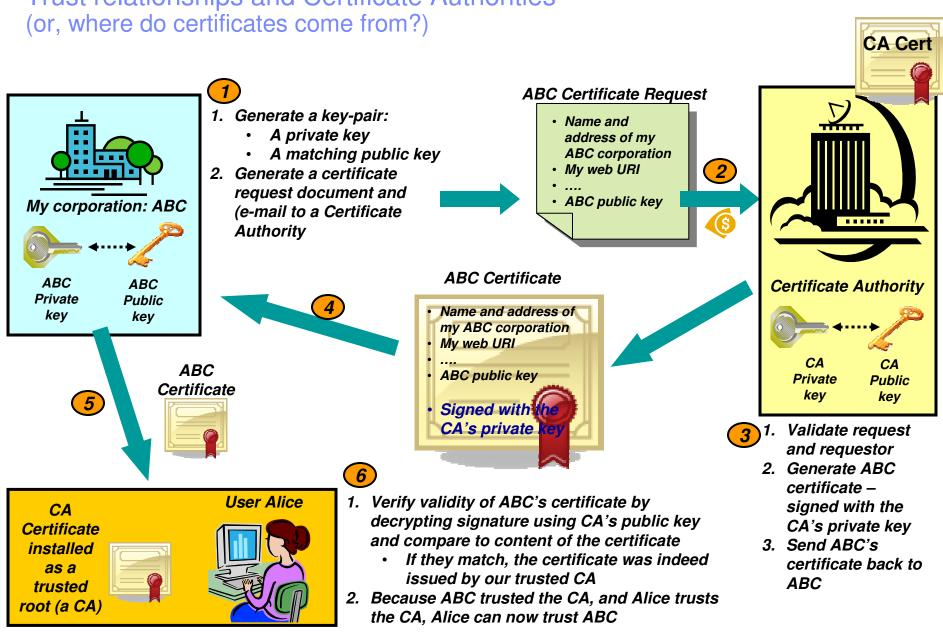
- Transport Layer Security (TLS) Renegotiation Extension (RFC 5746):
 - Provides a mechanism to protect peers that permit re-handshakes
 - When supported, it enables both peers to validate that the re-handshake is truly a continuation of the previous handshake
- Support Elliptic Curve Cryptography (ECC)
 - Twenty new ECC cipher suites
 - ECC cipher suites for TLS (RFC 4492)
- TLS Protocol Version 1.2 (RFC 5246):
 - Twenty-one new cipher suites
 - 11 new HMAC-SHA256 cipher suites
 - 10 new AES-GCM cipher suites
- Support for Suite B cipher suites
 - TLS 1.2 is required
 - ECC is required
 - Suite B has two levels of cryptographic strength that can be selected
 - 128 or 192 bit





AT-TLS configuration task steps

- Obtain x.509 certificates and update RACF keyrings
- Update any application-specific configuration files if necessary
- Enabling use of AT-TLS in the TCP/IP stack configuration
- Create AT-TLS policy using Configuration Assistant for z/OS Communications Server
- Create policy infrastructure using Configuration Assistant application setup task checklist

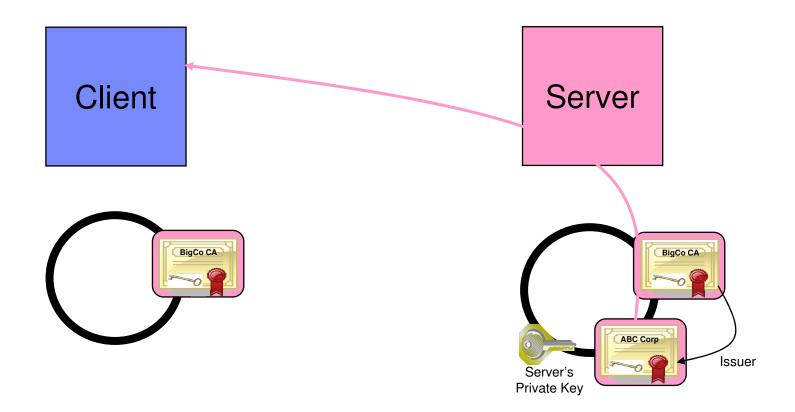


Trust relationships and Certificate Authorities

© 2013 IBM Corporation

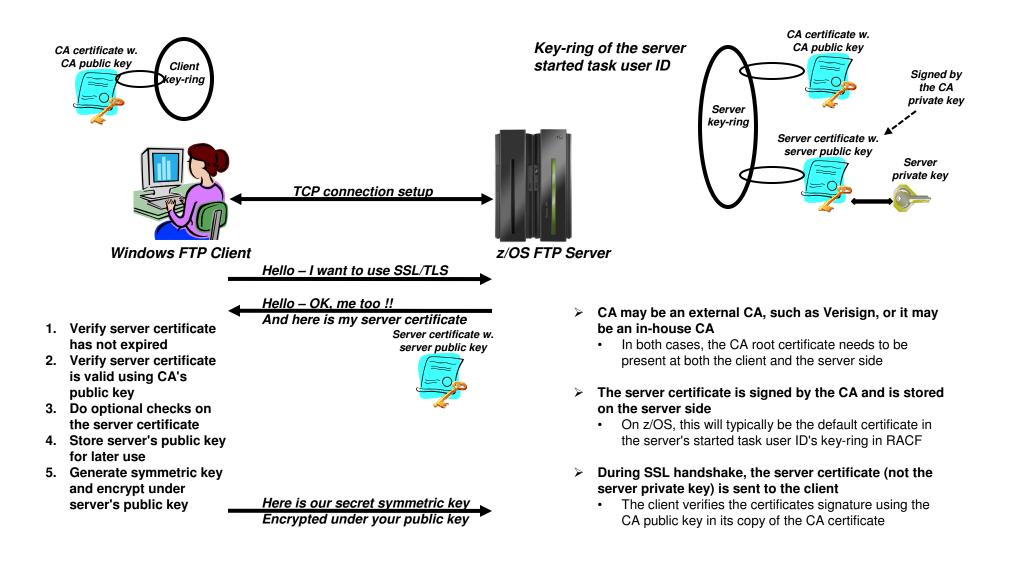


Certificates in action: SSL server authentication



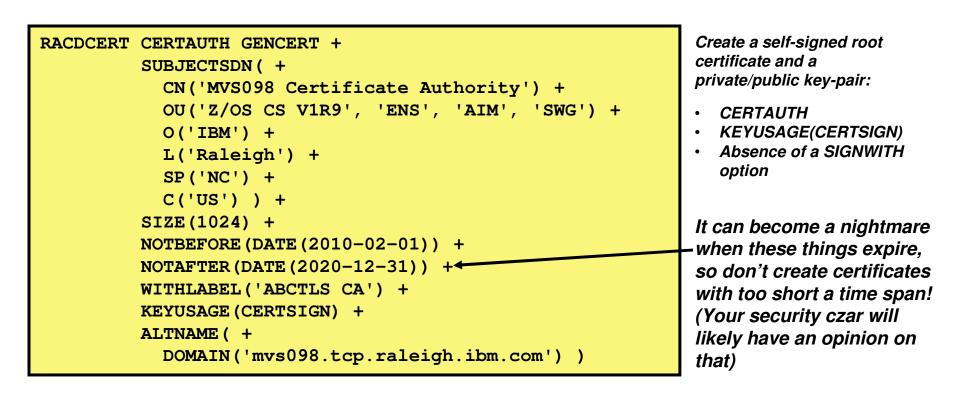


What is needed for z/OS Server authentication only (which is sufficient for encrypted data exchange)





Create self-signed root certificate for test purposes



- In a production environment, you would not need a self-signed root certificate. To sign server and personal certificates, you would use your company root certificate or an external Certificate Authority.
- For testing, a self-signed root certificate is useful. It allows you to familiarize yourself with keys and certificates and allows you to thoroughly test your secure FTP setup on z/OS before deploying it in production.

Create server certificate signed with your own root certificate



RACDCERT ID (TCPCS) GENCERT + SUBJECTSDN (+ CN('MVS098 Server Certificate') + OU('Z/OS CS V1R11', 'ENS', 'AIM', 'SWG') + O('IBM') + L('Raleigh') + SP('NC') +C('US')) + SIZE(1024) + NOTBEFORE (DATE (2010-02-01)) + NOTAFTER (DATE (2020-12-31)) + WITHLABEL ('ABCTLS TCPSERV') + KEYUSAGE (HANDSHAKE DATAENCRYPT DOCSIGN) + ALTNAME (+ DOMAIN('mvs098.tcp.raleigh.ibm.com')) + SIGNWITH (CERTAUTH LABEL ('ABCTLS CA'))

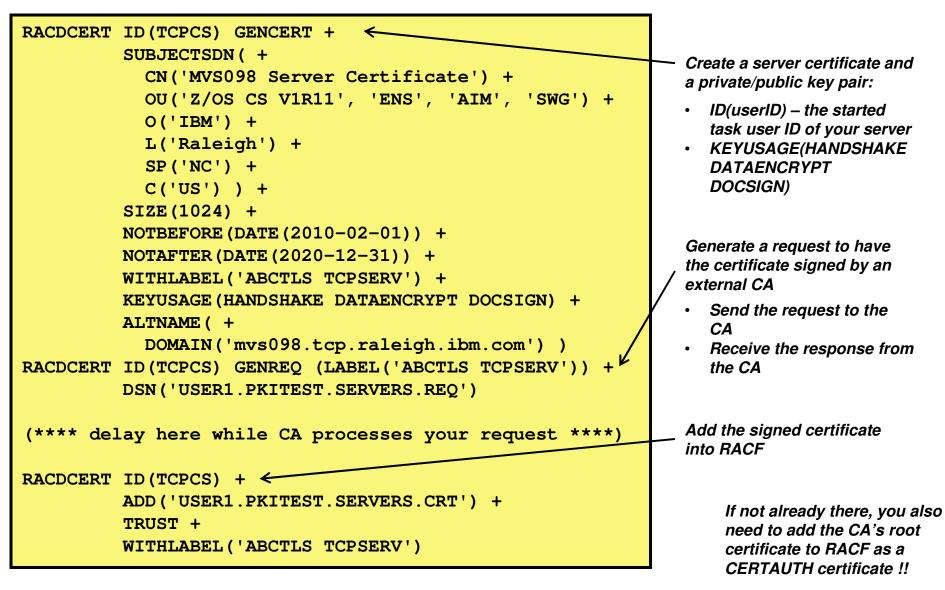
Create a server certificate signed with your own root certificate and a private/public key pair:

- ID(userID) the started task user ID of your server
- KEYUSAGE(HANDSHAKE DATAENCRYPT DOCSIGN)
- SIGNWITH(CERTAUTH LABEL('your rot certificate')

- In a production environment, you would use an alternative procedure after having generated the server key pair and certificate:
 - You would generate a certificate signing request and send it to your CA
 - Your CA would process your request and create a certificate signed with the CA private key
 - You would import the signed certificate into RACF

Alternative: use an external CA to sign your server certificate





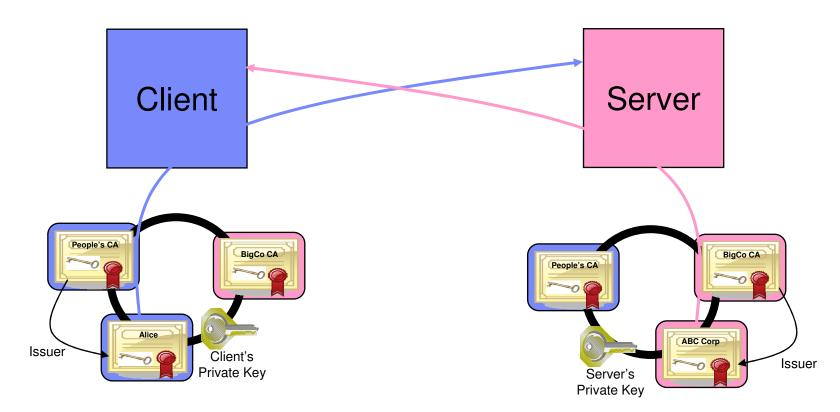
Create your z/OS server started task user ID key-ring and connect required certificates to it

RACDCERT	CERTAUTH + EXPORT (LABEL ('ABCTLS CA')) DSN ('USER1.ABCTLSCA.B64') + FORMAT (CERTB64) ID (TCPCS) ADDRING (TLSRING)		signed root certi that root certifica		copy of y-rings.
RACDCERT	ID (TCPCS) + CONNECT (CERTAUTH LABEL ('ABC' RING (TLSRING))	TLS CA')	Create key-ring f server user ID	or your started tas	k
	ID (TCPCS) + CONNECT (LABEL ('ABCTLS TCPSE: RING (TLSRING) + DEFAULT) ID (TCPCS) + LISTRING (TLSRING)	RV') +	Connect certifica • Your root certif • Your server cer		1:
Digital 1	ring information for user TC	PCS:			
Ring: >7	TLSRING<				
Certifi	icate Label Name	Cert Owner	USAGE	DEFAULT	
ABCTLS ABCTLS	CA TCPSERV	CERTAUTH ID (TCPCS)	CERTAUTH PERSONAL	NO YES	

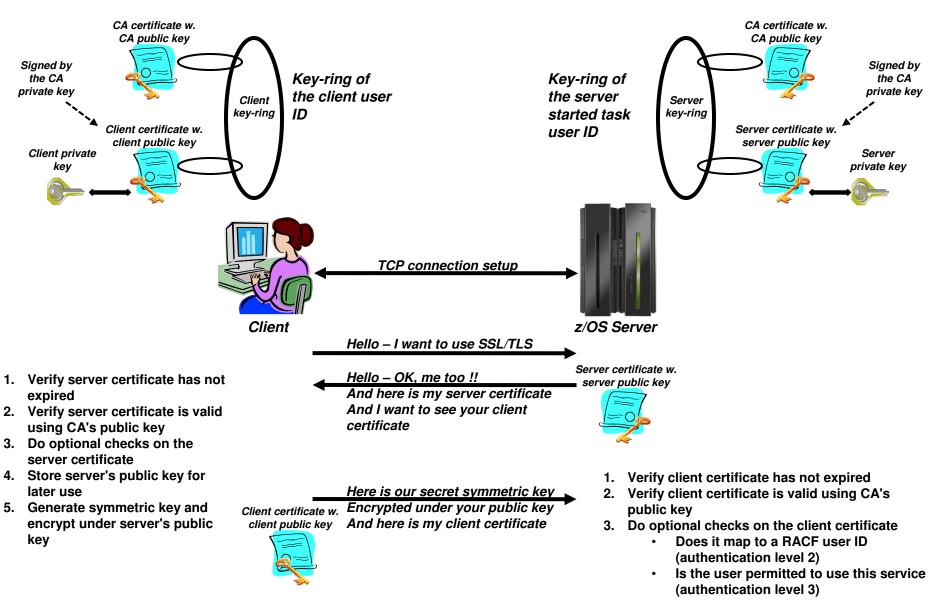


Certificates in action: SSL client authentication

(implies server authentication as well)



What is needed for z/OS Server and client authentication?





• AT-TLS is enabled via a TCPCONFIG parameter

TCPConfig TTLS

; Enable AT-TLS policies

- There may be a short time period between TCP/IP parsing this configuration option and the actual AT-TLS policies being installed into the stack by Policy Agent
 - Since the stack doesn't yet have an AT-TLS policy, it doesn't know which connections to secure
 - What should it do if a new connection is being set up during this short time window?
 - You control that via a SERVAUTH profile:
 - EZB.INITSTACK.system.stackname
- When TCP/IP starts with TCPCONFIG TTLS specified, it will issue message EZZ4248E

```
EZZ4248E TCPCS WAITING FOR PAGENT TTLS POLICY
EZZ8771I PAGENT CONFIG POLICY PROCESSING COMPLETE FOR TCPCS : TTLS
EZZ4250I AT-TLS SERVICES ARE AVAILABLE FOR TCPCS
```

- Between messages EZZ4248E and EZZ4250I, the TCP/IP stack will only allow users permitted to the EZB.INITSTACK.system.stack SERVAUTH profile to establish TCP connections.
 - Note: make sure all your pertinent server address spaces (including PAGENT and OMPROUTE) run under user IDs that are permitted to this profile.

Update any application configuration if needed - FTP example

- Some application configuration changes may be necessary if the application is either AT-TLS aware or AT-TLS controlling
- The FTP server is both AT-TLS aware and controlling
- Example below defines an FTP server that supports SSL/TLS connections, but does not require it
 - It depends on the client sending an AUTH command or not
- SSL/TLS is done by ATTLS in this example

EXTENSIONS	AUTH_TLS	; Enable TLS authentication
TLSMECHANISM	ATTLS	; Server-specific or ATTLS
SECURE_FTP	ALLOWED	; Security required/optional
SECURE_LOGIN	NO_CLIENT_AUTH	; Client authentication
SECURE_PASSWORD	REQUIRED	; Password requirement
SECURE_CTRLCONN	PRIVATE	; Minimum level of security CTRL
SECURE_DATACONN	PRIVATE	; Minimum level of security DATA
TLSRFCLEVEL	RFC4217	; SSL/TLS RFC Level supported

Policy-based network security on z/OS: Configuration Assistant



- Configures:
 - AT-TLS
 - IPSec and IP filtering
 - IDS
 - Quality of Service
 - Policy-based routing
- Separate perspectives but consistent model for each discipline
- Focus on concepts, not details
 - what traffic to protect
 - how to protect it
 - De-emphasize low-level details (though they are accessible through advanced panels)
- z/OSMF-based web interface (strategic) or standalone Windows application
- Builds and maintains
 - Policy files
 - Related configuration files
 - JCL procs and RACF directives
- Supports import of existing policy files



Configuration Assistant policy creation approach

Wizards and dialogs guide you through a top-down approach to

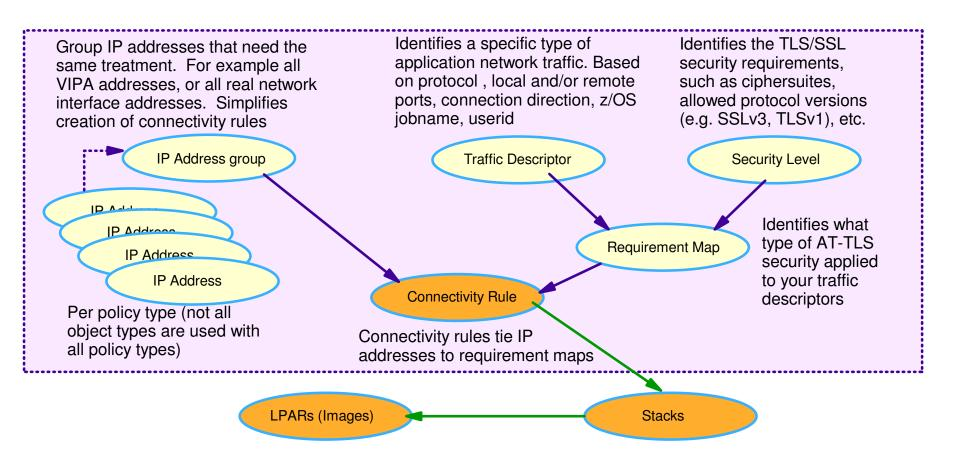
configuration

- ► Navigational tree supports a bottom-up approach
 - Allows an experienced user to bypass wizard screens
- Define system images and TCP/IP stacks
- Define security levels (reusable)
 - Protection suites (e.g. gold, silver, bronze)
- Define requirements map (reusable)
 - How to protect common scenarios (e.g. intranet, branch office, business partner)
 - Set of traffic descriptors linked to security level
- Define connectivity rules
 - A complete security policy for all traffic between two endpoints
 - Specified data endpoints linked to a requirements map

Optimizations to this approach are provided for common applications!

Configuration Assistant reusable object model





- 1. Create system image and TCP/IP stack image
- 2. Create one or more Requirement Maps to define desired security for common scenarios (e.g. intranet, branch office, business partner)
 - Create or reuse Security Levels to define security actions
 - Create or reuse Traffic descriptors to define application ports to secure
- 3. Create one or more Connectivity Rules between Data Endpoints (IP addresses) and associate with a
- Page 33 configured Requirement Map

© 2013 IBM Corporation

AT-TLS rule simplification with "pre-defined rules"



- In z/OS V1R11, configuration of AT-TLS policy definition was simplified so that policy rules for common applications can be configured in a few clicks
- The Configuration Assistant provides predefined AT-TLS connectivity rules for common applications configured for each stack.
- In most cases, these rules need no modification and can be enabled for immediate use.
- Each rule defines an application with default port settings, key ring, and is associated with a default security level.
- The administrator can easily enable the rules they want to have in their policy and install the generated flat file.

The examples that follow use the pre-defined rule approach....

Add a z/OS image



🙀 V1R13 Configuration Assistant - Back	ing Store (Read-Write) = C:\Pro	ogram Files\IBM\zCS	ConfigAssist\V1R13\files\saveData		<u> </u>
<u>File Edit Perspective Help</u>					
AT-TLS Perspective	1				
Navigation tree					
AT-TLS	Work with reusable objects				
Traffic Descriptors	Traffic Descriptors	New z/OS Im	age		
Security Levels Address Groups		z/OS image name:	* ZOS01		
 Requirement Maps z/OS Images 	Security Levels	Description:	Z/OS System 1		
		z/OS release:	V1R13		
	Address Groups				
		Default AT-TLS ke	ey ring database		
	Requirement Maps	 Simple name (as in an SAF product or in PKCS #11	1 Token format)	
	Work with settings for z/OS image Add a New z/OS Image To work with a specific z/OS image	Key ring: t	sKeyring		
		C Key database	is a z/OS UNIX file system file:		
		Key database	2; *		
		Key data	base stash file; *		
			base password; *		
				ОК	Cancel
				Main Perspective	Help ?

Add a TCP/IP stack



🏹 V1R13 Configuration Assistant - Bac	king Store (Read-Write) = C:\Program Files\IBM\zCSConfigAssist\V1R13\files\saveData	_ 🗆 🗵
<u>File Edit Perspective Help</u>		
AT-TLS Perspective	3	
Navigation tree	Image Information Image Level Settings	
AT-TLS Reusable Objects Traffic Descriptors Security Levels Address Groups Requirement Maps Z/OS Images Image - ZOSO1	z/OS image name: * ZOSO1 Description: Z/OS System 1 z/OS release: V1R13 Add New TCP/IP Stack Application Setup Tasks Perform initial setup tasks including RACF directives and start procedures.	
	Install Configuration Files View the produced configuration files, install the files to the z/OS system, and view a configuration	summary.
	TCP/IP stack name: * TCPSTK01 Description: TCP/IP Stack 1	× -
	Main Perspective Apply Changes OK Cancel	Help ?

Set default key ring at the image level



V1R13 Configuration Assistant - Back File Edit Perspective Help	king Store (Read-Write) = C:\Program Files\IBM\zCSConfigAssist\V1R13\files\saveData	<u>- 0 ×</u>
AT-TLS Perspective)	
Navigation tree	Image Information Image Level Settings	
Navigation tree	Image Information Image Level Settings Default AT-TLS key ring database Simple name (as in an SAF product or in PKCS #11 token format) Key ring: tiskeyring Key database is a r/OS UNIX file system file: Key database stash file: © Key database stash file: © Key database stash file: © Key database password: © Level 0 - No tracing is enabled © Level 0 - No tracing is enabled Level 1 - Errors (to TCP/IP joblog) ✓ Level 1 - Errors (to TCP/IP joblog) ✓ Level 4 - Information (to syslog) Addutional AT-TLS image settings Advanced	
	Main Perspective Apply Changes OK Cancel	Help ?

Predefined connectivity rules are now configured for each stack

🙀 V1R13 Configuration Assistant - Backing Store (Read-Write) = C:\Program Files\IBM\zCSConfigAssist\V1R13\files\saveData

File Edit Perspective Help

AT-TLS Perspective

Navigation tree	TCP/IP stack na	ame: * TCPSTK01		
AT-TLS	Description:	TCP/IP Stack 1		
Reusable Objects Traffic Descriptors Security Levels Address Groups Requirement Maps Z/OS Images Image - ZOS01 Momplete Stack - TCPSTK0		V1R13 you would like to have in yo e, right click on the row and s		
	Status	Rule Name	Application / Requirement Map	Key Ring
	Disabled	Default_DB2-Requester	DB2-Requester	tlsKeyring
	Disabled	Default_DB2-Server	DB2-Server	tlsKeyring
	Disabled	Default_Central_PolicySvr	Centralized_Policy_Server	tlsKeyring
	Disabled	Default_CICS	CICS	tlsKeyring
	Disabled	Default_CSSMTP	CSSMTP	tlsKeyring
	Disabled	Default_FTP-Client	FTP-Client	tlsKeyring
	Disabled	Default_FTP-Server	FTP-Server	tlsKeyring
	Disabled	Default_IMS-Connect	IMS-Connect	tlsKeyring
	Disabled	Default_JES-Client	JES-Client	tlsKeyring
	Disabled	Default_JES-Server	JES-Server	tlsKeyring
	Disabled	Default_LBA-Advisor	LBA-Advisor	tlsKeyring
	Disabled	Default_MSM	MSM	tlsKeyring
	Disabled	Default_NETCONV	NETCONV	tlsKeyring
	Disabled	Default_NSS_Client-IKED	NSS_Client-IKED	tlsKeyring
	Disabled	Default_NSS_Server	NSS_Server	tlsKeyring 📃
		• 6 6	+ .	
	Modify	Copy Ar	dd Delete Møve Up Vi Møve Down	ew Details Health Check
			Main Perspective Apply Changes	OK Cancel Help ?

- 🗆 ×

Preparing the TN3270 pre-defined connectivity rule

🏹 V1R13 Configuration Assistant - Back	king Store (R	ead-Write) = C:\Program	Files\IBM\zCSConfigAssist\V1R13\files\sav	veData 📃 🗆 🗙	
<u>File Edit Perspective Help</u>					
AT-TIS Perspective					
AT-TLS Perspective					
Navigation tree	TCP/IP stack	name: * TCPSTK01			
TTTLS	Description:				
Reusable Objects Traffic Descriptors	z/OS release	: V1R13			
Security Levels	2/05 release	. VIKIS			
Address Groups					
Requirement Maps					
🖻 🗀 z/OS Images	Enable the rul	e you would like to have in you	ur AT-TLS policy.		
🖻 🗁 Image - ZOS01	To enable a ru	ule, right click on the row and s	select Enable Rule.		
🐼 Incomplete Stack - TCPSTK0	Status	Rule Name	Application / Requirement Map	Key Ring	
	Disabled	Default_CSSMTP	CSSMTP	tlsKeyring	
	Disabled	Default_FTP-Client	FTP-Client	tlsKeyring	
	Disabled	Default_FTP-Server	FTP-Server	tlsKeyring	
	Disabled	Default_IMS-Connect	IMS-Connect	tlsKeyring	
	Disabled	Default_JES-Client	JES-Client	tlsKeyring	
	Disabled	Default_JES-Server	JES-Server	tlsKeyring	
	Disabled	Default_LBA-Advisor	LBA-Advisor	tlsKeyring	
	Disabled	Default_MSM	MSM	tlsKeyring	
	Disabled	Default_NETCONV	NETCONV	tlsKeyring	
	Disabled	Default_NSS_Client-IKED	NSS_Client-IKED	tlsKeyring	
	Disabled	Default_NSS_Server	NSS_Server	tlsKeyring	
	Disabled	Default_PolicyAgentImport	PolicyAgentImport	tlsKeyring	
	Disabled	Default_RRSF-Client	RRSF-Client	tlsKeyring	
	Disabled Disabled	Default_RRSF-Server	RRSF-Server TN3270-Server	tlsKeyring	
	Disabled	Default_TN3270-Server	TN5270-Server	tlsKeyring 🗸	
	Modify	Copy Ad	dd Delete Move Up Vi	ew Details Health Check	
			Move Down		
		-→See next pag	Main Perspective Apply Changes	OK Cancel Help ?	

TRM

Describe traffic



🎉 Modify Rule	×
AT-TLS rule name	
Rule name: * Default_TN3270-Server Enable rule	Restore Defaults
_ Specify settings	
Traffic Role Key Ring Data Endpoints Security Level Advanced	
Use this panel to specify the traffic settings. Application name: * TN3270-Server	
- Local port	Remote port
O All ports	C All ports
O All ephemeral ports	All ephemeral ports
© Ports: * 23	O Ports: *
Separate multiple ports with a comma	Separate multiple ports with a comma
☐ Indicate the TCP connect direction	Specify jobname and user ID
C Either Inbound only Outbound only	Jobname: User ID:
P	
	OK Cancel Help ?

Describe role – Not changeable



痛 Modify Rule	×
AT-TLS rule name	
Rule name: * Default_TN3270-Server Enable rule	Restore Defaults
Specify settings	
Traffic Role Key Ring Data Endpoints Security Level Advanced	
The following fields are disabled for this application. The policy rule will fail if the settings were changed.	
Use this panel to specify the AT-TLS roles.	
AT-TLS handshake role	
Server C Client	
Application controlled	
On Ooff	
C Secondary map	
O On O Off	
	OK Cancel Help ?



Define key ring – in this case use the z/OS image level key ring

🍹 Modify Rule	×
AT-TLS rule name	
Rule name: * Default_TN3270-Server Enable rule	Restore Defaults
Specify settings	
Traffic Role Key Ring Data Endpoints Security Level Advanced	
Use this panel to specify the key ring database and certificate label to use for this rule. Key ring database	
• Use the key ring database defined for the z/OS image	
C Use a Simple name (as in an SAF product or in PKCS #11 Token format):	
Key ring: *	
C Use this z/OS UNIX file system key database:	
Key database; *	
Key database stash file; * or	
C Key database password: *	
Certificate label:	
OK Canc	el Help ?

IBM

Describe data endpoints – in this case apply rule to all endpoints

隨 Modify Rule	×
AT-TLS rule name	
Rule name: * Default_TN3270-Server Enable rule	Restore Defaults
Specify settings	
Traffic Role Key Ring Data Endpoints Security Level Advanced	
Select the address groups of the host endpoints of the traffic you want to protect. Local data endpoint Address group All_IP_Addresses New Copy Modify View Details Show Where Use IPv4 or IPv6 address, subnet or range *	Remote data endpoint Address group All_IP_Addresses New Copy Modify View Details Show Where Use IPv4 or IPv6 address, subnet or range *
Examples: x.x.x.x, x.x.x.x/yy, x.x.x.x-y.y.y.y x::x, x::x/yyy, x::x-y::y	Examples: x.x.x.x, x.x.x.x/yy, x.x.x.x-y.y.y.y x::x, x::x/yyy, x::x-y::y
	OK Cancel Help ?



Specify details of TLS protection

AT-TLS rule name Rule name: * Default_TN3270-Server Specify settings	Restore Defaults
Specify settings	
Traffic Role Key Ring Data Endpoints Security Level Advanced	
Select the security level that will protect this traffic descriptor Security levels Select a security level	
Default_Ciphers - IBM supplied: 3DES, AES-256 bit, AES-128 bit encryption New Copy Modify View Details Show Where Used	
	OK Cancel Help

Enable rule



🎢 Modify Rule	×
AT-TLS rule name	
Rule name: * Default_TN3270-Server	Restore Defaults
Specify settings	
Traffic Role Key Ring Data Endpoints Security Level Advanced	
Optional advanced settings Advanced	Yerify Rule X You have enabled the AT-TLS rule for the TN3270-Server application and the accepted default settings. Prior to installing this policy: Prior to installing this policy: 1. Verify the port settings: Local Port: 23 Remote Port: 1024-65535 2. Verify the key ring is correct: tlsKeyring If these settings are not correct for your system, click Modify to set the correct values. OK
	OK Cancel Help ?

Pre-defined TN3270 server rule is now enabled



V1R13 Configuration Assistant - Bac Eile Edit Perspective Help	king Store (R	lead-Write) = C:\Program	Files\IBM\zCSConfigAssist\V1R13\files\sa	weData	<u> </u>
AT-TLS Perspective	e				
Navigation tree	TCP/IP stack	name: * TCPSTK01			
AT-TLS	Description:	TCP/IP Stack 1			
Requirement Maps	z/OS release	: V1R13			
🖻 🗁 z/OS Images	Enable the ru	le you would like to have in you	ur AT-TLS policy.		
🖻 🗁 Image - ZOS01		ule, right click on the row and s			
Stack - TCPSTK01	Status	Rule Name	Application / Requirement Map	Key Ring	
	Disabled	Default_CSSMTP	CSSMTP	tlsKeyring	
	Disabled	Default_FTP-Client	FTP-Client	tlsKeyring	
	Disabled	Default_FTP-Server	FTP-Server	tlsKeyring	
	Disabled	Default_IMS-Connect	IMS-Connect	tlsKeyring	
	Disabled	Default_JES-Client	JES-Client	tlsKeyring	
	Disabled	Default_JES-Server	JES-Server	tlsKeyring	
	Disabled	Default_LBA-Advisor	LBA-Advisor	tlsKeyring	
	Disabled	Default_MSM	MSM	tlsKeyring	
	Disabled	Default_NETCONV	NETCONV	tlsKeyring	
	Disabled	Default_NSS_Client-IKED	NSS_Client-IKED	tlsKeyring	
	Disabled	Default_NSS_Server	NSS_Server	tlsKeyring	
	Disabled	Default_PolicyAgentImport	PolicyAgentImport	tlsKeyring	
	Disabled	Default_RRSF-Client	RRSF-Client	tlsKeyring	
	Disabled	Default_RRSF-Server	RRSF-Server	tlsKeyring	
	Enabled	Default_TN3270-Server	TN3270-Server	tlsKeyring	
	Modify	Copy Ad	dd Delete Move Up V Move Down Main Perspective Apply Changes	View Details Health Check	Help ?

Application setup task checklist guide to setting up policy infrastructure

Assistance with the z/OS System Preparation Tasks – Use the Application Setup Task Checklist

Application Setup Tasks for Image ZOS01					×
This panel contains tasks to enable Application Transparent - Transport Layer Security for z/OS image ZOS01.					
- Select the task and click Task De Steps: - Follow the instructions on the pane - As you finish each task, change its List of setup tasks	el.				
Task name	Last completion date	Status		Comment	
Policy Agent - RACF Directives for data		Incomplete	•		
Syslogd - RACF Directives		Incomplete	•		
Policy Agent Configuration - Image ZOS01		Incomplete	•		
Syslogd - Configuration		Incomplete	•		
Syslogd - Start Procedure		Incomplete	•		
Policy Agent - TCPIP Sample Profile		Incomplete	•		
AT-TLS - TCPIP Sample Profile		Incomplete	•		
AT-TLS Configuration - Stack TCPSTK01		Incomplete	•		
Policy Agent Configuration - Stack TCP		Incomplete	•		_
Task Details Display All Instructions	performing these tasks	- I		1	
				Close Help	?

Please fill out your session evaluation



- z/OS Communications Server Application Transparent TLS
- Session # 12775
- QR Code:



For more information...



URL	Content	
http://www.twitter.com/IBM_Commserver	IBM Communications Server Twitter Feed	
http://www.facebook.com/IBMCommserver facebook	IBM Communications Server Facebook Fan Page	
http://www.ibm.com/systems/z/	IBM System z in general	
http://www.ibm.com/systems/z/hardware/networking/	IBM Mainframe System z networking	
http://www.ibm.com/software/network/commserver/	IBM Software Communications Server products	
http://www.ibm.com/software/network/commserver/zos/	IBM z/OS Communications Server	
http://www.ibm.com/software/network/commserver/z_lin/	IBM Communications Server for Linux on System z	
http://www.ibm.com/software/network/ccl/	IBM Communication Controller for Linux on System z	
http://www.ibm.com/software/network/commserver/library/	IBM Communications Server library	
http://www.redbooks.ibm.com	ITSO Redbooks	
http://www.ibm.com/software/network/commserver/zos/support/	IBM z/OS Communications Server technical Support – including TechNotes from service	
http://www.ibm.com/support/techdocs/atsmastr.nsf/Web/TechDo cs	Technical support documentation from Washington Systems Center (techdocs, flashes, presentations, white papers, etc.)	
http://www.rfc-editor.org/rfcsearch.html	Request For Comments (RFC)	
http://www.ibm.com/systems/z/os/zos/bkserv/	IBM z/OS Internet library – PDF files of all z/OS manuals including Communications Server	