

### **Product Preliminary**

## **VP223**

# USB Type-C DFP CC Controller with Universal Battery Charging

Mar. 11, 2015

VIA Labs, Inc.

www.via-labs.com

7F, 529-1, Zhongzheng Rd.,
Xindian District, New Taipei City 231 Taiwan
Tel: (886-2) 2218-1838
Fax: (886-2) 2218-8924
Email: sales@via-labs.com.tw



#### **Product Feature**

- Detect the attachment and detachment of Type-C port
- Provide Type-C cable orientation identification
- Provide the selection of VBUS power capability setting
- Provide the control signal for VBUS
- Provide VCONN application with maximum 1.5W
- Integrate VCONN MOSFET power switch
- Meets Chinese Telecommunication Industrial Standard YD/T 1591-2009
- Meets Battery Charging Specification BC 1.2 for DCP
- Automatic selection of D+/D- mode for an attached device
- Thermal and Short-Circuit protection for VCONN
- Under-Voltage Lock Out protection
- Reverse current blocking for CC1 & CC2
- Ambient operating temperature: -40 °C to 85 °C
- Available in 8 pin DFN package
- Lead(Pb)-Free and RoHS compliant

#### **Applications**

- USB Type C Wall Charger
- USB Type C Car Charger
- USB Type C Power Bank



#### **General Description**

VIA Lab's VP223 is an USB Type-C DFP CC controller and a universal battery charging controller. The VP223 provides the electrical measurement to support the following Type-C CC controller features;

- (1) Detect attach of USB Type-C ports
- (2) Resolve cable orientation and twist connections to establish USB data bus routing
- (3) Establish DFP and UFP roles between two attached ports
- (4) Discover and configure VBUS: USB Type-C Current mode
- (5) Configure VCONN

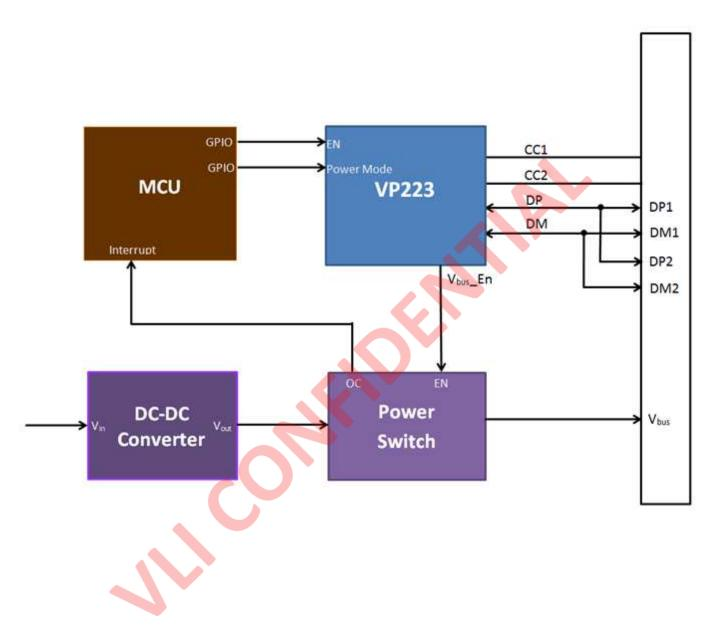
The VP223 also provides the backward compatibility with the electrical protocol handshake on D+/D- to support the following battery charging schemes:

- (1) USB 2.0 Battery Charging Specification 1.2 (BC 1.2)
- (2) Chinese Telecommunication Standard YD/T 1591-2009
- (3) Divider 3 mode, complaint with most of Apple<sup>®</sup> devices such as iPod<sup>®</sup>, iPhone<sup>®</sup> (1A), and iPad<sup>®</sup> (2.4A)
- (4) DCP 1.2V Mode, compliant with Samsung devices

VP223 provides two power capability setting for 1.5A and 3.0A at default VBUS 5V. The PowerMode pin is used to configure the Power capability setting. The chip integrates an auto-detect feature that supports 3 DCP schemes for USB2.0 Battery Charging Specification (BC 1.2), the Divider mode and DCP 1.2V mode without the need from outside user interaction.

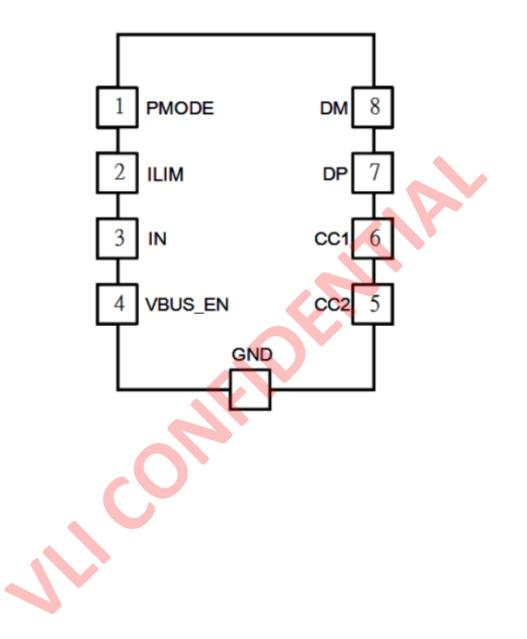


### **Application Diagram**





### Pin Diagram





### **Pin Descriptions**

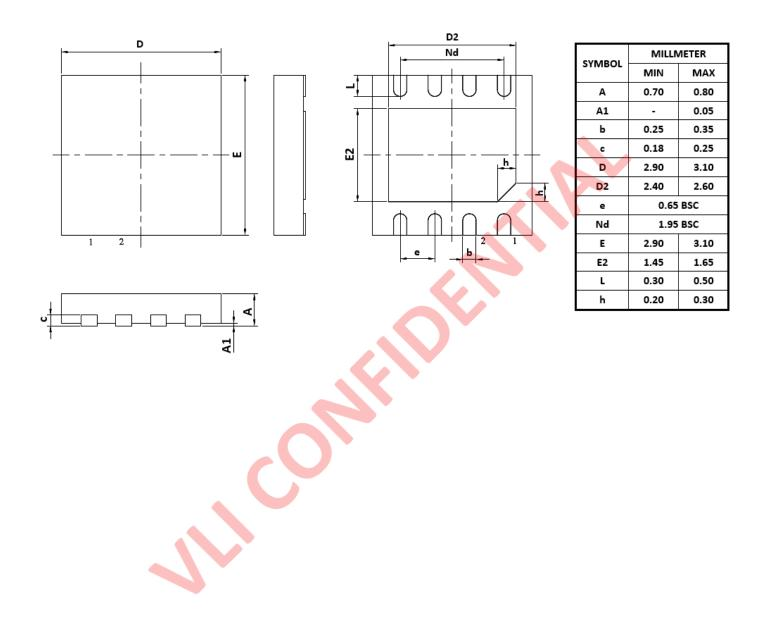
#### Signal Type Definition

Name	Туре	Signal Description
Input	I	Input is a standard input-only signal
Output	0	This is a standard active driver
Input/Output	10	This is an input/output signal
Open-Drain Output	OD	Output with Open-Drain driver
Power	PWR	A power pin
Ground	GND	A ground pin

Pin Name	Pin #	Туре	Description
VBUS_EN	4	0	Logic-level output signal used to control the Vbus Power Switch
IN	3	PWR	Input voltage and supply voltage
ILIM	2	I	External Resistor referred by Rp.
PMODE	1	I	Logic-level control input for setting the Type-C current mode
CC2	5	0	Initially monitor voltage on it and monitor the voltage when UFP is connected.
CC1	6	0	The VCONN will be applied in the other CC pin is connected and the other CC pin detect Ra
DP	7	I/O	D+ data line to downstream connector
DM	8	1/0	D- data line to downstream connector
PowerPAD		GND	Internally connected to GND; used to heat-sink the part to the circuit board traces, Connect to GND plane



#### **Package Information**





VIA Labs, Inc.

www.via-labs.com

7F, 529-1, Zhongzheng Rd.,

Xindian District, New Taipei City 231 Taiwan

Tel: (886-2) 2218-1838

Fax: (886-2) 2218-8924

Email: <u>sales@via-labs.com.tw</u>

Copyright © 2014 VIA Labs, Inc. All Rights Reserved.

No part of this document may be reproduced, transmitted, transcribed, stored in a retrieval system, or translated into any language, in any form or by any means, electronic, mechanical, magnetic, optical, chemical, manual or otherwise without the prior written permission of VIA Labs, Inc. The material in this document is for information only and is subject to change without notice. VIA Labs, Inc. reserves the right to make changes in the product design without reservation and without notice to its users.

All trademarks are the properties of their respective owners.

No license is granted, implied or otherwise, under any patent or patent rights of VIA Labs, Inc. VIA Labs, Inc. makes no warranties, implied or otherwise, in regard to this document and to the products described in this document. The information provided by this document is believed to be accurate and reliable as of the publication date of this document. However, VIA Labs, Inc. assumes no responsibility for any errors in this document. Furthermore, VIA Labs, Inc. assumes no responsibility for the use or misuse of the information in this document and for any patent infringements that may arise from the use of this document. The information and product specifications within this document are subject to change at any time, without notice and without obligation to notify any person of such change.