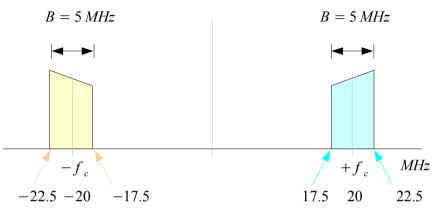
Bandpass Sampling (2B)

•

•

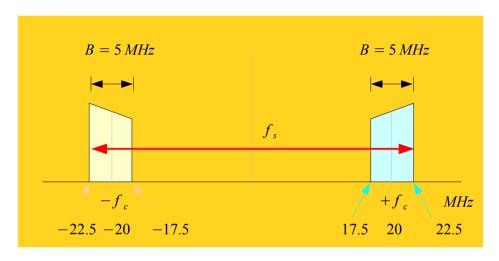
Copyright (c) 2009 - 2012 Young W. Lim.
Permission is granted to copy, distribute and/or modify this document under the terms of the GNU Free Documentation License, Version 1.2 or any later version published by the Free Software Foundation; with no Invariant Sections, no Front-Cover Texts, and no Back-Cover Texts. A copy of the license is included in the section entitled "GNU Free Documentation License".
Please send corrections (or suggestions) to youngwlim@hotmail.com.
This document was produced by using OpenOffice and Octave.

Band-limited Signal

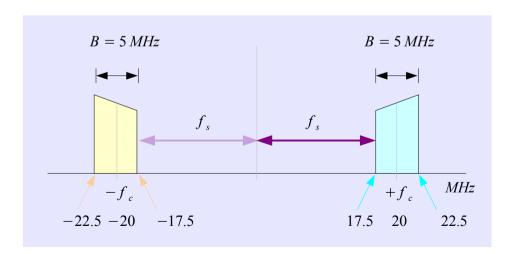




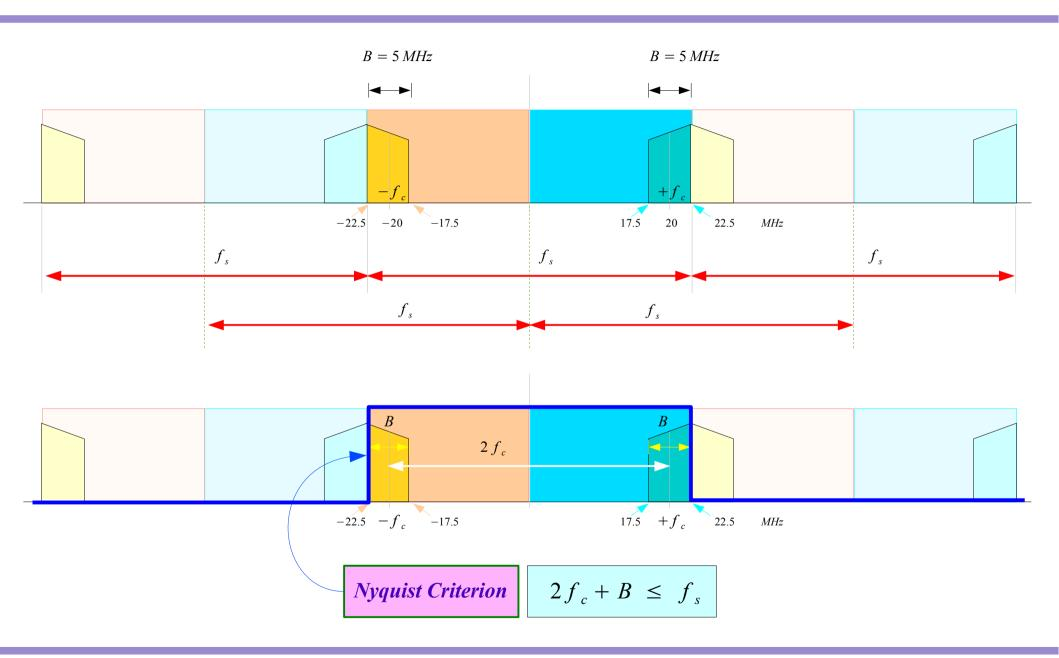
- Bandpass Sampling
- IF filtering
- Harmonic Sampling
- Sub-Nyquist Sampling



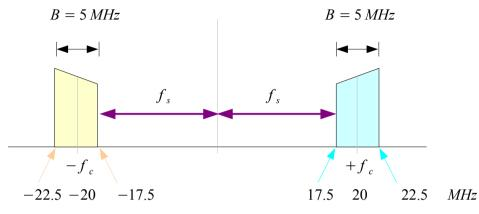
Lowpass Sampling

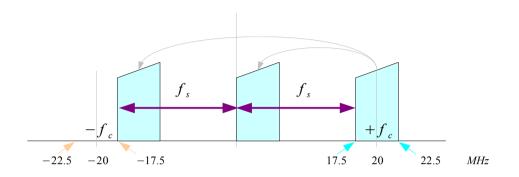


Low-pass Signal Sampling



Band-pass Signal Sampling





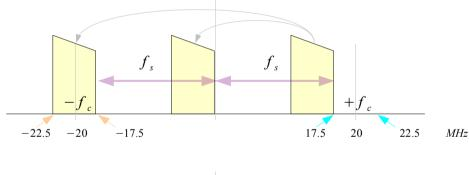


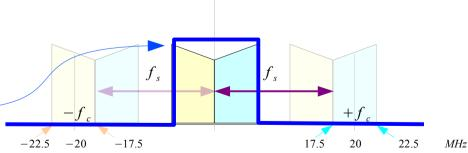


- IF filtering
- Harmonic Sampling
- Sub-Nyquist Sampling









Sampling Frequency f_s (1)

Assume there are m multiples of f_s

Given an integer m

$$2f_c - B = m \cdot f_s$$

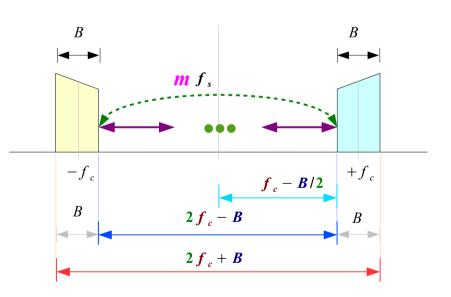
Max f_s condition

 f_s can be decreased according to the following condition without introducing aliasing problems

$$2f_c + B = (m+1) \cdot f_s$$



Min f_s condition



Given Band-pass Signal is characterized by

- Bandwidth B
- Carrier Frequency f_c

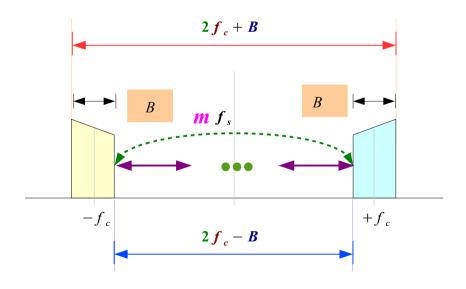
$$\frac{2f_c + B}{m+1} \le f_s \le \frac{2f_c - B}{m}$$

Sampling Frequency f_s (2)

$$\frac{2f_c + B}{m+1} \leq f_s \leq \frac{2f_c - B}{m}$$

Given Band-pass Signal is characterized by

- Bandwidth B
- Carrier Frequency f_c
- Normalization by B

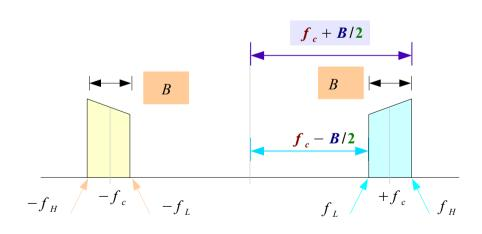


$$\frac{2f_c + B}{(m+1)B} \leq \frac{f_s}{B} \leq \frac{2f_c - B}{mB}$$

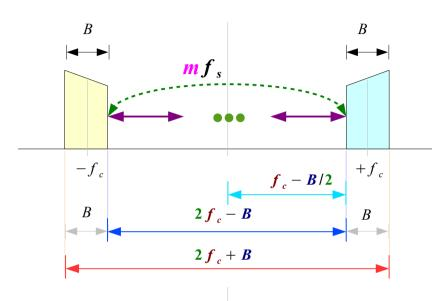
$$\frac{2f_H}{(m+1)B} \leq \frac{f_s}{B} \leq \frac{2f_L}{mB}$$

$$f_H = f_c + B/2$$
 Highest frequency

$$f_L = f_c - B/2$$
 Lowest frequency



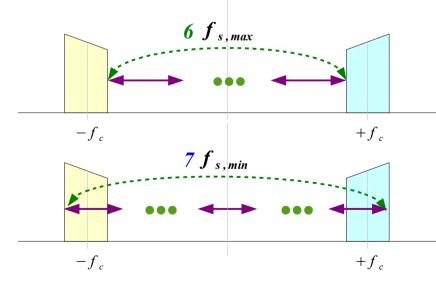
Example m=6(1)



$$\frac{2f_c + B}{m+1} \le f_s \le \frac{2f_c - B}{m}$$

When m = 6

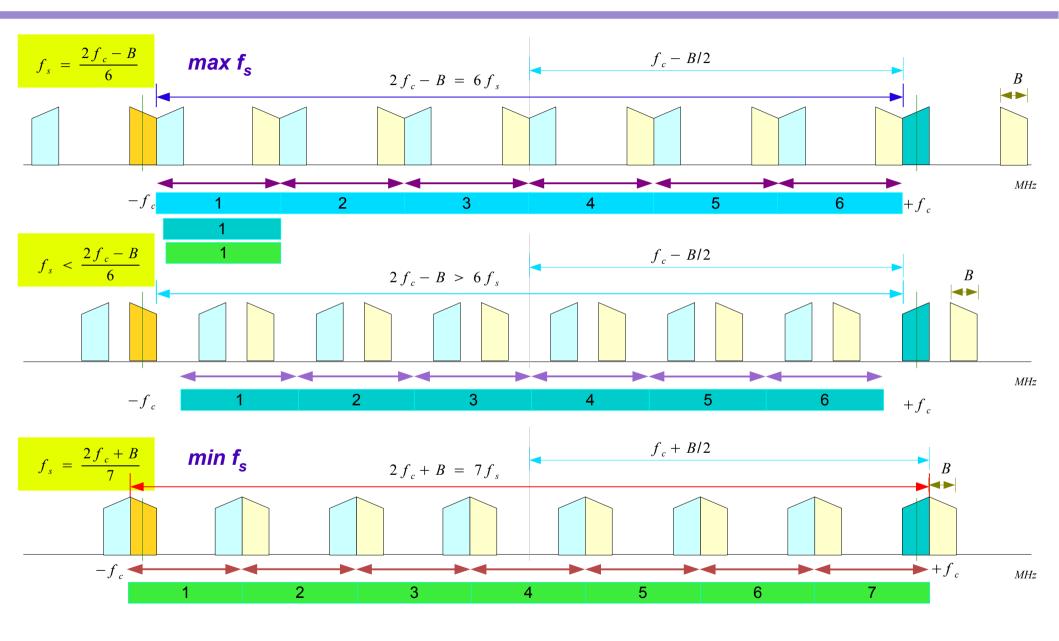
$$min f_s$$
 $\frac{2f_c + B}{7} \le f_s \le \frac{2f_c - B}{6}$ $max f_s$



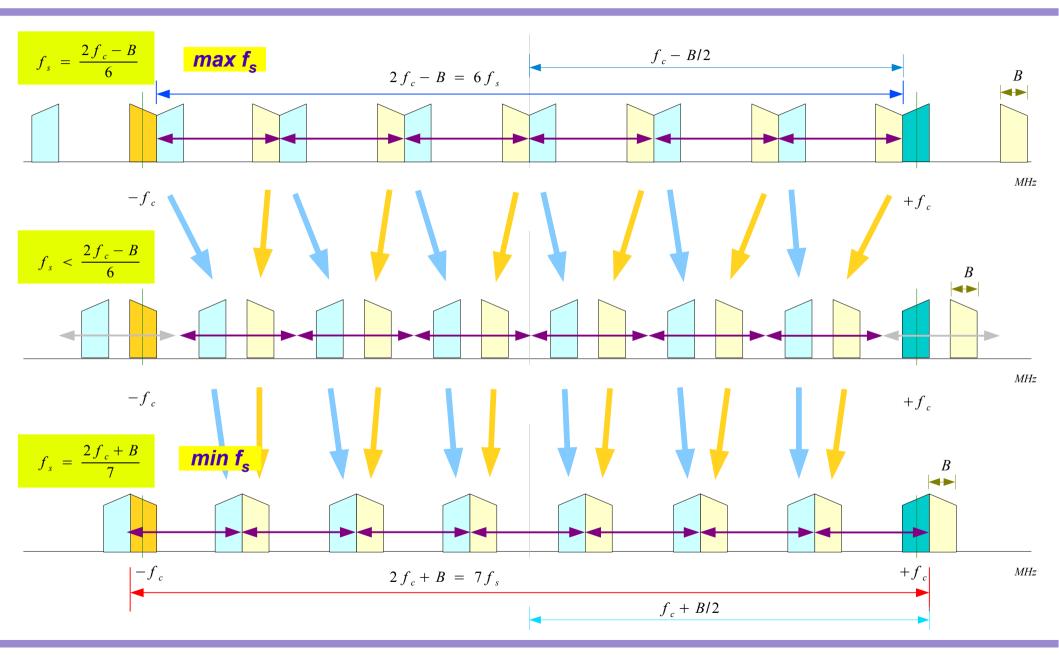
$$\max f_{s} = \frac{2f_{c} - B}{6}$$

$$min f_s = \frac{2 f_c + B}{7}$$

Example m=6 (2)



Example m=6 (3)



Minimum f_s Plot (1)

$$\frac{2f_c + B}{m+1} \le f_s \le \frac{2f_c - B}{m}$$

$$\frac{f_c + B/2}{B} = R \longrightarrow X$$

$$\frac{highest \ signal \ frequency}{bandwidth \ B}$$

$$\frac{2f_c + B}{(m+1)B} = \frac{f_{s,min}}{B}$$

$$\frac{minimum \ sampling \ rate}{bandwidth \ B}$$

X-Y Plot



This plot shows $\min f_s$ normalized by B, for the given bandpass signal that is characterized by R and the given parameter m

Characterized by

- Bandwidth B
- Carrier Frequency f_c = $\frac{f_c + B/2}{B}$

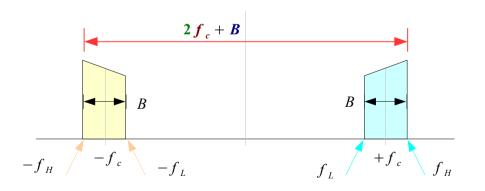
$$R = \frac{JH}{B}$$
$$= \frac{f_c + B/2}{B}$$

Minimum f_s Plot (2)

$$\frac{2f_c + B}{m+1} \leq f_s \leq \frac{2f_c - B}{m}$$

$$\frac{f_H}{B} = X \longrightarrow \frac{f_c + B/2}{B} = R$$

$$\frac{f_{s,min}}{\mathbf{B}} = \mathbf{Y} \qquad \qquad \frac{2f_c + B}{(m+1)\mathbf{B}} = \frac{2f_H}{(m+1)\mathbf{B}}$$



$$g(m,R) = \frac{2}{(m+1)} \frac{f_H}{B} = \frac{2}{(m+1)} R$$

$$m = 0$$
 $g(0,R) = 2R$ $slope = 2$

$$m = 1$$
 $g(1,R) = R$ $slope = 1$

$$m = 2$$
 $g(2,R) = \frac{2}{3}R$ $slope = 2/3$

$$m = 3$$
 $g(3,R) = \frac{1}{2}R$ $slope = 1/2$

$$m = 4$$
 $g(4, R) = \frac{2}{5}R$ $slope = 2/5$

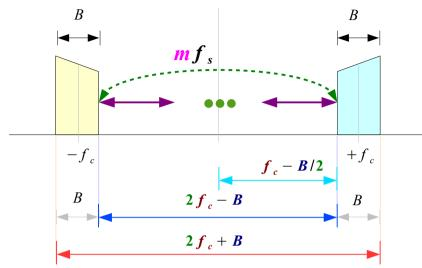
$$m = 5$$
 $g(5,R) = \frac{1}{3}R$ $slope = 1/3$

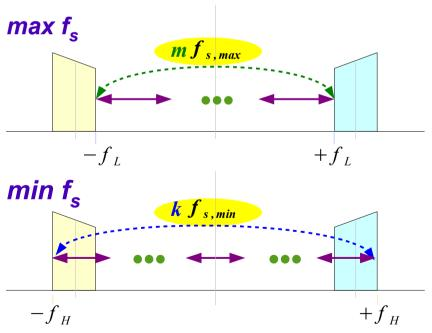
$$m = 6$$
 $g(6,R) = \frac{2}{7}R$ $slope = 2/7$

$$m = 7$$
 $g(7,R) = \frac{1}{4}R$ $slope = 1/4$

$$m = 8$$
 $g(8, R) = \frac{2}{9}R$ $slope = 2/9$

Range of f_s (1)





$$\frac{2f_c + B}{(m+1)} \leq f_s \leq \frac{2f_c - B}{m}$$

$$\frac{2f_H}{(m+1)} \leq f_s \leq \frac{2f_L}{m}$$

$$m+1=k$$

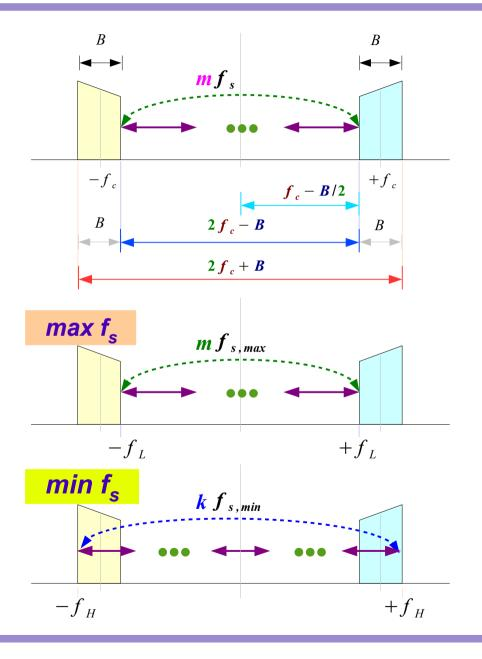
m represents how many f_s are in $2f_c - B$ in max f_s

$$\max f_s = \frac{2 f_c - B}{m} = \frac{2 f_L}{m}$$

k represents how many f_s are in $2f_c + B$ in min f_s

$$\min f_s = \frac{2 f_c + B}{k} = \frac{2 f_H}{k}$$

Range of f_s (2)



$$\frac{2f_c + B}{m+1} \leq f_s \leq \frac{2f_c - B}{m}$$

$$\frac{2f_c + B}{k} \leq f_s \leq \frac{2f_c - B}{k - 1}$$

$$m+1=k$$

min f_s

$$\frac{2f_H}{k} \leq f_s \leq$$

$$\frac{2 f_L}{m}$$

$$k = 2 f_H \leq f_s \leq 2f_L m = 1$$

$$k = 3 \qquad \frac{2}{3} f_H \leq f_s \leq f_L \qquad m = 2$$

$$k = 4 \qquad \frac{1}{2}f_H \leq f_s \leq \frac{2}{3}f_L \qquad m = 3$$

Range of f_s (3)

$$\frac{2f_c + B}{m+1} \leq f_s \leq \frac{2f_c - B}{m}$$

Nyquist Criterion

$$2B \leq f_s$$

$$f_c = 20 MHz$$

B = 5 MHz





min f_e

$$m=1$$

$$\frac{2 \cdot 20 + 5}{1 + 1} = 22.5 \le f_s \le$$

$$\frac{2 \cdot 20 - 5}{1} = 35$$

$$m = 1$$
 \longrightarrow $\frac{2 \cdot 20 + 5}{1 + 1} = 22.5 \le f_s \le \frac{2 \cdot 20 - 5}{1} = 35$ \longrightarrow $f_s = 22.5 \, MHz \quad (10 \le f_s)$

$$m=2$$

$$\frac{2 \cdot 20 + 5}{2 + 1} = 15$$

$$f_s \leq \frac{2\cdot 2}{s}$$

$$\frac{2 \cdot 20 - 5}{2} = 17.5$$

$$m = 2$$
 \Rightarrow $\frac{2 \cdot 20 + 5}{2 + 1} = 15$ $\leq f_s \leq \frac{2 \cdot 20 - 5}{2} = 17.5$ \Rightarrow $f_s = 17.5 MHz$ $(10 \leq f_s)$

$$m=3$$

$$\frac{2 \cdot 20 + 5}{3 + 1} = 11.25 \le f_s = 11.25$$

$$\frac{2 \cdot 20 - 5}{3} = 11.67$$

$$m = 3$$
 \Rightarrow $\frac{2 \cdot 20 + 5}{3 + 1} = 11.25 \le f_s \le \frac{2 \cdot 20 - 5}{3} = 11.67$ \Rightarrow $f_s = 11.25 \, MHz \, (10 \le f_s)$

$$m=4$$

$$\frac{2 \cdot 20 + 5}{4 + 1} = 9$$

$$\geq$$

$$m = 4$$
 \Rightarrow $\frac{2 \cdot 20 + 5}{4 + 1} = 9$ \geq $\frac{2 \cdot 20 - 5}{4} = 8.75$ \Rightarrow X



$$m=5$$

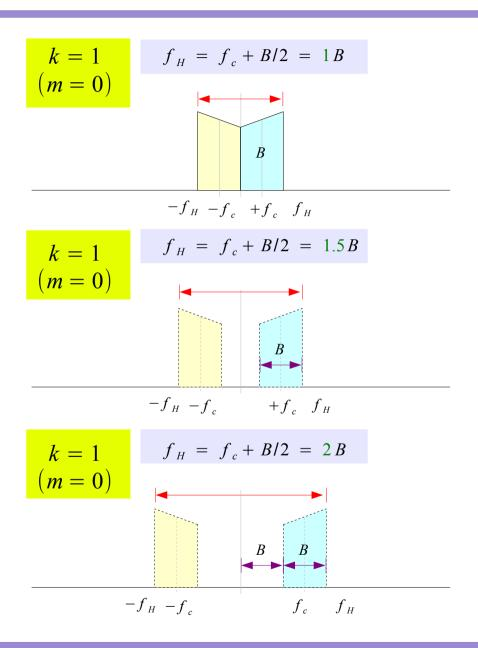
$$m = 5$$
 $\Rightarrow \frac{2 \cdot 20 + 5}{5 + 1} = 7.5$ $\geq \frac{2 \cdot 20 - 5}{5} = 7.0$ \Rightarrow X

$$\geq$$

$$\frac{2 \cdot 20 - 5}{5} = 7.0$$



Example k=1



$$R = f_H / B = 1$$

$$\frac{f_{s,min}}{B} = \frac{2f_H}{kB} = 2$$

$$\frac{f_{s,max}}{B} = \frac{2(f_H - B)}{(k-1)B} = +\infty$$

$$R = f_H / B = 1.5$$

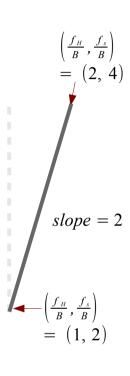
$$\frac{f_{s,min}}{B} = \frac{2f_H}{kB} = 3$$

$$\frac{f_{s,max}}{B} = \frac{2(f_H - B)}{(k-1)B} = +\infty$$

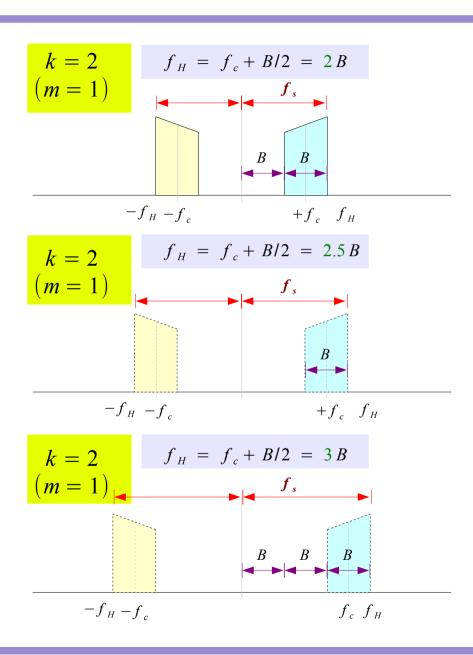
$$R = f_H / B = 2$$

$$\frac{f_{s,min}}{B} = \frac{2f_H}{kB} = 4$$

$$\frac{f_{s,max}}{B} = \frac{2(f_H - B)}{(k-1)B} = +\infty$$



Example k=2



$$R = f_H / B = 2$$

$$\frac{f_{s,min}}{B} = \frac{2f_H}{kB} = 2$$

$$\frac{f_{s,max}}{B} = \frac{2(f_H - B)}{(k-1)B} = 2$$

$$R = f_H / B = 2.5$$

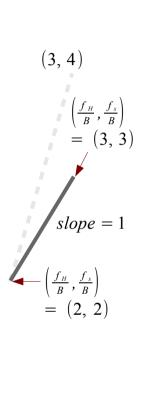
$$\frac{f_{s,min}}{B} = \frac{2f_H}{kB} = 2.5$$

$$\frac{f_{s,max}}{B} = \frac{2(f_H - B)}{(k-1)B} = 3$$

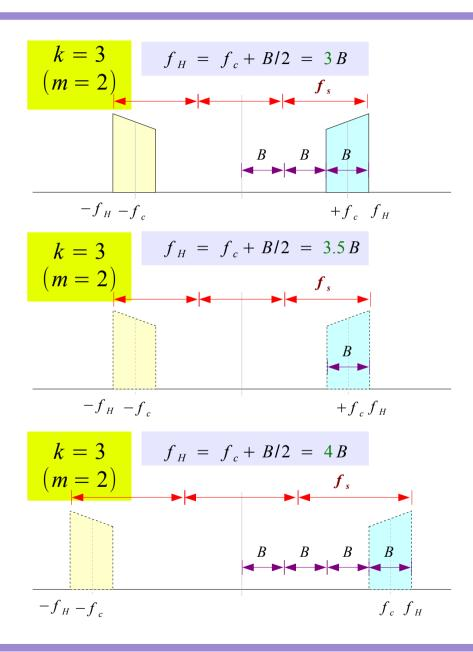
$$R = f_H / B = 3$$

$$R = f_H / B = 3$$

 $\frac{f_{s,max}}{R} = \frac{2(f_H - B)}{(k-1)R} = 4$



Example k=3



$$R = f_H / B = 3$$

$$\frac{f_{s,min}}{B} = \frac{2f_H}{kB} = 2$$

$$\frac{f_{s,max}}{B} = \frac{2(f_H - B)}{(k-1)B} = 2$$

$$R = f_H / B = 3.5$$

$$\frac{f_{s,min}}{B} = \frac{2f_H}{kB} = \frac{7}{3}$$

$$\frac{f_{s,max}}{B} = \frac{2(f_H - B)}{(k-1)B} = 3$$

$$R = f_H / B = 4$$

$$\frac{f_{s,min}}{B} = \frac{2f_H}{kB} = \frac{8}{3}$$

$$\frac{f_{s,max}}{B} = \frac{2(f_H - B)}{(k-1)B} = 4$$

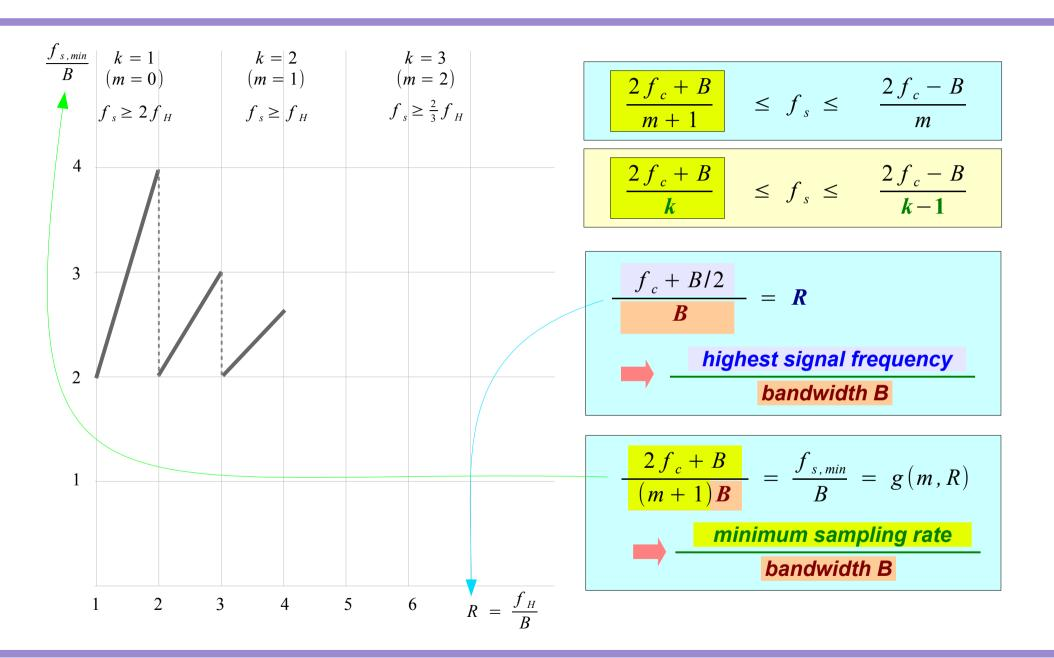
$$(3, 4) \left(\frac{f_H}{B}, \frac{f_s}{B}\right)$$

$$= (4, \frac{8}{3})$$

$$slope = \frac{2}{3}$$

$$\left(\frac{f_H}{B}, \frac{f_s}{B}\right)$$

$$= (3, 2)$$



$$\frac{f_{s,min}}{B} \mid k = 1 \\
(m = 0) \quad f_{s} \ge 2f_{H}$$

$$4$$

$$1$$

$$1$$

$$1$$

$$1$$

$$1$$

$$1$$

$$1$$

$$1$$

$$1$$

$$1$$

$$1$$

$$1$$

$$1$$

$$1$$

$$1$$

$$1$$

$$1$$

$$1$$

$$1$$

$$1$$

$$1$$

$$1$$

$$1$$

$$1$$

$$1$$

$$1$$

$$1$$

$$1$$

$$1$$

$$1$$

$$1$$

$$1$$

$$1$$

$$1$$

$$1$$

$$1$$

$$1$$

$$1$$

$$1$$

$$1$$

$$1$$

$$1$$

$$1$$

$$1$$

$$1$$

$$1$$

$$1$$

$$1$$

$$1$$

$$1$$

$$1$$

$$1$$

$$1$$

$$1$$

$$1$$

$$1$$

$$1$$

$$1$$

$$1$$

$$1$$

$$1$$

$$1$$

$$1$$

$$1$$

$$1$$

$$1$$

$$1$$

$$1$$

$$1$$

$$1$$

$$1$$

$$1$$

$$1$$

$$1$$

$$1$$

$$1$$

$$1$$

$$1$$

$$1$$

$$1$$

$$1$$

$$1$$

$$1$$

$$1$$

$$1$$

$$1$$

$$1$$

$$1$$

$$1$$

$$1$$

$$1$$

$$1$$

$$1$$

$$1$$

$$1$$

$$1$$

$$1$$

$$1$$

$$1$$

$$1$$

$$1$$

$$1$$

$$1$$

$$1$$

$$1$$

$$1$$

$$1$$

$$1$$

$$1$$

$$1$$

$$1$$

$$1$$

$$1$$

$$1$$

$$1$$

$$1$$

$$1$$

$$1$$

$$1$$

$$1$$

$$1$$

$$1$$

$$1$$

$$1$$

$$1$$

$$1$$

$$1$$

$$1$$

$$1$$

$$1$$

$$1$$

$$1$$

$$1$$

$$1$$

$$1$$

$$1$$

$$1$$

$$1$$

$$1$$

$$1$$

$$1$$

$$1$$

$$1$$

$$1$$

$$1$$

$$1$$

$$1$$

$$1$$

$$1$$

$$1$$

$$1$$

$$1$$

$$1$$

$$1$$

$$1$$

$$1$$

$$1$$

$$1$$

$$1$$

$$1$$

$$1$$

$$1$$

$$1$$

$$1$$

$$1$$

$$1$$

$$1$$

$$1$$

$$1$$

$$1$$

$$1$$

$$1$$

$$1$$

$$1$$

$$1$$

$$1$$

$$1$$

$$1$$

$$1$$

$$1$$

$$1$$

$$1$$

$$1$$

$$1$$

$$1$$

$$1$$

$$1$$

$$1$$

$$1$$

$$1$$

$$1$$

$$1$$

$$1$$

$$1$$

$$1$$

$$1$$

$$1$$

$$1$$

$$1$$

$$1$$

$$1$$

$$1$$

$$1$$

$$1$$

$$1$$

$$1$$

$$1$$

$$1$$

$$1$$

$$1$$

$$1$$

$$1$$

$$1$$

$$1$$

$$1$$

$$1$$

$$1$$

$$1$$

$$1$$

$$1$$

$$1$$

$$1$$

$$1$$

$$1$$

$$1$$

$$1$$

$$1$$

$$1$$

$$1$$

$$1$$

$$1$$

$$1$$

$$1$$

$$1$$

$$1$$

$$1$$

$$1$$

$$1$$

$$1$$

$$1$$

$$1$$

$$1$$

$$1$$

$$1$$

$$1$$

$$1$$

$$1$$

$$1$$

$$1$$

$$1$$

$$1$$

$$1$$

$$1$$

$$1$$

$$1$$

$$1$$

$$1$$

$$1$$

$$1$$

$$1$$

$$1$$

$$1$$

$$1$$

$$1$$

$$1$$

$$1$$

$$1$$

$$1$$

$$1$$

$$1$$

$$1$$

$$1$$

$$1$$

$$1$$

$$1$$

$$1$$

$$1$$

$$1$$

$$1$$

$$1$$

$$1$$

$$1$$

$$1$$

$$1$$

$$1$$

$$1$$

$$1$$

$$1$$

$$1$$

$$1$$

$$1$$

$$1$$

$$1$$

$$1$$

$$1$$

$$1$$

$$1$$

$$1$$

$$1$$

$$1$$

$$1$$

$$1$$

$$1$$

$$1$$

$$1$$

$$1$$

$$1$$

$$1$$

$$1$$

$$1$$

$$1$$

$$1$$

$$1$$

$$1$$

$$1$$

$$1$$

$$1$$

$$1$$

$$1$$

$$1$$

$$1$$

$$1$$

$$1$$

$$1$$

$$1$$

$$1$$

$$1$$

$$1$$

$$1$$

$$1$$

$$1$$

$$\frac{2f_c + B}{m+1} \leq f_s \leq \frac{2f_c - B}{m}$$

$$\frac{2f_c + B}{k} \leq f_s \leq \frac{2f_c - B}{k - 1}$$

$$\frac{f_c + B/2}{B} = R$$



highest signal frequency

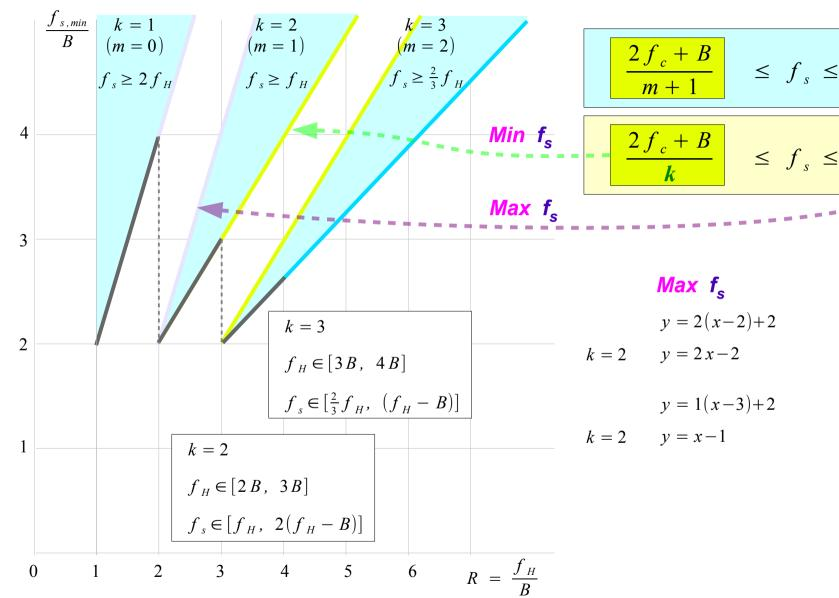
bandwidth B

$$\frac{2 f_c + B}{(m+1)B} = \frac{f_{s,min}}{B} = g(m,R)$$



minimum sampling rate

bandwidth B



$$\frac{2f_c + B}{m+1} \le f_s \le \frac{2f_c - B}{m}$$

$$\frac{2f_c + B}{k} \leq f_s \leq \frac{2f_c - B}{k - 1}$$

$$y = 2(x-2)+2$$

$$y = 1(x-3)+2$$

$Min f_s$

$$y = 1(x-2)+2$$

$$y = x$$

$$y = \frac{2}{3}(x-3) + 2$$

$$y = \frac{2}{3}x$$

References

- [1] http://en.wikipedia.org/
- [2] J.H. McClellan, et al., Signal Processing First, Pearson Prentice Hall, 2003
- [3] A "graphical interpretation" of the DFT and FFT, by Steve Mann
- [4] R. G. Lyons, Understanding Digital Signal Processing, 1997