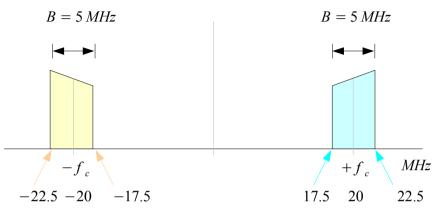
Bandpass Sampling (2B)

•

•

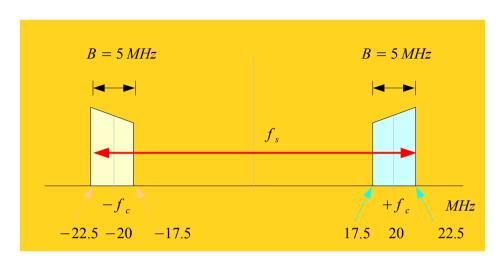
Copyright (c) 2009 - 2012 Young W. Lim.
Permission is granted to copy, distribute and/or modify this document under the terms of the GNU Free Documentation License, Version 1.2 or any later version published by the Free Software Foundation; with no Invariant Sections, no Front-Cover Texts, and no Back-Cover Texts. A copy of the license is included in the section entitled "GNU Free Documentation License".
Please send corrections (or suggestions) to youngwlim@hotmail.com.
This document was produced by using OpenOffice and Octave.
This document was produced by using OpenOffice and Octave.

Band-limited Signal

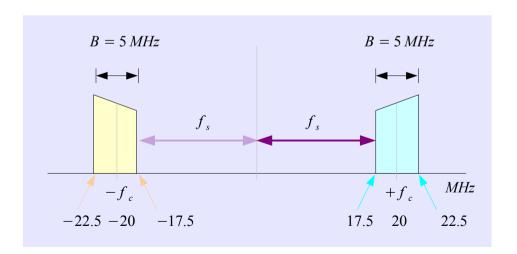




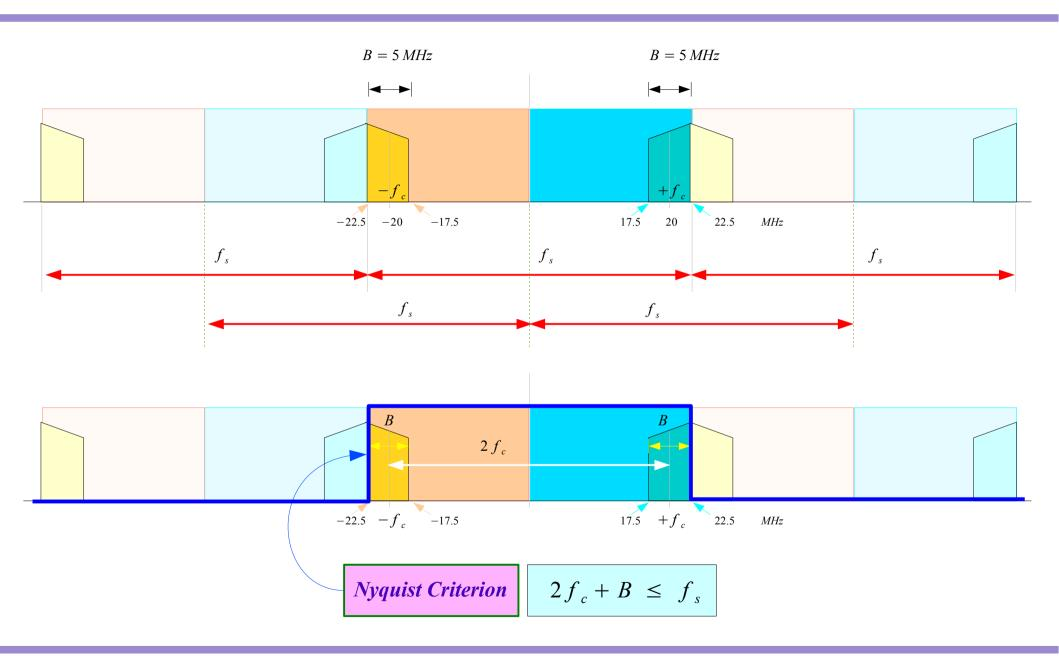
- Bandpass Sampling
- IF filtering
- Harmonic Sampling
- Sub-Nyquist Sampling



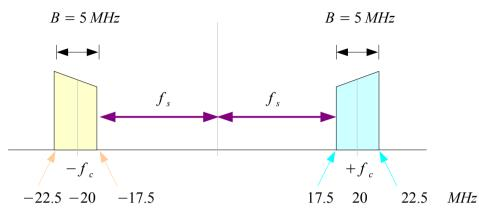
Lowpass Sampling

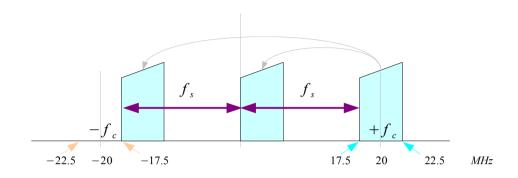


Low-pass Signal Sampling



Band-pass Signal Sampling





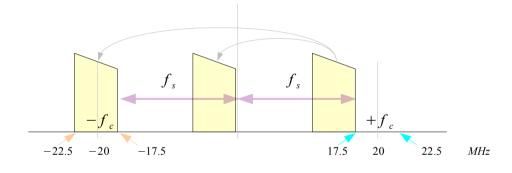


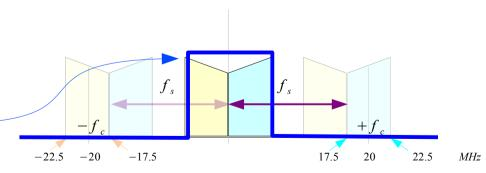


- IF filtering
- Harmonic Sampling
- Sub-Nyquist Sampling









Sampling Frequency f_s (1)

Assume there are m multiples of f_s

Given an integer m

$$2f_c - B = m \cdot f_s$$

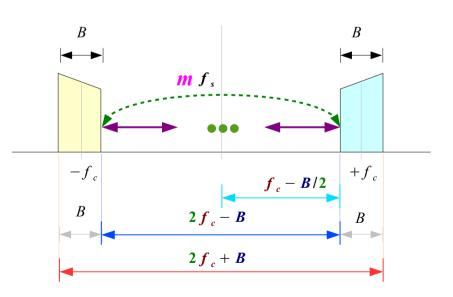
 $Max f_s$ condition

 f_s can be decreased according to the following condition without introducing aliasing problems

$$2f_c + B = (m+1) \cdot f_s$$



Min f_s condition



Given Band-pass Signal is characterized by

- Bandwidth B
- Carrier Frequency f_c

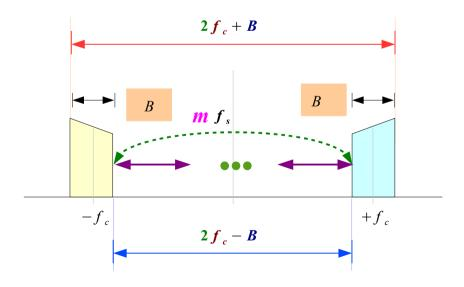
$$\frac{2f_c + B}{m+1} \le f_s \le \left[\frac{2f_c - B}{m} \right]$$

Sampling Frequency f_s (2)

$$\frac{2f_c + B}{m+1} \leq f_s \leq \frac{2f_c - B}{m}$$

Given Band-pass Signal is characterized by

- Bandwidth B
- Carrier Frequency f_c
- Normalization by B

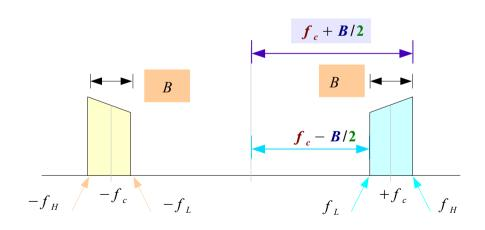


$$\frac{2f_c + B}{(m+1)B} \leq \frac{f_s}{B} \leq \frac{2f_c - B}{mB}$$

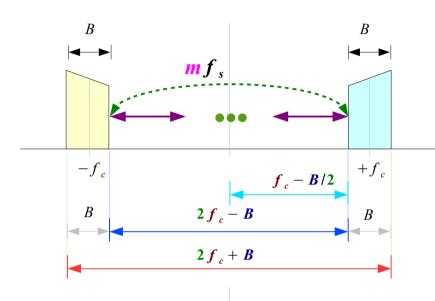
$$\frac{2f_H}{(m+1)B} \leq \frac{f_s}{B} \leq \frac{2f_L}{mB}$$

$$f_H = f_c + B/2$$
 Highest frequency

$$f_L = f_c - B/2$$
 Lowest frequency



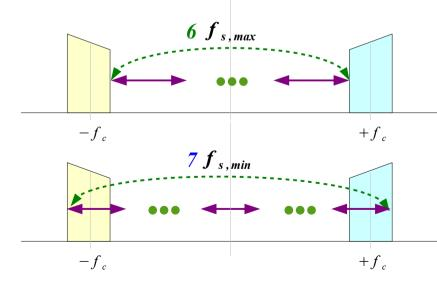
Example m=6(1)



$$\frac{2f_c + B}{m+1} \le f_s \le \frac{2f_c - B}{m}$$

When m = 6

$$\min f_{s} \quad \frac{2f_{c} + B}{7} \leq f_{s} \leq \frac{2f_{c} - B}{6} \quad \max f_{s}$$

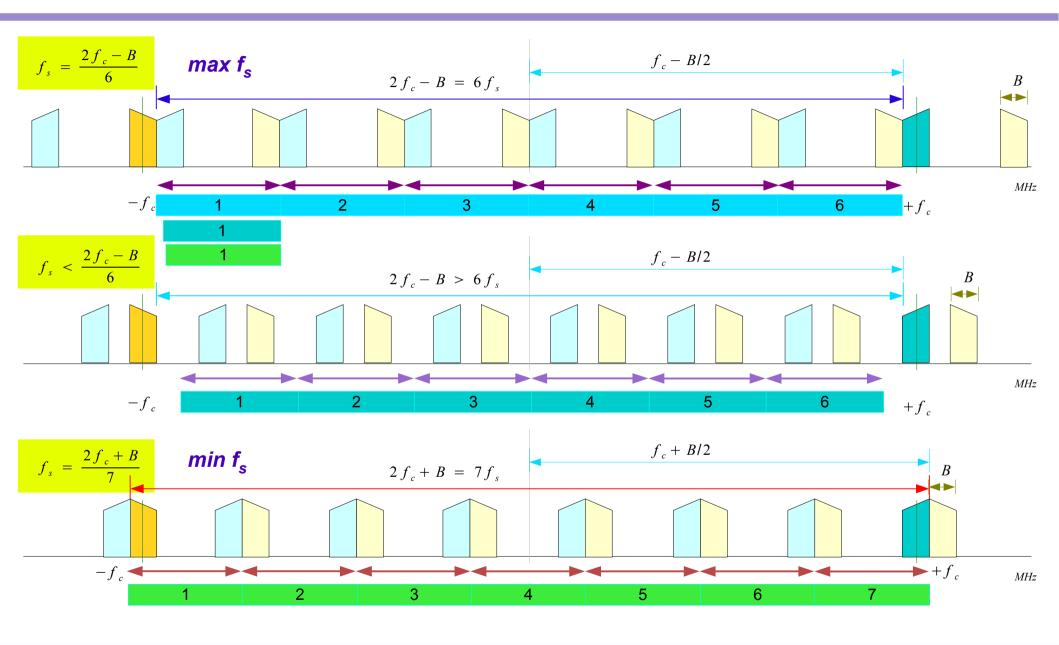


$$\max f_s = \frac{2f_c - B}{6}$$

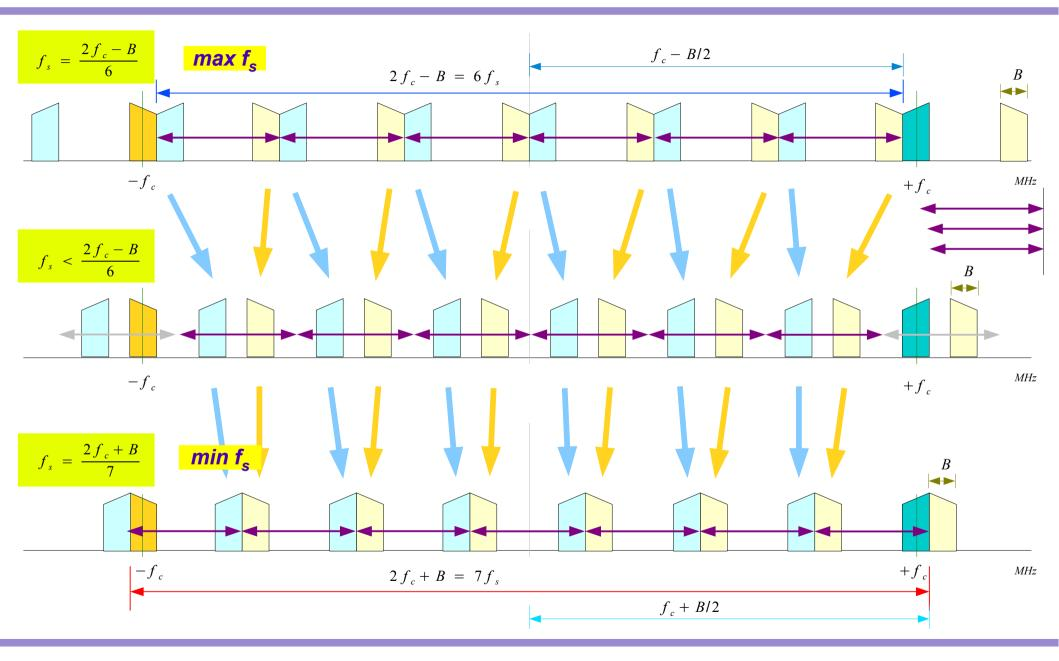
$$min f_s = \frac{2 f_c + B}{7}$$

8

Example m=6 (2)



Example m=6 (3)



Minimum f_s Plot (1)

$$\frac{2f_c + B}{m+1} \leq f_s \leq \frac{2f_c - B}{m}$$

$$\frac{f_c + B/2}{B} = R \longrightarrow X$$

$$\frac{highest \ signal \ frequency}{bandwidth \ B}$$

$$\frac{2f_c + B}{(m+1)B} = \frac{f_{s,min}}{B}$$

$$\frac{minimum \ sampling \ rate}{bandwidth \ B}$$

X-Y Plot



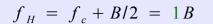
This plot shows $\min f_s$ normalized by B, for the given bandpass signal that is characterized by R and the given parameter m

Characterized by

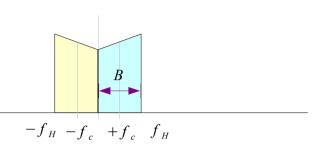
- Bandwidth B
- Carrier Frequency f_c = $\frac{f_c + B/2}{B}$

$$R = \frac{f_B}{B}$$
$$= \frac{f_c + B/2}{B}$$

Minimum f_s Plot (2)

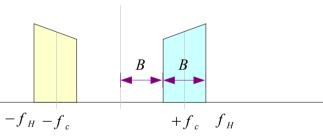


$$R = f_H / B = 1$$



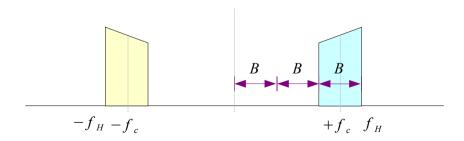
$$f_H = f_c + B/2 = 2B$$

$$R = f_H / B = 2$$



$$f_H = f_c + B/2 = 3B$$

$$R = f_H / B = 3$$



X-Y Plot

 $\frac{f_{s,min}}{B}$

This plot shows min f_s normalized by B, for the given bandpass signal that is characterized by R and the given parameter m



- Bandwidth B
- Carrier Frequency f_c

$$R = \frac{f_H}{B}$$
$$= \frac{f_c + B/2}{B}$$

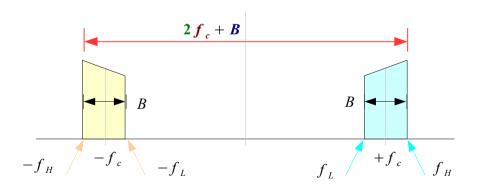
X

Minimum f_s Plot (3)

$$\frac{2f_c + B}{m+1} \leq f_s \leq \frac{2f_c - B}{m}$$

$$\frac{f_H}{B} = X \longrightarrow \frac{f_c + B/2}{B} = R$$

$$\frac{f_{s,min}}{\mathbf{B}} = \mathbf{Y} \qquad \frac{2f_c + B}{(m+1)\mathbf{B}} = \frac{2f_H}{(m+1)\mathbf{B}}$$



$$g(m,R) = \frac{2}{(m+1)} \frac{f_H}{B} = \frac{2}{(m+1)} R$$

$$m = 0$$
 $g(0,R) = 2R$ $slope = 2$

$$m = 1$$
 $g(1,R) = R$ $slope = 1$

$$m = 2$$
 $g(2,R) = \frac{2}{3}R$ $slope = 2/3$

$$m = 3$$
 $g(3,R) = \frac{1}{2}R$ $slope = 1/2$

$$m = 4$$
 $g(4, R) = \frac{2}{5}R$ $slope = 2/5$

$$m = 5$$
 $g(5,R) = \frac{1}{3}R$ $slope = 1/3$

$$m = 6$$
 $g(6,R) = \frac{2}{7}R$ $slope = 2/7$

$$m = 7$$
 $g(7,R) = \frac{1}{4}R$ $slope = 1/4$

$$m = 8$$
 $g(8, R) = \frac{2}{9}R$ $slope = 2/9$

Minimum f_s Plot (4)

$$g(m,R) = \frac{2}{(m+1)} \frac{f_H}{B} = \frac{2}{(m+1)} R$$

$$m = 0$$
 $g(0,R) = 2R$ $slope = 2$
 $m = 1$ $g(1,R) = R$ $slope = 1$
 $m = 2$ $g(2,R) = \frac{2}{3}R$ $slope = 2/3$
 $m = 3$ $g(3,R) = \frac{1}{2}R$ $slope = 1/2$
 $m = 4$ $g(4,R) = \frac{2}{5}R$ $slope = 2/5$
 $m = 5$ $g(5,R) = \frac{1}{3}R$ $slope = 1/3$
 $m = 6$ $g(6,R) = \frac{2}{7}R$ $slope = 2/7$
 $m = 7$ $g(7,R) = \frac{1}{4}R$ $slope = 1/4$

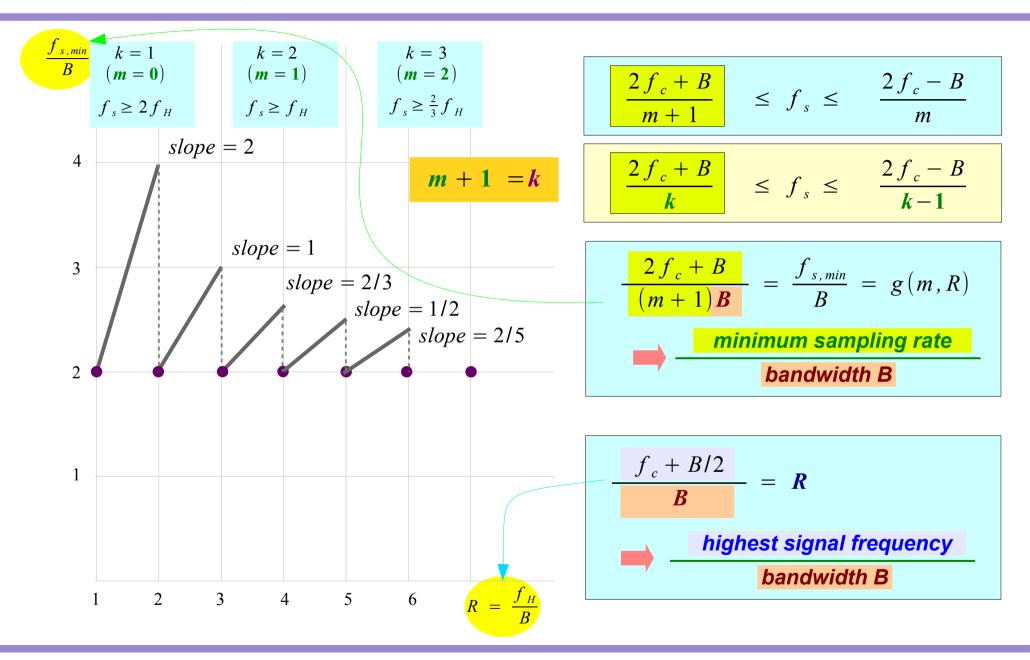
$$R = m+1$$
 \Rightarrow $g(m, m+1) = 2$

$$m = 0$$
 $R = 1$
 \Rightarrow
 $g(0,1) = 2$
 $m = 1$
 $R = 2$
 \Rightarrow
 $g(1,2) = 2$
 $m = 2$
 $R = 3$
 \Rightarrow
 $g(2,3) = 2$
 $m = 3$
 $R = 4$
 \Rightarrow
 $g(3,4) = 2$
 $m = 4$
 $R = 5$
 \Rightarrow
 $g(4,5) = 2$
 $m = 5$
 $R = 6$
 \Rightarrow
 $g(5,6) = 2$
 $m = 6$
 $R = 7$
 \Rightarrow
 $g(6,7) = 2$
 $m = 7$
 $R = 8$
 \Rightarrow
 $g(7,8) = 2$
 $m = 8$
 $R = 9$
 \Rightarrow
 $g(8,9) = 2$

m = 8 $g(8, R) = \frac{2}{9}R$

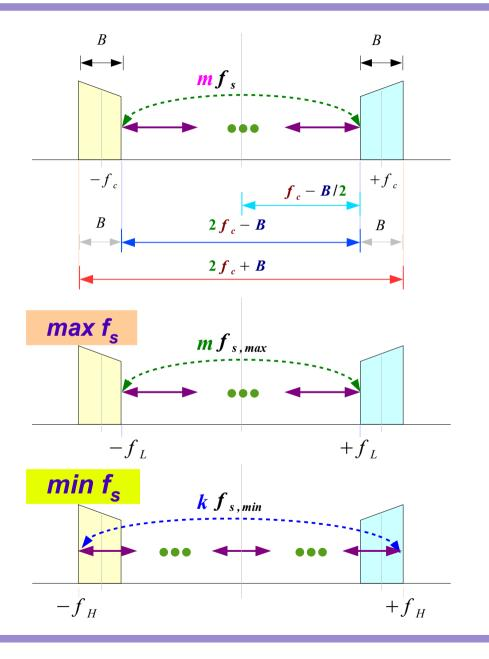
slope = 2/9

Minimum f_s Plot (5)



4/2/12

Min, Max Condition on f_s (1)



$$\frac{2f_c + B}{m+1} \leq f_s \leq \frac{2f_c - B}{m}$$

$$\frac{2f_c + B}{k} \leq f_s \leq \frac{2f_c - B}{k - 1}$$

$$m+1=k$$

min f_s

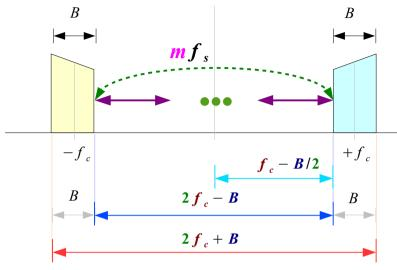
$$\frac{2f_H}{k}$$
 $\leq f_s \leq$

$$k = 2 f_H \leq f_s \leq 2f_L m = 1$$

$$k = 3 \qquad \frac{2}{3} f_H \leq f_s \leq f_L \qquad m = 2$$

$$k = 4 \qquad \frac{1}{2}f_H \leq f_s \leq \frac{2}{3}f_L \qquad m = 3$$

Min, Max Condition on f_s (2)





max f_s

$$\leq f_s \leq$$

$$\frac{2f_L}{m}$$

$$k = m + 1$$

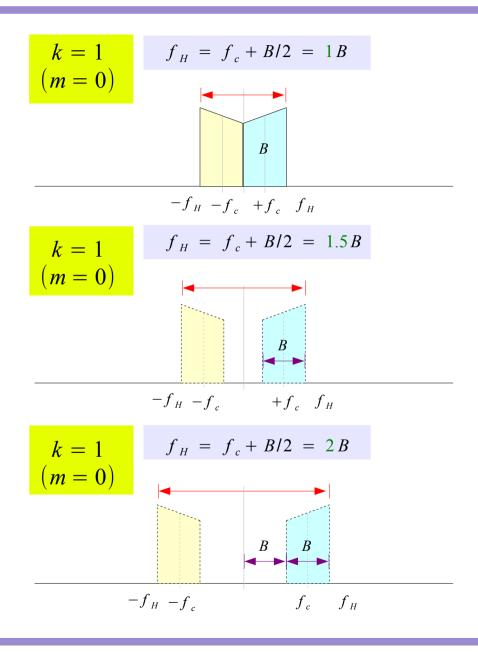
m represents how many f_s are in $2f_c - B$ in max f_s

$$\max f_s = \frac{2 f_c - B}{m} = \frac{2 f_L}{m}$$

k represents how many f_s are in $2f_c + B$ in min f_s

$$\min f_s = \frac{2 f_c + B}{k} = \frac{2 f_H}{k}$$

Example k=1 (m=0)



$$R = f_H / B = 1$$

$$\frac{f_{s,min}}{B} = \frac{2f_H}{kB} = 2$$

$$\frac{f_{s,max}}{B} = \frac{2(f_H - B)}{(k-1)B} = +\infty$$

$$R = f_H / B = 1.5$$

$$\frac{f_{s,min}}{B} = \frac{2f_H}{kB} = 3$$

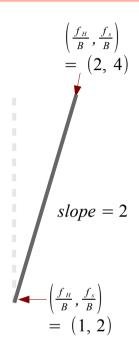
$$\frac{f_{s,max}}{B} = \frac{2(f_H - B)}{(k-1)B} = +\infty$$

$$R = f_H / B = 2$$

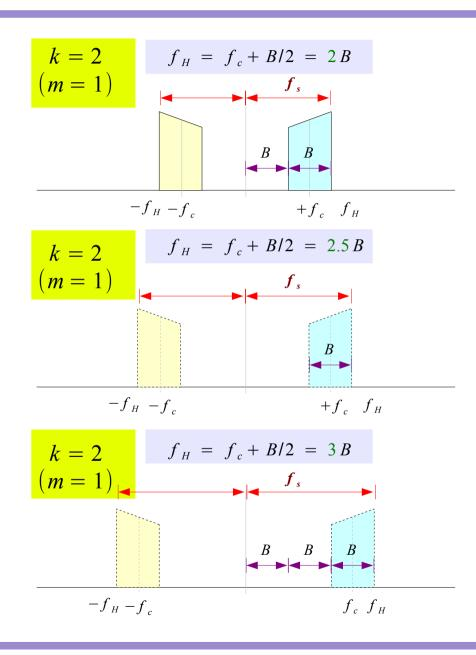
$$\frac{f_{s,min}}{B} = \frac{2f_H}{kB} = 4$$

$$\frac{f_{s,max}}{B} = \frac{2(f_H - B)}{(k-1)B} = +\infty$$

$R \in [1, 2]$



Example k=2 (m=1)



$$R = f_H / B = 2$$

$$\frac{f_{s,min}}{B} = \frac{2f_H}{kB} = 2$$

$$\frac{f_{s,max}}{B} = \frac{2(f_H - B)}{(k-1)B} = 2$$

$$R = f_H / B = 2.5$$

$$\frac{f_{s,min}}{B} = \frac{2f_H}{kB} = 2.5$$

$$f = 2(f_H - B)$$

$$\frac{f_{s,max}}{B} = \frac{2(f_H - B)}{(k-1)B} = 3$$

$$R = f_H / B = 3$$

$$\frac{f_{s,min}}{B} = \frac{2f_H}{kB} = 3$$

$$\frac{f_{s,max}}{B} = \frac{2(f_H - B)}{(k-1)B} = 4$$

$R \in [2, 3]$

$$(3, 4)$$

$$\begin{pmatrix} \frac{f_H}{B}, \frac{f_s}{B} \end{pmatrix}$$

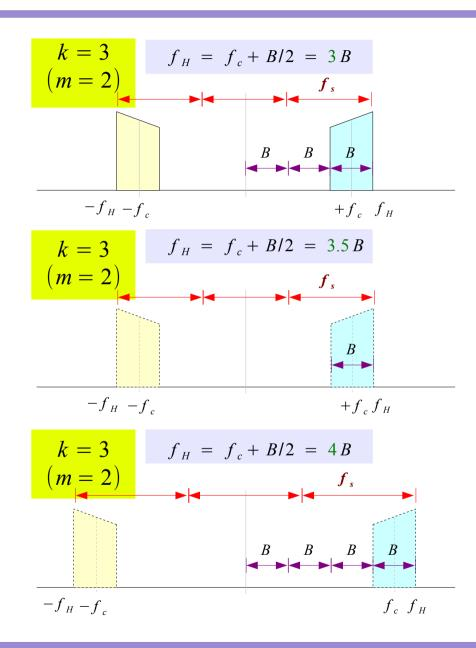
$$= (3, 3)$$

$$slope = 1$$

$$-\left(\frac{f_H}{B}, \frac{f_s}{B}\right)$$

$$= (2, 2)$$

Example k=3 (m=2)



$$R = f_H / B = 3$$

$$\frac{f_{s,min}}{B} = \frac{2f_H}{kB} = 2$$

$$\frac{f_{s,max}}{B} = \frac{2(f_H - B)}{(k-1)B} = 2$$

$$R = f_H / B = 3.5$$

$$\frac{f_{s,min}}{B} = \frac{2f_H}{kB} = \frac{7}{3}$$

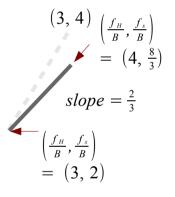
$$\frac{f_{s,max}}{B} = \frac{2(f_H - B)}{(k-1)B} = 3$$

$$R = f_H / B = 4$$

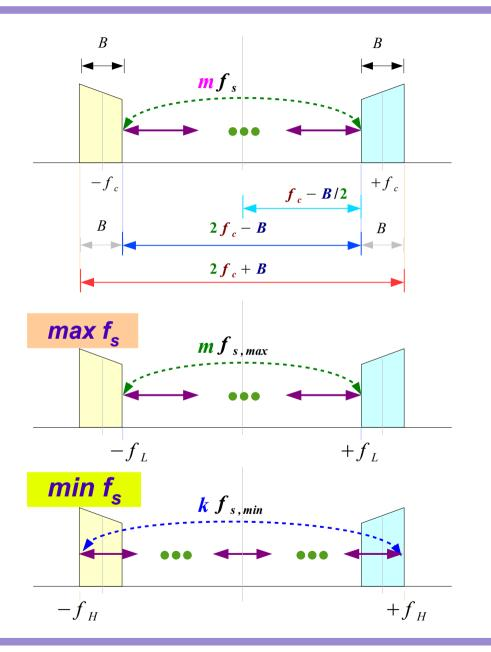
$$\frac{f_{s,min}}{B} = \frac{2f_H}{kB} = \frac{8}{3}$$

$$\frac{f_{s,max}}{B} = \frac{2(f_H - B)}{(k-1)B} = 4$$

$$R \in [3, 4]$$



Min, Max Condition on f_s (2)



$$\frac{2f_c + B}{m+1} \leq f_s \leq \frac{2f_c - B}{m}$$

$$\frac{2f_c + B}{k} \leq f_s \leq \frac{2f_c - B}{k - 1}$$

$$m+1=k$$

min f_s

$$\frac{2f_H}{k} \leq f_s \leq$$

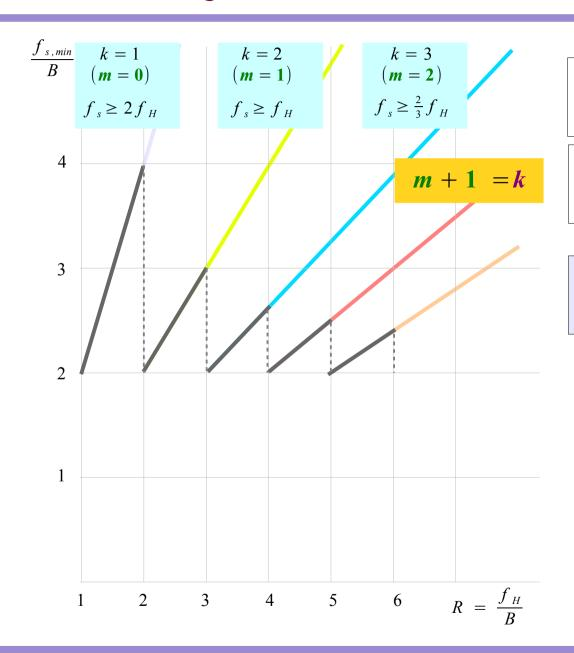
$$\frac{2 f_L}{m}$$

$$k = 2 f_H \leq f_s \leq 2f_L m = 1$$

$$k = 3 \qquad \frac{2}{3} f_H \leq f_s \leq f_L \qquad m = 2$$

$$k = 4 \qquad \frac{1}{2}f_H \leq f_s \leq \frac{2}{3}f_L \qquad m = 3$$

Min Max f_s Plot (1)

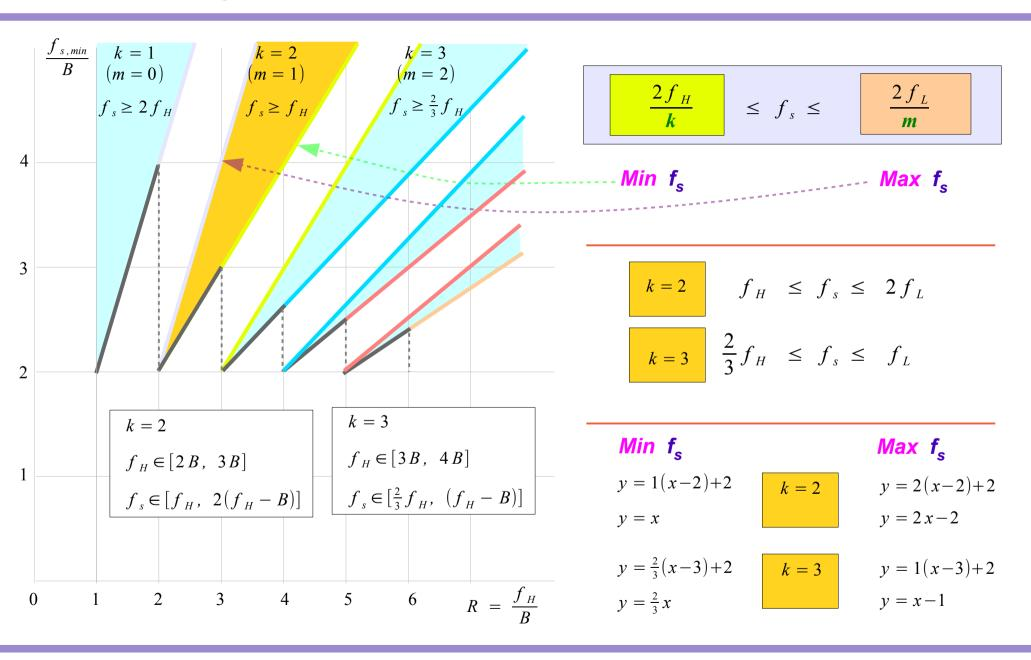


$$\frac{2f_c + B}{m+1} \leq f_s \leq \frac{2f_c - B}{m}$$

$$\frac{2f_c + B}{k} \leq f_s \leq \frac{2f_c - B}{k - 1}$$

$$\frac{2f_H}{k} \leq f_s \leq \frac{2f_L}{m}$$

Min Max f_s Plot (2)



Range of f_s when R=4.5, B=5 (1)

$$\frac{2f_c + B}{m+1} \leq f_s \leq \frac{2f_c - B}{m}$$

Nyquist Criterion

$$2B \leq f_s$$

$$f_c = 20 MHz$$

$$B = 5 MHz$$





min f_e

max f_s Optimum Sampling Frequency

$$m = 1$$
 \Rightarrow $\frac{2 \cdot 20 + 5}{1 + 1} = 22.5 \le f_s \le \frac{2 \cdot 20 - 5}{1} = 35$ \Rightarrow $f_s = 22.5 \, MHz \quad (10 \le f_s)$

$$m=2$$

$$\frac{2 \cdot 20 + 5}{2 + 1} = 15$$

$$\leq f_s \leq$$

$$\frac{2 \cdot 20 - 5}{2} = 17.5$$

$$m = 2$$
 \Rightarrow $\frac{2 \cdot 20 + 5}{2 + 1} = 15$ $\leq f_s \leq \frac{2 \cdot 20 - 5}{2} = 17.5$ \Rightarrow $f_s = 17.5 MHz$ $(10 \leq f_s)$

$$m=3$$

$$\frac{2 \cdot 20 + 5}{3 + 1} = 11.25 \le f_s$$

$$\frac{2 \cdot 20 - 5}{3} = 11.67$$

$$m = 3$$
 \Rightarrow $\frac{2 \cdot 20 + 5}{3 + 1} = 11.25 \le f_s \le \frac{2 \cdot 20 - 5}{3} = 11.67$ \Rightarrow $f_s = 11.25 \, MHz \, (10 \le f_s)$

$$m=4$$

$$\frac{2 \cdot 20 + 5}{4 + 1} = 9$$

$$\geq$$

$$m = 4$$
 \Rightarrow $\frac{2 \cdot 20 + 5}{4 + 1} = 9$ \geq $\frac{2 \cdot 20 - 5}{4} = 8.75$ \Rightarrow X



$$m=5$$

$$m = 5$$
 $\Rightarrow \frac{2 \cdot 20 + 5}{5 + 1} = 7.5$ $\geq \frac{2 \cdot 20 - 5}{5} = 7.0$ \Rightarrow X

$$\geq$$

$$\frac{2\cdot20-5}{5}=7.$$



Range of f_s when R=4.5, B=5 (2)

$$\frac{2f_c + B}{m+1} \leq f_s \leq \frac{2f_c - B}{m}$$

Nyquist Criterion

$$2B \leq f_s$$

$$f_c = 20 \, MHz$$

$$B = 5 MHz$$

$$\frac{2f_H}{k} \leq f_s \leq \frac{2f_L}{m}$$

$$\frac{2 f_L}{m}$$

$$f_H = f_c + B/2 = 22.5 MHz$$

 $f_L = f_c - B/2 = 17.5 MHz$

min f_e

 $max f_s$

$$k=2$$
 $m=1$

$$f_H \leq f_s \leq 2f_L$$



$$22.5 \le f_s \le 35$$

$$k=3$$
 $m=2$

$$k = 3 \quad m = 2 \qquad \Longrightarrow \qquad \frac{2}{3} f_H \leq f_s \leq f_L$$



$$15.0 \le f_s \le 17.5$$

$$k=4$$
 $m=3$

$$k=4$$
 $m=3$ $\frac{1}{2}f_H \leq f_s \leq \frac{2}{3}f_L$

$$11.2 \le f_s \le 11.67$$

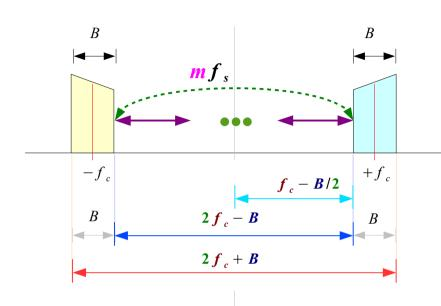
$$k=5$$
 $m=4$

$$k=5$$
 $m=4$ \Longrightarrow $\frac{2}{5}f_H \leq f_s \leq \frac{1}{2}f_L$

$$k=6$$
 $m=5$

$$k=6$$
 $m=5$ $\frac{1}{3}f_H \leq f_s \leq \frac{2}{5}f_L$

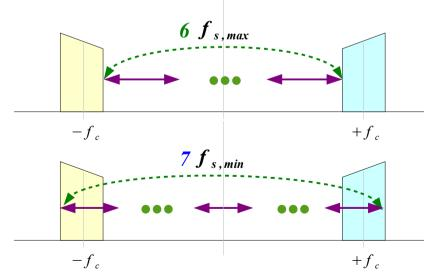
Range of f_s when R=4.5, B=5 (3)



$$\frac{2f_c + B}{m+1} \le f_s \le \frac{2f_c - B}{m}$$

When m = 6

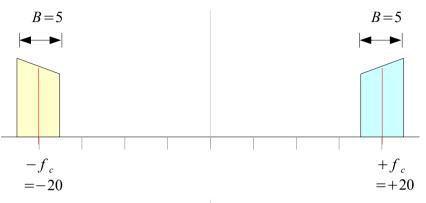
$$min f_s$$
 $\frac{2f_c + B}{7} \le f_s \le \frac{2f_c - B}{6}$ $max f_s$




$$\max f_s = \frac{2f_c - B}{6}$$

$$min f_s = \frac{2 f_c + B}{7}$$

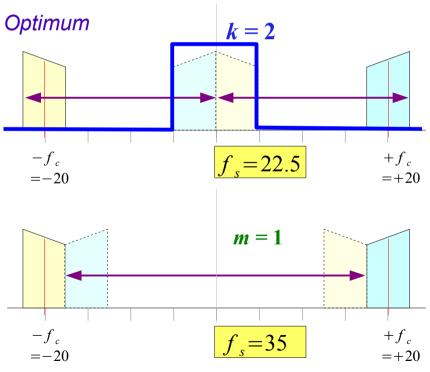
Range of f_s when R=4.5, B=5 (4)

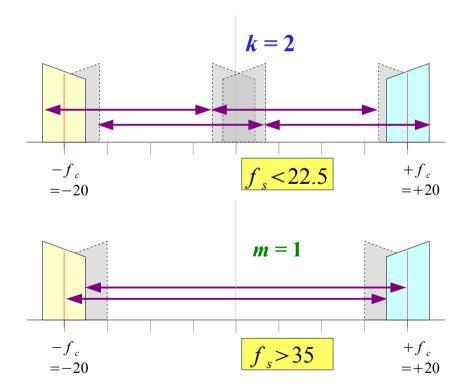




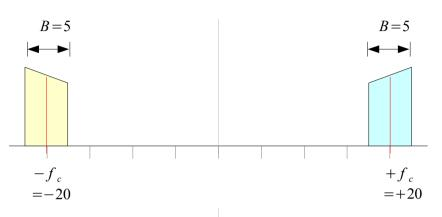
 $min f_s \quad k = 2 \qquad m = 1 \quad max f_s$

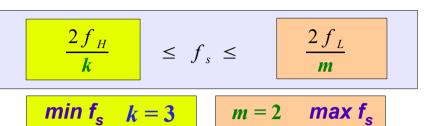
$$22.5 = f_H \le f_s \le 2f_L = 35$$

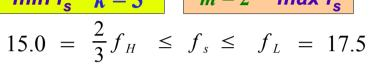


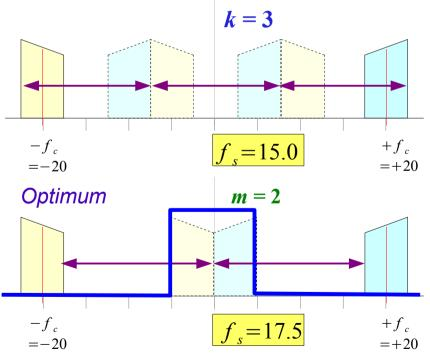


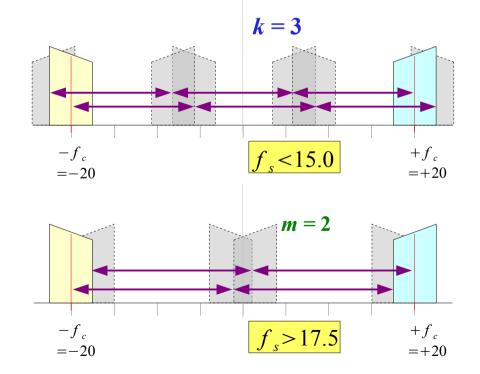
Range of f_s when R=4.5, B=5 (5)



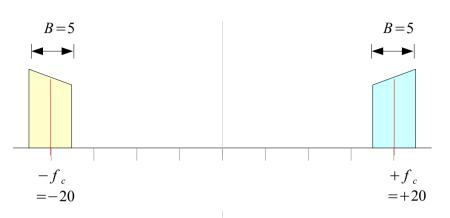


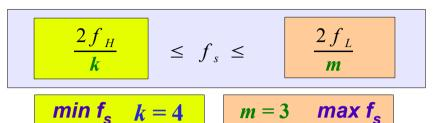


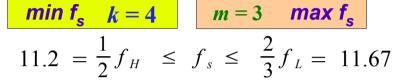


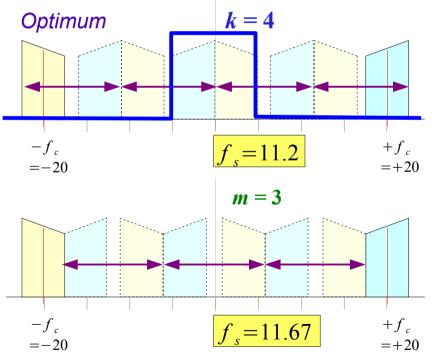


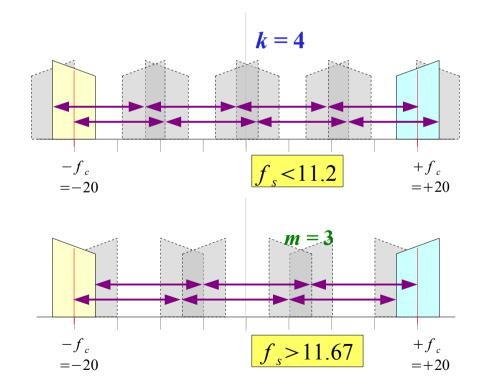
Range of f_s when R=4.5, B=5 (6)



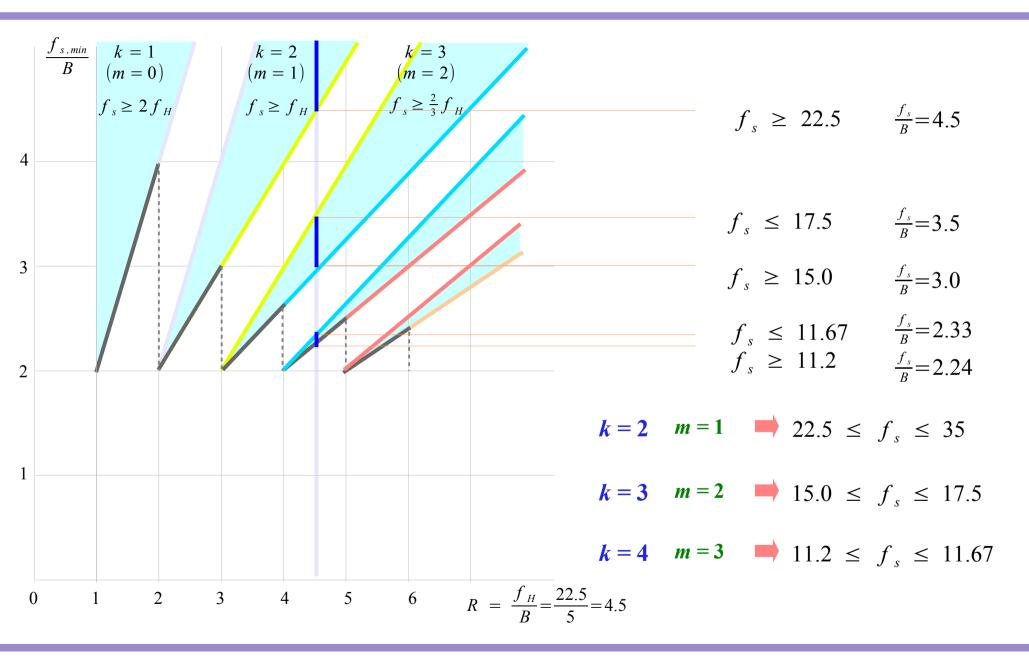




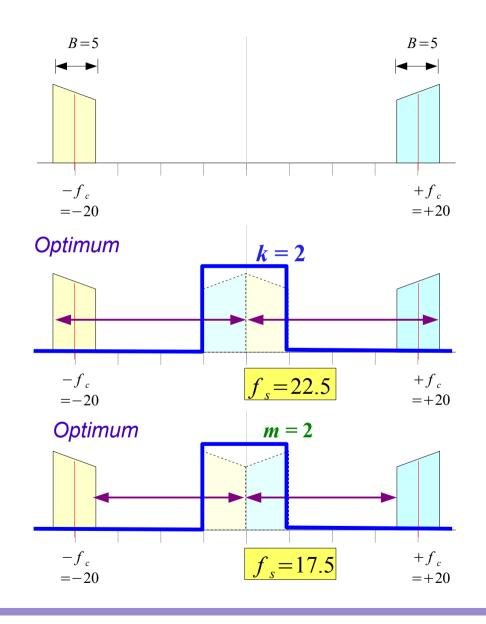


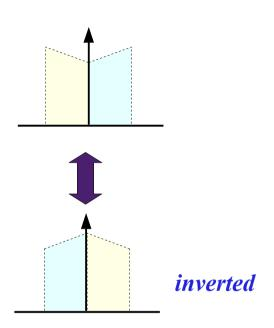


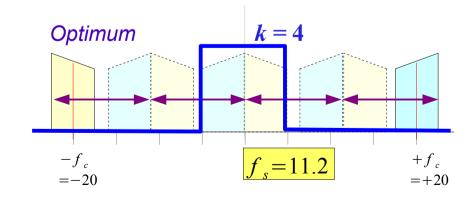
Range of f_s when R=4.5, B=5 (7)



Spectral Inversion







References

- [1] http://en.wikipedia.org/
- [2] J.H. McClellan, et al., Signal Processing First, Pearson Prentice Hall, 2003
- [3] A "graphical interpretation" of the DFT and FFT, by Steve Mann
- [4] R. G. Lyons, Understanding Digital Signal Processing, 1997