

### IBM Cognos 8 Roadshow

**Performance Management Stream** 





## Agenda

09:15 – 09:20	Welcome and Introduction		
09:20 - 09:40	Introduction to IBM Cognos 8 and Performance Management		
09:40 - 10:20	Know how you are doing – Dashboards and Scorecards		
10:20 – 11:00	Understand Why – Reporting and Analysis		
11:00 – 11:15	Break		
11:15 – 11:55	Determine what you should be doing next – Planning & Budgeting		
11:55 – 12:10	Break		
12:10 – 12:50	Building a Planning Model		
12:50 - 13:00	Wrap Up with Q&A		
13:00 – 13:45	Lunch followed by optional sessions		





## **Optional Afternoon Sessions**

13:45 – 14:30	Extended Access Modes	Administration Facilities for the IBM Cognos 8 Platform	Financial Consolidation
	Audience:	Audience:	Audience:
	BI End-users and Administrators	BI Administrators	Finance Department
14:40 – 15:30	Scorecarding	Business ViewPoint	Upgrading Powerplay 7 to Powerplay 8
	Audience: Performance Management Team	Audience: Business Users	Audience: Existing IBM Cognos PowerPlay Users and Administrators



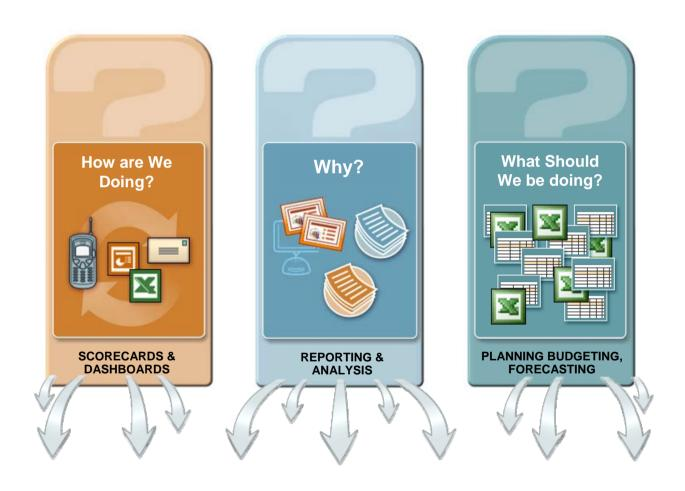


# Introduction to IBM Cognos 8 and Performance Management





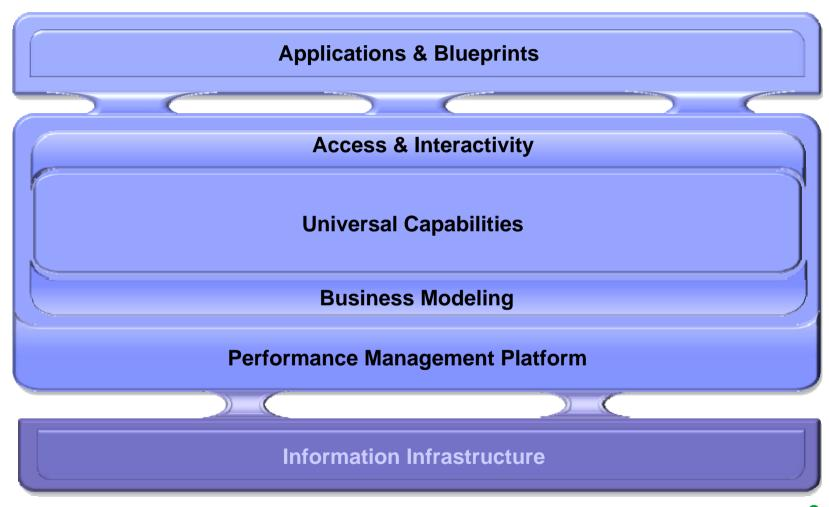
### Three Questions that Drive Performance





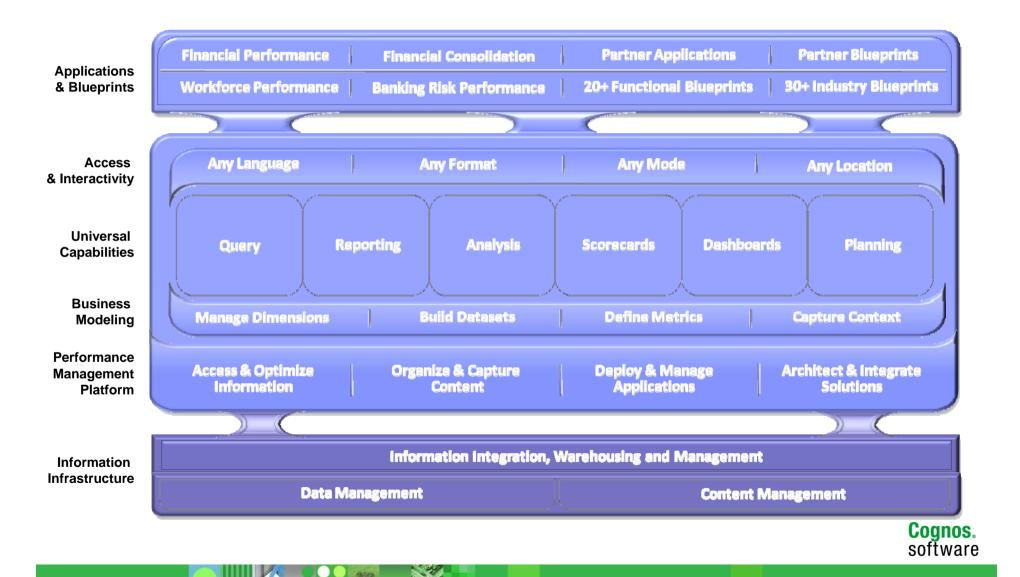


### IBM Cognos Performance Management System






### IBM Cognos Performance Management System





### IBM Cognos 8 Business Intelligence

**Know how you are doing – Dashboards and Scorecards** 





### IBM Cognos 8 Business Intelligence







### Broad Range of Capabilities to Meet the Needs of All Users

#### Reporting

- Provides full breadth of report types including dashboards
- Delivers consistent information across all types of report output
- Can be personalized and targeted
- Enables collaboration across users, communities and with IT
- Provides access via email, portal, MS-Office, search and mobile devices etc



#### **Analysis**

- Provides guided exploration across multiple dimensions of information
- Performs complex analysis and scenario modeling easily and quickly
- Gets to the "why" behind trends to reveal symptoms and causes
- Moves from summary level to detail levels of information effortlessly



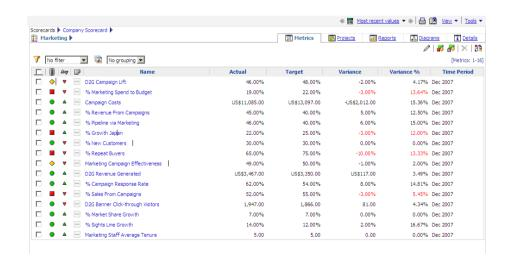


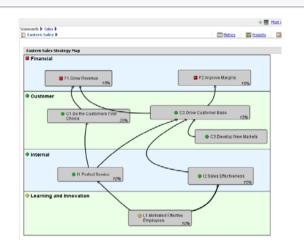


### Broad Range of Capabilities to Meet the Needs of All Users

#### **Scorecards**

- Provides instant measurement relative to targets and benchmarks
- Aligns decisions and tactics with strategic initiatives
- Supports scorecarding methodologies
- Ensures ownership and accountability














### IBM Cognos 8 Business Intelligence


**Understand Why – Reporting and Analysis** 





### **IBM Cognos 8 Planning**


**Determine What You Should Be Doing Next – Planning & Budgeting** 





## **IBM Cognos 8 Planning**

**Building a Planning Model** 





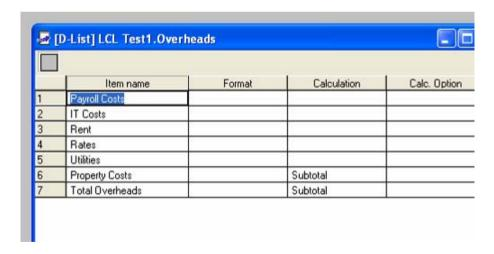
### **Principles**

- No programming
- Easy to understand building blocks
  - Lists
  - Cubes
  - Links
- Self-documenting



### Lists

- Easy to set up and maintain
- Can be linked to external sources
- Mixed timescales (e.g. weeks and months in same list)
- Reusable











### **Cubes**

- Created from combinations of lists
- Modular
  - Logical components
  - Relevant data
  - Easy to add to/modify the application
- Advanced functionality "out of the box"





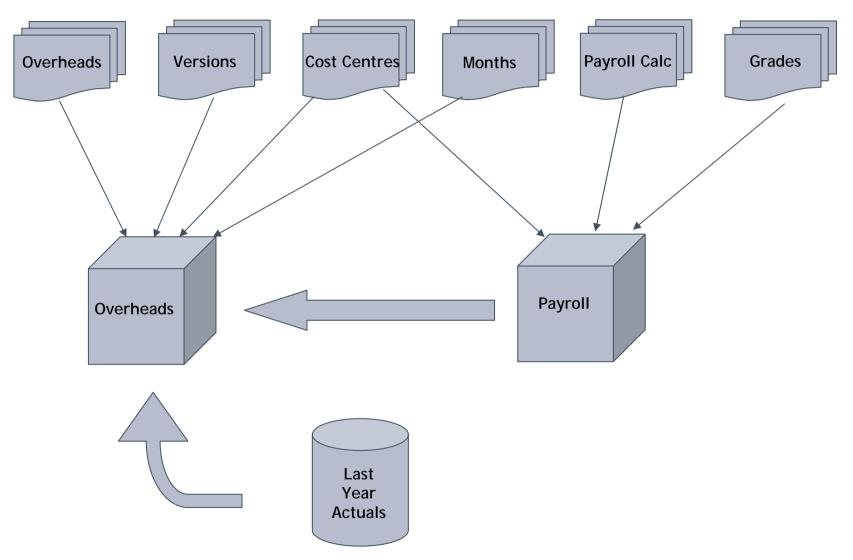


### Links

- Used to transfer data between cubes
- Bring in external data
- Support modular approach













## Information Management



### **Questions?**

