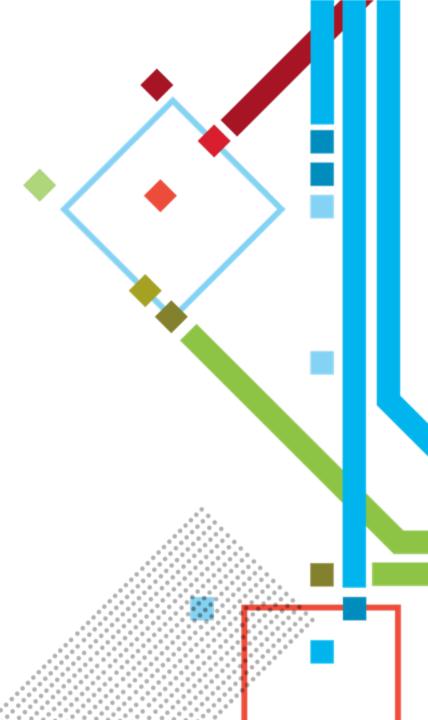
IBM Finance Forum 2011

Anticipate and shape business outcomes


Integrated Planning & Advanced Analytics Solutions

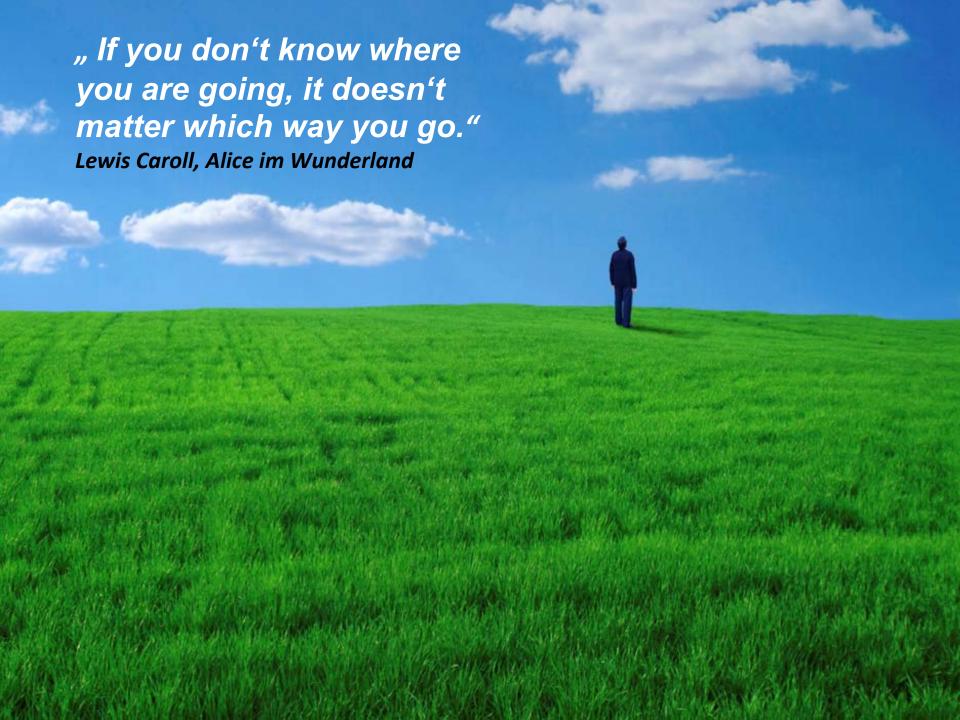
Christoph Papenfuss
Global Best Practices Leader
IBM Business Analytics





Agenda







"By 1925 <u>virtually all</u> management accounting practices used today had been developed."

Kaplan & Johnson, Relevance Lost







Update Models

Distribute Models

Aggregate data

What-if & Optimize

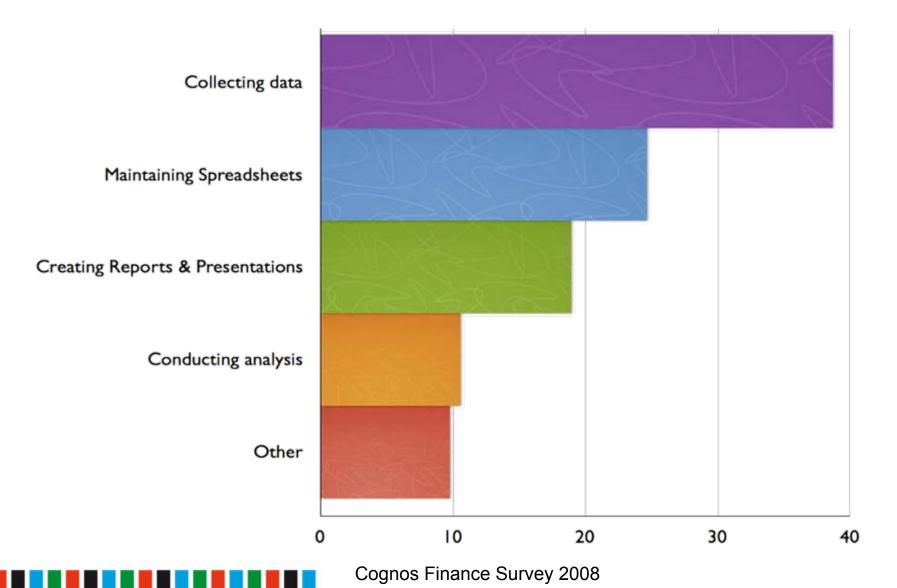
New version

Load Actuals Collect Data

Report & Analyze

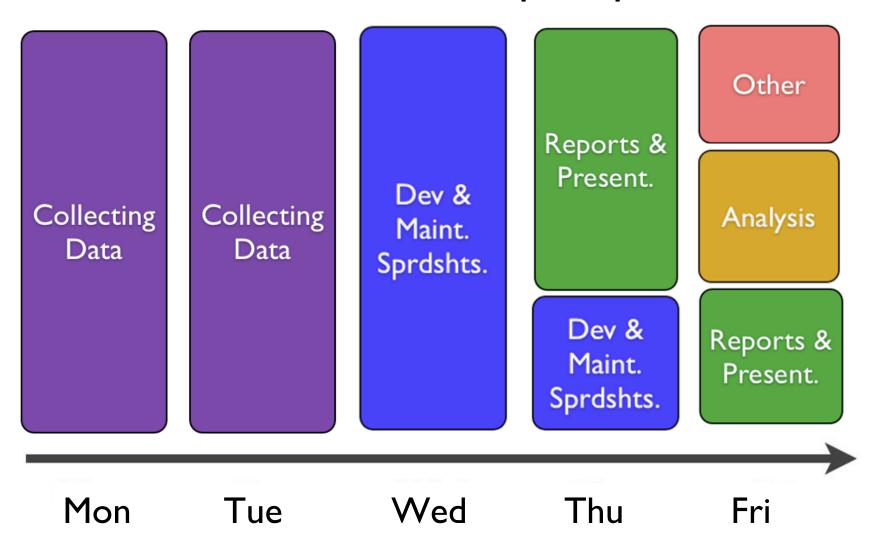


How do we spend our time?





Same data – different perspective





There are three main problem areas

Modelling

Data Collection

Reporting & Analysis



64-bit In-Memory OLAP

Read & Write

High Performance

Flexible

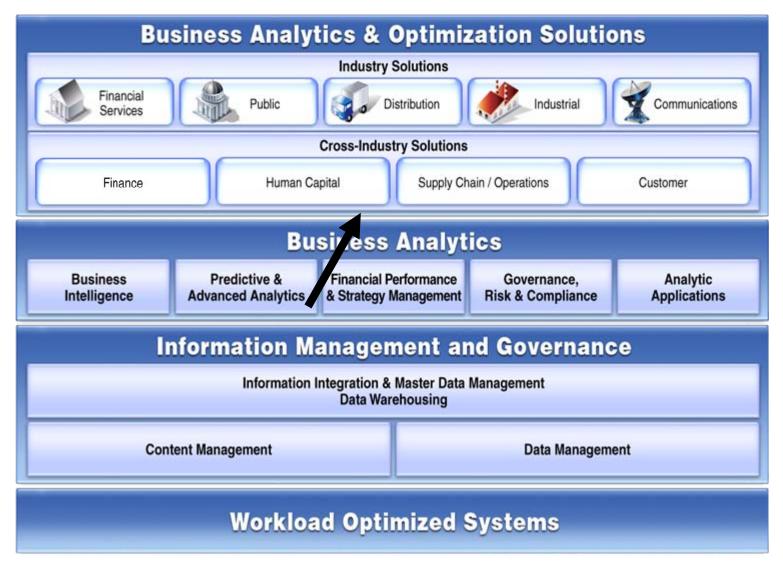
Intuitive Maintenance

IBM Cognos TM1





The IBM Cognos Platform





The IBM Cognos TM1 Solution


Modelling

Data Collection

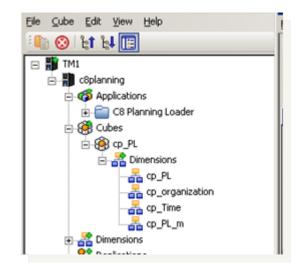
Reporting & Analysis



Centralized Model maintenance drives efficiencies



May Forecast / June Forecast / July Forecast /

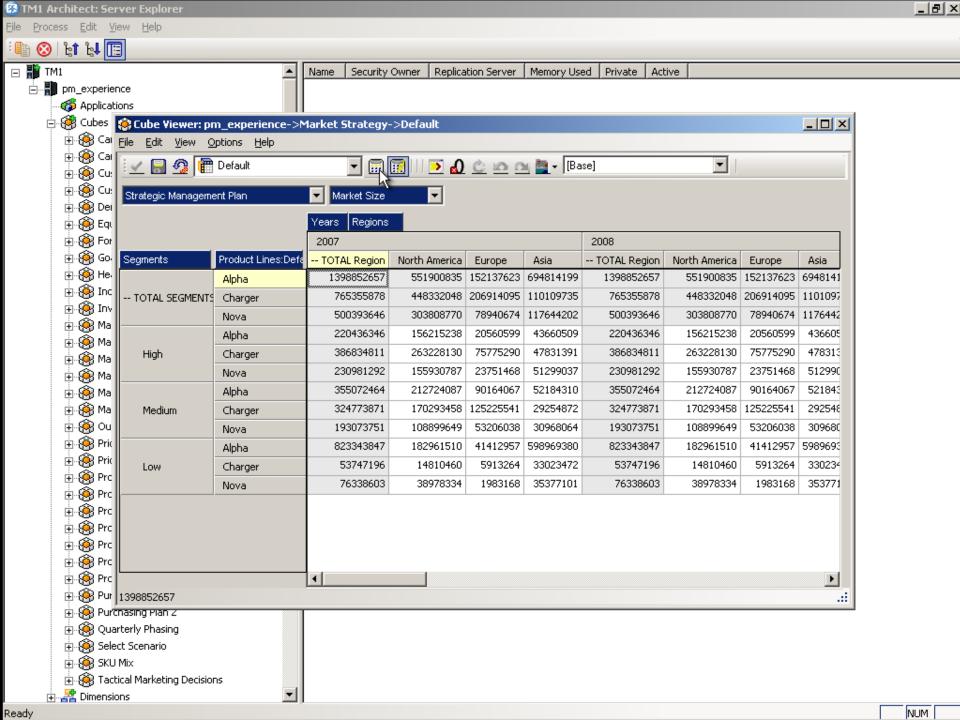






DEMO

A simple model change?





The IBM Cognos TM1 solution


Modelling

Data Collection

Reporting & Analysis



Automate the data collection process







Data Collection capabilities with TM1

Capabilities:

- Familiar Web & Excel Deployment
- Rich Workflow
- Provides statistical base line personal scenarios
- Application linkage
 - Start small and expand enterprise wide







DEMO

The efficient plan update





The IBM Cognos TM1 solution

Modelling

Data Collection

Reporting & Analysis



A direct link between planning & analysis

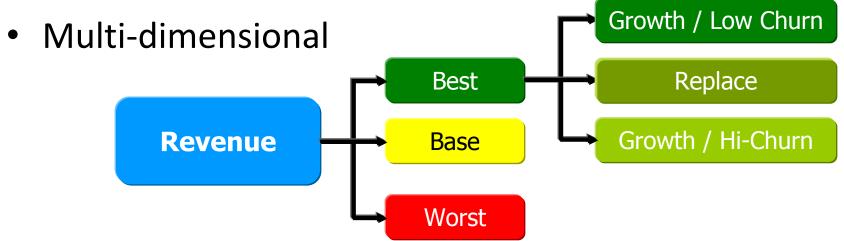






Instant & compelling analytics

- What-if
- Scenarios
- Real-time
- Assumptions

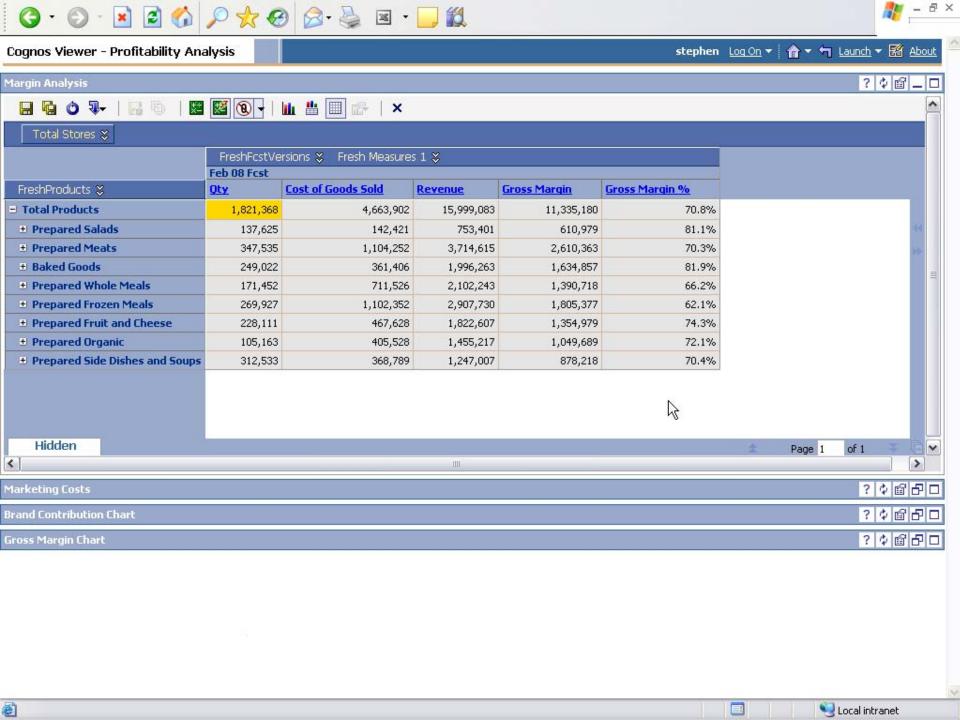






DEMO

Scenario Analysis





64-bit In-Memory OLAP

Read & Write

High Performance


Flexible

Intuitive Maintenance

IBM Cognos TM1







Simple Versioning

Automatic Interface

Easy and safe Interface

Report & Analyze



TM1 is very powerful

- Strategic, operational and financial planning
- Analysis of financial close internal & external
- Cost calculation
- Production calculation
- GPK
- Process costing
- Internal order calculation
- Management of the target costing process
- Productivity Analysis
- ROI Analysis
- Project costing
- Profitability Management
- Workforce Planning
- Intercompany Matching
- Contribution Margin analysis & planning
- Local chart of accounts consolidation
- Management Consolidation
- Impairment-Test

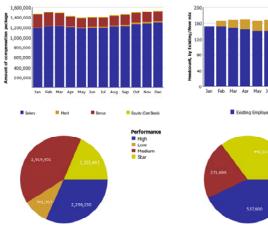
- Budgeting
- Rolling Forecast
- Steuer- and Abgaben-Analyse
- Marketanalysis
- Inventory and Logistics
- Manufacturing Resource Planning
- Management-Informations-Systeme
- "Excel-based" Dashboards
- Liquidititymanagement, CashFlow Analyses
- Working Capital Management
- Scorecarding, Cause/ Impact Analyis, Initiatives
- Risk-Management
- Scenario-Planning / Monte-Carlo Simulation
- Goalseek
- Rule-based pricing pricing
- Initiatives- & Project Controlling
- CO2 Management
- •



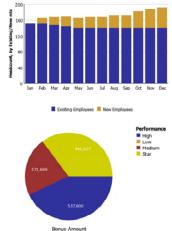
Do you know the Blueprints?

Pre-configured processes and models ...





Base Salary



Headcount & CompensationSummary	Corporate Guide	eline Summary	Employ	ee Informatio	n 📗 Inpu	t - Existing He	adcount 📙	Input - New
Rows: [Headcount & CompensationSummary]	Columns: [Months-Qtrs]						Context: UK Marketing [elist]	
	Jan	Feb	Mar	Apr	May	Jun	Jul	Aug
Salary	49,475	53,500	55,666	57,333	52,867	53,784	53,784	56,284
Merit	167	361	537	630	724	747	747	3,365
Merit %	0.34%	0.67%	0.96%	1.10%	1.37%	1.39%	1.39%	5.98%
Total Salary	49,641	53,860	56,203	57,963	53,591	54,531	54,531	59,649
Commission Earned	0	0	0	0	0	0	0	0
Recoverable Draw	0	0	0	0	0	0	0	0
Minimum Guarantee Draw	0	0	0	0	0	0	0	0
Bonus	6,641	6,641	6,641	6,641	6,641	6,641	6,641	6,939
Equity (Cost Basis)	287	288	289	290	267	267	267	281
Severence	0	0	0	0	0	0	0	0
Total Employee Comp (less Equity)	56,282	60,501	62,843	64,604	60,232	61,171	61,171	66,588
Total Employee Comp (Including Equity)	56,569	60,789	63,133	64,893	60,499	61,439	61,439	66,869
Headcount	16.00	18.75	19.75	20.75	19.75	20.25	20.25	21.25
Headcount Change	0.00	2.75	1.00	1.00	(1.00)	0.50	0.00	1.00
Bonus %	13.38%	12.33%	11.82%	11.46%	12.39%	12.18%	12.18%	11.63%


... providing Best Practices in action.





Customers love them.

Analysts confirm the value.

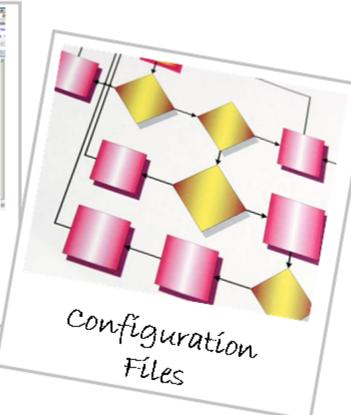




Indeed: ROI in a box

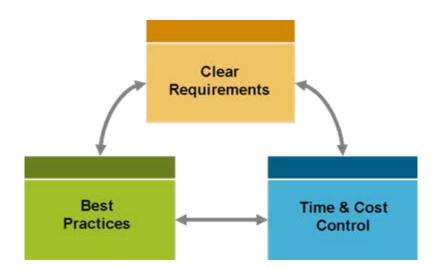














Value in less than 20 minutes



www.ibm.com/cognos/innovation-center

Download Blueprint

Upload Configuration

Inspect
&
Get Inspired

5 minutes

15 minutes

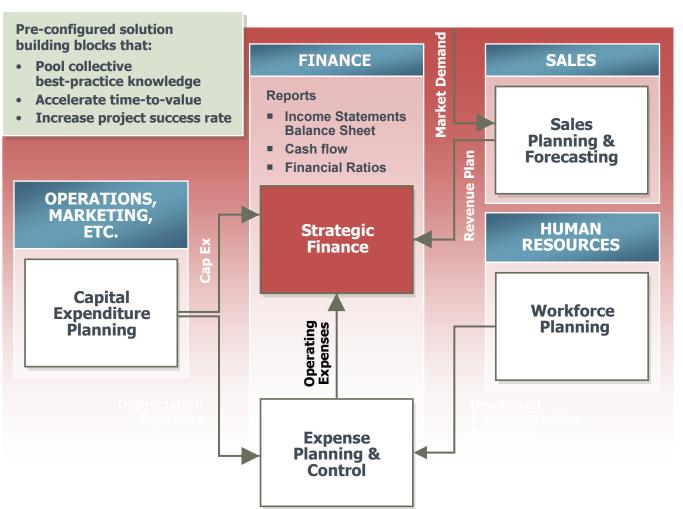
Unlimited



RETAIL LIFE SCIENCES MANUFACTURING > Financial Workbench & Scorecard > S&OP Baseline > Clinical Resource Planning > S&OP Distribution > Store Development > Clinical Trials S&OP Executive Review > Store Operations (P&L) Planning > Clinical Trial Enrollment > Trade Promotion Management > Strategic Merchandise Planning Forecasting > Demand Planning > Strategic Promotion & Marketing > Integrated Brand Man HIGHER EDUCATION OIL & GAS BANKING Planning > SCOR Metrics ptimizatio > Store Developme agement > Enrollment & Tuition Planning > Upstream Planning Client Servicing > Assortment Plan ta Allocat > Salary Planning & Position > Branch Performance > Assortment Plan Effectivene Control Corporate Banking Customer Segment > State Gov't, Executive Dashboard Retail Banking Customer Segment Risk Adjusted Profitability > Municipal Gov't. Executive Dashboard Relationship Pricing **INSURANCE HEALTH CARE** ch Performance v2 **GOVERNMENT** > Earned Value Management > Quality and Performance > Product Profitability Dashboard > Program Objective Memorandum > Product Profitability v2 (POM) > Physician Referral and > Executive Underwriting > Municipal Performance **Productivity Analysis** Management Dashboard > Provider Planning > Federal Agency Executive > Executive Claims Dashboard Dashboard > Product Profitability for Health > Subrogation Management > State Gov't. Executive Dashboard **Plans** > Municipal Gov't. Executive Dashboard



The functional Blueprints



FUNCTIONAL SOLUTIONS

- Strategic Finance
- Integrated Financial Statements
- Strategic Long Range Planning
- Sales Planning & Forecasting
- Workforce Planning
- Expense Planning & Control
- Allocations
- Capital Project Planning
- Discretionary Capital Expenditure
- Initiative Planning



Next Steps...

- Evaluate your current planning & analysis processes
- Look for efficiency & effectiveness gains
- Speak to us about IBM Cognos TM1

"It is always amazing how many things we do will never be missed."

Peter Drucker, Management Guru





Contact Information

Christoph Papenfuss





Christoph.papenfuss@de.ibm.com

www.performanceideas.wordpress.com

Twitter: @cpapenfuss