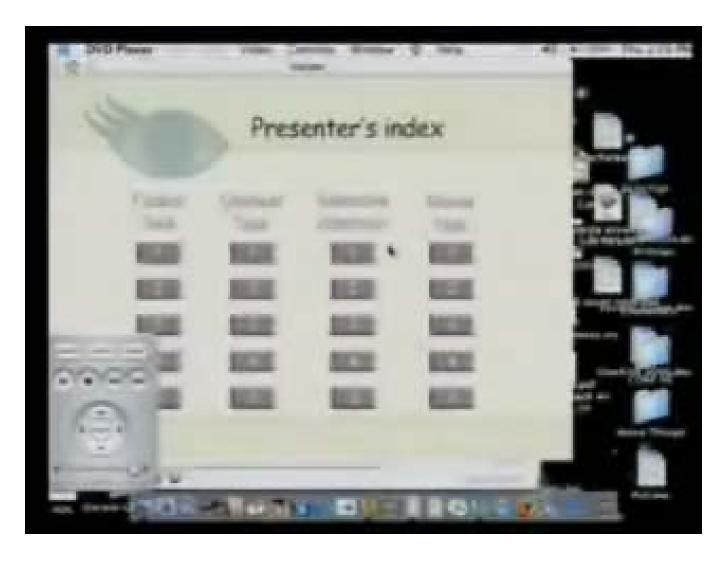
IBM Cognos Performance Better Intelligence. Better Business.

IBM Cognos Business Intelligence

Yves Baggen Solutions Architect, IBM











What means BI for your organisation?







Agenda:

- CPM: Corporate Performance Management
- How does Cognos supports CPM with BI?
- New features in Cognos BI
- Cognos BI version 8 demo
- Questions





Cognos helps improving your performances

■ Performances

Decision

■ Information

■ Data



Addressing the Needs of Business



Informed

Provides more trusted information with the additional context to add perspective to the information.



Engaged

Invites business users with more a dynamic & interactive business intelligence experience.



Aligned

Improves alignment between strategy & operations with complete visibility from business operations to advanced analytics & strategic plans



Three Questions that Drive Performance

How are we doing?

Why?

What should we be doing?





Three Questions that Drive Performance





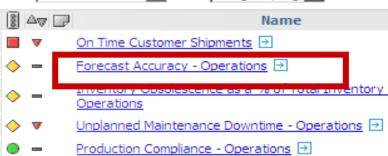
Three Questions that Drive Performance





IBM Cognos Performance Sales & Operations Performance - IBM Cognos Conne... IBM Cognos Connection Sales & Operations Log Off Public Folders My Folders Sales & Operations Performance Inventory Management No grouping





CAPACITY EXCEPTIONS

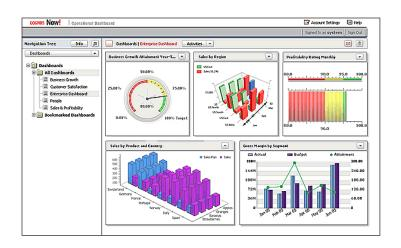
Committed Delivery Performance - Operations →

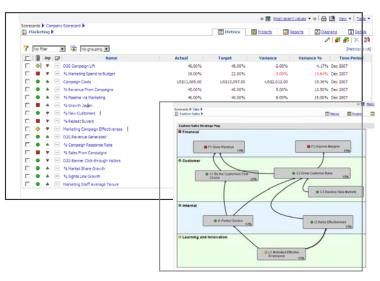


Scorecard or dashboard shows On Time Shipments below plan



Answering the question "How Are We Doing?"





Dashboards

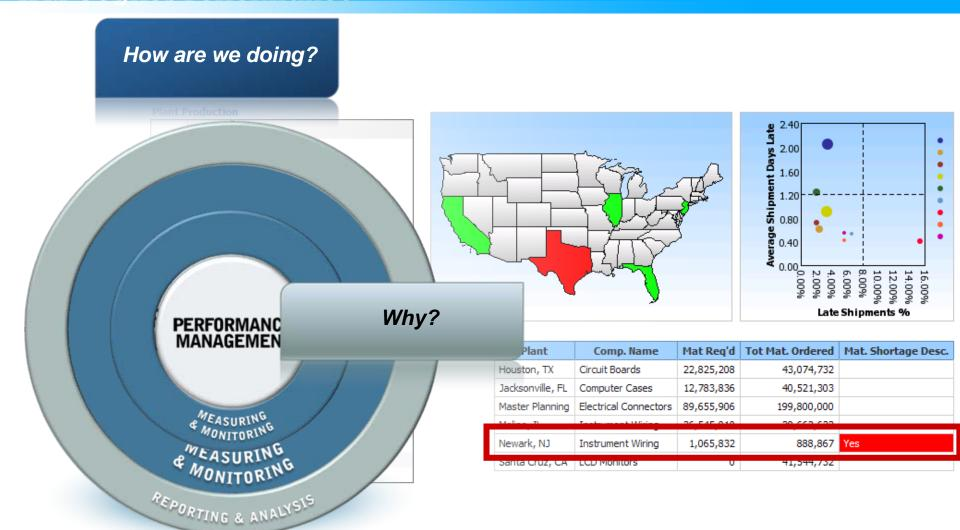
- Provides at-a-glance, high impact views of complex information
- Helps quick focus on issues that need attention and action
- Are highly visual and intuitive
- Combines information across disparate sources

Scorecarding

- Provides instant measurement relative to targets and benchmarks
- Aligns decisions and tactics with strategic initiatives
- Ensures ownership and accountability





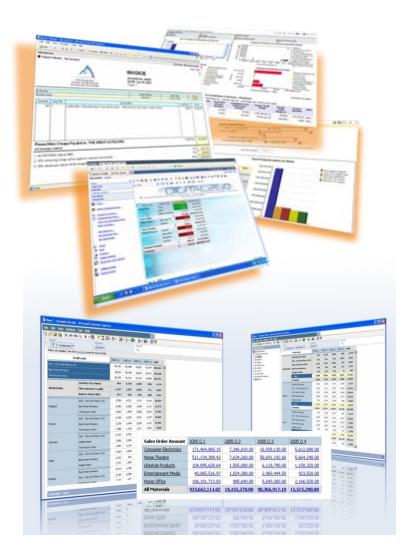


Report shows production bottleneck due to Material Shortage





Answering the question "Why?"



Reporting

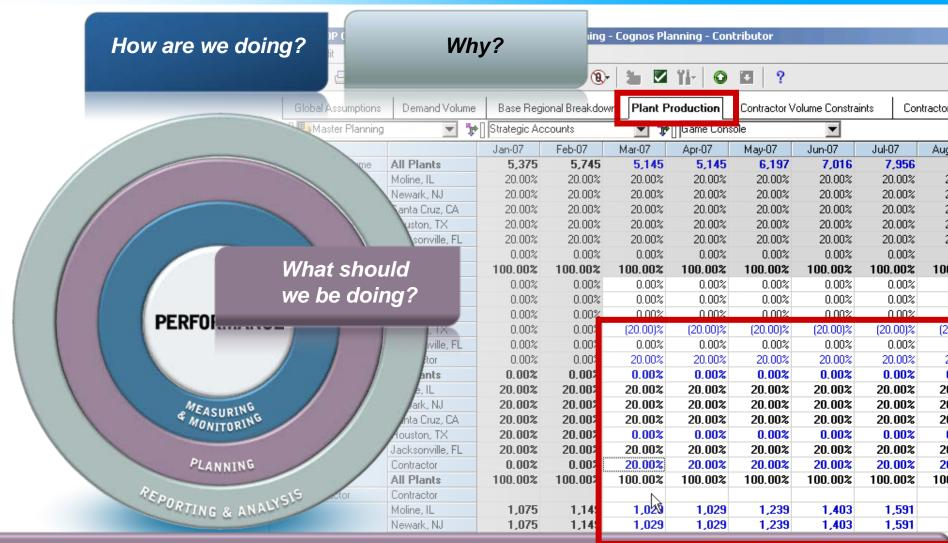
- Provides full breadth of report types
- Delivers consistent information across all types of report output
- Provides access via email, portal, MS-Office, search and mobile devices etc.

Analysis

- Provides guided exploration across multiple dimensions of information
- Performs complex analysis and scenario modeling easily and quickly
- Gets to the "why" behind trends to reveal symptoms and causes



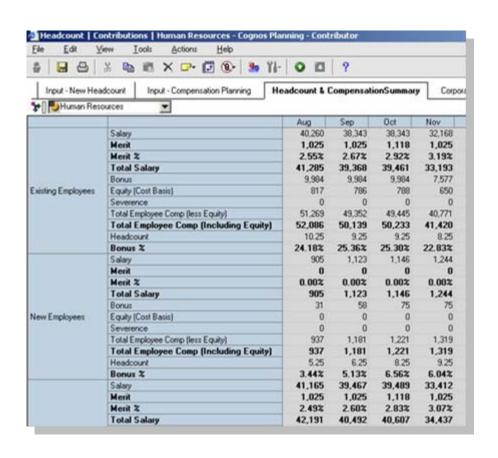




Demand Volume is reviewed and Plant Production Plan is adjusted to remove bottleneck



Answering the question "What Should We Be Doing?"



Enterprise Planning

- Replaces spreadsheet based, manual budgeting and planning processes
- Connects operations and finance
- Engages the whole organization to make better informed decisions
- Replaces rigid, annual budgeting with continuous planning for higher responsiveness
- Supports best practices such as drive based planning and rolling forecasts





New BI features in Cognos BI version 8.4

- Annotations
- Data Lineage
- Business Glossary
- Go!Dashboard
- Go!Office
- Cognos Analytics For Excel (CAFÉ)
- Planning possibilities
- Kleurenpaletten
- Grafieken





IBM Cognos 8 – Start Demo

















Microsoft Go! Office and CAFÉ!

- Integration with MS office products
- Author once, consume anywhere





Go! Dashboard Engages the Business User

Dynamic

 Rich Flash or HTML graphics capabilities to quickly create visually appealing dashboards



Personalized

- Easy to use drag-and drop interface
- Draw from existing report assets grab what you need, arrange, sort, filter

Trusted

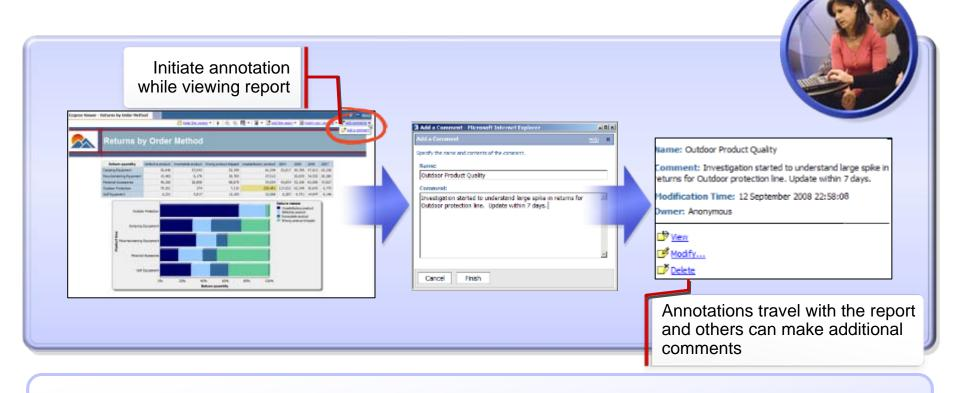
- Leverages existing trusted Cognos content
- Author Once, Use Many Times across the entire BI Portfolio







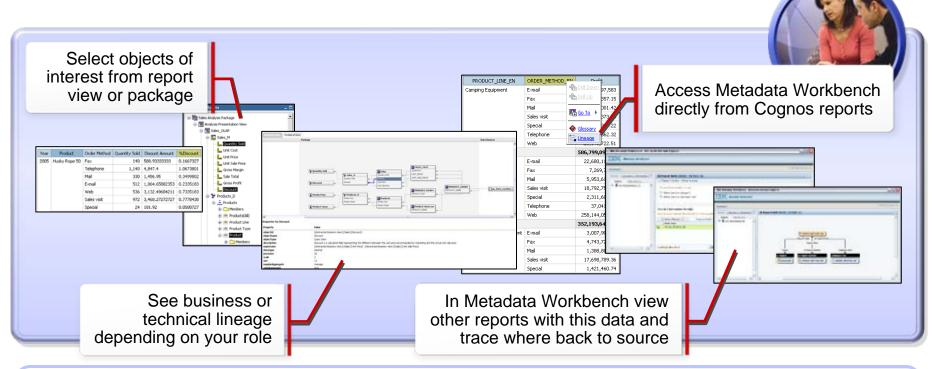
Annotations



- Add or edit thoughts, decision and actions
- Share comments across colleagues
- Create history of associated insight



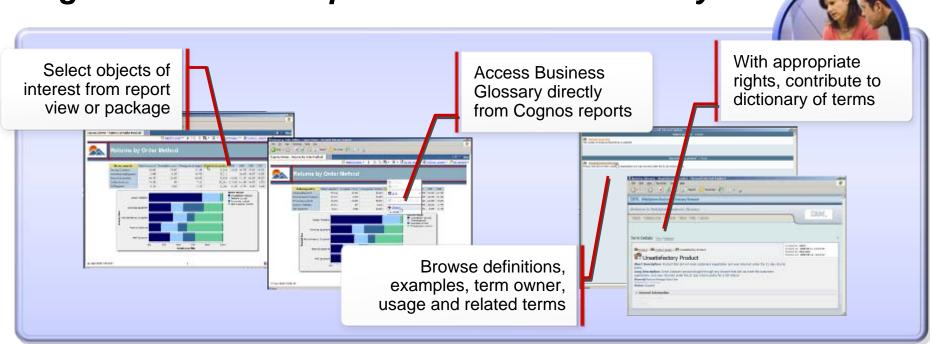
Data Lineage



- Business users easily see where data originated to gain confidence in the data they use to drive decisions
- Data modelers and report authors see lineage from report to source, saving time with report development and troubleshooting



Integration with InfoSphere Business Glossary



- Improve overall business understanding of what terms mean
- Build enterprise dictionary of terms to align organization and increase data confidence



Scorecard vs Dashboard

What is the difference between a scorecard and a dashboard?

- A standard definition of scorecard/dashboard is only one part of the process
- "A dashboard is a performance monitoring system whereas a scorecard is a performance management system"
- "Goal scorecard is to keep business focused on a common strategic plan. Dashboard falls one level down in the process, it is specific for operational goals"





Cognos terminology

Scorecard

 A collection of performance metrics and projects designed to reflect the strategic goals of a unit in an organization.

Metric

 Metrics measure performance in key areas of a business and compare current results to target values.

Metric type

A metric type defines the attributes for a collection of metrics.

Strategies

To organize metrics in a way most meaningful to users.







Why did IBM choose for Cognos?





Information On Demand

Unlocking the Business Value of Information for Competitive Advantage

Customer & Product
Profitability

Financial Workforce Dynamic
Risk Insight Optimization Supply Chain Multi-Channel

Business Optimization Marketing

Better Business
Outcomes

Cognos software

Optimize business performance

Business Intelligence & Performance Management

End-to-End Capabilities



Establish, Govern, and Deliver Trusted Information

Optimize content-based
Operational &
Compliance Processes

Manage data over its lifetime



"Industry solutions" based on proven practices.

