WMCPA



Get to Your i5/OS with a Browser: System i Access for Web V6R1

Linda Hirsch LLHIRSCH@us.ibm.com <u>http://www.ibm.com/systems/i/software/access/web</u>

© IBM Corporation 2008



System i Access Sessions/Labs

Presentations:

- Wed 10:15 Get to Your i5/OS with a Browser: System i Access for Web V6R1 (Overview)
- Thurs 10:15 System i Access for Web: The Fast Path to Configuration and Managing End User Access

Labs

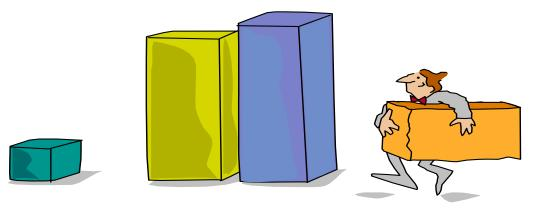
- Wed 2:30 LAB: Series Access for Web Configuration
- Wed 4:15 LAB: Administrator's First Steps to Customize iSeries Access for Web
- Thurs 2:30 LAB: System i Access for Windows: Basic
- Thurs 4:15 LAB: System i Access for Windows: Advanced

Functional enhancements can be submitted via the FITS system. The url is: <u>http://www.ibm.com/systems/i/software/access/</u>

And click on link "Request for Design Change"



Packaging and Ordering





System i Access Family - Packaging

V6R1 5761-XW1 System i Access Family	V5R4 5722-XW1 iSeries Access Family
System i Access for Windows, 5761-XE1, V6R1	iSeries Access for Windows, 5722-XE1, V5R4
System i Access for Web, 5761-XH2, V6R1	iSeries Access for Web, 5722-XH2, V5R4
System i Access for Linux, 5761-XL1, Vx.x (V6R1)	iSeries Access for Linux, 5722-XL1, V1.10 (V5R4)
System i Access for Wireless, 5722-XP1, V5R3	iSeries Access for Wireless, 5722-XP1, V5R3
V5R4 i5/OS customers not wanting to upgrade to V6R1 i5/OS but want the new V6R1 System i Access Family clients can order no-charge Feature No. 2649 of Product No. 5722-XW1	V5R3 i5/OS customers not wanting to upgrade to V5R4 i5/OS but want the V5R4 iSeries Access Family clients can order no-charge Feature No. 2648 of Product No. 5722-XW1



Products - Focus

Description	Product	Product Number	Need 5761-XW1 or 5722-XW1 to use?
Family Name	System i Access Family	5761-XW1	
Windows client	System i Access for Windows	5761-XE1	Yes (for 5250 and Data Transfer)
Linux client	System i Access for Linux	5761-XL1	Yes (for 5250)
Browser Access	System i Access for Web	5761-XH2	Yes
Handheld / Wireless offering	≻System i Access for Wireless≻iSeries Toolbox for Java ME	5722-XP1	No
i5/OS systems management	 System i Navigator Operations Console 	Packaged in 5761-XE1	No

- Flexible Purchase Options
- Processor-Based = purchase price based on software tier, connect unlimited numbers of users
- S User-Based = purchase only number of users who will be concurrently connected
- Note: Can upgrade from User-Based to Processor-Based, but cannot go back to User-Based after purchasing Processor-Based
- Software maintenance included in base i5/OS software subscription



System i Access Family included with new hardware

• System i Access Family (5722-XW1 or 5761-XW1) unlimited user feature included with the following System i hardware

- System i Model 515 Express configurations
 - See Announcement Letter 107-181 dated 4/1/07 for more details
- System i Model 525 Express and CBU configurations
 - See Announcement Letter 107-182 dated 4/1/07 for more details
- System i Model 570 with POWER6 technology
 - See Announcement Letter 107-448 dated 7/31/07 for more details

• Any i5/OS user connecting to the above System i models is entitled to use any of the System i Access Family products at no additional charge. This includes:

- System i Access for Windows
- System i Access for Web
- System i Access for Linux





Table of Contents

- What is System i Access for Web?
- Getting Started
- Ways to roll out to end users
- Control Access to functions





What is System i Access for Web?

End users can leverage business information, applications, and resources across an enterprise by extending the iSeries resources to the client desktop through a web browser

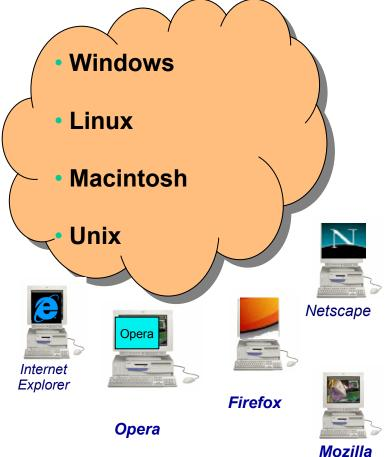
Provides access to iSeries through a

browser

- 5250 access
- Access to database, integrated file system, printers, output queues, jobs
- Can run batch commands and send/receive messages

It has the following advantages:

- Is server based
- Requires only a browser on the client, no configuration required at desktop, no applets installed on desktop
- Uses industry standard protocols -HTTP, HTTPS and HTML

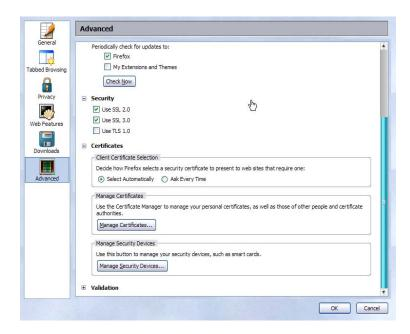




Fully Integrated with your Browser

- Use any code page available in your browser
 - System i Access for Web translated into 38 NLVs (including DBCS
 - See screens in preferred language
- Use any keyboard setting available in Windows
- Font Size
- Set up your SSL through your browser







Functions you can perform with System i Access for Web V6R1

Print

- Printer output
- PDF Printer output
- Printers
- PDF Printers
- Internet Printers
- Internet Printer Shares
- Printer shares
- Output Queues

5250

- Active Sessions
- Start 5250 Session
- Configured Sessions
- Bypass Sign-on

Files

- Browse Files
- File Shares
- Browse File Share

Items marked with "**" are new in the V6R1 version

Messages

- Display Messages
- Send Messages
- Sametime
- Operator Messages
- Message Queue

Database

- Tables
- My Request
- Run SQL
 - Open Office Formats
 - ** Wizards supports joins across multiple tables
 - ** Chart SQL results
- Copy Data to Table
- Import Requests
 - System i Access for Windows
 - Query Manager
 - Query/400
- Extract Server Data

Commands

- Run commands
- My commands
- Search

My Personal Folder

- Jobs
- User Jobs
- Server Jobs

Customize

- Preferences
- Policies
- Settings
- Transfer configuration data

Download

Other

- Bookmarks
- Change Password
- Connection Pool
- Status
- Trace

Single sign-on

• EIM (WAS authentication)

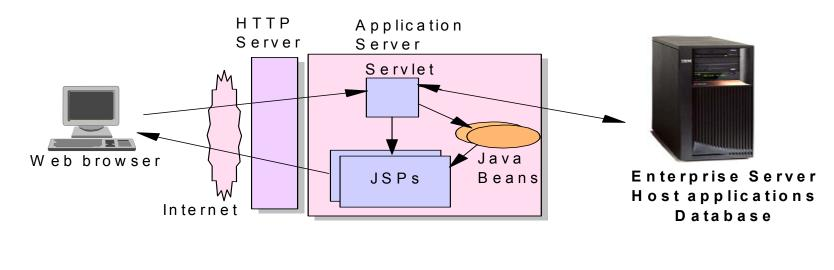
• ** Windows domain login (WAS authentication)

** Scheduling of tasks



Getting Started

Before you start with Access for Web you must get your web application server running



Tier 1

Tier 2

Tier 3



Supported Web Application Servers

• The System i Access for Web servlet code can be used with any of the following web application servers:

- Integrated web application server
- WebSphere® Application Server V6.1 and V6.0 – Express for i5/OS
- WebSphere Application Server V6.1 and 6.0 Base and Network Deployment
- WebSphere Application Server V5.1 -Express for iSeries
- WebSphere Application Server V5.0 -Express
- WebSphere Application Server V5.1 and 5.0 Base and Network Deployment Editions
- ASF Tomcat (V5R4 and earlier releases)

• The System i Access for Web portlet code can be used with any of the following portal servers.

- IBM Workplace Services Express V2.6
- WebSphere Portal for Multiplatforms V6.0
- WebSphere Portal for Multiplatforms V5.1.0.1
- WebSphere Portal Express for Multiplatforms V5.0.2
- WebSphere Portal Express Plus for Multiplatforms V5.0

PTFs required for latest web app server and portal support: <u>http://www.ibm.com/systems/i/software/access/web/servicepacks.html</u>



Integrated Web application server

What is it? Does System i Access for Web support it?

- What is the i5/OS integrated Web application server?
 - A web application engine much like ASF Tomcat
 - Uses minimal system resources, similar to ASF Tomcat
 - Minimal effort by an Administrator to maintain
 - V5R4 is the last release i5/OS will contain ASF Tomcat
- How is it packaged?
 - 5761-DG1 and 5722-DG1 IBM HTTP Server for i5/OS
 - Available in the DG1 group PTF
 - V5R4 SF99114 level 6 or later
 - V5R3 SF99099 level 15 or later
- System i Access for Web support
 - V5R4 and V6R1 System i Access for Web support the i5/OS integrated Web application server
 - V5R4 iSeries Access for Web can be installed and is supported on V5R4 and V5R3 i5/OS
 - V6R1 System i Access for Web can be installed and is supported on V6R1 and V5R4 i5/OS



Integrated Web application server

System i Access for Web within this environment

Step-by-step: Use V5R4 iSeries Access for Web within the V5R4 or V5R3 i5/OS integrated Web application server

- 1. Stop the Web Administration for i5/OS
 - ENDTCPSVR SERVER(*HTTP) HTTPSVR(ADMIN)
- 2. Load/apply latest 5722-DG1 group PTF (review cover letters for any additional information)
 - V5R4 SF99114
 - V5R3 SF99099
- 3. Load/apply latest V5R4 iSeries Access for Web PTF
 - SI25551 or later
- 4. Configure iSeries Access for Web
 - QSH
 - cd /QIBM/ProdData/Access/Web2/install
 - cfgaccweb2 –appsvrtype *INTAPPSVR
- 5. Start the Web Administration for i5/OS
 - STRTCPSVR SERVER(*HTTP) HTTPSVR(*ADMIN)
- 6. Start preconfigured HTTP web server
 - STRTCPSVR SERVER(*HTTP) HTTPSVR(IWADFT)
- 7. Open a browser to iSeries Access for Web using preconfigured HTTP:port
 - <u>http://<system_name>:2020/webaccess/iWAMain</u>
- 8. Done!



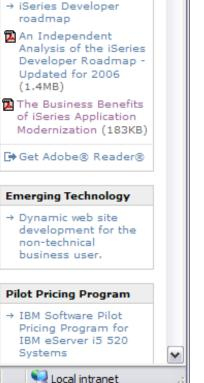
http://www.ibm.com/systems/i/software/websphere/

IBM Systems > System i 3 WebSphere Application Server WebSphere Home What's New for i5/OS About WebSphere Need directions? Features Ordering Documentation WebSphere Application Server Version 6.1 for i5/OS is announced. To find iSeries out more about the new version or any other of the supported versions -FAOs please click on the links below: **Business Solutions** Version 6.1 Samples → iSeries Developer → IBM WebSphere Application Server V6.1 for i5/OS PTFs roadmap → IBM WebSphere Application Server for Developers V6.1 for i5/OS 🔁 An Independent Performance → IBM WebSphere Application Server Network Deployment V6.1 for i5/OS Coexistence → IBM WebSphere Application Server – Express V6.1 for i5/OS Updated for 2006 Migration (1.4MB) Version 6.0 Forum → IBM WebSphere Application Server V6.0 for OS/400 Newsletter → IBM WebSphere Application Server for Developers V6.0 for OS/400 Related Resources → IBM WebSphere Application Server Network Deployment V6.0 for OS/400 → IBM WebSphere Application Server – Express V6.0 for OS/400 Version 5.1 Emerging Technology → IBM WebSphere Application Server V5.1 for iSeries → Dynamic web site → IBM WebSphere Application Server for Developers V5.1 for iSeries → IBM WebSphere Application Server Network Deployment V5.1 for iSeries non-technical

→ IBM WebSphere Application Server – Express for iSeries V5.1

Version 5.0

- → IBM WebSphere Application Server V5.0 for iSeries
- → IBM WebSphere Application Server Network Deployment V5.0 for iSeries
- → IBM WebSphere Application Server Express for iSeries V5.0



e



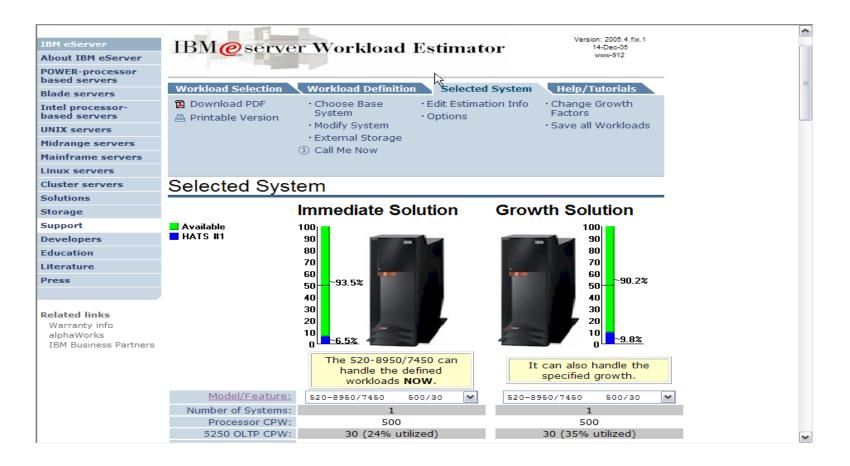
Is your System i ready?

Under 512Mb Under 300 CPW	Bxx, Cxx, Dxx, Exx, Fxx S10, S01, Pxx S20 / #2161, #2163 100, 150 170 / #2159,#2160,#2164,#2289,#2290,#2291,#2292 #2407, #2408,#2409 200, 20S, 250 270 / #2422,#2423, #2424,#2248,#2452,#2454	3xx, 4xx 500, 510, 50S 53S / #2154 530 / # 2150, # 21 600 620 / #2175,#2175 720 / #2061 820 / #2425,#2420	9,#2180,#2181
512Mb–1GB 300-500 CPW	S30 / #2257 S20 / #2170,#2165 170 / #2176,#2183,#2383,#2384,#2385,#2386 270 / #2250,#2431 53S / #2155 530 / #2150,#2151 600 / All 620 / #2175,#2179,#2180,#2181 720 / #2161 820 / #2425,#2426,#2456,#2457		WAS Express with few concurrent users
Over 1GB And 500 CPW	SB1,SB2,SB3,S20(1),S30(1),S40,170 / #2388 270 / #2252,#2253,#2432,#2434 53S / #2156,#2157 530 / #2153,#2162 730,740,800 / #2464 810,825,870,890,i5 520,i5 550,i5 570,i5 595 / All		Complex web applications with many concurrent users



Performance Considerations...

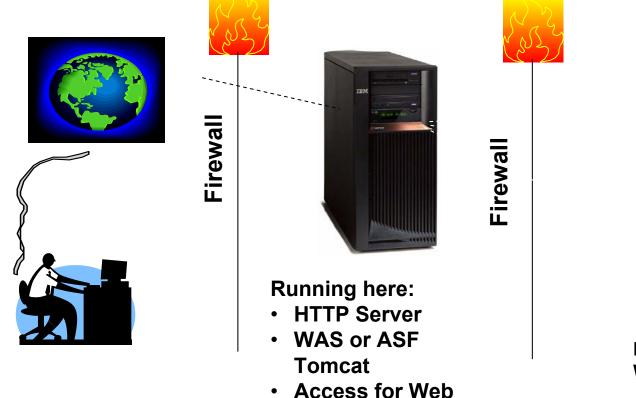
Use the IBM Systems Workload Estimator at http://www-912.ibm.com/wle/EstimatorServlet





Setting up your web application server

DMZ = demilitarized zone



Systems users actually accessing

Install Access for Web (RSTLICPGM)

Only need to set up one web application server

Port Requirements Comparison

System i Access for Windows (5722-XE1)*

- Port 449 for Port Mapper
- Port 8476 (9476) for Sign-on
- Port 8470 (9470) for Central
- Port 8472 (9472) for Data Queues
- Port 8471 (9471) for Database
- Port 8475 (9475) for Remote Commands
- Port 8473 (9493) for Print
- Port 2001 (2010) for Web Admin
- Port 446 (448) for DDM
- Port 23 (992) for Telnet
- Port 137, 138 for NetServer
- Port 389 (636) for LDAP
- Port 5555 (5566) for Mgmt Central
- Port 53 if using DNS Server

System i Access for Web (5722-XH2)

- Port 80 (or any other port) for HTTP Server
- Port 443 (or any other port) for HTTPS Server

*See Information APAR II12227 for detailed information



Get System i Access for Web running

- Get a copy of the System i Access for Web Install & Users Guide
 - http://www.ibm.com/systems/i/software/access/web/doc.html
- Install System i Access for Web from your i5/OS stacked media.
 - RSTLICPGM Install Access for Web, 5722-XH2, into QIBM directory
- Configure and start System i Access for Web.
 - CFGACCWEB2 Configure the System i Access for Web application server
 - STRACCWEB2 Start the System i Access for Web application server.
- Set some policies to enable or limit access to various functions of Access for Web



System i Access for Web Documentation on the Web...



/5R4 iSeries Access for Web is supported on V5R4 and V5R3 i5/	05.	^
Connecting to iSeries: iSeries Access for Web (Information Center)	HTML PDF	_
URL Interfaces to V5R4 iSeries Access for Web	PDF	
→ <u>Back to top</u>		
V5R3		
/5R3 iSeries Access for Web is supported on V5R3 i5/0S and V5	R2 O5/400.	
Connecting to iSeries: iSeries Access for Web (Information Center)	HTML PDF	
WAS V6.1 for i5/OS (Base, Express, ND) - Setup/Configuration example	PDF	=
WAS V6.0 for iSeries (Base, Express) - Setup/Configuration Example	PDF	
WAS - Express for iSeries V5.1 - Setup/Configuration Example	PDF	
WAS - Express for iSeries V5.0 - Setup/Configuration Example	PDF	
WAS V5.1 for iSeries (Base, Network Deployment) - Setup/Configuration Example	PDF	
WAS V5.0 for iSeries (Base, Network Deployment) - Setup/Configuration Example	PDF	
Apache Software Foundation (ASF) Tomcat - Setup/Configuration Example	PDF	
Workplace Services Express V2.5 - Setup/Configuration Example	PDF	
WebSphere Portal Enable for Multiplatforms V5.1 - Setup/Configuration Example	PDF	
WebSphere Portal - Express for iSeries V5.0 - Setup/Configuration Example	PDF	
WebSphere Portal - Express for iSeries V5.0 Configuring the use of authenticated WebSphere credential for Single Sign-On (SSO) and iSeries Access for Web portlets	HTML PDF	
URL Interfaces to V5R3 iSeries Access for Web	PDF	~
		5

http://www.ibm.com/systems/i/software/access/web/doc.html



i5/OS Software Requirements

Product Number	Product Name	Option	\$
57xx-SS1	V5R3 iSeries Access for Web: V5R2 OS/400 or V5R3 i5/OS V5R4 iSeries Access for Web: V5R3 and V5R4 i5/OS	Base	w/HW
57xx-SS1	V6R1 System I Access for Web: V5R4 or V6R1 i5/OS i5/OS- Extended Base Directory Support	3	N/C
57xx-SS1	i5/OS - AFP Compatibility Fonts	8	N/C
57xx-SS1	i5/OS - Host Servers	12	N/C
57xx-SS1	i5/OS QShell Interpreter	30	N/C
57xx-SS1	 If you plan to use Secure Sockets Layer (SSL): i5/OS Digital Certificate Manager Cryptographic Access Provider (128-bit) 	34	N/C N/C
57xx-DG1	IBM HTTP Server for i5/OS	Base	N/C
57xx-JV1	Developer Kit for Java Developer Kit for Java Version 1.3 Developer Kit for Java Version 1.4 (or later: Check WebSphere doc for required version)	Base 5 6	N/C N/C N/C
57xx-JC1	Toolbox for Java	Base	N/C
57xx-TC1	TCP/IP Connectivity Utilities for i5/OS	Base	N/C



i5/OS Software Requirements (continued)

Product Number	Product Name	Option	\$
57xx-XW1	System i Access Family	Base	\$
57xx-XH2	 System i Access for Web Ships with 57xx-XW1 System i Access Family V5R3 iSeries Access for Web runs on OS/400 V5R2 and i5/OS V5R3 V5R4 iSeries Access for Web runs on i5/OS V5R3 and V5R4 V6R1 System i Access for Web runs on i5/OS V5R4 and V6R1 	Base	part of XW1
57xx-IP1	IBM Info Print Server (<u>Optional</u> enables best PDF output: - <u>is not</u> required to view PDF output - is required for V5R3 and V5R4 "PDF Printer" support)	Base	\$



Software Requirements (continued)

Product Number	Product Name	Option	\$
5733-W61 5733-W60 57xx-E51 5733-W51 57xx-IWE 5733-WS5 57xx-DG1 57xx-DG1 * *	One. or more, of the following web servers• WebSphere Application Server V6.1 for i5/OS (all three editions)• WebSphere Application Server V6.0 for OS/400 (all three editions)• WebSphere Application Server V5.1 - Express for iSeries• WebSphere Application Server V5.1 for iSeries (Base and ND)• WebSphere Application Server V5.0 - Express for iSeries• WebSphere Application Server V5.0 for iSeries (Base and ND)• WebSphere Application Server V5.0 for iSeries (Base and ND)• MebSphere Application Server V5.0 for iSeries (Base and ND)• MebSphere Application Server V5.0 for iSeries (Base and ND)• Apache Software Foundation Tomcat• Integrated web application server• WebSphere Portal for iSeries (Express and Express Plus) V5.0.2.2• WebSphere Portal Enable for Multiplatforms V5.1.0.1• WebSphere Portal V6.0• IBM Workplace Services Express V2.5, V2.6	See documentation	

Refer to the documentation for the individual web serving environments additional requirements that may not be listed above.

- WebSphere http://www.ibm.com/servers/eserver/iseries/software/websphere/wsappserver/
- ASF Tomcat http://www.ibm.com/servers/eserver/iseries/software/http/
- Portal V5.0.2.2 http://publib.boulder.ibm.com/pvc/wp/502/smbi/en/InfoCenter/index.html
- Portal V5.1.0.1 http://publib.boulder.ibm.com/infocenter/wp51help/index.jsp
- Portal V6.0 http://publib.boulder.ibm.com/infocenter/wpdoc/v6r0/index.jsp
- Workplace V2.5 http://publib.boulder.ibm.com/infocenter/wseic/v2r5/index.jsp
- Workplace V2.6 http://publib.boulder.ibm.com/infocenter/wseic/v2r6/index.jsp



4 CL Commands in System i Access for Web

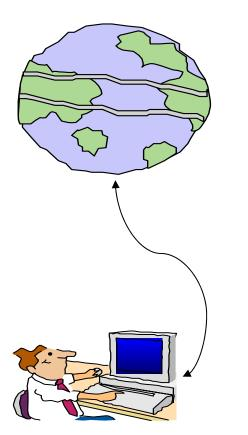
- Configure Command example when using WebSphere Application Server V5.1 - Express for iSeries
 - CFGACCWEB2 -appsvrtype *WAS51EXP -wasinst iwa51exp -appsvr iwa51exp
- Start Command example when using WebSphere Application Server V5.1 - Express for iSeries
 - STRACCWEB2 APPSVRTYPE(*WAS51EXP) WASINST(MYINST) APPSVR(*DEFAULT)
- End Command example when using WebSphere Application Server V5.1 for iSeries
 - ENDACCWEB2 APPSVRTYPE(*WAS51) WASINST(DEPTXYZ) APPSVR(*DEFAULT)
 - Sometimes you may need to end Access for Web so you can make changes, then start it again.

Remove Command

 The Remove System i Access for Web (RMVACCWEB2) command is used to remove the System i Access for Web configuration from a web application server



Users can now Connect!



- Open browser
- Key in System i url
- Prompted for i5/OS user id and password

Prompt Image: Comparison of the second o	Enter username and password for "ISeriesD.DFW.IEM.COM" at http://iseriesd.dfw.ibm.com User Name: wuser Password: ******** Use Password Manager to remember this password.		Google	<u>Personalized Home Sign in</u>
User Name: wuser Password: ******** Use Password Manager to remember this password.	User Name: wuser Password: ******** User Password Manager to remember this password.	Prompt		
Password: Use Password Manager to remember this password.	Password: Use Password Manager to remember this password.	j		
Use Password Manager to remember this password.	Use Password Manager to remember this password.		wuser	
Use Password Manager to remember this password.	Use Password Manager to remember this password.			
			OK Cancel	



Different Ways to Roll Out System i Access for Web

- Use 'out of the box'
 - Set some policies to limit what functions are accessible to your users, and give them the URL address to System i Access for Web
- Use 'out of the box', but set up predefined functions
 - You can set up preconfigured 5250 sessions that users (or groups of users) can run, can create predefined database requests for users to run, set up commands users can run, etc.
- Create your own 'window' to your system through Access for Web
 - Add company banners to screens, set up 'click and link' tasks that users can perform, set up macros to simplify user access.
- Use Access for Web with the IBM WebSphere Portal solution
 - A single unified workspace in which your employees, trading partners, and customers can easily find and use the applications and information that they need



Different Ways to Roll Out System i Access for Web

- Use 'out of the box'
- Use 'out of the box', but set up predefined functions



Create your own 'window' to your system through System i Access for Web



Use the WebSphere Portal solution



Home Page entry point

Home Page = http://<myiseries>:<port>/webaccess/iWAHome

 System i Access for Web 'Home Page' out-of-the-box view

 This page is totally customizable

iSeries Access fo	or Web	USER, CMINER S	DYSLEIII. LY 120AD.KC. TLAND.1D	m.com
My Home Page My Folder	Welcome to is	Series Access for	r Web	
Print Messages				Rochester information
Jobs 5250		k (
Database Files	Getting Started			Rochester weather
Command	My Information	My View	Related Products	
Download Customize Other	<u>My Folder</u> Printer output Display messages Start a 5250 session	See <u>Customizing iSeries</u> <u>Access for Web</u> to find out how to customize the behavior and look of	 WebSphere Application Server for iSeries WebSphere Development Studio Client for iSeries 	E+ SkyCam
Related Links:	Database requests Browse files Preferences	iSeries Access for Web. Also, find out how to create your own home	· <u>WebSphere Development</u> <u>Studio for iSeries</u>	G+ Post-Bulletin online G+ KTTC
• iSeries Access for Web • iSeries Access	What is iSeries Access f	page! or Web		Telephone directory G→ Find a person G→ Find a business
 iSeries Navigator iSeries Information Center iSeries Resource Library 	A new generation of softwa and resources through a we Browser Access to iSerie : The Internet movement has	are that enables you to access y ab browser!	e quickly moving to embrace	·

New 'look' in V5R4...



Your Window to your System

http://<myiseries>/webaccess/iWAHome

Customized 'window' to i5/OS

Window is associated with i5/OS user profiles

- An administrator can create multiple different 'windows' based on user profile / group profile for different types of users.
- Can tightly control what functions a user can perform on your iSeries
- Tie in with other web applications (such as WebFacing and HATS) from here as well
- Link to other systems, not just System i



 One view and set of functions for the Accounting department

• Another view and set of functions for the Warehouse staff



Customized Home Page

Customized view of the Home Page

 Could be used as 'entry' point to iSeries

 Let's drill down and look at some of this...

ddress Attp://iseriesd.dfw.ibm.com/w		v ∎acu ©c A uto »
ny <mark>web</mark> search -	Search 🔹 🕐 Smiley Central 🖳 Screensavers 🕨 Cursor	Mania 🛄 Pop Swatter 💟 Games 🔹 🕕 My Info 🦷
IIN. 🛫	Access for Water Supplying quality	
Services	This Week's Special	Site Support
See boat details - 5250 See boat details - HATS LE See boat details - WebFacing View available boats Order a boat Work with invoices Check messages Check system messages Administrator tasks Manage incoming items Monitor jobs Download client software	Beautifully maintained 28 foot 1978 Carver Santa Cruz for only \$23,900. Head and galley refurbished in 2001. Only 31 hours on completely rebuilt motor. Click <u>here</u> to see this boat cruising the seas.	Your comments are important to us. Please let us know if you have any questions or if we can help you in any way. Address your message to user BOATHELP. <u>Send us a message</u> If you prefer to contact us directly, use our <u>telephone directory</u> to lookup phone numbers and e-mail addresses. <u>Weather Conditions</u> Is it a great day for boating? Check out today's forecast.
	Great Deals For those bargain conscious among you, we have a large	Conditions as of: From Line News Line New
	selection of new and slightly used boats for under \$75,000. Whether you are planning on sailing in your backyard pond or navigating the mighty Mississippi we can meet your wants, needs, or desires. View our selection of modestly priced boats.	Los Hopelas Phoenas

http://iseriesd.dfw.ibm.com/webaccess/iWAHome



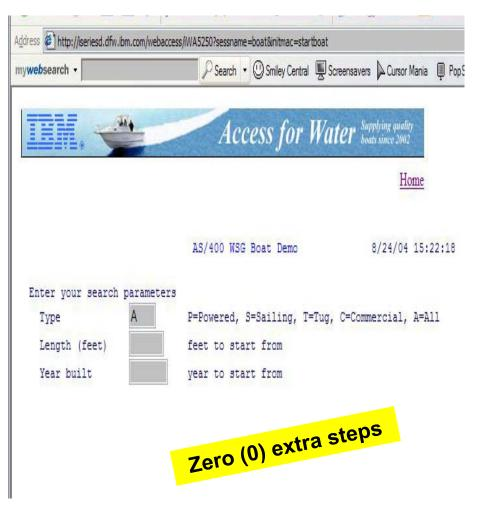
Using 5250 emulator in System i Access for Web

The company banner, 'Access for Water' is carried forward on all screens

 Went into 'Customize → General' and pointed at file with the company .gif.

5250 emulator in Access for Web

- Application looks better and did no work
- Can use 5250 Bypass Signon (new in V5R4) to bypass i5/OS sign-on screen
- Can use Access for Web Macro support to start the RPG application (BOATS)





Task Oriented – not function oriented...

my**ı** B

iis Bookmarks

Selected 'work with invoices'

- This takes user to 'Printer Output' – user's Spoolfile printer output
- SCS or AFP printer output is converted to PDF 'on the fly' by Access for Web to PDF
- Since it is now in .PDF format, user can print it to any network printer



search -		/	Sea	rch 🔻	🙂 Smi	ley Centra	Scre	ensavers	Cursor M	ania 🚇 PopSwat	ter 🛛 Games 🔹	O My Info
(A - B)			4	• •	4		9 145%	• •		98 9 14	N	
• Th• 50	B · Ø · 4 ·	S C		I	5	.17			1		-	
	maximum, and max	44										
							eces	5 / 01	r Frat	er 2007		
	1											
	То	Joe Cust	omer									
	10	1234 Be										
		Hometow	n, C	A 123	45							
	324EN (7	3.5.2		12	0000							
	Date	Thursday	, Jur	ie 15,	2002							
	Date Invoice No.	9876543										
	Invoice No.	9876543										
	Invoice No.	9876543				P	art No.	(Quantity	Price	Amou	nt
	Invoice No. Payment Due	9876543					art No.	(Quantity 1	Price \$57,900.00	Amou \$57,900.0	
	Invoice No. Payment Due Description	9876543				C		(00
	Invoice No. Payment Due Description Hunter 33.5	9876543				1	04356	(1	\$57,900.00	\$57,900.0	00
	Invoice No. Payment Due Description Hunter 33.5 Boat trailer	9876543				1	004356 99234	(1	\$57,900.00 \$1,800.00	\$57,900.0 \$1,800.0	00
	Invoice No. Payment Due Description Hunter 33.5 Boat trailer	9876543				1	004356 99234	(1	\$57,900.00 \$1,800.00	\$57,900.0 \$1,800.0	00
	Invoice No. Payment Due Description Hunter 33.5 Boat trailer	9876543				1	004356 99234	(1	\$57,900.00 \$1,800.00	\$57,900.0 \$1,800.0	00
	Invoice No. Payment Due Description Hunter 33.5 Boat trailer	9876543				1	004356 99234	(1	\$57,900.00 \$1,800.00 FREE	\$57,900.0 \$1,800.0 \$0.0	00



E-mail PDF output

E-mail is integrated with System i Access for Web

- Your mail server can be anywhere in your network
- Users receiving your e-mail need only an e-mail address

User selects an option in the Printer Output screen to 'e-mail PDF output'

- The PDF document is then included in the e-mail
- Sender's e-mail address filled in; user only needs to address it.

iSeries Access f	or Web
My Home Page	Convert Printer Output to PDF
Print	From: cminer@us.ibm.com
Printer output	To: louie@abc.net
• PDF printer output • Printers • PDF printers	cc:
Internet printers	Subject: Your Invoice
Internet printer shares Printer shares Output queues	Here is the invoice for the boat you have ordered.
Messages	
Jobs	
5250	
Database	
Files	×
Command	Attachment: QSYSPRT.502274.CMINER.CMINER0.1.PDF
Download	Cond. Consel
Customize	Send Cancel
Other	





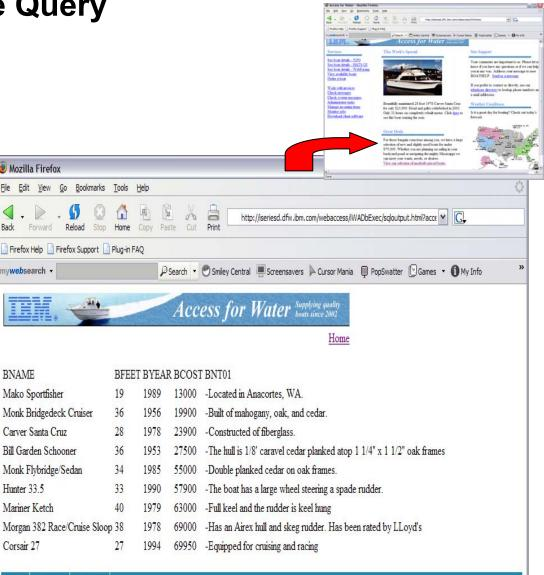
Run an i5/OS Database Query

Clicked on 'View our selection of moderately priced boats'

- Administrator had previously built an SQL Query using the System i Access for Web 'Database' function
- Could also have been set up to show in an .XLS or .PDF format
 - a variety of other output types as well

iSeries

Service





Try out System i Access for Web on a demo server!

Start your browser and connect to the following web site: http://iseriesd.dfw.ibm.com/webaccess/iWAHome (case sensitive)

User ID = WACUST Password = demo2pwd	This shows the basic look of System i Access for Web as we ship it. You can try various functions including working with printer output, creating database requests, etc. Click on the 5250 tab, sign onto the iSeries, then start an RPG application called BOATS and run it.
User ID = BOATADMIN Password = demo2pwd	This is an example of how a customer might design a web page for their use. You will see that an end user could start the same BOATS application by clicking on the 5250 session, or they could have used HATS to run the application. You will also see other links that would let a user work with spooled file information, work with IFS, run database requests, etc

Send email to: LLHIRSCH@us.ibm.com to reset the user profiles if either gets disabled.



More Documentation...

Article describing how 'Access for Water' web page was built

Go to the System i Access Family web page at:

www.ibm.com/systems/i/software/access/web

- Click on the "Articles" link on the left-• hand side of screen.
- Find article written Jan/Feb 2003 entitled 'Build a Quick and Easy Web Site with iSeries Access for Web' (PDF version)
- Updated Oct 2006 in System i News 'Tailor iSeries Access for Web'

Weber on CA/400

Weber on CA/400

• Who will bene fit? (Seclee managese and deektop administratose who want to Web-enable their (Sedies applications,

• What you'll learn: Webec's step-by-step acticle details how shope can use ISectes Access for the Web to provide browsers based access to ISectes applications and data. Because (Sectes Access for Web is implemented as a set of Java seculets that run on the 18-release over, only a browser is required on the disht.

 Bottom line: Eyous (Sectes serves to past of your company's Intranet, you can use 18ectes Amere for Web to provide wares to your nessurces for others within your company. If your iSected secure is part of the Internet, you can use iSected Laress for Web to provide nones to your resources for your dustomers and supplaces. In this case, you also need to provide your customers and suppliers with a user profile to access your (Series server, Regardless, through (Series Access for Web, TSective shope to extend their host applications and data to a browseebased environment and give both users and business partness access over the Web.

uild a quick and easy Web site with iSeries Access for Web by Jan +t Web+c

You can build a quick and every Web eith Ex your company with the automization support of lowine Access for Web. No First programming is to equical. Such singly can'ts HDLE like and support of the state of the state this opposition of the state of the state of the state of the state of the state. This include an the support of the state of tionality available with the VSR2 celeves of iteries Access for Web. First introduced by IEM in September 2001, it provides a browsee interface to iSeries resources, such as DS2 UDB, printer output, and O8/400 CL commande



. ndulacey acibumea anginese in the IBM. Minn webb labo entery. She has had a wastety of

colession the IC Supplied, Client Access and (Sector Access peoducte. Het foare hee been on programming inbefage. Jan 4 is accordly a member of the (Sector J. constant or Web develop ment beam.

Home page and template files

iSecies Access for Web ships a default home page. This page is displayed when you access the home page URL http://content/webaccess/iWAHome. The default home page is etexted in the iSecies integrated file system in the Edlawing location: /QIEM/Prod Data/Access/Web2/html/hom-spage.html

iSteine Access Soc Web also ships a deSuit template Sile. The template Sile contains the HIDAL source displayed at the top and bottom of each iSteine Access for Web content page. The location of the deSuit tem-plate Sile is (CDBM) Force Dates Accessed Web (Math) web access hand. The %% values in the template Sile accesspherement tage. We will discuss these later in the actide.

First of all, we need to areate a automized home page and a automized template file. We do not want to modify a update the files under /QEEM/Prod Data since this directory tase is intended only far peoduct files Instead, we areas a new directory named /books/hanepage and place our files in it. Our austomized home page containe linke to view and codet brate. Our customized template ble containe the company's lago. We discuss de taile of the file containts later in the actide.



Different Ways to Rollout Access for Web

Use 'out of the box'



- Use 'out of the box', but set up predefined functions
- Create your own 'window' to your system through Access for Web
- Use the WebSphere Portal solution





System i Access for Web has many entry points

'URL Interfaces to System i Access for Web' manual available on the web

- Can enter at many different pages
- Can use navigation bar to move from function to function

http://<myiseries>/webaccess/iWA5250

iSeries Access for	Web	User	: cminer System: iSer	riesD.DFW.IBM.CO
My Home Page My Folder Print Messages Jobs 5250 · Active sessions · Configured sessions · Configured sessions · Configured session Database Files Command Download Customize	User Password	Sube Displ	em: ystem: ay:	ISERIESD QINTER QPADEV0018
Other				
Related Links: • Series Access for Web • Series Access	IBM s internal systems IBM s business or for pu	rposes authorized by IB		2003
	37	(C) COPTIN	0111 1014 CORP. 1900	6,53
	Attention	Refresh Screen	Field Exit	Page Up
· iSeries Information Center				

http://<myiseries>/webaccess/iWAMain

iSeries Acces	s fo	or Web	
My Home Page		iSeries Access for Web	
📑 My Folder			
Print		Welcome to iSeries Access for Web, the lightweight, browser-based access to your iSeries	
Messages		server.	
Jobs		Burne laure and debaard and a	
5250		Pure Java servlet based access	≡
Database		iSeries Access for Web is a set of servlets that run on iSeries servers as extensions to the HTTP	
Files		server. The servlets provide access to databases, files, print queues, printer output, and	
Command		messages contained on the iSeries server.	
Download		Industry standard protocol	
Customize		industry standard protocol	
Other		Series Access for Web uses the industry standard HTTP and HTTPS protocols instead of proprietary TCP/IP ports and protocols. Firewall issues are much more manageable as a result.	

http://<myiseries>/webaccess/iWASpool

My Home Page	Printe	er O	utput f	or CN	IINE	R				
Print	14 <4 4 F 3	u ⊢)	s ⊨ Q				13			
Printer output										
PDF printer output Printers	File Name	User Data	Creation Date/Time	Pages Per Copy	Copies	Status	Action 😡	User	Job Name	
· PDF printers	QSYSPRT		12/15/05 4:31 PM	1	1	Ready	🗋 🖻 🖻	CMINER	CMINERO	5
• Internet printers • Internet printer	QSYSPRT		12/15/05 4:31 PM	1	1	Ready	🗋 🛍 🖬	CMINER	CMINER0	5
shares • Printer shares	QSYSPRT		12/15/05 4:32 PM	1	1	Ready	🗋 🛍 🖬	CMINER	CMINERO	5
 Output queues 	QSYSPRT		12/15/05	1	1	Ready	🗋 🗂 🖪	CMINER	CMINERO	5
Messages			4:39 PM							
Jobs 5250	QSYSPRT		12/15/05 4:41 PM	1	1	Ready	🗅 🖿 💌	CMINER	CMINERO	1
Database	QPRINT		12/15/05 4:48 PM	1	1	Ready	🗅 🖻 🖬	CMINER	QIWAPDFSTR	5
Files	QPRINT		12/15/05 4:50 PM	1	1	Ready	🗅 🖻 🖬	CMINER	QIWAPDFSTR	1
Download	QPRINT		12/15/05	1	1	Ready	🗋 🖻 🖻	CMINER	QIWAPDFSTR	5
Customize			4:52 PM							
Other	QPRINT		12/15/05 4:57 PM	1	1	Ready	🗋 🛍 🔁	CMINER	QIWAPDFSTR	. 5



Reduce functions you give to users

y Home Page int 250	come to	iSeries Acce	ess for Web	Rochester				
les elated Links: Series Access for		-		information © City information © Movies © Mayo Clinic Rochester weather				duce tabs tha
Veb Series Access Series Navigator Series Information Series Resource Jibrary	Getting Started My Information · My_Folder · Printer-output · Display messages · Start a 5250 session · Database requests · Browse files · Preferences	My View · See <u>Customizing</u> <u>iSeries Access for</u> Web to find out how to customize the behavior and look of iSeries Access for Web. Also, find out how to create your own home page!	Related Products • WebSphere Application Server for iSeries • WebSphere Development Studio Client for iSeries • WebSphere Development Studio for iSeries	Bochester news We have best-fulletin online We hort-fulletin online			•	t displayed
	server information and Browser Access to iS The Internet movemen		browser! 1 inesses are quickly	B+ Find a business				duce options der tabs
	iSeries Access fe	or Web	USEL CHIMELT SY	SLEIII. LY1ZVAD.KURLANU	DM.LUM			
	My Home Page Print	Print		R				
	Printer output PDF printer output	Access printers and p	rinter output on your is	Series server with iSeries	cess for Web.			
2	Printers PDF printers Internet printers Internet printer shares Printer shares Output queues 5250	 List, preview an Hold, release or Move printer ou Send printer ou View, mail, or se Preview SCS an Download ASCII 	d manage printer outpu cause a spooled file to tput to another printer put to another iseries and printer output in PL d AFP printer output in printer output to your	or output queue. server. F forma PNG, TI	ess for Web		2	k.
	Files	• List, view and m	anage PDF printer out	out on y • Printer output	_		3	- N
	Related Links: • iSeries Access for Web • iSeries Access • iSeries Navigator • iSeries Information Center • iSeries Resource Library	 View printer and Vary on and var List, preview an View and answer 	printers on your iSerie I status information. y off the printer device d manage printer outpu	5250 Files Files Ball the write Related Links:	Printer output • List, preview • Hold, release • Move printer • Send printer • View, mail, o • Preview SCS • Download AS	and manage printer ou or cause a spooled file output to another prin output to another iSer r send printer output in	tput on yo to be prin ter or outp es server. PDF forma in PNG, TI	ted next. ut queue. It. IFF, PCL and AFP formats.

Printer Output - Spoolfile

- 1. Print Tab
 - User only has one option available, i.e. 'Printer output'
- 2. Default look of 'Printer Output'
- 3. Customized look of 'Printer Output' for signed on user
 - **Removed many of the** columns of printer output
 - Reordered list
 - **Removed several end** user actions

iSeries Access f	for Web		User: 0	cminer1 !					
My Home Page	Print						· · · ·	1	
Print									
Printer output									
	Access printe	rs and printer output (on your iSeries	s server with iSei	ies Accèss for W	eb.			
5250									
Files	Printer output	<u>ut</u>							
Related Links: • iSeries Access for Web • iSeries Access • iSeries Navigator • iSeries Information	 Send pr View, m Preview 	rinter output to anoth- inter output to anoth- nail, or send printer ou I SCS and AFP printer ad ASCII printer outpu	er iSeries serv tput in PDF for output in PNG	er. rmat. , TIFF, PCL and /	AFP formats.				
Center · iSeries Resource Library Series Access My Home Page J My Folder	Printe	er Output 1			Stem: LP120A	B.RCHEAT	ND.1BM.COM	I	
·iSeries Resource Library Series Access My Home Page My Folder Print • Printer output	Printe	ן ⊨ ⊳⊧ ס	for cm		SUID: LP 120A		ND.IBM.COM		
Series Resource Library Series Access My Home Page My Folder Print Print PDF printer output	Printe	L] ▶ ▶ ▶ Ω User Creation Data Date/Time	For cm Pages Per Copy	iner	s Action <table-cell></table-cell>	⊳ User	Job Name	Job Number	
·iSeries Resource Library Series Access My Home Page My Folder Print • Printer output	Printe	ן אוא Ω User Creation	for cm	iner	s Action Ø	⊳ User	Job Name	Job	
Series Resource Library Series Access My Home Page My Folder Print Printer output PDF printer output PDF printer output PDF printers PDF printers Internet printers	Printe	User Creation Data Date/Time 12/15/05 4:31 PM 12/15/05	For cm Pages Per Copy	iner	s Action 🖌		Job Name CMINER0	Job Number	
Series Resource Library Series Access My Home Page Printer output POF printer output POF printers PDF printers PDF printers Internet printers Internet printers	Printe	User Creation Data Date/Time 12/15/05 4:31 PM 12/15/05 4:31 PM	For cm Pages Per Copy	iner Copies Statu 1 Ready	s Action ?	User CMINER CMINER	Job Name CMINERO CMINERO	Job Number 502274	
Series Resource Library Series Access My Home Page My Folder Print Printer output PDF printer output PDF printers Internet printers Internet printer	Printe I d d [1 File QSYSPRT QSYSPRT QSYSPRT	User Creation Data Date/Time 12/15/05 4:31 PM 12/15/05 4:31 PM 12/15/05 4:32 PM	For cm Pages Per Copy 1 1	Copies Statu 1 Ready 1 Ready 1 Ready	s Action ? '	User CMINER CMINER CMINER	Job Name CMINERO CMINERO CMINERO	Job Number 502274 502274 502274	
- iSeries Resource Library Series Access 3 My Folder Print 9 Printer output 9 DF printers 9 DF printers 9 DF printers 9 DF printers 9 Internet printers 9 Internet printer 9 Printer shares • Output queues Messages	Printe Name QSYSPRT QSYSPRT QSYSPRT QSYSPRT	User Creation Data Date/Time 12/15/05 4:31 PM 12/15/05 4:31 PM 12/15/05 4:32 PM 12/15/05 4:39 PM	For cm Peges Per Copy 1 1 1 1	Copies Statu 1 Ready 1 Ready 1 Ready 1 Ready	s Action 9 	User CMINER CMINER CMINER CMINER	Job Name CMINERO CMINERO CMINERO CMINERO	Job Number 502274 502274 502274 502274	
Series Resource Library Series Access My Home Page The Printer output Printer output Printers PDF printers PDF printers Internet printers Printer shares Printer shares Printer shares Poutput queues Messages Jobs	Printe I d d [1 File QSYSPRT QSYSPRT QSYSPRT	User Creation Data Date/Time 12/15/05 4:31 PM 12/15/05 4:31 PM 12/15/05 4:32 PM 12/15/05	For cm Pages Per Copy 1 1	Copies Statu 1 Ready 1 Ready 1 Ready	s Action 9 	User CMINER CMINER CMINER CMINER	Job Name CMINERO CMINERO CMINERO CMINERO	Job Number 502274 502274 502274	
- iSeries Resource Library Series Access Avy Home Page J My Folder Print Printer output Printers Pictores Internet printers Internet printer shares output queues Messages Jobs S250	Printe Name QSYSPRT QSYSPRT QSYSPRT QSYSPRT	User Creation Data Date/Time 12/15/05 4:31 PM 12/15/05 4:32 PM 12/15/05 4:32 PM 12/15/05 4:39 PM 12/15/05 12/15/05	For cm Peges Per Copy 1 1 1 1	Copies Statu 1 Ready 1 Ready 1 Ready 1 Ready	s Action ? 	User CMINER CMINER CMINER CMINER CMINER	Job Name CMINERO CMINERO CMINERO CMINERO	Job Number 502274 502274 502274 502274 502274	
Series Resource Library Series Access My Home Page The Printer output Printer output Printers PDF printers PDF printers Internet printers Printer shares Printer shares Printer shares Poutput queues Messages Jobs	Printe He d (1 File QSYSPRT QSYSPRT QSYSPRT QSYSPRT QSYSPRT QSYSPRT QPRINT	User Creation Data Date/Time 12/15/05 4:31 PM 12/35/05 4:32 PM 12/15/05 4:32 PM 12/15/05 4:39 PM 12/15/05 4:41 PM 12/15/05 4:44 PM	Pages Per Copy 1 1 1 1 1 1 1	Copies Statu 1 Ready 1 Ready 1 Ready 1 Ready 1 Ready 1 Ready 1 Ready	s Action 9 - 1 1 1 1 - 1 1 	CMINER CMINER CMINER CMINER CMINER CMINER	JOD NAME CMINERO CMINERO CMINERO CMINERO CMINERO QIWAPDESTR	Job S02274 502274 502274 502274 502274 502274	
Series Resource Library Series Access My Home Page The Print Printer output Printers Internet printers Internet printers Internet printers Printer shares Output queues Messages Jobs S250 Database	Printe File Name QSYSPRT QSYSPRT QSYSPRT QSYSPRT	User Creation Data Date/Time 12/15/05 4:31 PM 12/15/05 4:32 PM 12/15/05 4:32 PM 12/15/05 4:39 PM 12/15/05 12/15/05	For cm Pages Per Copy 1 1 1 1 1	Copies Statu 1 Ready 1 Ready 1 Ready 1 Ready 1 Ready 1 Ready	s Action ? · · · · · · · · · · · · · · · · · · · · · · · · · · · · · · · · · ·<	User CMINER CMINER CMINER CMINER CMINER CMINER	JOD NAME CMINERO CMINERO CMINERO CMINERO CMINERO QIWAPDESTR QIWAPDESTR	Job Number 502274 502274 502274 502274 502274 502281 502285	
- iSeries Resource Library Series Access Aty Home Page - IM y Folder Print - Printer output - Printers - DF printers - Internet printers - Internet printer shares - Output queues Messages - Subo - Stabase Files - Subo	Printe He d (1 File QSYSPRT QSYSPRT QSYSPRT QSYSPRT QSYSPRT QSYSPRT QPRINT	User Creation Data Date; /Time 22/15/05 4:31 PM 12/15/05 4:32 PM 12/15/05 4:32 PM 12/15/05 4:34 PM 12/15/05	Pages Per Copy 1 1 1 1 1 1 1	Copies Statu 1 Ready 1 Ready 1 Ready 1 Ready 1 Ready 1 Ready 1 Ready	s Action ? · · · · · · · · · · · · · · · · · · · · · · · · · · · · · · · · · ·<	User CMINER CMINER CMINER CMINER CMINER CMINER	JOD NAME CMINERO CMINERO CMINERO CMINERO CMINERO QIWAPDESTR	Job Number 502274 502274 502274 502274 502274 502281 502285	

ly Home Page	Printe	r Outp	ut for	[,] cmine	er1			
Print		• • • •		•		Ν		
Printer output	« • [1]		1			4		
250								
iles	File Name	Job Name	Creation	Date/Time	Pages Per Cop	y User	Priority	Action 😧
	QPJOBLOG	CMINER10	12/16/05	6:23 PM		2 CMINER	1 5	🗋 🛍 📜
	QPJOBLOG	CMINER13	12/16/05	10:23 PM		2 CMINER	1 5	🗋 🛍 📜
Related Links:	QSYSPRT	CMINER10	12/19/05	10:33 AM		1 CMINER	1 5	🗋 🛍 🕱
iSeries Access for	QSYSPRT	CMINER10	12/19/05	10:33 AM		1 CMINER	1 5	🗋 🛍 🕱
Web						1 CMINER		🗋 🛱 🗓

3



Run Pre-configured 5250 Sessions

You want to limit users to only starting 5250 sessions that you have preconfigured

- You have removed user's ability to configure a session
- User selects 'Configured Sessions'
 - Only one listed, only action user can perform is to 'start' it
- User clicks on Start

My Home Page
Print
5250
 Active sessions
 Configured sessions
 Start session
Files

iSeries Access for Web						
My Home Page Print	5250					
• Active sessions	Access 5250 user interface on your iSeries server with iSeries Access for Wel					
· Configured sessions	Active sessions					
Files	List active 5250 user interface sessions.					
Related Links:	Configured sessions • List configured 5250 user interface sessions.					
· iSeries Access for						

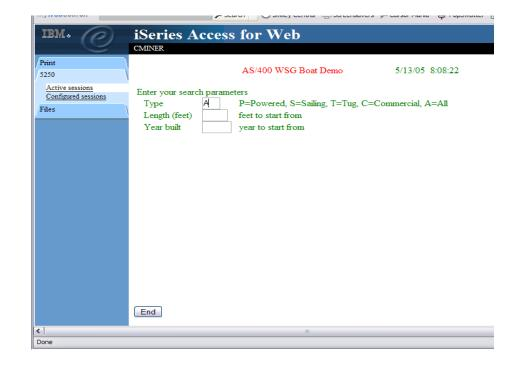
My Home Page Print	Configure	d Sessions		\mathbf{k}		
5250					Created	
• Active sessions	Session	Server	Action 😡	Shortcut	Ву	Access
• Configured sessions	Shortcut to	LP126AB.RCHLAND.IBM.COM	a 4 û L	Yes	CMINER	cminer1
Files	Inventory System					



User can run 5250 application

User is placed in this application

- The session could be configured to include a macro to put the user directly into a specific application on the System i
 - Or on a menu screen
- Use CHGUSRPRF, LMTCPB=Yes to remove command line from user's screen





Change look of 5250 session

- 1. Default 'web' look
- 2. Changed colors, added keypad at side, changed buttons at bottom to words
- 3. Removed navigation bar, put keypad on top
- 4. Selected 'traditional' view, removed navigation bar



1

My Home Page		
📑 My Folder	MAIN OS/400 Main Mer	ıu
Print	Select one of the following:	\mathbb{R}
Messages		, i
Jobs	1. User tasks 2. Office tasks	
5250	3. General system tasks	
Active sessions	4. Files, libraries, and folders	
· Configured sessions	5. Programming 6. Communications	
 Start session 	Z. Define or change the system	
Database	8. Problem handling	
Files	 Display a menu Information Assistant options 	
Command	11. iSeries Access tasks	
Download		
Customize	<u>90</u> . Sign off	
Other	Selection or command	
	===>	
	Exit Prompt Retrieve Cancel	
Related Links: • iSeries Access for Web	Set initial menu	
iSeries Access iSeries Navigator	(C) COPYRIGHT IBM CORP. 1980, 2003. 37	



ies Access for Web Field Exit Erase EOF Host Print Þ MATN OS/400 Main Menu System Select one of the following: 1. User tasks 2. Office tasks . General system tasks . Files, libraries, and folders . Programming . Communications Define or change the system
 Problem handling . Display a menu). Information Assistant options 11, iSeries Access tasks 90. Sign off Selection or command ----> Exit Prompt Retrieve Cancel Information Assistant Set initial menu C) COPYRIGHT IBM CORP. 1980, 2003 20.7 3





Work with Files in the IFS

- Navigate and browse the directories located on your iSeries server integrated file system
 - Don't need to map drives
 - Don't need to know directory structures

iSeries Access	For Web User: cminer1 System: RCHLAND.IBM.COM
My Home Page Print	Files
5250	Access files on your iSeries server with iSeries Access for Web.
Files	
Browse files Related Links: iSeries Access for Web iSeries Access iSeries Navigator iSeries Information	 Browse files Navigate and browse the directories located on your iSeries server integrated file system. View, upload, and download files. Copy and mail files. Rename and delete files and directories. Zip and unzip files and directories. Edit authorities and change ownership of objects in the integrated file system.

- View, upload, and download files
- Copy and mail files
- Rename and delete files and directories
- Zip and unzip files and directories
- Edit authorities and change ownership of objects in the integrated file system



 \mathbf{v}

Browse Files - 'Filtered View'

When I click on 'Browse Files', I see only a directory called 'cminer1' and its content

 Because the administrator set a 'Default Directory' policy for me

Actions I can perform:

- Subdirectories: Create new ones, Rename, Work with
- Files: Copy, Rename, Delete, Mail, Work with (ie, Zip, Unzip, etc)

Series Access f					
My Home Page	Directory Contents /CMINER	R1	Ν		
Print	,		ß		
5250	Copy Files to Server				
Files	Copy files to the current directory.				
• Browse files	Create Directory				
	Create a subdirectory in the current directory.				
Related Links: • iSeries Access for	Found 0 directories. Found 4 files with a total size of	13,928,795 b	ytes.		
Web					
· iSeries Access	Name	<u>Size</u> (bytes)	Type	Modified	Action 😧
 iSeries Navigator iSeries Information 	AMP23 Use iSeries Access for iSeries Database	12799488		12/19/05 11:32:18	
Center	Access.ppt			AM	
 iSeries Resource Library 	ASJ 2005 NovDec A new beta is out for iSeries	873472	File	12/19/05 11:29:19	ù L L Î &
	Access for Web.doc			AM	
	ISN 2005 Dec Cool Tips about iSeries Access.doc	158208	File	12/19/05 11:30:36 AM	ù ù <u>þ</u> í k
	V5R4 iSeries Access for Web RUN SQL Output	97627	File	12/19/05 11:31:34	<u> </u>
	Options.JPG			AM	



Different Ways to Rollout System i Access for Web

- Use 'out of the box'
- Use 'out of the box', but set up predefined functions
- Create your own 'window' to your system through Access for Web







Portal Solutions – the next wave in technology

For most organizations, the decision to invest in an enterprise portal is not a question of "if," but "when"?

(Craig Roth, VP META Group, 6/3/03)





Portal built on i5/OS

WebSphere Portal		My		ration 🕂 Edit my pro	
			New P	<u>age Edit Page Assi</u>	
Welcome My Work My Finances I	My Newsroom My iSeri		N	My Favo	orites
My Page			73		
	My Vertical News	<i>₹ ℓ</i> ? – □	My Stocks		+ 1 ?
v 5	a	Iraq al-Qaeda link" 15 Islamists are rrested in Spain handcuffed suspect	Monday, Dece	ember 19, 2005 1:31 83.48 0.1 2,235.15 -17.3 10,900.56 24.9	1 0.1 3 -0.7
Welcome to WebSphere Portal version 5.0	m	led away by embers of the panish Police	 	1,263.98 -3.3 at least 20 minutes.	4 -0.2
To rearrange portlets on this page, click the Show tools icon. This action produces tools that allow you to arrange and remove portlets. Click Edit page to	<u>sı</u> a	blowing a raid against uspected members of radica	MarketWatch (© MarketWatch, Inc.	
add new portlets or change page layout. To create a page, click New page .	World News (include "Iraq al-Qaeda link" arrested in Spain		Inte	ata provided by Com ractive Data Compar	
Bookmarks	U.S. releases some <u>detainees</u>	Saddam-era	My Weather Monday, Dece	ember 19, 2005 5:18	* / ? :00 PM (
 WebSphere Portal home WebSphere Portal Zone WebSphere Portal catalog 	Israel's Sharon suff Baghdad hospital ca			<mark>gh, North Carolina</mark> ' Sunny	48° 24°/
WebSphere Portal product documentation	US News (includes p <u>Unrest in Congress</u>		Snow	<u>gart, Germany</u>	30° 24°/
 WebSphere Portal support WebSphere Portal offerings 	Secretary of State Time honors three			n <mark>g (Peking), China</mark> V Cloudy	23° 17°/
About WebSphere Portal –	NYC transit strike b Market & Economy N		Clear	o <mark>, Japan</mark>	36° 31°/
<	Late choppers get i	popofit of borgoine			>



System i Access for Web Portlets on System i Portal

WebSphere Portal	My Portal Administration 🖈 Edit my profile ? Log out 🛆
	New Page Edit Page Assign Permissions
Welcome My Work My Finances My M	Vewsroom My iSeries 🗸 My Favorites 💌
• 5250 IFrame Portlets Files Print	Database Command
iSeries 5250 Session 🖌 🖌 🔽 🗖	Welcome – 🗖
Start Session	Welcome to the iSeries Access portlets - specifically developed for iSeries Access
Server: x1519p4.rchland.ibm.com	customers. These portlets allow you to access information on your iSeries servers through a Web browser.
Port: 23	iSeries Access portlets include the following:
Code page: 37 🗸	• 5250 portlet
Display HTML data in fields	 Run commands and access full-screen 5250 character-based applications. IFrame portlet
Workstation ID	 Access any of the iSeries Access for Web servlets using the IFrame portlet.
Our of the second se	 Integrated file system (IFS) browsing portlets O Browse the iSeries integrated file system.
○ Specify workstation ID	 View, edit, upload and download files.
Avoid duplicates for this user	Printers, printer output, and output queues portlets
Avoid duplicates with other users	 View printer status, start and stop the writer job associated with a printer.
	 Hold, release, print, delete and view printer output files.
Start Session	 Move printer output files to another output queue or printer. Hold and release output queues.
	Database tables and SQL portlets
	 View database tables, add and update records.
	 View query results, customize format of results.
	 Run SQL statements dynamically. Commands portlets
	O Run CL commands.
	The iSeries Access portlets are included with iSeries Access for Web. The iSeries Access for Web product is part of the iSeries Access Family (5722-XW1). For more information regarding iSeries Access, iSeries Access for Web, and the iSeries Access



Portlet Support added to System i Access for Web

V5R4	V5R3 PTF SI11914 (May 2004)	V5R3 (Jan 2004)
 Single Sign-on (SSO) Via WAS Security model 5250 Bypass signon option Database OpenOffice spreadsheet format (.ods) iSeries SQL Requests Viewer to look at iSeries SQL results Files Zip function to zip files in IFS iSeries Credentials Users can change i5/OS password via System i Access for Web, and it will additionally update currently defined credentials with the new password value. 	 File Print Database Command Credentials Related Links 	 5250 iFrame Welcome





- Use 'out of the box', but set up predefined functions
- Create your own 'window' to your system through Access for Web
- Use the WebSphere Portal solution





Control User Access to functions



- 1. How do I keep my users from using all these functions?
- 2. How do I set up the environment for my users?
- 3. Should I let my users set have some individual screen settings for some functions?

You need *SECADM authority to customize profiles



System i Access for Web uses i5/OS User Profiles

When an System i Access for Web user attempts to access any function on the iSeries, the following sequence of checks are made to authenticate user access:

- User profile
- Group profile(s)
- *PUBLIC profile

*PUBLIC profile is the set of default policy settings shipped with Access for Web

• The defaults allow most functions to be available to all users

The settings in these policies indicate what functions within System i Access for Web, a user can attempt to use.

- For Example: Let's say you give users full access to the 'Database' tab.
- You have Object Level authority set up on your data
- When a user attempts to use one of the System i Access for Web Database GUIs to get at the database information, the user will get an i5/OS message indicating they are not authorized to access data



Customize \rightarrow Policies

Policies are used to control access to System i Access for Web functions

For example:

- A Files access policy can be set to Deny or restrict a user or group from accessing the file function.
- Policies are saved and associated with the appropriate iSeries user or group profile.
- Each 'Category' expands for granular control

My Home Page	Poli	cies		
📑 My Folder	1 011	bieb		
Print	Profile:	CMINER1		
Messages				
Jobs 5250	Action	Category	Description	Access
Database	1	5250	5250 user interface custom settings.	Allowed
	1	Command	Run batch command custom settings.	Allowed
Files	1	Customize	Preferences and policy administration custom settings.	Allowed
Command		Database	Database tables, requests, and run SQL custom settings.	Allowed
Download Customize		Database connections	Create and edit database connection definitions.	Allowed
Preferences	1	Download	Download packages custom settings.	Allowed
Policies	1	Files	Integrated file system and file share custom settings.	Allowed
• Settings	1	General	Page layout, language and character set custom settings.	Allowed
• Transfer	1	Jobs	Work with jobs custom settings.	Allowed
configuration	1	Mail	Send mail custom settings.	Allowed
Other		Messages	Display messages, send messages, and message queue custom settings.	Allowed
	1	My Folder	My Folder custom settings.	Allowed
Related Links: • iSeries Access for Web		Print	Printer output, printers, printer shares and output queue custom settings.	Allowed
· iSeries Access	1	Sametime	Lotus Sametime custom settings.	Allowed
 iSeries Navigator iSeries Information 	1	Other	Change password and other miscellaneous custom settings.	Allowed



Policies - customize for all users at once

One alternative...

Use the *PUBLIC group profile and set policies for all users

- 'Deny' functions for all users in a single step
- Then 'Allow' specific users access to functions via their User or Group profiles

Problem:

You're locked out too, until you go in and "Allow" functions to yourself

	r Web		°	IBN
My Home Page	Polic	ies	and the second s	
迁 My Folder				
Print	Profile:	*PUBLIC	—	
Messages				
Jobs	Action	Category	Description	Access
5250	1	5250	5250 user interface custom settings.	Allowed
Database	1	Command	Run batch command custom settings.	Allowed
Files	1	Customize	Preferences and policy administration custom settings.	Allowed
Command	1	Database	Database tables, requests, and run SQL custom settings.	Allowed
Download		Database	Create and edit database connection definitions.	Allowed
Customize	Linna	connections		2311001257
Preferences	1	Download	Download packages custom settings.	Allowed
Policies	1	Files	Integrated file system and file share custom settings.	Allowed
• Settings	1	General	Page layout, language and character set custom settings.	Allowed
• Transfer	1	Jobs	Work with jobs custom settings.	Allowed
configuration	1	Mail	Send mail custom settings.	Allowed
Other		Messages	Display messages, send messages, and message queue custom settings.	Allowed
	1	My Folder	My Folder custom settings.	Allowed
Related Links: • iSeries Access for Web		Print	Printer output, printers, printer shares and output queue custom settings.	Allowed
iSeries Access	1	Sametime	Lotus Sametime custom settings.	Allowed
· iSeries Navigator	1	Other	Change password and other miscellaneous custom settings.	Allowed



Example: Set Policy to Default to Specific Directory in IFS

Set a 'Default **Directory' for:**

*PUBLIC

Groups of users

Specific user •

My Home Page	Edit Policies	Files				-
🖻 My Folder	Eult Folicies	s - Flies				
Print	Profile: CMINER1					
Messages						
Jobs	Policy	Derived From 😧	Action 😧		Setting	
5250	Files access	Shipped default	Use current setting	~	Allow 🛩	
Database	Files tab	Shipped default	Use current setting	~	Show 🗸	
Files	Display directory	Shipped default	Use current setting	~	No V	_
Command	contents in new		ose current secting		110	
Download	window		1			
Customize	Enable sort links for directory	Shipped default	Use current setting	~	Yes 🗸	
Preferences	contents					
Policies Settings	Display directory contents statistics	Shipped default	Use current setting	~	Yes \star	
Transfer configuration	Browse files	Profile setting	Use current setting	~	Allow 🖌	
Other	Copy files to server	Shipped default	Use current setting	~	Allow 🕶	
	Copy files from server	Shipped default	Use current setting	~	Allow 🗸	
WED	Default directory	Profile setting	Use current setting	~	/cminer1	
• iSeries Access • iSeries Navigator • iSeries Information	Display subdirectory contents	Shipped default	Use current setting	~	Allow 🗸	
Center • iSeries Resource Library	Display parent directory contents	Shipped default	Use current setting	~	Allow 🗸	
	Display default	Shipped default	Use current setting	~	Deny 🗸	~
<	atina a kan s	101				>

In this example, I went into CMINER1 profile, and set policy to show only the 'CMINER1' directory to this user...







System i Access for Web 5250 Interface

Runs as an interactive job

 Only function in System i Access for Web that is interactive

TN5250 port

 Only function in System i Access for Web that uses TN5250 port

My Home Page	MAIN	i5/05 Main Men			
🗋 My Folder		,	System	n: LP016AB	}
Print	Select one of the followi	ng:			
Messages	1. User tasks				
Jobs	 Office tasks General system ta 	isks			
5250	4. Files, libraries, and				
Active sessions	 Programming Communications 				
Configured sessions	$\overline{\underline{7}}$. Define or change	the system			
Start session	 8. Problem handling 9. Display a menu 				
Database	10. Information Assis				
Files	11. iSeries Access tas	sks			
Command	<u>90</u> . Sign off				
Download	Selection or command				
Customize	===>				
Other	Exit Prompt Set initial menu (C) COPYRIGHT IBM CORI	Retrieve Cancel	Information	Assistant	
Related Links:	37	. 1900, 2005.		20,7	_
 iSeries Access for Web iSeries Access 	Attention	Refresh Screen	Field Exit	Page Up	Enter
 iSeries Navigator 	System Request	Stop Session	Reset	Page Down	1
 iSeries Information Center 	· · · · · · · · · · · · · · · · · · ·	· · · · · ·			
 iSeries Resource Library 	Macros				
	Macro: Shortcut to My mac	ro for *PUBLIC 💌 Play	Macro		
	Start Recording				



Use "Start Session" Dynamically

- Specify the system to connect
- Select the session attributes
 - Port, code page, workstation ID, etc.

Start session

4y Home Page	Start Session	
🕘 My Folder		-
Print	Server	0
lessages	Server: mysystem]
lobs	Port: 23	
5250	Code page: 37	
Active sessions		-
 Configured sessions 	Workstation ID	•
 Start session 	O Use user ID	
Database	Specify workstation ID	
Files	Avoid duplicates for this user	
Command	Avoid duplicates with other users	
Download		
Customize	General	•
Other	Initial macro:	
	Bypass signon	
	Display HTML data in fields	
Related Links:		
 iSeries Access for Web 	Start Session	

iSeries Access



Start a Configured Session

- Configured sessions list shows the list of sessions for the logged in user
- Select the "Start" icon for the session to start

My Home Page	Configur	ed Sessions					
🛄 My Folder			\cap	<u> </u>			
Print	Session	Server		Action 😧	Shortcut	Created By	Access
Messages	system A	LP016AB.RCHLAND.IBM.COM	-	b 🛍 🖳 🖉 🖊	No	smshao	smshao
Jobs	system B	LP016AB.RCHLAND.IBM.COM	ø	D 🛈 🖳 🖉 🖉	No	smshao	smshao
5250							
Active sessions	Configure n		igvee	/			
 Configured sessions 	Configure a	new session.					
Start session		<u>sessions you configured</u>				al former shine line	
Database	Display a lis	st of shortcuts to sessions you	confi	gurea. Shortcuts a	an be delete	ed from this list.	
Files	Active sessi Work with y	ions our active sessions.					
Command							
Download	Start session Start a new						
Customize		00001011					
Other	My macros Work with y	our macros.					
	My keypads Work with y	our keypads.					



Run Pre-Configured 5250 Sessions

You can limit users to connecting to only specific systems or running only specific applications.

- Create preconfigured 5250
 sessions
- Then set policies to restrict users to only preconfigured sessions
- User selects 'Configured Sessions'
 - Only link provided
 - User has only one action → to start a session

http://<systemi>:<port>/webaccess/iWAMain

iSeries Access for V	Veb			Us	er: adams	System	RCHLAND.IBM.COM	IBM	
My Home Page Print	Configure	d Sess	sions						
5250 • Active sessions • Configured sessions Files	Session Shortcut to demo Shortcut to Payroll	Action 0	Shortcut Yes Yes	Created By smshao cminer	Access *PUBLIC *PUBLIC				
Related Links: • iSeries Access for Web • iSeries Access • iSeries Navigator • iSeries Information Center • iSeries Resource Library	Shortcuts to session Display a list of shor Active sessions Work with your activ My macros Work with your mac	tcuts to sess /e sessions.		nfigured. Shortc	uts can be c	leleted from t	his list.		
	<u>My keypads</u> Work with your keyp <u>5250 user interface</u> View help for workir	help	gured session	ıs.					

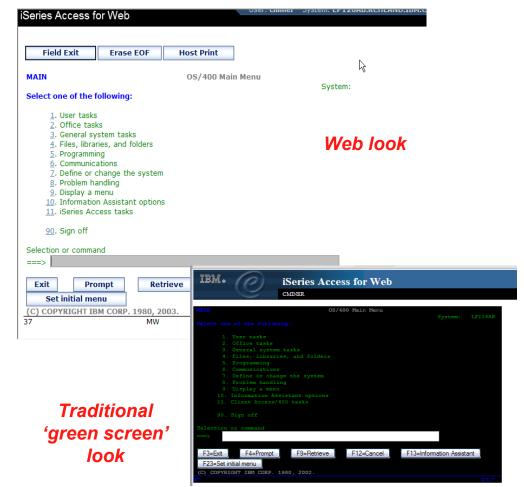


Run Pre-Configured 5250 Sessions

If you do not want users using anything in System i Access for Web except 5250, you could:

- Simply give them the 5250 url address (ie, http://systemi/webaccess/iWA5250)
- Set policies so users end up where you want them to be
 - Could include a macro so user bypasses i5/OS sign-on screen
- Predefine what screens will look like:
 - Colors
 - No Navigation pane

http://<systemi>:<port>/webaccess/iWA5250





Configure a New Session

Select the "Configure new session" link

My Home Page	Configu	red Sessions							
D My Folder			0						
Print	Session	Server	Action 😧	Shortcut	Created By	Access			
Messages	system A	LP016AB.RCHLAND.IBM.COM	a ù û l 2 🖊	No	smshao	smshao			
Jobs	system B	LP016AB.RCHLAND.IBM.COM	P L Ô L 2 /	No	smshao	smshao			
5250									
Active sessions	Configure n								
 Configured sessions 	Configure a	new session.							
Start session		Shortcuts to sessions you configured Display a list of shortcuts to sessions you configured. Shortcuts can be deleted from this list.							
Database	Display a lis	st of shortcuts to sessions you o	configurea. Shortcuts (can be delete	ed from this list.				
Files	Active sess	ions /our active sessions.							
Command									
Download	Start session Start a new								
Customize	My macros								
Other		our macros.							
	My keypads								
	Work with y	/our keypads.							



Setting up a 5250 Session

- Select Session Name
 - Name of this 'Configured' session

Determine screen look

- Web View is default
- Traditional View can be selected

Select System i to connect to

- Enter System Name or TCP/IP address
- Port Address

Configure New Sessio	n [X1519P4.RCHLAND.IBM.COM] - Microsoft Internet Explorer	_ 🗆 🔀
<u>Fi</u> le <u>E</u> dit <u>V</u> iew F <u>a</u> vori	tes Iools Help	
🚱 Back 🔹 🕑 - [🖹 🛃 🏠 🔎 Search 👷 Favorites 🔣 🔗 - 🌺 📓 - 📙 🎊 🕙 💻 🖿 🗐 🗟	8
My Web Search	🔎 Search 🔹 Address 🙆 http://x1519p4.rchland.ibm.com/webaccess/iWAConfigSession 💽 🔁 Go	Links 🎽 📆 🕶
Google G-	🖌 Go 🖟 💋 🎦 👻 🔓 Bookmarks 🛛 🕺 42 blocked 🛛 🏶 Check 👻 🔨 AutoLink 👻 🔚 AutoFill 🍙 Send to 🗸 🖉	Settings •
My Home Page	Configure New Session	^
Print	General 9	
Messages	Session: * required	=
lobs	Default view: Web	
5250	Initial macro: Traditional	
Active sessions	Bypass signon	
Configured sessions	Display HTML data in fields	
Start session	☑ Enable advanced JavaScript functions	
Database		
Files	Server	
Command	Server: X1519P4.RCHLAND.IBM.COM	
Download	Port: 23	
Customize	Code page: 37 💌	
Other		
	Workstation ID 🛛	
Related Links: Series Access for Web	© Use user ID O Specify workstation ID Avoid duplicates for this user ✓ Avoid duplicates with other users	
3. Do		>
Done		Internet



Things to know

Because System i Access for Web 5250 is implemented using HTML and is servlet based, there are considerations to be aware of. This 5250 interface...

- is not a full-function emulator
 - does not have keyboard interaction and keyboard mapping capability of full-function E.g., 'field exit' cannot be done with one keystroke.
- is not intended to replace full-function emulators like PC5250, PCOMM, Host On-Demand, etc. for purposes of "heads-down" data entry type of operations
- does not include file transfer from session
- does not include printer emulation
 - i5/OS strategy is Internet Printing Protocol (IPP) printing
 - System i Access for Web provides capability to convert spooled files to PDF
- does not include graphics, EHLAPPI, DDE functionality
- does not have direction interaction with server, so unsolicated server messages can't be received. (The user needs to request refresh or take an action on the interface to see break messages)







System i Access for Web – Database Functions

Access database tables on your iSeries server with iSeries Access for Web.

<u>Tables</u>

- View a list of database tables on your iSeries server.
- Perform actions on these tables without having knowledge of SQL and its syntax.
- View the contents of a table in a paged list, using the Quick view action.
- Add and update records in a table using the Insert and Update actions.
- Create your own customized SQL request for a table using the Run SQL action.
- Create your own customized copy data request for a table using the Copy data to table action.

My requests

- View a list of previously saved requests.
- Run or Edit requests from this list.
- Manage lists using the Copy, Delete, and Rename actions
- Create and manage shortcuts to requests

<u>Run SQL</u>

- Run SQL statements dynamically.
- View output as a paged list or in a popular file format, like Microsoft Excel or Lotus 1-2-3. (Output format depends on how you have your browser configured and whether the browser can locate a plug-in for the output type you choose.)
- Customize how data is returned by setting options specific to the output type.
- Build SELECT statements using an SQL Wizard.
- · Save requests for repeated use.

.

Copy data to table

- Copy existing data files from your PC to a database table on your iSeries server.
- These data files can be in many popular file formats, including Microsoft Excel and Lotus 1-2-3.
- Replace the contents of a table or add data to an existing table.
- Create a new database table based on the contents of a workstation file.
- Save requests for repeated use.

Import request

- Import Client Access Data Transfer upload and download requests into iSeries Access for Web copy data and SQL requests.
- Imported requests are automatically converted to iSeries Access for Web format.
- Run and edit converted requests on your iSeries server just like other copy data and SQL requests.

Import query

- Import queries generated by Query for iSeries and DB2 UDB for iSeries Query Manager.
- Imported queries can be saved into iSeries Access for Web database requests.
- Run and edit converted queries on your iSeries server just like iSeries Access for Web SQL requests.

Extract server data

• Extract server object information into a database table.



Upload PC Data to the System i

- Upload data from a variety of file types
 - Excel, XML, Lotus, etc
 - OpenOffice new V5R4
- Put into iSeries database
 - 'Replace' contents of table
 - 'Append' to existing data
- If no table exists on the iSeries, you will get a wizard to help you create a new table



iSeries Access fo	or Web	GIIE
My Home Page	Copy Data to Table 🛛 🗟	
🗅 My Folder		
Print	File to Conv.	
Messages		
Jobs	File: Browse	
5250	File type: Comma Separated Value (.csv) 🗸 Settings	
Database		
• Tables	Table to Receive Data	
• My requests	Table:	
•Run SQL	Action: Replace data if table exists 🗸	
· Copy data to table		
Import request	0	
 Import query 	Connection	
• Extract server data	Connection: IBM Toolbox for Java - LP126AB.RCHLAND.IBM.COM 💙	
Files		
Command	Copy Data to Table Save Request	
Download		

Customize



Create System i Table

iSeries Access t	or Web
My Home Page	Copy Data to Table
Print Messages	Table BOATS.DATA does not exist.
Jobs 5250	Create options
Database • Tables • My requests • Run SQL	© Create table using the source file's column definitions OK Cancel

Wizard to help you create an iSeries table from your PC spreadsheet

	<u>B</u> ookmarks <u>T</u> ools <u>H</u> e	lp				
ack Forward Rele	Dad Stop Home Co		http://p116ab:2016/we	baccess/iWADbUpload		✓ C.
Firefox Help 📋 Firefox	Support 📄 Plug-in FAQ					
BM. ()	iSeries A	ccess for V	Veb			
	cminer				LP11	6AB RCHLAND IBM (
<u>My Folder</u>	Table Colu	umn Definiti	ons			
y Home Page						
nt		definitions before ci clicking Create Tabl	eating the table is recommer	nded. You can cha	inge any of	the column definition
essages bs	autoucs before	clicking Create 1 ab	ю.			
50	Column	Description	Туре	Length	Scale	Sample Data
tabase	EMPNO		CHAR	6	0	200340
ables	FIRSTNME		CHAR 🗸	9	0	ROY
<u>fy requests</u> un SQL	MIDINIT		CHAR 🗸	1	0	R
opy data to table	LASTNAME		CHAR	10	0	ALONZO
port request tract server data	WORKDEPT		CHAR 🗸	3	0	E21
	PHONENO		CHAR 🗸	4	0	5698
24			CHAR		0	5/5/47
	HIREDATE					
mmand	JOB				0	FIELDREP
mmand wnload	JOB		CHAR 🗸	8	0	Contraction of the
mmand ownload istomize	JOB EDLEVEL		CHAR V	8	0	16.0
mmand ownload istomize her	JOB EDLEVEL SEX		CHAR V FLOAT V CHAR V	8 0 1	0	16.0 M
mmand wwnload istomize her elated Links: Series Access for Web	JOB EDLEVEL SEX BIRTHDATE		CHAR FLOAT CHAR CHAR CHAR	8 0 1 8	0	16.0 M 1/1/01
mmand wmload stomize her lated Links: Series Access for Web Series Access Series Navigator	JOB EDLEVEL SEX BIRTHDATE SALARY		CHAR FLOAT CHAR CHAR FLOAT CHAR	8 0 1 8 0	0 0 0 0	16.0 M 1/1/01 23840.0
es ommand ownload istomize ther elated Links: Series Access Series Access Series Access Series Avoigator WebSphere Host	JOB EDLEVEL SEX BIRTHDATE		CHAR FLOAT CHAR CHAR CHAR	8 0 1 8	0	16.0 M 1/1/01

Database Tables

You can:

- Insert
- Update
- Quick View
- Find (new V5R4)
- Run SQL
- Copy Data to Table

iSeries Access fo	or Web	User: CMINER	
My Home Page	Tables	\triangleright	
D My Folder	Tables		
Print	Connections IDM	Teelless for Jose UD126AD DOULAND TOM COM	
Messages	Table filter: *USF	Toolbox for Java - LP126AB.RCHLAND.IBM.COM	
Jobs	Table filter. USP		
5250	≪	<u>56789</u> ▶ ≫ N Q	
Database			0
• Tables	Table	Description	Action 🛛
• My requests	BOATS.BOATS	Available BOATS	ïe e d R X h
• Run SQL	BOATS.BOATS1	Available boats by length	'i 2 D Q X L
Copy data to table	BOATS.PCFILES	PC files needed by BOATS WSG Demo	<u>e</u> e d 9 % d
Import request	BOATS.QCLSRC		74 e d Q X d
Import query	BOATS.QCMDSRC		ü 🗹 🖻 🍳 🛠 🖿
• Extract server data	BOATS.QDDSSRC		9 2 D Q X 4
iles	BOATS.QRNCVTLG		1 2 I Q X L
Command	BOATS.QRPGLESRO	2	5 2 B Q X G
ownload	BOATS.QRPGSRC		ü e e q % h
Customize	QGPL.#	\$	
	QGPL.BITYPES		12 e d q % h
Other	QGPL.CHADDEC		'i e d q x h
	QGPL.CONCURTYPE	E	'e e e q % h
Related Links:	QGPL.CPY_INFO		'i e d q % h
iSeries Access for	QGPL.DAVE		'e e e 🖲 🛠 le
Web	QGPL.DECSEP		
iSeries Access	QGPL.DIVZERO		
iSeries Navigator iSeries Information	QGPL.DIVZERO2		
Center	QGPL.DSD		
 iSeries Resource Library 	QGPL.DSPSFWRSC	Output file for DSPSFWRSC	
Libraly	0.001 EM0 7050		

Download Database Information from System i

Run SQL allows you to run **SQL** statements

- Could copy/paste complex SQL statements in here...
- Variety of output types
 - PDF, Excel, 1-2-3, XML, etc

Destination

- Browser
- Mail as attachment
- Personal Folders
- IFS (new V5R4)

Can save request

 My Requests, Give Shortcut to others

My Home Page	Run SQL	
🗄 My Folder	Ruitoge	
Print		0
Messages	SQL Statement	
lobs	SELECT "BCOST", "BYEAR", "BTYPE", "BNAME", "BFEET", "BNT01"	
5250	FROM	
Database	BOATS.BOATS	
Tables	WHERE (("BCOST" > 10000))	
My requests		
Run SQL	SQL Wizard	1
Copy data to table		
Import request	SQL Output	0
Import query	Type: Microsoft Excel XML (.xml) V Settings	
Extract server data	Destination: Mail as attachment	
iles		
Command		0
Download	Format	U
Customize	Date: 12/23/05	
Other	Time: 10:16:44 AM	
	Connection	0
Related Links: iSeries Access for Web	Connection: IBM Toolbox for JavaRCHLAND.IBM.COM	
iSeries Access iSeries Navigator	Run SQL Save Request	



SQL Wizard if you don't know SQL





Create Database Requests with SQL Wizard

SQL Wizard enables you to:

- Select tables
- Select which columns to return
- Add conditions to your select statement
- Select the columns by which you want the data sorted

iSeries Access fo	or Web
My Home Page	SQL Wizard
🗅 My Folder	
Print	SELECT
Messages	*
Jobs	FROM
5250	BOATS.BOATS
Database	
• Tables	
• My requests	Welcome
· Run SQL	Welcome
 Copy data to table 	This wizard steps you through creating an SQL select statement.
 Import request 	This wizard steps you through creating an SQL select statement.
 Import query 	
• Extract server data	
Files	Next Finish Cancel
Command	Next Fillish Calicer
Download	



New in V6R1! Chart SQL Results: Background

- System i Access for Web provides support to run SQL statements and store the results in a selected file format
- Historical sSupported file formats include:
 - HTML
 - Microsoft Excel
 - PDF
 - OpenDocument

😻 Run SQL [lp1	1	tozillə Eirof	iow								_ 🗆	
												<u></u>
<u>File E</u> dit <u>V</u> ie	∾ <u>G</u> o <u>B</u>	ookmarks	<u>T</u> ools	<u>H</u> elp								0
iSeries Acce	ess for W	/eb				User: jek	System:	lp11ut1	11			
My Home Page			~.									
🗄 My Folder		Run S	QL									
Print		SQL St	atem	ent							0	
Messages		_		qiws.qc	ustedt							
Jobs		select	nom	qmarqu	uscour							
5250												
Database												
• Tables												
• My requests												
• Run SQL									SQL W	izard		
• Copy data to	table										_	
• Import reque	st	SQL Or	utput								7	
• Import query		Type:		Microsof	t Exce	l XML (.xm	l)	-	Setting	s		
Extract server	data	Destina	tion:	Browser			-		Setting	s		
Files							_					-

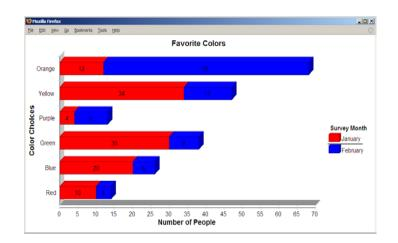
<i>(</i>	ttp://lp11u	t11.rchland	l.ibm.com:20	020/webacc	ess/iWAD	bExec/sqlOu	tput.xml?fil	eType=exo	ebxml&conn	ı=x - Windo	ws In 💶 🗖	
G	💽 - 🚺	http://p11	lut11.rchland	ibm.com:2020)/webaccess	/iWADbExec/s	qlOutp 💌 🤞	🔸 🗙 Live	Search		P	•
☆	🖕 🏟 🍘 http://p11ut11.rchland.lbm.com:2020/webaccess/W											
A1 🔻 枪 CUSNUM												
	A	В	С	D	E	F	G	Н		J	K	F
1	CUSNUM	LSTNAM	INIT	STREET	CITY	STATE	ZIPCOD	CDTLMT	CHGCOD	BALDUE	CDTDUE	
2	938472	Henning	GK	4859 Elm /	Dallas	TX	75217	5000	3	37	0	
3	839283	Jones	ВD	21B NW 1	Clay	NY	13041	400	1	100	0	
4	392859	Vine	SS	PO Box 79	Broton	VT	5046	700	1	439	0	
5	938485	Johnson	JA	3 Alpine W	Helen	GA	30545	9999	2	3987.5	33.5	
6	397267	Tyron	WE	13 Myrtle [Hector	NY	14841	1000	1	0	0	
7	389572	Stevens	KL	208 Snow	Denver	CO	80226	400	1	58.75	1.5	
8	846283	Alison	JS	787 Lake [Isle	MN	56342	5000	3	10	0	
9	475938	Doe	JW	59 Archer	Sutter	CA	95685	700	2	250	100	
10	693829	Thomas	AN	3 Dove Circ	Casper	WY	82609	9999	2	0	0	
11	593029	Williams	ED	485 SE 27	Dallas	TX	75218	200	1	25	0	
12	192837	Lee	FL	5963 Oak	Hector	NY	14841	700	2	489.5	0.5	
13	583990	Abraham	MT	392 Mill St	Isle	MN	56342	9999	3	0	0	
	▶ N\She	et1/]•[ſ

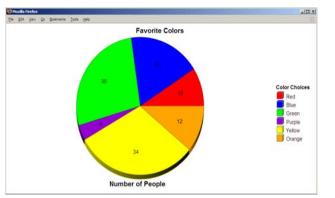
-	Children (dia 1)	1	ad then an	m:2020/webacce	- AN	1			l 🗠 🔒		Page 👻 🌀 T	ioole 👻
	C nup://pi			in: 2020/webacce	ss/ivv					. <u>.</u>	uge · (g) ·	0013
3 6	🗎 🤮 🏟	8	[ト 📷	i 🔍 - 🚺	+ +	86%	- 📀		ABC 1	🔊 • 🗈		
		[-) G										
Search	Web Y!											
												1
												1
												1
	CUSNU M	LSTNAM	INIT	STREET	CITY	STATE	ZIPCOD	CDTLM T	CHGCO D	BALDUE	CDTDUE	_
	938472	Henning	GK	4859 Elm Ave	Dallas	TX	75217	5000	3	37.00	0.00	
	839283	Jones	BD	21B NW 135 St	Clay	NY	13041	400	1	100.00	0.00	
	392859	Vine	SS	PO Box 79	Broton	VT	5046	700	1	439.00	0.00	
	938485	Johnson	JA	3 Alpine Way	Helen	GA	30545	9999	2	3987.50	33.50	
	397267	Tyron	WE	13 Myrtle Dr	Hector	NY	14841	1000	1	0.00	0.00	
	389572	Stevens	K L	208 Snow Pass	Denver	CO	80226	400	1	58.75	1.50	
	846283	Alison	JS	787 Lake Dr	Isle	MEN	56342	5000	3	10.00	0.00	
	475938	Doe	JW	59 Archer Rd	Sutter	CA	95685	700	2	250.00	100.00	- II
	693829	Thomas	A N	3 Dove Circle	Casper	WУ	82609	9999	2	0.00	0.00	
	593029	Williams	ED	485 SE 2 Ave	Dallas	TX	75218	200	1	25.00	0.00	
	192837	Lee	FL	5963 Oak St	Hector	NY	14841	700	2	489.50	0.50	- 1
	503000	Abraham	мт	392 Mill St	Isle	MIN	56342	9999	3	0.00	0.00	

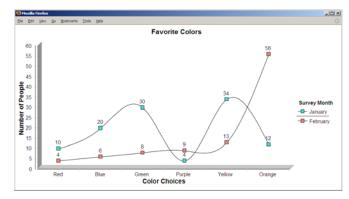


Chart SQL results: SVG File Format

- Support for new output file type in V6R1
 - Scalable Vector Graphics Chart (*.svg)
 - Language for describing 2D graphics in XML
 - W3C standard
 - Users can store SQL results in a chart







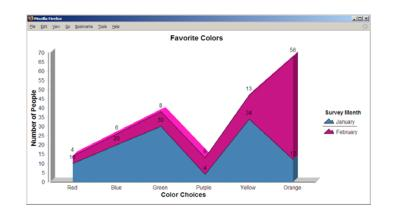




Chart SQL Results: SVG Configuration

- Many configuration options
 - Chart type
 - Area, Bar, Pie, Line
 - Colors
 - Legend location
 - Grid shown
 - Chart type options
 - Bar vertical or horizontal
 - Pie exploded or complete
 - Line marker shape
 - Other....
- Same destination options:
 - Browser, mail, IFS, personal folder

My Home Page	Scalable Vector Graphics Chart Settings
🕂 My Folder	Scalable Vector Graphics Chart Settings
Print	Chart
Messages	Title: Favorite Colors
Jobs	Type: Area 🔽 Settings
5250	Height: 500 pixels
Database	
• Tables	Width: 1000 pixels
My requests	Chart by: Columns 💌
• Run SQL	🗹 Display with depth
 Copy data to table 	Show value labels
Import request	Enable interactivity
Import query	
Extract server data	Legend
Files	Title: Survey Month
Command	
Download	Location: Right
Customize	
Other	Colors
	🗹 Blue 🔽 Lime 🗹 Yellow 🗖 Fuchsia 🗹
Related Links:	Cornflower blue Light green Lemon chiffon Hot pink
iSeries Access for Web	🗖 Royal blue 🗖 Medium spring green 🗖 Gold 🗖 Light pink 🗖
iSeries Access	Dodger blue Turquoise Goldenrod Deep pink
 iSeries Navigator iSeries Information 	
Center	🔲 Slate blue 🔲 Aqua 💭 Olive 💭 Lavender 🗹
Center • iSeries Resource	Medium purple Light cyan Green yellow Plum Plum Plus Pl

Database - Run Requests

Administrator could:

- Give users or groups of users some database requests that were created for them.
- Users can run only these specific requests
- No other database options offered

My Home Page	My Requests					
Print						
5250	≪ ≪ [1] ▶ ≫ ⊨ Q					
Database						
• My requests	Request	Description	Action	Shortcut	Created By	Access
Files	Shortcut to Boats For Sale	View all available boats	×	Yes	CMINER	groupa
Download	Shortcut to Find Boat To Buy	Select type and price limits	×	Yes	CMINER	*PUBLI
	Shortcut to My Customers Mailing	Mail Customer List	×	Yes	CMINER	groupa
• iSeries Access for	Shortcut to My Customers Mailing	Mail Customer List	×	Yes	cminer	cminer1
• ISeries Access for Web • iSeries Access	Shortcut to Put My Customer List in Folder	Store Customer List	×	Yes	CMINER	groupa
· iSeries Navigator	Shortcut to request sql		×	Yes	secyesi	*PUBLIC
 iSeries Information Center 	Shortcut to request upload			Yes	secyesi	*PUBLI







Printing





Work with Printer Output, Printers, Queues

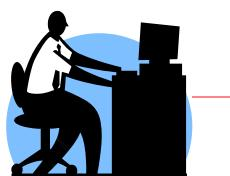
Typical end user printer tasks

- Printer Output
- PDF Printer Output



Tasks more oriented toward system operators, administrators, programmers, etc

- Printers
- PDF Printers
- Internet Printers
- Internet Printer Shares
- Printer Shares
- Output Queues







Work with Printer Output

http://<myiseries>/webaccess/iWASpool

My 'printer output'

Actions include:

- Work with
- View
- View As
- View PDF

Easy-to-use GUI for working with my printer output

> Don't need to sign onto a 5250 session, and run commands to get to spool file

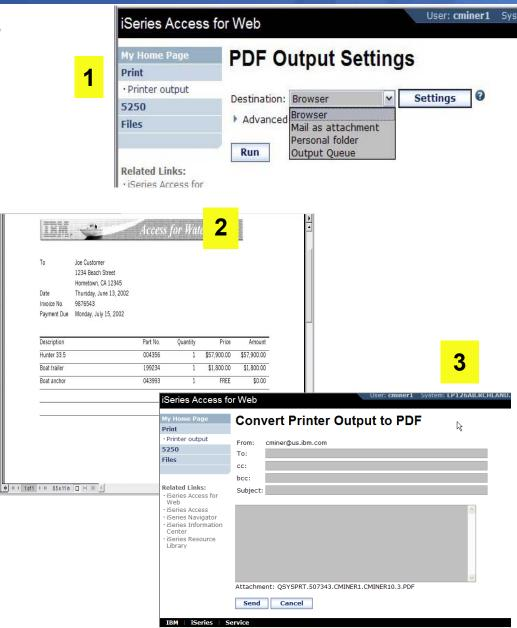
iSeries Access fo	r Web		U	ser: cmin	ier sysi	LEIN: LP120AB	3.KCHLAI	ND'TRW'COW		W.
My Home Page	Printer	Output f	or cm	iner			N			
Print	≪ ← [1] →	⇒ H Q					\mathbb{R}			
Printer output										
PDF printer output Printers	File Use Name Dat	r Creation a Date/Time	Pages Per Copy	Copies	Status	Action 😧	User	Job Name	Job Number	Fil Num
• PDF printers	QSYSPRT	12/15/05 4:31 PM	1	1	Ready	🗅 🛍 🔼	CMINER	CMINER0	502274	
Internet printers Internet printer	QSYSPRT	12/15/05 4:31 PM	1	1	Ready	🗋 🛍 🗖	CMINER	CMINER0	502274	
shares • Printer shares	QSYSPRT	12/15/05 4:32 PM	1	1	Ready	🗋 🛍 🗖	CMINER	CMINER0	502274	
• Output queues Messages	QSYSPRT	12/15/05 4:39 PM	1	1	Ready	🗋 🖿 🔳	CMINER	CMINER0	502274	
Jobs	QSYSPRT	12/15/05 4:41 PM	1	1	Ready	🗅 🛍 ଅ	CMINER	CMINER0	502274	
5250 Database	QPRINT	12/15/05 4:48 PM	1	1	Ready	🗅 🛍 🗖	CMINER	QIWAPDFSTR	502281	
Files Command	QPRINT	12/15/05 4:50 PM	1	1	Ready	🗅 🛍 🗖	CMINER	QIWAPDFSTR	502285	
Download	QPRINT	12/15/05 4:52 PM	1	1	Ready	🗋 🛍 ଅ	CMINER	QIWAPDFSTR	502287	
Customize Other	QPRINT	12/15/05 4:57 PM	1	1	Ready	D D 🖬	CMINER	QIWAPDFSTR	502291	
<										>

Note: IBM Infoprint Server (5722-IP1) is NOT needed to use "View PDF"



Printer Output - Spoolfile

- 1. Requested 'View PDF'
 - Can select any option on pulldown for my printer output
- 2. View in Browser
 - Shows overlays, etc
 - Can print on any printer in network
- 3. Send .PDF document in an email
 - Mail server does not have to be installed on iSeries





PDF Printer Output

http://<myiseries>/webaccess/iWAPDFPrinterOutput

Printer output automatically

converted to PDF and placed in PDF Printer Output Queue at spool time

Actions include:

-View

- -Copy to File
- -Copy to Folder; Delete

iSeries Access for	or Web			User: cminer Syst	em: LP126AB.RCI	ILAND.IBM.CO	iem.
My Home Page	PDF Pri	nter Ou	utput				
🖭 My Folder			-				
Print	4 ≪ 4 [1] 2	<u>34</u> • • •	Q				
Printer output	_						
• PDF printer output	File Name	File	User	Creation Date/Time	Job Name	Job Number	Action
• Printers	QSYSPRT		JOANSG	4/7/05	OPRTJOB		
PDF printers	QSYSPRT		CLARKD	4/27/05	OPADEV0018		
 Internet printers 	OSYSPRT	-	CLARKD	4/27/05	OPADEV0018	and a set of the set o	
Internet printer	-	1					and bound bound bound bound
shares	QSYSPRT		CLARKD	5/2/05	QPADEV0012	122000 [
Printer shares	QSYSPRT		CLARKD	5/2/05	QPADEV0012		
Output queues	QSYSPRT		CLARKD	5/2/05	QPADEV0012		
Messages	QSYSPRT	4	CLARKD	5/2/05	QPADEV0012		
Jobs	QSYSPRT	5	CLARKD	5/2/05	QPADEV0012	A DESCRIPTION OF A DESC	
5250	QSYSPRT	6	CLARKD	5/2/05	QPADEV0012	122000	
Database	COVER_PAGE	11	GILBERTM	11/1/05	QPRTJOB	287159 [
Files	BG1_3812	12	GILBERTM	11/1/05	QPRTJOB	287159	
Command	BG2_3812	13	GILBERTM	11/1/05	QPRTJOB	287159 [
Download	BG3_3812	14	GILBERTM	11/1/05	QPRTJOB	287159	
	BOX_3812	15	GILBERTM	11/1/05	QPRTJOB	287159	
Customize	MBX_3812	16	GILBERTM	11/1/05	QPRTJOB	287159	
Other	IMG_3812	17	GILBERTM	11/1/05	QPRTJOB	287159	
	HRZ 3812	19	GILBERTM	11/1/05	OPRTJOB	287159	and framed beneat based based

Note: IBM Infoprint Server (5722-IP1) needed to use "PDF Printer Output" and "PDF Printers"

-Mail

Actual host application could additionally send spooled file to another output queue (in SCS or AFP mode)



My Folder



IBM

My Folder

Folder resides in the IFS

- Folder does not show up in IFS directory listing
- Administrator can control size of Folders (new in V5R3)

Folder can only be accessed by owner

- Good for long-running requests (ie, actions performed asynchronously so the browser is not tied up)
- An easy way to avoid large attachments (ie, a large query result)

Can place information in other users' Folders

- -Performing requests for someone else
- -Mechanism for workflow.

Combine e-mail and My Folder functions to:

- Perform requests for someone else
- Distribute results to a group of users
- Send e-mail to others when you place information in their Folder
- Be notified when new items are placed in your Folder




Simply click on 'My Folder' to see items

- Can store items, email them, delete them, etc
- Do not need to understand any Directory structure to put information in My Folder or another's Folder

My Home Page	My Folder					
🗄 My Folder	ing i oldel					
Print	4≪ 4 [1] ▶ ≫ Q					
Messages	1005.8					
Jobs	Item	Status	From	Date/Time	Size	Action
5250	Status [SQL output in PDF]	Unopened	CMINER	12/12/05 6:08 PM	202	V 0 9 0 9 0 V
Database		Unonened	CMINER	12/12/05 6:08	2543	* * +
Files	SQL output in PDF	onopened	CHINER	PM	2545	
Command	Status [SQL output in PDF]	Unopened	CMINER	12/12/05 6:04	202	* * + +
Download	87			PM		
Customize	SQL output in PDF	Opened	CMINER	12/12/05 6:04 PM	2543	
Other	Status: SQL output to Integrated File System	Unopened	CMINER	12/12/05 5:39 PM	272	* 1 1 4 5
Related Links: • iSeries Access for	Status: SQL output to Integrated File System	Unopened	CMINER	12/12/05 5:35 PM	271	¥ 1 L L L %
Web • iSeries Access • iSeries Navigator	Status [SQL output in HTML]	Unopened	CMINER	12/9/05 4:52 PM	202	****
·iSeries Information Center ·iSeries Resource Library	SQL output in HTML	Opened	CMINER	12/9/05 4:52 PM		v i l l l l v
	Status [SQL output in XLS]	Unopened	CMINER	12/5/05 4:35 PM	297	V 🗊 💄 🖬 🕤 🖄
	SQL output in XLS	Opened		12/5/05 4:35 PM	3956	😵 🛍 😐 🗅 🔁 🖉



Downloads





Downloads – for file/program distribution

http://<myiseries>/webaccess/iWAPackages

- Mechanism to distribute files / programs to users
- Administrator can create downloads
- Management functions included for updating downloads and for controlling access to them

My Home Page	Down	loads			
🗈 My Folder					
Print	। ल ल ल [1] F N H O			
Messages					
Jobs	Name	Description	File	Size	Action
5250	Down1cg		file.txt		¥2
Database	iSeries	iSeries Access for Linux contains a full 5250 emulator and	iSeriesAccess-	4,291,646	in second se
Files	Access	an enhanced ODBC driver. For more information see:	5.2.0- 1.6.ppc.rpm		
Command	for Linux				
Download	(PPC)		22.1		
• Downloads	Windows	The AFP Viewer plug-in lets you view AFP documents from a Web browser.	gnsp32am.exe	9,997,972	3
· Create download	Viewer				
Customize	Plug-in				







New in V6R1!

Single sign-on via Windows domain login – V6R1

- WAS 6.1 provides a trust association interceptor (TAI) that uses the Simple and Protected GSS-API Negotiation Mechanism (SPNEGO) to securely negotiate and authenticate HTTP requires for secured resources in WAS.
 - This uses kerberbos authentication.
 - The SPNEGO TAI enables Windows domain login to be used when granting access to secure resources in WAS.
- When V6R1 System i Access for Web is configured in a SPNEGO TAI environment, the Windows workstation user can login to the Windows domain and have Access for Web use those credentials to authenticate to i5/OS

New in V6R1! Schedule tasks: Create automated task as a .jar file

System i Access	for Web	User: jcook	System: RCHAS61	dm. A
My Home Page	My Requests			1.
🗅 My Folder	my requebto			
Print	\diamond			
Messages				2.
Jobs	Page 1 of 1 🕨 🕅 Jump to page: 1	Total: 1		
	Request Description	Action 🙆	Shortcut 🗧 Owner 🗧 Acce	
5250	JCV61_SEL_CSTFIL Select 199 - 499 from	* 🗅 🏛 🚨 🚳 🗹	🖉 No jcook jcool	3.
Database	CSTFIL			
• Tables	📧 🗹 Page 1 of 1 📄 🖻 Jump to page: 1	Total: 1		
 My requests 			2	= 4.
• Run SQL				
• Copy data to table				
	Run SQL User: jcook System	n: RCHAS61		
. System i Access for	Veb	III. KCHA301		
. My Home Page	reate Automated Task			5.
Fi Drint	reate Automated Task 3			
Print Rec	uest: JCV61_SEL_CSTFIL			
	r profile: jcook		lated from this list	
5250	sword:		leted from this list.	
C Database	firm password: ••••••			
O Tables	put file: /JCSQLCST.ext			User: jcook System:
My requests Jav	a archive: iWATask.jar	System i Access f	or Web	over jeven bystem.
Run SQL Copy data to table	Create Automated Task	My Home Page	Create Automated Tas	k
· Import request		🗅 My Folder	orcate Automated 145	4
Import query		Print	Automated task created successfully.	-
• Extract i5/OS data		Messages Jobs		
lion	abase help v help for creating an automated task. 5	5250	Request: JCV61_SEL_CSTFIL	
Command Download		Database	User profile: jcook	
Customize		• Tables	Output file: /JCSQLCST.ext	
Other		My requests	Java archive: iWATask.jar	
		• Run SQL • Copy data to table		
		Import request		
		Import query	iWATask.jar Download automated task Java	archive
		• Extract i5/OS data	My requests Display the list of your requests	
		Files		
		Command		

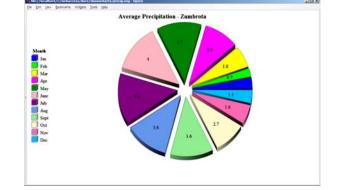


Summary



System i Access for Web V6R1 Enhancements

- Single sign-on: support authentication using Windows domain login
- Chart SQL results in bar, area, line, or pie chart
- SQL wizard supports joins of multiple tables
- Automation and scheduling of tasks
- JSR 168 Portlets





92



Why use System i Access for Web? Start simple, grow fast...

- Any System i customer -- with any hardware model can quickly get started working in a Web environment
 - If their system is not capable to running WAS, they can easily install the ASF Tomcat web application server. ASF Tomcat runs on hardware with 70 CPW and 256 MB memory
- Any System i customer -- with little Web experience can easily get started working with e-business
 - System i Access for Web is simple to install and configure
 - No programming skills required to set it up
- Any System i customer -- without training or setup on users' desktops can extend the reach of their resources to end users
 - Use customize facility to set up view ('window') to System i and to control access to various i5/OS resources
 - all built around i5/OS user profiles

A great first step to get System i into ebusiness





Additional Information

- System i Access Home page:
 - <u>http://www.ibm.com/systems/i/software/access</u>
- System i Access for Web Home page:
 - <u>http://www.ibm.com/systems/i/software/access/web/</u>
- Demo of System i Access for Web:
 - <u>http://iseriesd.dfw.ibm.com/webaccess/iWHome</u>



Trademarks and Disclaimers

© IBM Corporation 1994-2006. All rights reserved.

References in this document to IBM products or services do not imply that IBM intends to make them available in every country.

The following terms are trademarks of International Business Machines Corporation in the United States, other countries, or both:

AS/400	e-business on demand	i5/OS
AS/400e	IBM	OS/400
eServer	IBM (logo)	System i5
		System i

iSeries

Rational is represented by the second second

Intel, Intel Logo, Intel Inside, Intel Inside logo, Intel Centrino, Intel Centrino logo, Celeron, Intel Xeon, Intel SpeedStep, Itanium, and Pentium are trademarks or registered trademarks of Intel Corporation or its subsidiaries in the United States and other countries.

Linux is a trademark of Linus Torvalds in the United States, other countries, or both.

Microsoft, Windows, Windows NT, and the Windows logo are trademarks of Microsoft Corporation in the United States, other countries, or both.

UNIX is a registered trademark of The Open Group in the United States and other countries.

Java and all Java-based trademarks are trademarks of Sun Microsystems, Inc. in the United States, other countries, or both.

Other company, product or service names may be trademarks or service marks of others.

Information is provided "AS IS" without warranty of any kind.

All customer examples described are presented as illustrations of how those customers have used IBM products and the results they may have achieved. Actual environmental costs and performance characteristics may vary by customer.

Information concerning non-IBM products was obtained from a supplier of these products, published announcement material, or other publicly available sources and does not constitute an endorsement of such products by IBM. Sources for non-IBM list prices and performance numbers are taken from publicly available information, including vendor announcements and vendor worldwide homepages. IBM has not tested these products and cannot confirm the accuracy of performance, capability, or any other claims related to non-IBM products. Questions on the capability of non-IBM products should be addressed to the supplier of those products.

All statements regarding IBM future direction and intent are subject to change or withdrawal without notice, and represent goals and objectives only. Contact your local IBM office or IBM authorized reseller for the full text of the specific Statement of Direction.

Some information addresses anticipated future capabilities. Such information is not intended as a definitive statement of a commitment to specific levels of performance, function or delivery schedules with respect to any future products. Such commitments are only made in IBM product announcements. The information is presented here to communicate IBM's current investment and development activities as a good faith effort to help with our customers' future planning.

Performance is based on measurements and projections using standard IBM benchmarks in a controlled environment. The actual throughput or performance that any user will experience will vary depending upon considerations such as the amount of multiprogramming in the user's job stream, the I/O configuration, the storage configuration, and the workload processed. Therefore, no assurance can be given that an individual user will achieve throughput or performance improvements equivalent to the ratios stated here.

Photographs shown are of engineering prototypes. Changes may be incorporated in production models.