

System i Access for Web: Run 5250 in a Browser

Linda Hirsch <u>LLHIRSCH@us.ibm.com</u>

http://www.ibm.com/systems/i/software/access

© Copyright IBM Corporation, 2008. All Rights Reserved. This publication may refer to products that are not currently available in your country. IBM makes no commitment to make available any products referred to herein.



System i Access Sessions/Labs

Presentations:

- J11 System i Access: ; What's New in Windows and Web?
- F15 System i Access for Web: Run 5250 in a Browser
- J23 Get to Your i5/OS with a Browser: System i Access for Web V6R1 (Overview)

Labs

- H12 System i Access for Web Using the Functions
- H13 System i Access for Web Configuration
- H22 Administrator's First Steps to Customize System i Access for Web
- H24 System i Access for Windows: Basic or Advanced

Functional enhancements can be submitted via the FITS system. The url is: http://www.ibm.com/systems/i/software/access/

And click on link "Request for Design Change"



Try out System i Access for Web for yourself!

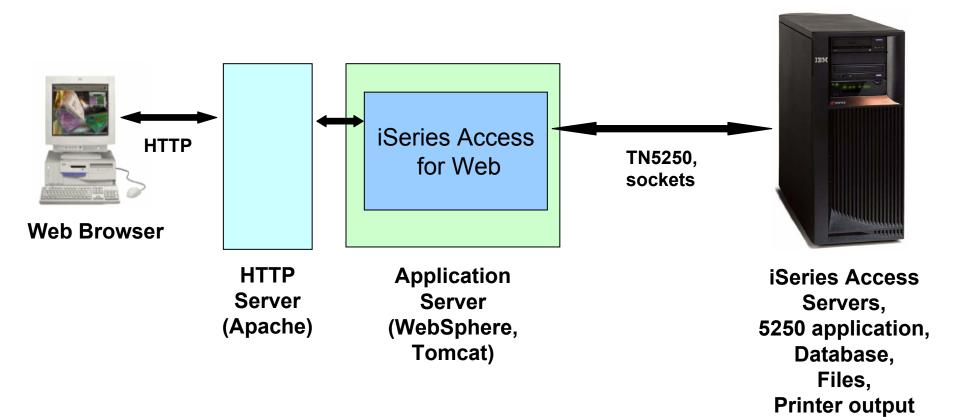
Start your browser and connect to the following web site: http://iseriesd.dfw.ibm.com/webaccess/iWAHome (case sensitive)

User ID = WACUST Password = demo2pwd	This shows the basic look of System i Access for Web as we ship it. You can try various functions including working with printer output, creating database requests, etc. Click on the 5250 tab, sign onto the iSeries, then start an RPG application called BOATS and run it.
User ID = BOATADMIN Password = demo2pwd	This is an example of how a customer might design a web page for their use. You will see that an end user could start the same BOATS application by clicking on the 5250 session, or they could have used HATS to run the application. You will also see other links that would let a user work with spoolfile information, work with IFS, run database requests, etc

Send email to: LLHIRSCH@us.ibm.com to reset the user profiles on iseriesd.dfw.ibm.com if either one gets disabled.



System i Access for Web Overview



System i Access for Web 5250 Interface

Runs as an interactive job

 Only function in System i Access for Web that is interactive

TN5250 port

 Only function in System i Access for Web that uses TN5250 port

My Home Page	MAIN	i5/0S Main Men	u		
🛄 My Folder			System	: LP016AB	
Print	Select one of the followi	ing:			
Messages	1. User tasks				
Jobs	<u>2</u> . Office tasks <u>3</u> . General system ta	asks			
5250	4. Files, libraries, an				
Active sessions	 Programming Communications 				
Configured sessions	7. Define or change				
Start session	 8. Problem handling 9. Display a menu 				
Database	10. Information Assis				
Files	<u>11</u> . iSeries Access ta:	sks			
Command	<u>90</u> . Sign off				
Download	Selection or command				
Customize	===>				
Other	Exit Prompt	Retrieve Cancel	Information A	Assistant	
Related Links: • iSeries Access for Web	(C) COPYRIGHT IBM CORI	P. 1980, 2005.		20,7	
iSeries Access for Web iSeries Access	Attention	Refresh Screen	Field Exit	Page Up	Enter
iSeries Navigator	System Request	Stop Session	Reset	Page Down	
 iSeries Information Center 					
iSeries Resource	Macros				
Library	Macro: Shortcut to My mac	cro for *PUBLIC 💌 Play	Macro		

Start Recording



Things to know

Because 5250 session is implemented using HTML, considerations to be aware of:

- Not intended to replace full function emulators like PC5250, Host On Demand, etc. for purposes of "heads-down" data entry type of operations
 - Does not include graphics, EHLAPPI, DDE functionality
 - Does not provide keyboard mapping
 - Does not support certain keys the way PC5250 does (ie, Field Exit)
- Does not include Printer Emulation (push to printer)
 - i5/OS strategy is Internet Printing Protocol (IPP) printing
 - System i Access for Web provides capability to convert spooled files to PDF
- No direct interaction with server, so unsolicited server messages can't be received.
 - Need to request refresh to see break messages
- Does not include file transfer from session





This is the only 5250 function you will likely extend to your users

Preconfigured Sessions



Run Pre-Configured 5250 Sessions

You can limit users to connecting to only specific systems or running only specific applications.

- Create preconfigured 5250
 sessions
- Then set policies to restrict users to only preconfigured sessions
- User selects 'Configured Sessions'
 - Only link provided
 - User has only one action
 → to start a session

http://<systemi>:<port>/webaccess/iWAMain

My Home Page								11 .
Print	Configure	d Sess	ions					
5250 • Active sessions • Configured sessions Files	Session Shortcut to demo Shortcut to Payroll	Action 7	Shortcut Yes Yes	Created By smshao cminer	Access *PUBLIC *PUBLIC			
Related Links: • ISeries Access for Web • ISeries Access • ISeries Information Center • ISeries Resource Library	Shortcuts to session Display a list of shor Active sessions Work with your activ My macros Work with your mac My keypads Work with your keyp 5250 user interface View help for workin	touts to sess re sessions. ros, nads.	ions you con		uts can be o	deleted from th	is list.	

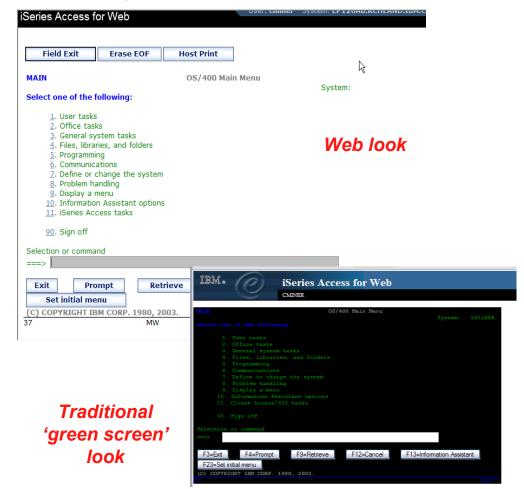


Run Pre-Configured 5250 Sessions

If you do not want users using anything in System i Access for Web except 5250, you could:

- Simply give them the 5250 url address (ie, http://systemi/webaccess/iWA52 50)
- Set policies so users end up where you want them to be
 - Could include a macro so user bypasses i5/OS sign-on screen
- Predefine what screens will look like:
 - Colors
 - No Navigation pane

http://<systemi>:<port>/webaccess/iWA5250







Policies

Policies are used by administrators to control the System i Access for Web functions and behavior

Policies

Only i5/OS user profiles with *SECADM authority can access "Customize → Policies"

Series Access fo	r Web		USCH, CHINER - System, EL IZONDARCHEMIDIIDHICOM	
ly Home Page	Poli	cies	R	
🖞 My Folder				
rint	Profile:	CMINER		
lessages				
obs	Action	Category	Description	Access
250	1	5250	5250 user interface custom settings.	Allowed
atabase	1	Command	Run batch command custom settings.	Allowed
iles	1	Customize	Preferences and policy administration custom settings.	Allowed
command	1	Database	Database tables, requests, and run SQL custom settings.	Allowed
ownload	/	Database	Create and edit database connection definitions.	Allowed
ustomize		connections		
Preferences	I	Download	Download packages custom settings.	Allowed
Policies	I	Files	Integrated file system and file share custom settings.	Allowed
Settings	I	General	Page layout, language and character set custom settings.	Allowed
Transfer configuration	I	Jobs	Work with jobs custom settings.	Allowed
-	1	Mail	Send mail custom settings.	Allowed
)ther	I	Messages	Display messages, send messages, and message queue custom settings.	Allowed
	1	My Folder	My Folder custom settings.	Allowed
elated Links: iSeries Access for Web	P	Print	Printer output, printers, printer shares and output queue custom settings.	Allowed
iSeries Access	1	Sametime	Lotus Sametime custom settings.	Allowed
iSeries Navigator iSeries Information	I	Other	Change password and other miscellaneous custom settings.	Allowed

View group membership

View current group membership for this user profile.



~



Setting Policies for 5250

When any user attempts to start a 5250 session to i5/OS using System i Access for Web, a check is made to see what policies have been set for this i5/OS user profile prior to displaying any information.

The following sequence of checks are made to authenticate user access:

- User profile
- Group profile
- *PUBLIC profile

 (*every System i Access for Web user is a member of *PUBLIC user group)

iSeries Access for W	eb	User: CM	IINER System: X1	RC	HLAND.IBM.COM		
My Home Page	Edit Policies - 5250						
🗋 My Folder							
Print	Profile: SALES						
Messages							
Jobs	Policy	Derived From 😧	Action 😧		Setting		
5250	5250 access	Shipped default	Use current setting	~	Allow 💌	0	
Database	5250 tab	Shipped default	Use current setting	V	Show ¥	0	
Files	Start non-configured sessions	Shipped default	Use current setting	V	Allow 💌	0	
Command	Prompt when starting non-configured sessions	Shipped default	Use current setting	v	Yes	0	
Download	Show server name in title	Shipped default	-	-		0	
• Preferences			Use current setting	Y	Yes 🗸		
Preterences Policies	Show configured session name in title	Shipped default	Use current setting	¥	No	0	
Settings	Maximum active sessions	Shipped default	Use current setting	×	No maximum 🔽	0	
Transfer configuration	Inactive session timeout	Shipped default	Use current setting	~	24 hours 🖌	0	
Other	Active sessions list columns	Shipped default	Use current setting	¥	Columns	0	
	Configured session to use for defaults	Shipped default	Use current setting	V	User defaults 💌	0	
Related Links:	Save settings as user defaults	Shipped default	Use current setting	V	Allow 💙	0	
• iSeries Access for Web	Load settings from user defaults	Shipped default	Use current setting	~	Allow 💌	0	
 iSeries Access iSeries Navigator 	Load settings from shipped defaults	Shipped default	Use current setting	V	Allow 🗸	0	
iSeries Information Center	Switch between Web/Traditional views	Shipped default	Use current setting	~	Allow 💌	0	
iSeries Resource Library	Edit active session settings	Shipped default	Use current setting	V	Allow 🗸	0	
unor set y	Bypass signon	Shipped default	Use current setting	V	Allow 💙	0	
	Display HTML data in fields	Shipped default	Use current setting	v	Allow 💌	0	

Policy settings to use only Preconfigured sessions

Set all the policies listed below to "deny" in order to limit users to using only preconfigured 5250 sessions.

- Start non-configured sessions
- Create configured session
- Copy configured session
- Delete configured session
- Rename configured session
- Edit configured session
- Create configured session shortcut
- Copy configured session shortcut
- Delete configured session shortcut
- Rename configured session shortcut

http://<systemi>:<port>/webaccess/iWAMain

My Home Page	Configured Session	ons			
Print					
5250	Session Action 0	Shortcut Created By	Access		
Active sessions Configured sessions		'es smshao	*PUBLIC		
Files	Shortcut to Payroll 🙍 Y	es cminer	*PUBLIC		
Related Links: • iSeries Access for Web • iSeries Access • iSeries Navigator • iSeries Information Center • iSeries Resource Library	Shortcuts to sessions you configure Display a list of shortcuts to session Active sessions Work with your active sessions. My macros		cuts can be o	deleted from this	s list.
Series Access for Web Series Access Series Navigator Series Information Center Series Resource	Display a list of shortcuts to session Active sessions Work with your active sessions.		cuts can be o	deleted from this	s list.

In this example, other policies were also set to remove other functions from the Navigation pane

Policy settings to use only 5250 (no navigation pane)

Here are some policies you could set to enable a user to go directly to a 5250 session and not see anything else in System i Access for Web

- Leave "Start non-configured sessions" on Allow
- Set "Prompt when starting nonconfigured sessions" to No
- In "Configured session to use for defaults", add a previously created Configured session that you have given this user/group profile a shortcut to

To entirely remove the Navigation pane, go to category "General"

– Navigation = Deny

iSeries Access for Web	USCI, CHINICI SYSTEM, EF IZUAD. KCHLAND. IDM.C
Field Exit Erase EOF Host Print]
MAIN OS/400 Main	
Select one of the following:	System:
 User tasks Office tasks General system tasks Files, libraries, and folders Programming Communications Define or change the system Problem handling Display a menu Information Assistant options iSeries Access tasks Sign off Selection or command 	
===>	
Exit Prompt Retrieve Ca Set initial menu	ancel Information Assistant
37 MW	20,7

http://<systemi>:<port>/webaccess/iWA5250



Setting Default Session

Select the shortcut to the session to use as the default and apply the policy

My Home Page	Edit Policies - 5250			
🗋 My Folder	Profile: SMSHAO			
Print	Frome. SHSHAO			
Messages	Policy	Derived From 😯	Action 😧	Setting
Jobs	5250 access	Shipped default	Use current setting	Allow 💌
5250	5250 tab	Shipped default	Use current setting	Show 💌
Database	Start non-configured sessions	Shipped default	Use current setting	Allow 💌
Files	Prompt when starting	Shipped default	Use current setting	Yes 💌
Command	non-configured sessions			
Download	Show server name in title	Shipped default	Use current setting	Yes 💌
Customize	Show configured session name in title	Shipped default	Use current setting	No
Preferences	Maximum active sessions	Shipped default	Use current setting	No maximum 💌
Policies				
Settings	Inactive session timeout	Shipped default	Use current setting	24 hours 💌
Transfer configuration	Active sessions list columns	Shipped default	Use current setting 🛛 💌	Columns
Other	Configured session to use for defaults	Shipped default	Use current setting	User defaults
	Save settings as user defaults	Shipped default	Use current setting	Shortcut to single signon example for SMSHAO
Related Links:	Load settings from user defaults	Shipped default	Use current setting	Shortcut to system A for SMSHAO Shortcut to system B for *PUBLIC
 iSeries Access for Web iSeries Access 	Load settings from shipped defaults	Shipped default	Use current setting	single signon example system A
 iSeries Navigator iSeries Information Center 	Switch between Web/Traditional views	Shipped default	Use current setting	system B Allow 💌
iSeries Resource	Edit active session settings	Shipped default	Use current setting	Allow 💌
Library	Bypass signon	Shipped default	Use current setting	Allow 💌



5250 Preferences

My Home Page

Preferences are settings that the user can modify

Edit Preferences - 5250

D My Folder				
Print	Preference	Derived From 😧	Action 😧	Setting
Messages	5250 tab	Shipped default	Use current setting	Show 💌 😯
Jobs	Prompt when starting non-configured sessions	Shipped default	Use current setting	💌 Yes 💌 😯
5250	Show server name in title	Shipped default	Use current setting	Yes Y
Database	Show configured session name in title	Shipped default	Use current setting	💌 No 💌 😯
Files	Active sessions list columns	Shipped default	Use current setting	Columns 0
Command	Configured sessions			
Download	Configured sessions list columns	Shipped default	Use current setting	Columns 0
Customize	My macros			
 Preferences 	My macros list columns	Shipped default	Use current setting	Columns
Policies			obe carrent betting	Columns
Settings	Save Cancel Apply			
Transfer configuration	oure currer Apply			
Other	Preferences help			

Preferences help View help for editing preferences.





Starting a 5250 session

How to Start a 5250 Session

Two options:

1. Select 'Start Session'

- Fill in information on Start Session and connect
- To save the session, select
 'Active Session Settings' link at
 bottom of screen, modify any
 information you wish, then click
 on 'Save'

2

2. Select 'Configured Sessions'

- Select 'Configure New Session' link on lower screen
- Set up as you wish, then click on 'Save'

Series Access for Web Start Session My Folder Print Server 0 Messages MYISERIES.RCHLAND.IBM.COM Server Jobs Port: 23 5250 Code page: 37 🗸 Active sessions Configured sessions 1 0 Start session Workstation ID Database Use user ID O Specify workstation ID Files Command Avoid duplicates for this user Avoid duplicates with other users Download Customize 0 Other General Initial macro: ~ Bypass signon Related Links: Display HTML data in fields iSeries Access for Web iSeries Access Start Session iSeries Navigator iSeries Information iSeries Resource Library Active sessions Work with your active sessions.

EX. C	iSeries Access	lor web			F	CHLANDI
My Home Page	Configured S	Sessions				
Print	Session	Server	Action 0	Shortcut	Created By	Access
Messages	Inventory	.RCHLAND.IBM.COM	en anna an an 1973 a bhaile an tha an an an tarair	No	cminer	cminer
Jobs	Payroll	.RCHLAND.IBM.COM		No	cminer	cminer
5250 • Active sessions	Shortcut to demo	.RCHLAND.IBM.COM		Yes	smshao	*PUBLIC
· Configured sessions	-					
• Start session						
Database	Configure new session					
Files	Configure a new session.					

Work with your configured sessions.



Use "Start Session" Dynamically

- Specify the system to connect
- Select the session attributes
 - Port, code page, workstation ID, etc.
- Start session

My Home Page	Start Session	
🗀 My Folder	_	-
Print	Server	0
Messages	Server: mysystem	
Jobs	Port: 23	
5250	Code page: 37	
Active sessions		~
 Configured sessions 	Workstation ID	?
Start session		
Database	Specify workstation ID	
Files	Avoid duplicates for this user	
Command	Avoid duplicates with other users	
Download		_
Customize	General	?
Other	Initial macro:	
	Bypass signon	
	Display HTML data in fields	
Related Links:		
 iSeries Access for Web 	Start Session	

- iSeries Access for Web
- iSeries Access




Start a Configured Session

- Configured sessions list shows the list of sessions for the logged in user
- Select the "Start" icon for the session to start

My Home Page	Configur	red Sessions					
🛄 My Folder			\cap	-			
Print	Session	Server		Action 😧	Shortcut	Created By	Access
Messages	system A	LP016AB.RCHLAND.IBM.COM	ø	D 🛍 🖳 🖉 🖊	No	smshao	smshao
Jobs	system B	LP016AB.RCHLAND.IBM.COM	ø	D 🛈 🖵 🖉 🖉	No	smshao	smshao
5250							
Active sessions	Configure n			/			
 Configured sessions 	Configure a	new session.	Ŭ				
Start session		sessions you configured				al former shine line	
Database	Display a lis	st of shortcuts to sessions you	confi	gurea. Snortcuts a	an be delete	ed from this list.	
Files	Active sessi Work with y	ions vour active sessions.					
Command							
Download	Start session Start a new						
Customize							
Other	My macros Work with y	our macros.					
	My keypads						
		our kevpads.					





Configuration options for 5250 sessions

Configure a New Session

Select the "Configure new session" link

My Home Page	Configur	red Sessions						
🗀 My Folder			0					
Print	Session	Server	Action 🕜	Shortcut	Created By	Access		
Messages	system A	LP016AB.RCHLAND.IBM.COM	P L Ô L Z 🖊	No	smshao	smshao		
Jobs	system B	LP016AB.RCHLAND.IBM.COM	, L Î L Z 🖊	No	smshao	smshao		
5250								
Active sessions	Configure n							
 Configured sessions 	Configure a	new session.						
Start session		Shortcuts to sessions you configured Display a list of shortcuts to sessions you configured. Shortcuts can be deleted from this list.						
Database	Display a lis	st of shortcuts to sessions you (configurea. Shortcuts o	an be delete	ed from this list.			
Files	Active sessi Work with y	ions vour active sessions.						
Command								
Download	Start session Start a new							
Customize	Muraneros							
Other	My macros Work with y	our macros.						
	My keypads Work with y	our keypads.						



Setting up a 5250 Session

Select Session Name

 Name of this 'Configured' session

Determine screen look

- Web View is default
- Traditional View can be selected

Select System i to connect to

- Enter System Name or TCP/IP address
- Port Address

Configure New Sessio	n [X1519P4.RCHLAND.IBM.COM] - Microsoft Internet Explorer	_ 🗆 🔀
<u>File E</u> dit <u>V</u> iew F <u>a</u> vori	ites Tools Help	A 1997
🚱 Back 🔹 🕑 🐇	🖹 🗟 🏠 🔎 Search 🤺 Favorites 🤣 🔗 - 🍑 🖾 🔹 🛄 🎉 🕙 💻 🖡 🗐 🗐	8
My Web Search	🔎 Search 🔹 Address 🕘 http://x1519p4.rchland.ibm.com/webaccess/iWAConfigSession 💌 🄁 Go	Links » 👰 🔹
Google G-	🝸 Go 🗛 💋 🌮 🚽 🏠 Bookmarks 🗕 🧕 42 blocked 🛛 👫 Check 👻 🔨 AutoLink 👻 🔚 AutoFill 🍙 Send to 🗸 🖉	🔘 Settings v
My Home Page	Configure New Session	<u>^</u>
Print	General	
Messages	Session: * required	≡
lobs	Default view: Web	
5250	Initial macro: Traditional	
Active sessions	Bypass signon	
Configured sessions	Display HTML data in fields	
Start session	☑ Enable advanced JavaScript functions	
Database		
iles	Server	
Command	Server: X1519P4.RCHLAND.IBM.COM	
Download	Port: 23	
Customize	Code page: 37 💌	
Other		
	Workstation ID 🛛 😯	
Related Links: iSeries Access for Web	 ○ Use user ID ● Specify workstation ID □ Avoid duplicates for this user 	
iSeries Access	Avoid duplicates with other users	× >
Done		nternet .;
	· · · · · · · · · · · · · · · · · · ·	111

-	-		_	-	
					-
		_		_	
		_		_	
				7 =	

Web View Vs Traditional View

Session D - Accounting - iSeriesD.DFW.IBM.CO	M [iSeriesD.DFW.IBM.COM]	- Microsoft Internet Explor	er	_ 🗆 🔀			
Eile Edit View Favorites Tools Help				2			
🌀 Back 🔹 🛞 🖌 😰 🐔 🔎 Search	📩 Favorites Ø	· 🕹 🔳 - 📃 👌	9 🗐 4 🗐 3	8			
My Web Search	iearch 🔹 Address 🗃 http://i	iseriesd.dfw.ibm.com/webaccess/iV	NA5250 🔽 🄁 Go	Links » 🚯 🔹			
Google C-	👷 Bookmarks 🗸 👰 42 bloc	ked 😽 Check 👻 🔨 AutoLink	t 🔻 🎦 AutoFil 🔒 Send to 🗸 🖉				
			1 1 1				
MAIN	i5/0S	Main Menu					
			System:	Section D. Accounti	ing - iSeriesD.DFW.IBM.COM [iSeriesD.DFW.IBM	COWI - Wierssoft Internet Evolution	
Select one of the following:					ning - Tseriesu. Dr w. Ibm. COM [Tseriesu. Dr w. Ibm prites Tools Help	.comj - microsoft internet Explorer	
1. User tasks							
2. Office tasks				🚱 Back 🔹 🐑 🕤	🖹 🛃 🏠 🔎 Search 👷 Favorites 🤣	🔀 - 🌺 🛛 - 📙 🎘 🗢 💻	ا 🗐 🖣
4. Files, libraries, and folders				My Web Search	🔎 Search 🔹 Address 🧧	http://iseriesd.dfw.ibm.com/webaccess/iWA5250	?view=0&syncid=1182093272 💌 📑
				Google G-	🕶 Go 🚸 🍻 🚰 👻 🏠 Bookmarks 🕶 🧕	9 42 blocked 🛛 🦃 Check 👻 🐴 AutoLink 👻 📔	AutoFill 🔒 Send to 🗸 🥖
6. Communications						User: wuser S	ystem: iSeriesD.DFW.IBM.C
8. Problem handling				iSeries Access f	or web		
9. Display a menu				My Home Page			
10. Information Assistant options 11. iSeries Access tasks				🗈 My Folder	MAIN	i5/OS Main Menu	stem: ISERIESD
11. ISENES ACCESS LASKS				Print	Select one of the following:	Sy	stem: ISERIESD
90. Sign off				Messages	1. User tasks		
Selection or command				Jobs	2. Office tasks		
				• Active sessions	4. Files, libraries, and folders		
				Configured sessions			
F3=Exit F4=Prompt	F9=Retrieve	F12=Cancel	F13=Information Assistant	-	6. Communications		
F23=Set initial menu				Database	8. Problem handling 9. Display a menu 10. Information Assistant options 11. iSeries Access tasks		
(C) COPYRIGHT IBM CORP. 1980, 2005.				Files	10. Information Assistant options		
1123	MW			Command	11. iSeries Access tasks		
•				Download	90. Sign off		
				Customize Other	Selection or command		
				Guier	===>		
				Related Links:	F3=Exit F4=Prompt F9=Retrie F23=Set initial menu		lation Assistant
				• iSeries Access for Web	(C) COPYRIGHT IBM CORP. 1980, 20	05.	
				 iSeries Access 	1123 MW		20,7

_	_	_	_	_
		-		
	_	<u> </u>		
	_	_	_	1-

Bypass Signon – V5R4 and later

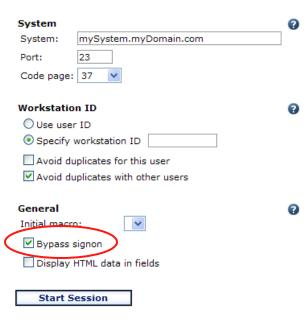
- Uses the credential the user used to login to System i Access for Web
- Option available for configured and dynamically started session

4y Home Page	Configure New Session	
My Folder Print Messages Jobs 5250 • Active sessions • Configured sessions	General Session: * required Default view: Web Initial macro: Bypass signon Display HTML data in fields	
• Start session Database	Enable advanced JavaScript functions	
Files Command Download Customize Othe r	Server ? Server: mysystem Port: 23 Code page: 37 V	
Related Links: • iSeries Access for Web • iSeries Access • iSeries Navigator • iSeries Information	Workstation ID ? O Use user ID ? Specify workstation ID . Avoid duplicates for this user . Avoid duplicates with other users .	

Bypass Signon – V5R4 and later

- QRMTSIGN system value must be *VERIFY
- Select bypass signon when starting or configuring a session

Start Session



Configure New Session

General		?
Session:	mySession * required	
Default view:	Web 🗸	
Initial macro:	×	
Bypass sig	gnon	
Display H	TML data in fields	
🗹 Enable ad	vanced JavaScript functions	
System		•
System: r	mySystem.myDomain.com]
Port:	23	

- System i Access for Web must be configured for application authentication or application server authentication with Kerberos for bypass signon to be available
 - CFGACCWEB2 AUTHTYPE(*APP) ...
 - Uses the credential the user used to log in to System i Access for Web
 - CFGACCWEB2 AUTHTYPE(*APPSVR) AUTHMETHOD(*KERBEROS) ... - new in V6R1!



Configuring a New Session – Workstation ID

Workstation ID

OUse user ID

Specify workstation ID

Avoid duplicates for this user

Avoid duplicates with other users

Use user ID	System i Access for Web authenticated user ID is used for the workstation ID, up to ten characters.
Specify workstation ID	Enter a workstation ID of your choice, up to ten characters. If you select the radio button and leave the text field blank, a value is generated by i5/OS. The default device name starts with <i>QPADEV</i> .
Avoid duplicates for this user:	When this option is enabled, a wild card character is added to the device name to make it unique for the current user.
Avoid duplicates with other users:	When this option is enabled, the server adds a wild card character to the device name to make it unique for all users on the server.



Workstation ID

You can enter keyword and special characters, like you do for PC5250. Here is how they are handled.

Computer name or User name (&COMPN, &USERN): These keywords are accepted.

- However, they will not resolve to the PC name and the Windows login user ID like they do in PC5250
- Computer name: resolved to the System i name
- User name: resolved to the user profile name of the web application server job.
- Also note that using the &COMPN and &USERN keywords could result in workstation IDs that are longer than ten characters which would then be truncated.

Session Type ID (%):

- This will add an "S" to workstation ID, indicating that this is a display session.
- With PC5250, a "P" would replace the "%" if a printer session was started. However, System i Access for Web only has display sessions.



Workstation ID (continued)

Keyword and special characters, continued...

Short session ID (*): Adding this character will make the ID unique for this user.

- The System i Access for Web option **Avoid duplicates for this user** causes the "*" character to be added at the end of the ID.
- Therefore, if you use both the "*" and Avoid duplicates for this user, then two special characters will be added to the workstation ID.

Collision Avoidance ID (=): Adding this character will make the session ID unique.

- The System i Access for Web option Avoid duplicates with other users causes the "=" character to be added at the end of the string.
- Therefore, if you use both the "=" and Avoid duplicates with other users, then two "=" will be added to the string..

Configuring a New Session (continued)

Web View and Traditional View settings

- Many keyboard and screen settings can be set to improve end user productivity and satisfaction
- Can also set up different text colors

Create a consistent 'look' for all your users...

|--|

Show navigation bar
Show action links
Show hotspot links
Show JavaScript indicator
Display text using fixed width font
Enable "More..." as button
Enable menu items as links
Show function key bar
Show macros section
Show operator information area (OIA)
Show active sessions
Enable cursor positioning
Position cursor at exact location
Enable message text line as help link
Enable active function keys as buttons

Web

Show function key text (Fxx=) on button

	0
	Traditional
	Show navigation bar
	Show action links
	Show hotspot links
	Show JavaScript indicator
font	Display text using fixed width font
	Enable "More" as button
	Enable menu items as links
	Show function key bar
	Show macros section
ea (OIA)	Show operator information area (OIA)
	Show active sessions
	Enable cursor positioning
on	Position cursor at exact location
elp link	Enable message text line as help link

Enable active function keys as buttons

Foregrou	nd colors Browse		Foregrou	nd colors Browse	
Black:	Black	~	Black:	Black	~
Blue:	Blue	~	Blue:	Blue	~
Green:	Green	~	Green:	Green	~
Cyan:	Teal	~	Cyan:	Teal	~
Red:	Red	~	Red:	Red	~
Magenta:	Fuchsia	~	Magenta:	Fuchsia	~
Brown:	Yellow	~	Brown:	Yellow	~
White:	Gray	~	White:	White	~
Operator Color: Bla		tion area (OIA)	Operator Color: Blu		tion area (OIA)
Backgrou The brows		s round color <mark>i</mark> s used.	Backgrou Color: Bla		s
Save	Can	cel Save As	Defaults	Loa	nd Defaults

Example: 5250 - Proportional Width vs. Fixed Width

Default for 'Web View' is to display output using Proportional width fonts

To change to Fixed width fonts, check the box that says:

 Display text using fixed width fonts

Users can also do this on-the-fly by clicking on the "Active session settings" link and change the setting for this connection, or by switching to Traditional view.



My Home Page		
Print	MAJOR Major Command Groups	
5250	Select one of the following:	System:
• Active sessions		
Configured sessions	1. Select Command by Name	SLTCMD
	2. Verb Commands	VERB
 Start session 	 Subject Commands 	SUBJECT
Database	4. Object Management Commands	CMDOBJMGT
Files	5. File Commands	CMDFILE
	6. Save and Restore Commands	CMDSAVRST
	 Work Management Commands Data Management Commands 	CMDDTAMGT
	9. Security Commands	CMDSEC
Related Links:	10. Print Commands	CMDPRT
 iSeries Access for Web 	11. Spooling Commands	CMDSPL
· iSeries Access	12. System Control Commands	CMDSYSCTL
· iSeries Navigator	13. Program Commands	CMDPGM
· iSeries Information	 Comparison of the second se second second se	More
Center	Selection or command	
· iSeries Resource Library	>	



Fonts

System i Access for Web 5250 is rendered with HTML

- Fonts are controlled by the browser
- Use browser options to change the font style and font size

Enable Active Function Keys As Buttons

Defaults:

- Display Active **Function Keys as Buttons**
- Show More... as a button

Can uncheck these boxes to deliver a more traditional view

	or Web	User: cminer1	System:	RCHLAI	ND.IBM.COM	_/	IBM.	^		
My Home Page	MAIN			i5/OS Main Me	nu					
rint 250		Ale Collection				S	ystem:			
ZOU Active sessions	Select one of	the following:								
Configured sessions	1. User									
Start session	2. Office	8 LASKS								
atabase	4. Files,	libraries, and folders	S							
les	<u>6</u> . Com	munications								
alated Links: Series Access for Web Series Access Series Navigator Series Information Center Series Resource Jarry	9. Displa 10. Infor	ommand Prompt	tions Retriev	7e Canc	el	Inform	ation As	11 61 0 2 91 1011 101	1.5111.574.51 (1	
	Command M/	AJOR in library *LIB	BL not fo	ound.						
	37									
	Atten	tion R	tefresh	Screen	Field Exit	Pa	nge Up		01/18/06	11:54:32
		Active sessions Configured sessions Start session Database Files	2	options, press Ente =Change 3=Hold =Work with spooler Subsystem/Job QBATCH QCMN	d <mark>4=End</mark> d files Current	5=Work 13=Disco Type SBS SBS	with onnect CPU % .0 .0		Display me Status DEQW DEQW	ssage
		Related Links:		QCTL	QSYS	SBS	.0		DEQW	
		· iSeries Access for		QSYSSCD	QPGMR	BCH	.0	PGM-QEZSCNEP	EVTW	
				Contraction of the	100.00			PGM-QEZSCNEP		
		 iSeries Access for Web iSeries Access iSeries Navigator 		QSYSSCD	QPGMR	BCH	.0	PGM-QEZSCNEP PGM-QZHBMAIN	EVTW	
		· iSeries Access for Web · iSeries Access · iSeries Navigator · iSeries Information		QSYSSCD QHTTPSVR	QPGMR QSYS	BCH SBS	.0 .0		EVTW DEQW	
		· iSeries Access for Web · iSeries Access · iSeries Navigator · iSeries Information Center		QSYSSCD QHTTPSVR ADMIN	QPGMR QSYS QTMHHTTP	BCH SBS BCH	.0 .0 .0	PGM-QZHBMAIN	EVTW DEQW SIGW	
		· iSeries Access for Web · iSeries Access · iSeries Navigator · iSeries Information		QSYSSCD QHTTPSVR ADMIN ADMIN ADMIN	QPGMR QSYS QTMHHTTP QTMHHTTP QTMHHTTP	BCH SBS BCH BCI BCI	0. 0. 0. 0.	PGM-QZHBMAIN PGM-QZSRLOG PGM-QZSRHTTP	EVTW DEQW SIGW SIGW SIGW	
		Series Access for Web Series Access Series Navigator Series Information Center Series Resource	Param	QSYSSCD QHTTPSVR ADMIN ADMIN	QPGMR QSYS QTMHHTTP QTMHHTTP	BCH SBS BCH BCI	.0 .0 .0 .0	PGM-QZHBMAIN PGM-QZSRLOG	EVTW DEQW SIGW SIGW	More
		Series Access for Web Series Access Series Navigator Series Information Center Series Resource	Param	QSYSSCD QHTTPSVR ADMIN ADMIN ADMIN ADMIN	QPGMR QSYS QTMHHTTP QTMHHTTP QTMHHTTP	BCH SBS BCH BCI BCI	0. 0. 0. 0.	PGM-QZHBMAIN PGM-QZSRLOG PGM-QZSRHTTP	EVTW DEQW SIGW SIGW SIGW	More



Setting User Defaults

"Save As Default" saves this session configuration as the default for the current user.

Can be performed from active session settings or configured session settings.

Foreground colors			Foregrou	ind color	'S
5250	Browser		5250	Browse	er
Black:	Black 💌		Black:	Black	M
Blue:	Blue 💌		Blue:	Blue	M
Green:	Green 💌		Green:	Green	
Cyan:	Teal 💌		Cyan:	Teal	
Red:	Red 💌		Red:	Red	
Magenta:	Fuchsia 💌		Magenta:	Fuchsia	
Brown:	Yellow 💌		Brown:	Yellow	
White:	Gray 🔽		White:	White	
Operator Color: Bi	information ack 💌	area (OIA)	Operator Color: Bi		tion area (OIA)
	ind colors er background	d color is used.	Backgrou Color: B		ч
Save	Cancel	Save As Defaults	De	faults	Load Shipped Defaults

5250 user interface help

View help for editing a configured session.

	_			
	_			
-	_		-	-
			-	-
	_			
 -	_	_		-

Configured Session Actions

My Home Page	Configured Sess	ions				
D My Folder						
Print	Session	Server	Action 🕑	Shortcut	Created By	Access
Messages	Shortcut to system A	LP016AB.RCHLAND.IBM.COM	, L î L	Yes	smshao	smshao
Jobs	Shortcut to system B	LP016AB.RCHLAND.IBM.COM	/ L	Yes	smshao	*PUBLIC
5250	system A	LP016AB.RCHLAND.IBM.COM	/ L 🛈 L 🖉	No	smshao	smshao
Active sessions	system B	LP016AB.RCHLAND.IBM.COM	P L Î L Z 🥖	No	smshao	smshao
Configured sessions						

Start	Start the configured session
Сору	Make a copy of the configured session for yourself
Delete	Delete the configured session
Rename	Rename the configured session
Create Shortcut	Share the configured session with another user or group of users
Edit	Change the configured session settings



Creating Shortcuts to your configured sessions



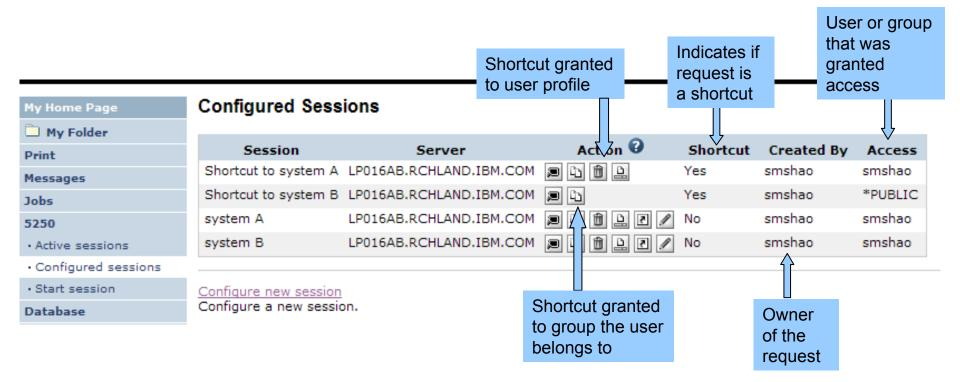


Shortcuts

- Shortcut is a pointer to a System i Access for Web object
 - Configured 5250 session
 - Database request
 - Shortcuts to an object are deleted when the object is deleted
- The objects is only accessible to the user that created it
- Can share the object with other users
 - Create shortcut for user or group to share with user or group
- User of the shortcut has read only access to the object
 - Cannot modify or delete the object



Shortcut Example



Create 'Shortcuts' to Configured Sessions

Your Configured Session

-Create 'Shortcuts' for other users

Can set Policies

-To restrict what users can do with your shortcut.

-Do not allow users to:

- Copy your shortcut
- Delete your shortcut
- Rename your shortcut

EX. ()	iSeries Access	s for Web				E	CHLAND.II
My Home Page My Folder	Configured	Sessions		2			
Print	Session	Server	Action		Shortcut	Created By	Access
Messages	Inventory	.RCHLAND.IBM.COM		-	No	cminer	cminer
Jobs	Payroll	.RCHLAND.IBM.COM			No	cminer	cminer
5250	Shortcut to demo	.RCHLAND.IBM.COM			Yes	smshao	*PUBLIC
• Active sessions					10276		1.19.07.07.085
· Configured sessions				J			
• Start session							

IBM.	iSeries Access for Web
	cminer
My Home Page	Create Shortcut
🖭 My Folder	
Print	Create shortcut to "Inventory "
Messages	
Jobs	Shortcut name: Shortcut to Inventory
5250	Access: Add
 Active sessions 	
· Configured sessions	Create Shortcut
Start session	
Database	
Files	Access Details
Command	 The access value identifies who is able to access the shortcut.
Download	 The access value dentities who is able to access the shortcut. The access value can be an existing user profile name on the iSeries server, an existing group profile
Customize	name, or *PUBLIC.
Other	 To specify multiple profiles, separate entries with commas.



Finding Shortcuts You Created

My Home Page	Configured Sess	ions				
🛄 My Folder			-			
Print	Session	Server	Action 😧	Shortcut	Created By	Access
Messages	Shortcut to system A	LP016AB.RCHLAND.IBM.COM	a 4 û F	Yes	smshao	smshao
Jobs	Shortcut to system B	LP016AB.RCHLAND.IBM.COM	P 41	Yes	smshao	*PUBLIC
5250	system A	LP016AB.RCHLAND.IBM.COM	P L Û L Z /	No	smshao	smshao
Active sessions	system B	LP016AB.RCHLAND.IBM.COM	P L Î L Z 🖊	No	smshao	smshao
Configured sessions						
Start session	Configure new session					
Database	Configure a new session	on.				
Files	Shortcuts to sessions y					
Command	Display a list of shortci	uts to sessions you configured.	Shortcuts can be dele	ted from this	ilist.	

Click the "Shortcuts to sessions you configured" link



Managing Shortcuts You Created

- List of shortcuts you created
- Delete shortcuts you created

My Home Page	Shortcut	s to Sessions Ye	ou Config	gured
D My Folder	াৰ বাবা বি] • • • • Q		
Print		.] · · · · · · · ·		
Messages	Session	Shortcut	Access	Action
Jobs	system A	Shortcut to system A	smshao	Û
5250	system B	Shortcut to system B	*PUBLIC	Û
Active sessions	a a r i] • • • • Q		
 Configured sessions 	11 N N 1	1 K K K K		
Start session				





Creating Macros

Shortcuts to Macros

Adding Macros to Preconfigured Sessions



Macros

Behave differently than PC5250

- Keys processed on a screen by screen basis
 - PC5250 every key is recorded and played back
 - System i Access for Web cursor positioned in field and keys entered into field
- On a given screen, keys may not be processed in the same order as they are entered
- Functionally equivalent, but behaves differently



Recording Macros



Stop Recording

My Home Page	Sign On
🗋 My Folder	System: LP016AB
Print	Subsystem : QINTER Display : QPADEV000G
Messages	
Jobs	
5250	PasswordProgram/procedure
Active sessions	Menu
 Configured sessions 	Current library
Start session	
Database	
Files	
Command	RELEASE: V05R04M00 DRIVER: 4501130
Download	USE OF THIS OVERTEN TO FOR TRM. MANA CEMENT APPROVED PURPOSES
Customize	USE OF THIS SYSTEM IS FOR IBM MANAGEMENT APPROVED PURPOSES ONLY. USE IS SUBJECT TO AUDIT AT ANY TIME BY IBM MANAGEMENT.
Other	
	(C) COPYRIGHT IBM CORP. 1980, 2005.
Related Links:	37 R 653

Refresh Screen

Stop Session

Field Exit

Reset

Page Up

Page Down

Enter

- · iSeries Access for Web
- iSeries Access
- iSeries Navigator
- iSeries Information Center
- iSeries Resource Library

Macros

Attention

System Request





Naming the Macro

My Home Page	Save Macro
🗀 My Folder	
Print	Macro: my login macro
Messages	Replace if already exists
Jobs	Save Macro Cancel
5250	Save hacro cancer
Active sessions	
 Configured sessions 	
Start session	
Database	
Files	
Command	
Download	
Customize	
Other	

Playing Macro

My Home Page My Folder Print	Sign On System: LP016AB Subsystem: QINTER Display: QPADEV000G
Messages Jobs	User
5250	Password
Active sessions	Program/procedure
Configured sessions	Current library
Start session	Contractionary
Database	
Files	
Command	RELEASE: V05R04M00 DRIVER: 4501130
Download	
Customize	USE OF THIS SYSTEM IS FOR IBM MANAGEMENT APPROVED PURPOSES ONLY. USE IS SUBJECT TO AUDIT AT ANY TIME BY IBM MANAGEMENT.
Other	

(C) COPYRIGHT IBM CORP. 1980, 2005.

Field Exit

Reset

6,53

Enter

Page Up

Page Down

Rela	ted	Lin	ks:
------	-----	-----	-----

- iSeries Access for Web
- iSeries Access
- iSeries Navigator
 iSeries Information Center
- iSeries Resource Library

Macros	

Attention

System Request

37

Macro: my login macro	Play Macro	
Start Recording		

Refresh Screen

Stop Session

Managing Macros

Related Links:

- iSeries Access for Web
- iSeries Access
- iSeries Navigator
- iSeries Information Center
- iSeries Resource Library

 (C) COPYRIGHT IBM CORP. 1980, 2005.

 37
 6,53

 Attention
 Refresh Screen
 Field Exit
 Page Up
 Enter

 System Request
 Stop Session
 Reset
 Page Down

Macros

Macro:	my login macro	~	Play Macro
--------	----------------	----------	------------

Start Recording

Traditional view Switch this session to traditional view.

Active session settings

Change the settings for this session.

Active sessions

Work with your active sessions.

Configured sessions

Work with your configured sessions.

My macros Work with your macros.



My keypads Work with your keypads.

5250 user interface help View help for using the 5250 user interface.



My Macro List \rightarrow Edit Macro

My Home Page	My Macros		
🗀 My Folder			
Print			
Messages	Macro Action 🖗 Shortcut Created By Access		
Jobs	my login macro 🗈 🛍 🖉 🖉 No smshao smshao		
5250	Shortcut to My macro		
Active sessions			
 Configured sessions 			
Start session			
Database	Active sessions		
Files	Work with your active sessions.		
Command	Shortcuts to macros you recorded		
Download	Display a list of shortcuts to macros you recorded. Shortcuts can be deleted from this list		
Customize	Configured sessions Work with your configured sessions.		
Other			
	<u>Start session</u> Start a new session.		



Single Sign On with Macro

- Create a macro to login to 5250
 - Using your own user ID and password
- Edit the macro and replace your user ID and password with directives to use the user's login
- Share the macro (create shortcut) with the user or group
- Associate the macro with a session so the macro is executed when the session starts
- Share the session (create shortcut) with the user or group

Editing a Macro

This macro was created to bypass the i5/OS sign-on screen and to put the user directly into an RPG application called BOATS.

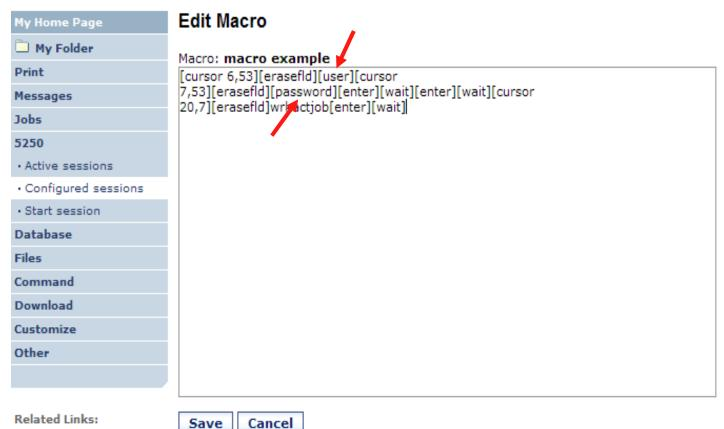
> Note that the user
> ID and password are listed in clear text.

Web User: CMINER System: X1519P4.RCHLA
Edit Macro
Macro: Signon Boats
[cursor 7,53][erasefld]pw12345678pw[cursor 6,53][erasefld]caroleminer[enter]
[wait][enter]][wait][cursor 20,7][erasefld]boats/boats[enter][wait]
Save Cancel



Edit Macro

Replace the recorded user ID with [user] **Replace the recorded password with [password]**



Related Links:

iSeries Access for Web

	_			_
-	-	-	_	
	_			
_	_	_		-

Supported Commands for Macros

The supported cursor positioning commands are:

General macro commands
[attn] - Attention
[altview] - Alternate View
[backspace] - Backspace
[backtab] - Backtab
[bof] - Beginning of field
[clear] - Clear
[down] - Cursor down
[left] - Cursor left
[right] - Cursor right
[cursel] - Cursor select
[up] - Cursor up
[delete] - Delete character
[dspsosi] - Display SO/SI
[dup] - DUP field
[enter] - Enter
[eof] - End of field
[eraseeof] - Erase EOF
[erasefld] - Erase field
[erinp] - Erase input
[fldext] - Field exit
[fieldmark] - Field mark
[field-] - Field minus
[field+] - Field plus

General macro commands... [pf1] - F1 [pf12] – F12 [pf2] - F2 [pf13] – F13 [pf3] - F3 [pf14] – F14 [pf4] - F4 [pf15] – F15 [pf5] - F5 [pf16] – F16 [pf17] – F17 [pf6] - F6 [pf18] – F18 [pf7] - F7 [pf19] – F19 [pf8] - F8 [pf9] - F9 [pf20] – F20 [pf10] - F10 [pf21] – F21 [pf11] - F11 [pf22] – F22 [help] - Help [pf22] – F23 [pf24] – F24 [home] – Home insert] - Insert [newline] - New line [pa1] - PA1 [pa2] - PA2 [pa3] - PA3 [pageup] - Page up [pagedn] - Page down [reset] - Reset [sysreq] - System request [tab] - Tab field

Bi-directional text support commands

[base] - Base [close] - Close [fldrev] - Field reverse [latinlayer] - Latin layer [screenrev] - Screen reverse

Other macro commands

[cursor row,column] - Locate cursor at specified row and column. Row and column must be numbers. [password] – authenticated password [pause] - Pause 1 second [pause n] - Pause n seconds [user] – authenticated user-ID

[wait] - Wait for input



Sharing a Macro

My Home Page	My Macros	Create s	hortcut			
D My Folder		0				
Print	[1] · · · ·					
Messages	Macro	Action 🕗	Shortcut	Created By	Access	
Jobs	my login macro	ù û 💄 Z 🖊	No	smshao	smshao	
5250	Shortcut to My macro	ι Γ	Yes	aliciam	*PUBLIC	
Active sessions		_				1
 Configured sessions 	≪ ≪ [1]	Q				
Start session						
Database	Active sessions					
Files	Work with your active s	sessions.				
Command	Shortcuts to macros yo					
Download	Display a list of shortcu	ts to macros you r	ecorded. Sh	ortcuts can be (deleted from	n this list.
Customize	Configured sessions Work with your configu	red sessions				
Other		100 3033101131				
	<u>Start session</u> Start a new session.					



Add a macro to a New Session

iSeries Access for W	/eb	User: CMINER System: X15	
My Home Page	Configure New Session		
Print Messages Jobs 5250 • Active sessions • Configured sessions • Start session Database Files Command	General Session: Sales Info * required Default view: Web Initial macro: Bypass sig iSeries Access Tasks Display HTUCOFfice Tasks Enable advanced JavaScript functions Server	0	All macros you have created will appear in pull-down
Download Customize Othe r	Server: X15.ibm.com Port: 23 Code page: 37	My Home Page	Configure New Session
Related Links: • iSeries Access for Web • iSeries Access • iSeries Navigator • iSeries Information Center • iSeries Resource Library	Workstation ID Use user ID Specify workstation ID Avoid duplicates for this user Avoid duplicates with other users 	D My Folder Print Messages Jobs 5250	General Initial macro:
]		Active sessions Configured sessions Start session Database Files	 Bypass signon Display HTML data in fields Enable advanced JavaScript functions
		Files Command Download Customize Other	Server Server: mysystem Port: 23 Code page: 37

Share the Session / Share the Macro

My Home Page	Create Shortcut	By giving a user
Print	Create shortcut to "single signon example"	or group profile
Messages	Shortcut name: Shortcut to single signon example	access via
Jobs	Access: smshao Add	
5250		'Create Shortcut'
Active sessions	Create Shortcut	
 Configured sessions 		
Start session	Access Details	
Database		
Files	 The access value identifies who is able to access the shortcut. The access value can be an existing user profile name on the iSeries server, an existing group of the iseries server. 	up profile name, or *PUBLIC
Command	 To specify multiple profiles, separate entries with commas. 	
Download		
Customize		
Other	<u>Configured sessions</u> Work with your configured sessions.	

My Home Page	Create Shortcut
🗀 My Folder	Create shortcut to "macro example"
Print	
Messages	Shortcut name: Shortcut to macro example
Jobs	Access: smshao Add
5250	
Active sessions	Create Shortcut
 Configured sessions 	
Start session	Access Details
Database	
Files	 The access value identifies who is able to access the shortcut. The access value can be an existing user profile name on the iSeries server, an existing group profile name, or *PUBLIC.
Command	 To specify multiple profiles, separate entries with commas.
Download	
Customize	
Other	My macros
	Work with your macros.



Starting the Session

Configured Sessions

🗋 My Folder			0			
Print	Session	Server	Action 😧	Shortcut	Created By	Access
Messages	Shortcut to single signon example	lp016ab.rchland.ibm.com	, ti îi l	×	hao	smshao
Jobs	Shortcut to system A	LP016AB.RCHLAND.IBM.COM	P L 🛍 🔔	Yes	smshao	smshao
5250	Shortcut to system B	LP016AB.RCHLAND.IBM.COM	P 41	Yes	smshao	*PUBLIC
Active sessions	single signon example	lp016ab.rchland.ibm.com	P L Î L Z /	No	smshao	smshao
 Configured sessions 	system A	LP016AB.RCHLAND.IBM.COM	, L î L Z 🖊	No	smshao	smshao
Start session	system B	LP016AB.RCHLAND.IBM.COM	, L Î L Z /	No	smshao	smshao
Database						
Files	Configure new session					
Command	Configure a new session.					
Download	Shortcuts to sessions you configure					
Customize	Display a list of shortcuts to session	ns you configured. Shortcuts ca	n be deleted from this	list.		
Other	Active sessions					
	Work with your active sessions.					
	<u>Start session</u> Start a new session.					
Related Links:	Start a new session.					



Start Session Result

- User is taken directly to the application
- 5250 session is logged in using the user's ID and password

14						
iSeries Access fo	r Web	User: CMINER	System: X1519P4	RCHLAND.IBM.COM		^
My Home Page		AS/400 WSG Boat Demo	5/10/07 5:12:24			
D My Folder		AS/400 WSG BOAL Demo	6/19/07 6:13:34			
Print	Enter your search parameters					
Messages	Туре	P=Powered, S=Sailing, T=Tug, C=C	ommercial, A=All			=
Jobs	Length (feet)	feet to start from				
5250	Year built	year to start from				
Active sessions						
Configured sessions						
 Start session 						
Database						
Files						
Command						
Download						
Customize						
Other						
Related Links:						
· iSeries Access for	End					
Web • iSeries Access	Liid					
iSeries Access iSeries Navigator	37		4,22			~
in ania a tafa ana bia a					Internet	×
E					internet	



Managing Macro Shortcuts

Shows all macros I have created, plus shortcuts

My Home Page	My Macros				
🗋 My Folder		0			
Print		18			
Messages	Macro	Action 😧	Shortcut	Created By	Access
Jobs	my login macro	ù û 💄 Z 🖊	No	smshao	smshao
5250	Shortcut to My macro	4	Yes	aliciam	*PUBLIC
Active sessions		_			
 Configured sessions 	≪ ≪ [1]	Q			
Start session					
Database	Active sessions				
Files	Work with your active s	sessions.			
Command	Shortcuts to macros yo		and a ch		
Download	Display a list of shortcu	its to macros you f	ecoraea. Sh	ortcuts can be (aeletea fron
Customize	Configured sessions Work with your configu	red sessions			
Other		reu sessions.			
	<u>Start session</u> Start a new session.				
	Start a new session.				




Macro Shortcut List

Shows just shortcuts I have created

My Home Page	Shortcuts to Macros You Recorded
D My Folder	
Print	
Messages	Macro Shortcut Access Action
Jobs	my login macro Shortcut to my login macro smshao 📋
5250	
Active sessions	
 Configured sessions 	
Start session	My macros Work with your macros.
Database	
Files	Active sessions Work with your active sessions.
Command	Configured sessions
Download	Work with your configured sessions.
Customize	Start session
Other	Start a new session.
	<u>My keypads</u>
	Work with your keypads.





Active Sessions

Active Session

- An active session is a session that has been started
 - Dynamically or configured session
- A user may have more than one active session

iSeries Access for W	/eb		User: CMINER	System: X15		- 1	IĘ)
My Home Page	Active Sessio	ons					
🗋 My Folder							
Print	Server	Session	Started	Last Accessed	View	Action 0	
Messages	X15	B - Sales		3/27/07 2:00:54 PM CDT		22/3	
Jobs	X15	7 7 7 7 7	3/27/07 1:59:30 PM CDT			72/3	
5250		A - Inventory	5/2//07 1.55.50 PH CD1	5/2//0/ 2:00:24 PM CD1	WED	22/0	
Active sessions							
Configured sessions					-		
Start session	View-only sessions						
Database	Display a list of active ses	sions others are sha	aring with me.				
Files	North Contractor						
Command	Shared sessions Display a list of active ses	sions I am sharing v	with others.	R	ecc	onnec	:t
Download							
Customize	Configured sessions Work with your configured	sessions					
Other	work with your conligured	303510115.					
	<u>Start session</u> Start a new session.						
Related Links: • iSeries Access for Web • iSeries Access	<u>My macros</u> Work with your macros.						
 iSeries Navigator iSeries Information Center 	<u>My keypads</u> Work with your keypads.						
iSeries Resource Library	5250 user interface help View help for working with	active sessions.					
						🔮 Internet	

Active Session Life Span

- Session resides on the server, not the workstation
- Session remains active until
 - User ends (stops) the session, or
 - Session time out due to inactivity
 - Time out value is configurable through Access for Web

My Home Page	Active Sessions							
🗀 My Folder						-		
Print	Server	Session	Started	Last Accessed	View	Action 😯		
Messages	LP016AB.RCHLAND.IBM.COM	А	3/7/06 3:55:13 PM CST	3/8/06 10:44:29 AM CST	Web	777/3		
Jobs								
5250	View-only sessions		ale de la colte aco					
Active sessions	Display a list of active sessions	others are	snaring with me.					
Configured sessions	Shared sessions Display a list of active sessions	Tan shar	ing with others					
Start session		i an shan	ing with others.					
Database	Configured sessions Work with your configured sessions.							
Files								
Command	Start session Start a new session.	Start session						
Download	M.,							
Customize	My macros Work with your macros.							
Other	My keypads							
	Work with your keypads.							
	5250 user interface help							
Related Links:	View help for working with acti	ve sessions						

- Taking advantage of active session behavior
 - Leave the session and browse on the web, or
 - Leave your workstation and go to another workstation and
 - Reconnect to your session



Ending a Session

Closing the browser or turning off the workstation does not end the session

- Two ways to end a session
 - From an active session
 - From active session list
- Properly cleaning up TN5250 connection
 - Frees up resources in application server (Access for Web)
 - Frees up resources on target server (TN5250)

		-		
-	_			-
	-			-
			- V -	

Ending a Session from Active Session

My Home Page		Sign On					
🗀 My Folder	System: LP016AB						
Print			Subsystem : Display :	QINTE QPADE			
Messages							
Jobs							
5250	PasswordProgram/procedure						
Active sessions		ocedure					
Configured sessions		ary					
Start session							
Database							
Files							
Command		EASE: V05R04M00 VER: 4501130					
Download							
Customize	USE OF THIS SYSTEM IS FOUND AND A STATEMENT OF THE SYSTEM IS FOUND AND A STATEMENT	OR IBM MANAGEMENT A UDIT AT ANY TIME BY		ONLY.			
Other							
Related Links:	37	(C) (OPYRIGHT IBM CORP.	. 1980, 2005.	6,53		
 iSeries Access for Web iSeries Access 	Attention	Refresh Screen	Field Exit	Page Up	Enter		
iSeries Navigator iSeries Information	System Request	Stop Session	Reset	Page Down			
Center							

End this active session

		_		
_			-	
		_		
_	-		- 1-	
_	_		_	
 	_	_		

Ending a Session from Active Session List

My Home Page	Active Sessions					
🛄 My Folder						0
Print	Server	Session	Started	Last Accessed	View	Action 😧
Messages	LP016AB.RCHLAND.IBM.C	COM A	3/7/06 3:55:13 PM CST	3/8/06 12:58:01 PM CST	Web	77/3
Jobs						
5250	View-only sessions					
Active sessions	Display a list of active sess	sions others are	e sharing with me.			
Configured sessions	Shared sessions Display a list of active sess	sions I am sha	ring with others			
Start session		sions i ani shai	ing with others.			
Database	Configured sessions Work with your configured	sessions.			E	nd sessio
Files						
Command	<u>Start session</u> Start a new session.					
Download	My macros					
Customize	Work with your macros.					
Other	My keypads					
	Work with your keypads.					
Related Links:	5250 user interface help View help for working with	active session	-			
Related LINKS:	view help for working with	active session	5.			



Changing Active Session Settings

Does not affect the configured session settings

- The changes are tied to the running instance of the session
- Changes only affect how this particular active session behaves

Some settings are not modifiable

- Server name
- Port
- Code page
- Workstation ID
- Default view (web or traditional)
- Initial macro

Command Download Customize Other	RELEASE: V05R04M00 DRIVER: 4501130 USE OF THIS SYSTEM IS FOR IBM MANAGEMENT APPROVED PURPOSES ONLY. USE IS SUBJECT TO AUDIT AT ANY TIME BY IBM MANAGEMENT.						
Related Links: • iSeries Access for Web • iSeries Access • iSeries Navigator • iSeries Information Center • iSeries Resource	37 Attention System Request	(C) COP Refresh Screen Stop Session	YRIGHT IBM CORP Field Exit Reset	Page Up Page Down	6,53 Enter		
Library	Macros Macro: Shortcut to My macro for *PUBLIC V Play Macro Start Recording <u>Traditional view</u> Switch this session to traditional view.						

Change the settings for this session.

Active Session - Web View

My Home Page	MAIN	i5/0S Main Men	u				
🔲 My Folder		,	System	1: LP016AB			
Print	Select one of the follow	ing:					
Messages	<u>1</u> . User tasks						
obs	<u>2</u> . Office tasks 3. General system to	asks					
250	4. Files, libraries, an						
Active sessions	 Programming Communications 						
Configured sessions	7. Define or change						
Start session	 Problem handling Display a menu 	1					
atabase	10. Information Assis						
iles	<u>11</u> . iSeries Access ta	sks					
ommand	90. Sign off						
ownload	Selection or command						
ustomize	===>						
Other	Exit Prompt Set initial menu (C) COPYRIGHT IBM COR	Retrieve Cancel	Information /	Assistant			
elated Links: iSeries Access for Web	37			20,7			
iSeries Access for web	Attention	Refresh Screen	Field Exit	Page Up	Enter		
iSeries Navigator	System Request	Stop Session	Reset	Page Down			
iSeries Information Center							
iSeries Resource	Macros						
Library	Macro: Shortcut to My macro for *PUBLIC 💌 Play Macro						
	Start Recording						
	start Recording						
•	Traditional view						

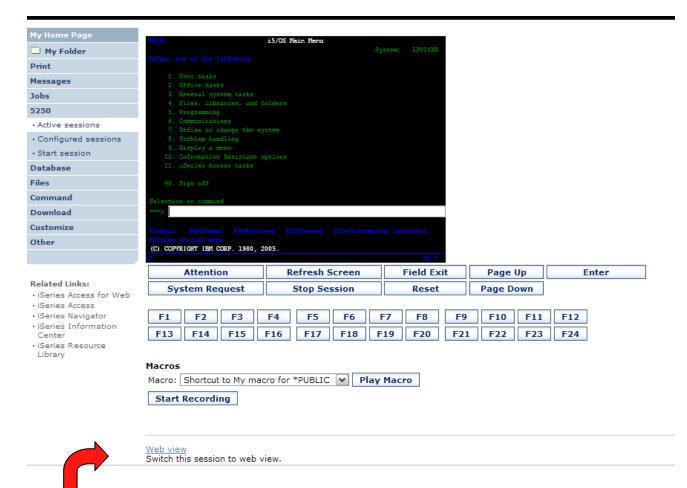


Traditional view Switch this session to traditional view.

Switch to traditional view by selecting the "Traditional view" link

_	-		_	_
	_	_		-
	_	_	_	_
	-			-
		_		

Active Session - Traditional View



Switch to web view by selecting the "Web view" link



Web View vs. Traditional View

Web View

- Proportional font
- Menu displayed as links
- Active function keys displayed as buttons
- Allows cursor positioning at non-input fields
- Display "More..." as button
- Message line (25th line) treated as help

Traditional View

- Fixed width font
- Function key bar (F1-F24)
- Background color configurable (default is black)

- All the view settings are configurable.
- Configure web and traditional view settings for your environment.



Cursor Positioning

View 🥃	
Web	Traditional
Show navigation bar	Show navigation bar
Show action links	Show action links
Show hotspot links	Show hotspot links
Show JavaScript indicator	Show JavaScript indicator
Display text using fixed width font	Display text using fixed width font
Enable "More" as button	Enable "More" as button
🗹 Enable menu items as links	Enable menu items as links
Show function key bar	Show function key bar
Show macros section	Show macros section
Show operator information area (OIA)	Show operator information area (OIA)
□ Show active sessions	□ Show active sessions
Enable cursor positioning	Enable cursor positioning
Position cursor at exact location	Position cursor at exact location
🗹 Enable message text line as help link	Enable message text line as help link
🗹 Enable active function keys as buttons	Enable active function keys as buttons
\Box Show function key text (Fxx=) on button	





Keypads

© 2008 IBM Corporation

My Keypads

Configuring a Keypad is a very effective way to simplify many end user tasks

 For example, a button to do a 'Host Print' of a screen

My Home Page	Host Print	Field Exit	Field Minus		Field Plu	5
🗈 My Folder	Erase EOF	Erase Field	Erase Input		Refresh Scree	
Print						
Messages	MAIN	i	5/OS Main Menu			
Jobs					System:	LP016A
5250	Select one of the f	following:				
• Active sessions	1. User tasks				3	
· Configured sessions	2. Office tasl				J	
• Start session	3. General sy	stem tasks ries, and folders				
Database	<u>4</u> . Files, libra 5. Programmi					
Files	6. Communic	ations				
Command	 Define or on 8. Problem has a second second	change the system				
Download	<u>9</u> . Display a r					
Customize	10. Informatio	n Assistant options				
Other	11. iSeries Ac	cess tasks				
	90. Sign off					
Related Links:	Selection or comma	ind				
• iSeries Access for Web	===>					
· iSeries Access		rompt F9=Retriev	ve F12=Cancel	F13=Ir	oformation A	ssistant
 iSeries Navigator iSeries Information 	F23=Set initial me	enu 3M CORP. 1980, 200				



Keypads

Three sets of keypads

- Top, right, and bottom
- Each set can be customized
- Each set can be turned on or off

Macros can be assigned to keypad

Configuration is per user

- One keypad configuration per user
- Global across all session configurations
- Not tied to session configuration

My Home Page	F1 F2 F3 F4	F5 F6 F7 F8 F	9 F10 F11 F1	2	
🗋 My Folder	F13 F14 F15 F16 F	F17 F18 F19 F20 F2	1 F22 F23 F24	4	
Print				-	
Messages		Sign On			
Jobs			System: Subsystem:	LP016 QINTE	
5250			Display :	QPAD	EV000G F1 F13
Active sessions	User				F2 F14
Configured sessions					F3 F15
Start session	Program/pr	rocedure			F4 F16
Database					F5 F17
Files	Current lib	rary			F6 F18
Command					
Download					F7 F19
Customize	REL	EASE: V05R04M00			F8 F20
Other	DRI	VER: 4501130			F9 F21
	USE OF THIS SYSTEM IS F	OR IBM MANAGEMENT APP	ROVED PURPOSES	ONLY.	F10 F22
	USE IS SUBJECT TO A	AUDIT AT ANY TIME BY IB	M MANAGEMENT.		F11 F23
Related Links:					F12 F24
 iSeries Access for Web iSeries Access 					
 iSeries Navigator 		(C) CO	PYRIGHT IBM CORF	. 1980, 2005.	
 iSeries Information Center 	37				6,53
iSeries Resource	Attention	Refresh Screen	Field Exit	Page Up	Enter
Library	System Request	Stop Session	Reset	Page Down	

Keypads cannot be set by administrator for users



Configuring Keypad



Switch this session to traditional view.

Active session settings Change the settings for this session.

Active sessions Work with your active sessions.

Configured sessions Work with your configured sessions.

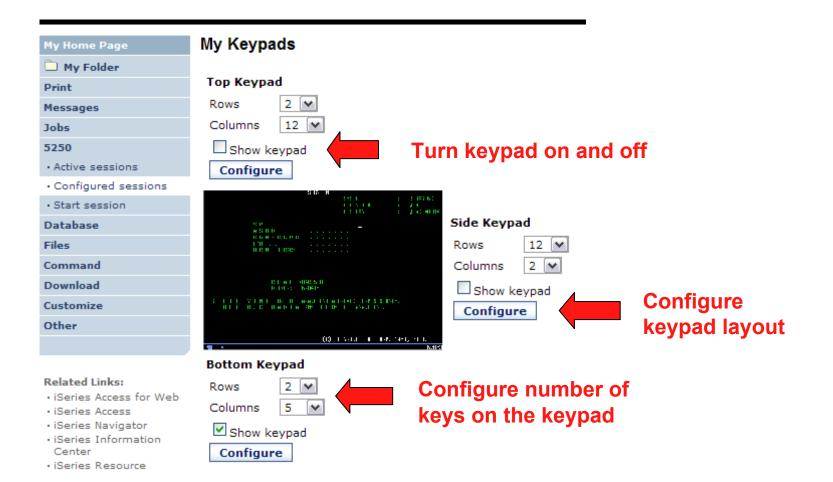
My macros Work with your macros.

My keypads Work with your keypads.

5250 user interface help View help for using the 5250 user interface.



Configuring Keypad






Configuring Keypad

Configure Bottom Keypad

🛄 My Folder					
Print	Attention	v	Refresh Screen	~]	Field Exit
Messages	System Request	v	5	2	Reset
Jobs	OK Cancel		Field Exit Field Mark	-	
5250			Field Minus		
Active sessions	5250 user interface help		Field Reverse		
 Configured sessions 	View help for working with your keypads.		Help		
Start session			Home Host Print		
Database			Insert		
Files					
Command			PA1		
Download					
Customize			Page Down		
Other					
			Reset		
5250 • Active sessions • Configured sessions • Start session Database Files Command Download Customize			Field Minus Field Plus Field Reverse Help Home Host Print Insert Latin Layer New Line PA1 PA2 PA3 Page Down Page Up Refresh Screen	*	

Related Links:





Shared Sessions

IBM

ion

Sharing an Active Session

Give another user or group a read-only view into an active session

- Example: user SALESMAN shares session with help desk-JOE

iSeries Access for W	eb		User: salesman S	ystem: S400LA.rchland.ibm.	.com	IBM.
My Home Page	Active Sessio	ns				
🔲 My Folder						
Print	6	G	Charles I	1 1 1 1		
Messages	Server S400LA.rchland.ibm.com	Session	Started		View	Action 😧
Jobs	S400LA.rcniand.ibm.com	А	3/12/07 6:08:21 AM CD1	3/12/07 6:09:03 AM CDT	Web	2 2 / 3
5250						
Active sessions						
Configured sessions	View-only sessions					_
Start session	Display a list of active sessi	ons others	are sharing with me.			
Database	Charad appaient					
Files	Shared sessions Display a list of active sessi	ons I am s	haring with others.			
Command						
Download	Configured sessions Work with your configured s	sessions				
Customize	work with your conligured s	sessions.				
Other	Start session					
	Start a new session.					
	My macros					
Related Links:	Work with your macros.					
 iSeries Access for Web 						
 iSeries Access 	<u>My keypads</u>					
 iSeries Navigator 	Work with your keypads.					
• iSeries Information					67	ocal intranet



Sharing an Active Session

SALESMAN enters the user or group profile to share the session with Joe

My Home Page	Share 5250 Session
🗀 My Folder	
Print	Users: joe Browse
Messages	Share Session
Jobs	Share Session
5250	



View-only Sessions

Help desk (Joe) now selects "View-only sessions" link to display the list

iSeries Access for W	eb
My Home Page	Active Sessions
Print	Server Session Started Last Accessed View Action 😨
Messages	
Jobs	
5250	
Active sessions	View-only sessions
Configured sessions	Display a list of active sessions others are sharing with me.
Start session	Shared sessions
Database	Display a list of active sessions I am sharing with others.
Files	
Command	Configured sessions Work with your configured sessions.
Download	nent har year configured bebolenor
Customize	Start session



View-only Session List

Joe clicks the "View" button to view the session

iSeries Access for W	/eb			User: jo	e System: :
My Home Page	View-only Se	ssion	5		
D My Folder			-		
Print	Server	Session	Owner	Access	Action 😧
Messages	S400LA.rchland.ibm.com		salesman		
Jobs					
5250					
Active sessions					
Configured sessions	Active sessions				
Start session	Work with your active ses	sions.			
Database	Configured energiane				
Files	Configured sessions Work with your configured	sessions.			
Command					
Download	<u>Start session</u> Start a new session.				
Customize	Start a new session.				
Other	My macros				
	Work with your macros.				
Related Links: • iSeries Access for Web	<u>My keypads</u> Work with your keypads.				
· iSeries Access	soso waa istarfaa kala				

82

5250 user interface help



View-only Session

View-only session: input fields are disabled.

Use the browser "Refresh" button to display updated screens.

My Home Page			v	/ork with	Active	lohs		LP016AB
🗀 My Folder			•		Active		03/11/06	18:19:58
Print	CPU 9	6: .0	Elapsed time	: 0	0:00:00	Active jobs:	341	
Messages		options, press Ent						
Jobs		Change 3=Hold Work with spooled		5=Work 13=Disc			7=Display me	essage
5250			Current					
Active sessions	Opt	Subsystem/Job QBATCH	User QSYS	Type SBS	CPU %	Function	Status DEQW	
Configured sessions	1 -	QCMN	QSYS	SBS	.0		DEQW	
Start session	-	QCTL	QSYS	SBS	.0	DOM OF TOONED	DEQW	
Database	-	QSYSSCD QHTTPSVR	QPGMR QSYS	BCH SBS	.0 .0	PGM-QEZSCNEP	EVTW DEQW	
Files	-	ADMIN	QTMHHTTP	BCH	.0	PGM-QZHBMAIN	SIGW	
Thes	-	ADMIN	QTMHHTTP	BCI	.0	PGM-QZSRLOG		
Command	-	ADMIN	QTMHHTTP	BCI	.0	PGM-QZSRHTTP		
Download	-	IWATOMCAT	QTMHHTTP	BCH	.0	PGM-QZHBMAIN	SIGW	More
Customize		neters or command						
Other	F3=E		ih F7	=Find	F10:	=Restart statistic	s	
		Display elapsed da		2=Cance		More options	F24=More	keys

10,2



Managing Shared Sessions

SALESMAN selects "Shared sessions" from the "Active Sessions" list to display the list of active sessions that are being shared

iSeries Access for Web		User: salesman s	.com	om IEM.		
My Home Page	Active Sessio	ns				
Print	Server	Session	Started	Last Accessed	View	Action 😨
Messages	S400LA.rchland.ibm.com	A	3/12/07 6:08:21 AM CD	T 3/12/07 6:09:03 AM CDT	Web	7 7 / Q
Jobs						
5250						
Active sessions						
Configured sessions	View-only sessions					
Start session	Display a list of active sess	sions others	are sharing with me.			
Database	Shared sessions					
Files	Display a list of active sess	sions I am s	sharing with others.			
Command						
Download	Configured sessions Work with your configured	coccione				
Customize	work with your configured	sessions.				



Shared Session List

SALESMAN uses the "Stop sharing" button to stop sharing this session

iSeries Access for V	Veb		User	: salesman	System
My Home Page	Shared Sessio	ons			
Print	Server	Session	Access	Action 😧	
Messages	S400LA.rchland.ibm.com A	4	JOE	😰 🗕	
Jobs]
5250					
 Active sessions 					
Configured sessions	Active sessions				
Start session	Work with your active sessio	ons.			
Database	Configured sessions				
Files	Work with your configured s	essions.			
Command					
Download	<u>Start session</u> Start a new session.				
Customize	Start a new session.				
				e 0000	IDM Corpor



Other



DDS HTML Support

HTML contained within 5250 screen

My Home Page			
🔁 My Folder			
Print			
Messages			
Jobs			
5250			
Active sessions			
Configured sessions			
Start session			
Database	_		
Files	F		
Command	-	•	
Download	Test Head	der 🖊 🗖	
Customize		ľ	
Other	irst output field		
Related Links: • System i Access for Web • System i Access • System i Navigator	PRESS ENTER TO CONTINU	JE	
 i5/OS Information Center 	37		1,1
 System i Resource Center 	Attention	Refresh Screen	Field Exit
	System Request	Stop Session	Reset

Page Up

Page Down

Enter

Hotspot

١.,

System i Access for Web	Atten	ntion	Refresh Screen	Field Exit	Page Up		Enter
Related Links:	37					1,1	
				http://w3.ibm.com			
Other							
Customize							
Download	0/						
Command	e/v5r3m0/ C	CaMeL	HtTpS://w3.rchland.ibm			-	
Files		ower JPPER		om.com/~jhansen/qi .rchland.ibm.com/~jł		c	
Database		test secure					
Start session	CaMeL	HtTpS://w3	.rchland.ibm.com/~jhansen	/qiwa/service/v5r3m	10/		
Configured sessions	UPPER	HTTPS://w3	3.rchland.ibm.com/~jhanser	n/qiwa/service/v5r3n	n0/		
Active sessions	Case test se		rchland.ibm.com/~jhansen/	niwa/service/v5r3m(1/		
5250			chiananonniconty				
Jobs	UPPER CaMeL		RCHLAND.IBM.COM/ chland.ibm.com/				
Messages	Case tests lower	http://w3.rd	chland.ibm.com/				
Print							
D My Folder	3/03/08 14:01:16	,	Page 1 URL Testing		JHANSEN		
	- / /						

My Home Page	3/03/08	Page 1 URL Testing						
🗀 My Folder	14:01:16	ruge i oke reading		JHANSEN				
Print	Case tests							
Messages		p://w3.rchland.ibm.com/						
Jobs		HTTP://W3.RCHLAND.IBM.COM/ hTtP://w3.rchland.ibm.com/						
5250								
Active sessions	Case test secure lower https://w3.rchland.ibm.com/~jhansen/giwa/service/v5r3m0/							
 Configured sessions 	UPPER HT	TPS://w3.rchland.ibm.com/~jhanse	n/giwa/service/v5r3i	m0/				
 Start session 	CaMeL <u>HtTpS://w3.rchland.ibm.com/~ihansen/giwa/service/v5r3m0/</u>							
Database	Case test secure lower <u>https://w3.rchland.ibm.com/~ihansen/qiwa/service/v5r</u> 3m0/ UPPER HTTPS://w3.rchland.ibm.com/~ihansen/qiwa/servic							
Files								
Command	e/v5r3m0/ CaMeL							
Download	<u>0/</u>							
Customize								
Other								
	http://w3.ibm.com							
	37 1,1							
• System i Access for	Attention	Refresh Screen	Field Exit	Page Up	Enter			
• System i Access	System Requ	est Stop Session	Reset	Page Down				

5250 and Portal Server

Launch > Home >	My System i > 5250 >			Search: 🔂 🖌 All Sources 🔍 🖣 🛔 ? Log Out		
Welcome Getting	Started My System i TVT					
5250 IFrame Portlets Files Print Database Command Other		F6 F7 F8 F9 F1 F18 F19 F20 F21 F2 System Subsystem Subsystem Subsystem Display IIIIIIIIIIIIIIIIIIIIIIIIIIIIIIIIIIII	 Welcome Welcome to the System i Access portlets - specifically developed for System i Access customers. These portlets allow you to access your i5/OS resources and information through a Web browser. System i Access portlets include the following: S250 portlet Run commands and access full-screen 5250 character-based applications. IFrame portlet Access any of the System i Access for Web servlets using the IFrame portlet. Integrated file system browsing portlets Browse the integrated file system. View, edit, upload and download files. Create zip files. Add files to a zip file. View, extract, and delete files from a zip file. Printers, printer output, and output queues portlets View printer status, start and stop the writer job associated with a printer. Hold, release, print, delete and view printer output files. Move printer output files to another output queue or printer. Hold and release output queues. Database tables and SQL portlets View quety results, customize format of results. Run SQL statements dynamically. 			
		(C) COPYRIGHT IBM CORP	 Store, run, and manage frequently used SQL statements Commands portlets O Run CL commands. 			
	37 Image: Second function level Image: Second function level Enter Attention	Refresh Screen Field Exit	The System i Access portlets are included with System i Access for Web. The System i Access for Web product is part of the System i Access Family (5761- XW1). For more information regarding System i Access, System i Access for Web, and the System i Access portlets, refer to the following web sites:			
	System Request	Stop Session Reset	Page Up Page Down	System i Access System i Access for Web System i Access Portlets		
A Home 🚽 Document	s 🚖 Messaqing 🔗 Site Map			Find more great portlets from the <u>IBM WebSphere portlet catalog</u> and at the <u>IBM WebSphere Portal Zone</u> .		



Questions?



Trademarks and Disclaimers

© IBM Corporation 1994-2006. All rights reserved.

References in this document to IBM products or services do not imply that IBM intends to make them available in every country.

The following terms are trademarks of International Business Machines Corporation in the United States, other countries, or both:

AS/400	e-business on demand	i5/OS
AS/400e	IBM	OS/400
eServer	IBM (logo)	System i
@server	iSeries	

Rational is a trademark of International Business Machines Corporation and Rational Software Corporation in the United States, other countries, or both. Intel, Intel Logo, Intel Inside, Intel Inside logo, Intel Centrino, Intel Centrino logo, Celeron, Intel Xeon, Intel SpeedStep, Itanium, and Pentium are trademarks or registered trademarks of Intel Corporation or its subsidiaries in the United States and other countries.

Linux is a trademark of Linus Torvalds in the United States, other countries, or both.

Microsoft, Windows, Windows NT, and the Windows logo are trademarks of Microsoft Corporation in the United States, other countries, or both.

UNIX is a registered trademark of The Open Group in the United States and other countries.

Java and all Java-based trademarks are trademarks of Sun Microsystems, Inc. in the United States, other countries, or both.

Other company, product or service names may be trademarks or service marks of others.

Information is provided "AS IS" without warranty of any kind.

All customer examples described are presented as illustrations of how those customers have used IBM products and the results they may have achieved. Actual environmental costs and performance characteristics may vary by customer.

Information concerning non-IBM products was obtained from a supplier of these products, published announcement material, or other publicly available sources and does not constitute an endorsement of such products by IBM. Sources for non-IBM list prices and performance numbers are taken from publicly available information, including vendor announcements and vendor worldwide homepages. IBM has not tested these products and cannot confirm the accuracy of performance, capability, or any other claims related to non-IBM products. Questions on the capability of non-IBM products should be addressed to the supplier of those products.

All statements regarding IBM future direction and intent are subject to change or withdrawal without notice, and represent goals and objectives only. Contact your local IBM office or IBM authorized reseller for the full text of the specific Statement of Direction.

Some information addresses anticipated future capabilities. Such information is not intended as a definitive statement of a commitment to specific levels of performance, function or delivery schedules with respect to any future products. Such commitments are only made in IBM product announcements. The information is presented here to communicate IBM's current investment and development activities as a good faith effort to help with our customers' future planning.

Performance is based on measurements and projections using standard IBM benchmarks in a controlled environment. The actual throughput or performance that any user will experience will vary depending upon considerations such as the amount of multiprogramming in the user's job stream, the I/O configuration, the storage configuration, and the workload processed. Therefore, no assurance can be given that an individual user will achieve throughput or performance improvements equivalent to the ratios stated here.

Photographs shown are of engineering prototypes. Changes may be incorporated in production models.