

## Deep Dive Into System i Access for Web Session 1

September 3, 2008

Linda Hirsch LLHIRSCH@us.ibm.com <u>http://www.ibm.com/systems/i/software/access/web</u>

© IBM Corporation 2008



## **Table of Contents**

- What is System i Access for Web?
- Getting started
- Ways to roll out to end users
- Control access to functions







# What is System i Access for Web?

End users can leverage business information, applications, and resources across an enterprise by extending the iSeries resources to the client desktop through a web browser

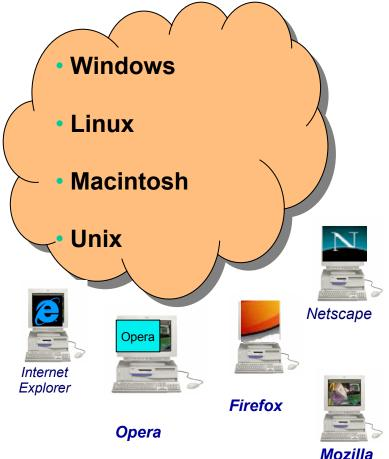
## Provides access to iSeries through a

browser

- 5250 access
- Access to database, integrated file system, printers, output queues, jobs
- Can run batch commands and send/receive messages

## It has the following advantages:

- Is server based
- Requires only a browser on the client, no configuration required at desktop, no applets installed on desktop
- Uses industry standard protocols -HTTP, HTTPS and HTML





# **Fully Integrated with your Browser**

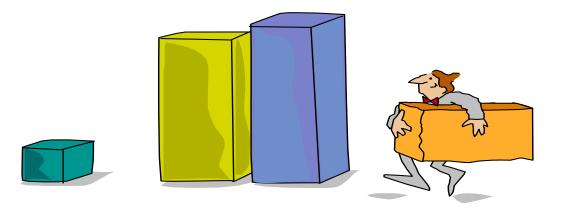
- Use any code page available in your browser
  - System i Access for Web translated into 38 NLVs (including DBCS
  - See screens in preferred language
- Use any keyboard setting available in Windows
- Font Size
- Set up your SSL through your browser



Advanced	
Periodically check for updates to:	
Firefox	
My Extensions and Themes	
Check Now	
Security	. (h.
Use SSL 2.0	d's
Use SSL 3.0	
Use TLS 1.0	
Certificates	
Client Certificate Selection	
Decide how Firefox selects a security	r certificate to present to web sites that require one:
Select Automatically	ivery Time
Manage Certificates	
Use the Certificate Manager to mana authorities.	ge your personal certificates, as well as those of other people and certifica
Manage Certificates	
Manage Security Devices	
Use this button to manage your secu	rity devices, such as smart cards.
Manage Security Devices	
Validation	



## **Packaging and Ordering**





## **System i Access Family - Packaging**

V6R1 5761-XW1 System i Access Family	V5R4 5722-XW1 iSeries Access Family
System i Access for Windows, 5761-XE1, V6R1	iSeries Access for Windows, 5722-XE1, V5R4
System i Access for Web, 5761-XH2, V6R1	iSeries Access for Web, 5722-XH2, V5R4
System i Access for Linux, 5761-XL1, Vx.x (V6R1)	iSeries Access for Linux, 5722-XL1, V1.10 (V5R4)
System i Access for Wireless, 5722-XP1, V5R3	iSeries Access for Wireless, 5722-XP1, V5R3
V5R4 i5/OS customers not wanting to upgrade to V6R1 i5/OS but want the new V6R1 System i Access Family clients can order no-charge Feature No. 2649 of Product No. 5722-XW1	

• NOTE: iSeries Access for Web is available on V5R1 and later. This chart summarizes the releases that can currently be ordered.



## **Products - Focus**

Description Product		Product Number	Need 57xx-XW1* to use?
Family Name	System i Access Family	57xx-XW1	
Windows client	System i Access for Windows	57xx-XE1	Yes (for 5250 and Data Transfer)
Linux client	System i Access for Linux	57xx-XL1	Yes (for 5250)
Browser Access	System i Access for Web	57xx-XH2	Yes
Handheld / Wireless offering	<ul> <li>System i Access for Wireless</li> <li>iSeries Toolbox for Java ME</li> </ul>	57xx-XP1	No
i5/OS systems management	<ul> <li>System i Navigator</li> <li>Operations Console</li> </ul>	Packaged in 57xx-XE1	No

\* 57xx = 5761 or 5722

Flexible Purchase Options:

- Processor-Based = purchase price based on software tier, connect unlimited numbers of users
- User-Based = purchase only number of users who will be concurrently connected
- Notes:
- Can upgrade from User-Based to Processor-Based, but cannot go back to User-Based after purchasing Processor-Based
- Software maintenance included in base i5/OS software subscription



## System i Access Family included with new hardware

• System i Access Family (5722-XW1 or 5761-XW1) unlimited user feature included with the following System i hardware

- System i Model 515 Express configurations
  - See Announcement Letter 107-181 dated 4/1/07 for more details
- System i Model 525 Express and CBU configurations
  - See Announcement Letter 107-182 dated 4/1/07 for more details
- System i Model 570 with POWER6 technology
  - See Announcement Letter 107-448 dated 7/31/07 for more details
- The new Power Systems Models 570 and 595 announced April 2008

• Any i5/OS user connecting to the above System i models is entitled to use any of the System i Access Family products at no additional charge. This includes:

- System i Access for Windows
- System i Access for Web
- System i Access for Linux





## Functions you can perform with System i Access for Web V6R1

### Print

- Printer output
- PDF Printer output
- Printers
- PDF Printers
- Internet Printers
- Internet Printer Shares
- Printer shares
- Output Queues

### 5250

- Active Sessions
- Start 5250 Session
- Configured Sessions
- Bypass Sign-on

### Files

- Browse Files
- File Shares
- Browse File Share

# Items marked with "\*\*" are new in the V6R1 version

### Messages

- Display Messages
- Send Messages
- Sametime
- Operator Messages
- Message Queue

### Database

- Tables
- My Request
- Run SQL
  - Open Office Formats
  - \*\* Wizards supports joins across multiple tables
  - \*\* Chart SQL results
- Copy Data to Table
- Import Requests
  - System i Access for Windows
  - Query Manager
  - Query/400
- Extract Server Data

### Commands

- Run commands
- My commands
- Search

### **My Personal Folder**

- Jobs
- User Jobs
- Server Jobs

### Customize

- Preferences
- Policies
- Settings
- Transfer configuration data

### Download

### Other

- Bookmarks
- Change Password
- Connection Pool
- Status
- Trace

### Single sign-on

• EIM (WAS authentication)

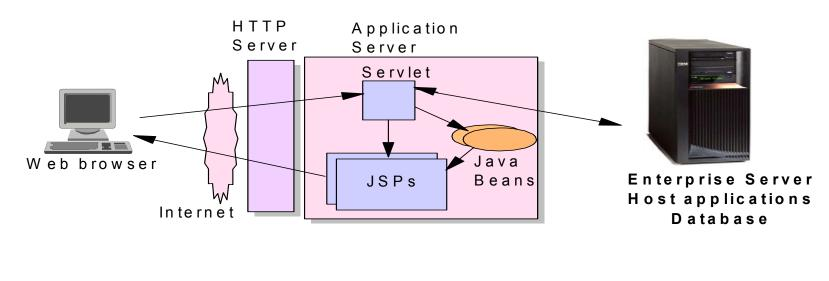
• \*\* Windows domain login (WAS authentication)

\*\* Scheduling of tasks



## **Getting Started**

# Before you start with Access for Web you must get your web application server running



Tier 1

Tier 2

Tier 3

11

# **Supported Web Application Servers**

• The System i Access for Web servlet code can be used with any of the following web application servers:

- Integrated web application server
- WebSphere® Application Server V6.1 and V6.0 – Express for i5/OS
- WebSphere Application Server V6.1 and 6.0 Base and Network Deployment
- WebSphere Application Server V5.1 -Express for iSeries
- WebSphere Application Server V5.0 -Express
- WebSphere Application Server V5.1 and 5.0 Base and Network Deployment Editions
- ASF Tomcat (V5R4 and earlier releases)

• The System i Access for Web portlet code can be used with any of the following portal servers.

- IBM Workplace Services Express V2.6
- WebSphere Portal for Multiplatforms V6.0
- WebSphere Portal for Multiplatforms V5.1.0.1
- WebSphere Portal Express for Multiplatforms V5.0.2
- WebSphere Portal Express Plus for Multiplatforms V5.0

PTFs required for latest web app server and portal support: http://www.ibm.com/systems/i/software/access/web/servicepacks.html





## Integrated Web application server

What is it? Does System i Access for Web support it?

- What is the i5/OS integrated Web application server?
  - A web application engine much like ASF Tomcat
  - Uses minimal system resources, similar to ASF Tomcat
  - Minimal effort by an Administrator to maintain
  - V5R4 is the last release i5/OS will contain ASF Tomcat
- How is it packaged?
  - 5761-DG1 and 5722-DG1 IBM HTTP Server for i5/OS
  - Integrated Web application server 7.1 is available in the DG1 group PTF
    - V5R4 SF99114 level 13 or later
    - V6R1 SF99115 level 1 or later
- System i Access for Web support
  - V5R4 and V6R1 System i Access for Web support the i5/OS integrated Web application server
  - V5R4 iSeries Access for Web can be installed and is supported on V5R4 and V5R3 i5/OS
  - V6R1 System i Access for Web can be installed and is supported on V6R1 and V5R4 i5/OS



## Integrated Web application server – V6R1 or V5R4 i5/OS

# Use V6R1 iSeries Access for Web within the V6R1 or V5R4 i5/OS integrated Web application server 7.1

- 1. Stop the Web Administration for i5/OS
  - ENDTCPSVR SERVER(\*HTTP) HTTPSVR(ADMIN)
- 2. Load/apply latest 5722-DG1 group PTF (review cover letters for any additional information)
  - V5R4 SF99114 group 13 or later
  - V6R1 SF99115 group 1 or later
- 3. Load/apply latest V6R1 iSeries Access for Web PTF
  - SI29664 or later
- 4. Follow the instructions in the doc on this page: <u>http://www.ibm.com/systems/i/software/access/web/servicepacks.html</u>

Link: "Configuring an Integrated Web Application Server Instance"

- 5. Open a browser to iSeries Access for Web using HTTP port http://<your\_system>:<your\_port>/webaccess/iWAMain
- 6. Done!



## Integrated Web application server – V5R3 i5/OS

# To use the integrated web application server on V5R3 i5/OS using V5R4 iSeries Access for Web:

- 1. Stop the Web Administration for i5/OS
  - ENDTCPSVR SERVER(\*HTTP) HTTPSVR(ADMIN)
- 2. Load/apply latest V5R3 5722-DG1 group PTF (review cover letters for any additional information)
  - V5R3 SF99099 level 15 or later
- 3. Load/apply latest V5R4 iSeries Access for Web PTF
  - SI25551 or later
- 4. Configure iSeries Access for Web
  - QSH
  - cd /QIBM/ProdData/Access/Web2/install
  - cfgaccweb2 –appsvrtype \*INTAPPSVR
- 5. Start the Web Administration for i5/OS
  - STRTCPSVR SERVER(\*HTTP) HTTPSVR(\*ADMIN)
- 6. Start preconfigured HTTP web server
  - STRTCPSVR SERVER(\*HTTP) HTTPSVR(IWADFT)
- 7. Open a browser to iSeries Access for Web using preconfigured HTTP:port
  - <u>http://<system\_name>:2020/webaccess/iWAMain</u>
- 8. Done!



~

## http://www.ibm.com/systems/i/software/websphere/

IBM Systems > System i > WebSphere Application Server WebSphere Home What's New for i5/OS About WebSphere Need directions? Features Ordering Documentation WebSphere Application Server Version 6.1 for i5/OS is announced. To find iSeries out more about the new version or any other of the supported versions -FAOs please click on the links below: **Business Solutions** Version 6.1 Samples → iSeries Developer → IBM WebSphere Application Server V6.1 for i5/OS PTFs roadmap → IBM WebSphere Application Server for Developers V6.1 for i5/OS 🔁 An Independent Performance → IBM WebSphere Application Server Network Deployment V6.1 for i5/OS Analysis of the iSeries Coexistence → IBM WebSphere Application Server – Express V6.1 for i5/OS Developer Roadmap -Updated for 2006 Migration (1.4MB) Version 6.0 Forum 🔁 The Business Benefits → IBM WebSphere Application Server V6.0 for OS/400 of iSeries Application Newsletter → IBM WebSphere Application Server for Developers V6.0 for OS/400 Modernization (183KB) Related Resources → IBM WebSphere Application Server Network Deployment V6.0 for OS/400 F⇒Get Adobe® Reader® → IBM WebSphere Application Server – Express V6.0 for OS/400 Version 5.1 Emerging Technology → IBM WebSphere Application Server V5.1 for iSeries

- → IBM WebSphere Application Server for Developers V5.1 for iSeries
  → Dynamic web site development for the pon-technical
- → IBM WebSphere Application Server Express for iSeries V5.1

### Version 5.0

- → IBM WebSphere Application Server V5.0 for iSeries
- → IBM WebSphere Application Server Network Deployment V5.0 for iSeries
- → IBM WebSphere Application Server Express for iSeries V5.0

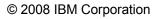


Pricing Program for IBM eServer i5 520 Systems

🔍 Local intranet

Pilot Pricing Program

business user.



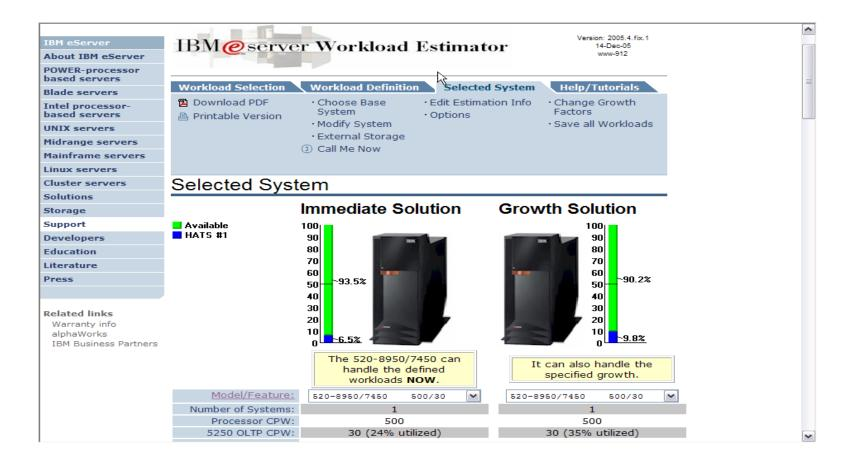
e

¥



## **Performance Considerations...**


# Use the IBM Systems Workload Estimator at http://www-912.ibm.com/wle/EstimatorServlet

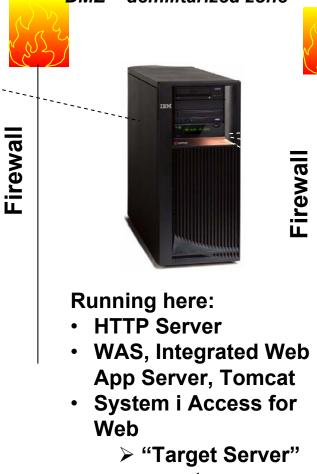





## Setting up your web application server







parameter



Your users actually access these systems



Install Access for Web (RSTLICPGM)

## Only need to set up one web application server

# **Port Requirements Comparison**

# System i Access for Windows (5722-XE1)\*

- Port 449 for Port Mapper
- Port 8476 (9476) for Sign-on
- Port 8470 (9470) for Central
- Port 8472 (9472) for Data Queues
- Port 8471 (9471) for Database
- Port 8475 (9475) for Remote Commands
- Port 8473 (9493) for Print
- Port 2001 (2010) for Web Admin
- Port 446 (448) for DDM
- Port 23 (992) for Telnet
- Port 137, 138 for NetServer
- Port 389 (636) for LDAP
- Port 5555 (5566) for Mgmt Central
- Port 53 if using DNS Server

System i Access for Web (5722-XH2)

- Port 80 (or any other port) for HTTP Server
- Port 443 (or any other port) for HTTPS Server

\*See Information APAR II12227 for detailed information



## **Get System i Access for Web running**

- Get a copy of the System i Access for Web Install & Users Guide
  - http://www.ibm.com/systems/i/software/access/web/doc.html
- Install System i Access for Web from your i5/OS stacked media.
  - RSTLICPGM Install Access for Web, 5722-XH2, into QIBM directory
- Configure and start System i Access for Web.
  - CFGACCWEB2 Configure the System i Access for Web application server
  - STRACCWEB2 Start the System i Access for Web application server.
- Set some policies to enable or limit access to various functions of Access for Web



## System i Access for Web Documentation on the Web...

V6R1

V6R1 System i Access for Web is supported on V6R1 and V5R4 i5/OS.

Connecting to System i: System i Access for Web (Information Center)	HTML PDF
System i Access for Web Single Sign-on Using WebSphere SPNEGO Support	PDF
Automating Tasks – HTTPS/SSL	PDF
Configuring an Integrated Web Application Server Instance	PDF

Back to top

#### **V5R4**

V5R4 iSeries Access for Web is supported on V5R4 and V5R3 i5/OS.



Connecting to iSeries: iSeries Access for Web (Information	HTML
Center)	PDF
URL Interfaces to V5R4 iSeries Access for Web	PDF

#### Back to top

V5R3

V5R3 iSeries Access for Web is supported on V5R3 i5/OS and V5R2

## http://www.ibm.com/systems/i/software/access/web/doc.html



## **i5/OS Software Requirements**

Product Number	r Product Name		\$	
57xx-SS1	V5R3 iSeries Access for Web: V5R2 OS/400 or V5R3 i5/OS V5R4 iSeries Access for Web: V5R3 and V5R4 i5/OS V6R1 System I Access for Web: V5R4 or V6R1 i5/OS	Base	w/HW	
57xx-SS1	i5/OS- Extended Base Directory Support	3	N/C	
57xx-SS1	i5/OS - AFP Compatibility Fonts	8	N/C	
57xx-SS1	i5/OS - Host Servers	12	N/C	
57xx-SS1	i5/OS QShell Interpreter	30	N/C	
57xx-SS1	<ul> <li>If you plan to use Secure Sockets Layer (SSL): i5/OS Digital Certificate Manager</li> <li>Cryptographic Access Provider (128-bit)</li> </ul>		N/C N/C	
57xx-DG1	IBM HTTP Server for i5/OS	Base	N/C	
57xx-JV1	Developer Kit for Java Developer Kit for Java Version 1.3 Developer Kit for Java Version 1.4 (or later: Check WebSphere doc for required version)	Base 5 6	N/C N/C N/C	
57xx-JC1	Toolbox for Java	Base	N/C	
57xx-TC1	TCP/IP Connectivity Utilities for i5/OS	Base	N/C	



## i5/OS Software Requirements (continued)

Product Number	Product Name	Option	\$
57xx-XW1	System i Access Family	Base	\$
57xx-XH2	<ul> <li>57xx-XH2</li> <li>System i Access for Web <ul> <li>Ships with 57xx-XW1 System i Access Family</li> <li>V5R3 iSeries Access for Web runs on OS/400 V5R2 and i5/OS V5R3</li> <li>V5R4 iSeries Access for Web runs on i5/OS V5R3 and V5R4</li> <li>V6R1 System i Access for Web runs on i5/OS V5R4 and V6R1</li> </ul> </li> </ul>		part of XW1
57xx-IP1	IBM Info Print Server ( <u>Optional</u> enables best PDF output: - <u>is not</u> required to view PDF output - is required for V5R3 and V5R4 "PDF Printer" support)	Base	\$



## Software Requirements (continued)

Product Number	Product Name	Option	\$
5733-W61 5733-W60 57xx-E51 5733-W51 57xx-IWE 5733-WS5 57xx-DG1 57xx-DG1 * *	One. or more, of the following web servers         • WebSphere Application Server V6.1 for i5/OS (all three editions)         • WebSphere Application Server V6.0 for OS/400 (all three editions)         • WebSphere Application Server V5.1 - Express for iSeries         • WebSphere Application Server V5.1 for iSeries (Base and ND)         • WebSphere Application Server V5.0 - Express for iSeries         • WebSphere Application Server V5.0 - Express for iSeries         • WebSphere Application Server V5.0 for iSeries (Base and ND)         • WebSphere Application Server V5.0 for iSeries (Base and ND)         • MebSphere Application Server V5.0 for iSeries (Base and ND)         • MebSphere Application Server V5.0 for iSeries (Base and ND)         • MebSphere Application Server V5.0 for iSeries (Base and ND)         • MebSphere Portal for iSeries (Express and Express Plus) V5.0.2.2         • WebSphere Portal for iSeries (Express and Express Plus) V5.0.2.2         • WebSphere Portal Enable for Multiplatforms V5.1.0.1         • WebSphere Portal V6.0         • IBM Workplace Services Express V2.5, V2.6	See documentation	

Refer to the documentation for the individual web serving environments additional requirements that may not be listed above.

- WebSphere http://www.ibm.com/servers/eserver/iseries/software/websphere/wsappserver/
- ASF Tomcat http://www.ibm.com/servers/eserver/iseries/software/http/
- Portal V5.0.2.2 http://publib.boulder.ibm.com/pvc/wp/502/smbi/en/InfoCenter/index.html
- Portal V5.1.0.1 http://publib.boulder.ibm.com/infocenter/wp51help/index.jsp
- Portal V6.0 http://publib.boulder.ibm.com/infocenter/wpdoc/v6r0/index.jsp
- Workplace V2.5 http://publib.boulder.ibm.com/infocenter/wseic/v2r5/index.jsp
- Workplace V2.6 http://publib.boulder.ibm.com/infocenter/wseic/v2r6/index.jsp



# 4 CL Commands in System i Access for Web

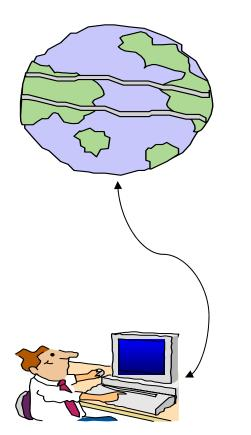
- Configure Command example when using WebSphere Application Server V5.1 - Express for iSeries
  - CFGACCWEB2 -appsvrtype \*WAS51EXP -wasinst iwa51exp -appsvr iwa51exp
- Start Command example when using WebSphere Application Server V5.1 - Express for iSeries
  - STRACCWEB2 APPSVRTYPE(\*WAS51EXP) WASINST(MYINST) APPSVR(\*DEFAULT)
- End Command example when using WebSphere Application Server V5.1 for iSeries
  - ENDACCWEB2 APPSVRTYPE(\*WAS51) WASINST(DEPTXYZ) APPSVR(\*DEFAULT)
  - Sometimes you may need to end Access for Web so you can make changes, then start it again.

## Remove Command

 The Remove System i Access for Web (RMVACCWEB2) command is used to remove the System i Access for Web configuration from a web application server



## **Users can now Connect!**



- Open browser
- Key in System i url
- Prompted for i5/OS user id and password

	Google™	Personalized Home   Sign in
Prompt	. 🗵	
j	Enter username and password for "ISeriesD.DFW.IBM.COM" at http://iseriesd.dfw.ibm.com User Name:	
	wuser	
	Password:	
	******	
	Use Password Manager to remember this password.	
	OK Cancel	



# **Different Ways to Roll Out System i Access for Web**

- Use 'out of the box'
  - Set some policies to limit what functions are accessible to your users, and give them the URL address to System i Access for Web
- Use 'out of the box', but set up predefined functions
  - You can set up preconfigured 5250 sessions that users (or groups of users) can run, can create predefined database requests for users to run, set up commands users can run, etc.
- Create your own 'window' to your system through Access for Web
  - Add company banners to screens, set up 'click and link' tasks that users can perform, set up macros to simplify user access.
- Use Access for Web with the IBM WebSphere Portal solution
  - A single unified workspace in which your employees, trading partners, and customers can easily find and use the applications and information that they need



## **Different Ways to Roll Out System i Access for Web**

- Use 'out of the box'
- Use 'out of the box', but set up predefined functions





- Create your own 'window' to your system through System i Access for Web
- Use the WebSphere Portal solution



## Home Page entry point

## Home Page = http://<myiseries>:<port>/webaccess/iWAHome

 System i Access for Web 'Home Page' out-of-the-box view

 This page is totally customizable

iSeries Access fo	or Web	USER. CMITNER 3	DYSLEIII. LY1ZVAD.KURLAND.ID	M.COM
My Home Page My Folder	Welcome to is	Series Access for	r Web	
Print Messages				Rochester information
Jobs 5250				G→ City information G→ Movies G→ Mayo Clinic
Database Files	Catting Charted			Rochester weather
Command	Getting Started My Information	My View	Related Products	(6688)
Download Customize Other	• <u>My Folder</u> • <u>Printer output</u> • <u>Display messages</u>	See <u>Customizing iSeries</u> <u>Access for Web</u> to find out how to customize the	<u>WebSphere Application</u> <u>Server for iSeries</u> WebSphere Development	B SkyCam
	Start a 5250 session     Database requests     Browse files     Dreferences	behavior and look of iSeries Access for Web. Also, find out how to	<u>Studio Client for iSeries</u> • <u>WebSphere Development</u> <u>Studio for iSeries</u>	Rochester news ↔ Post-Bulletin online ↔ KTTC
Related Links: • iSeries Access for Web	• <u>Preferences</u>	create your own home page!		Telephone directory
• iSeries Access • iSeries Navigator • iSeries Information Center	What is iSeries Access for A new generation of softwar and resources through a we	are that enables you to access y	your iSeries server information	G→ Find a business
· iSeries Resource Library	Browser Access to iSeries The Internet movement has	s Server Information s taken over, and businesses are	e quickly moving to embrace	

new technologies through e-business. Since most desktop operating systems come with

New 'look' in V5R4...



# Your Window to your System i

http://<myiseries>/webaccess/iWAHome

Customized 'window' to i5/OS

# Window is associated with i5/OS user profiles

- An administrator can create multiple different 'windows' based on user profile / group profile for different types of users.
- Can tightly control what functions a user can perform on your iSeries
- Tie in with other web applications (such as WebFacing and HATS) from here as well
- Link to other systems, not just System i



- One view and set of functions for the Accounting department
- Another view and set of functions for the Warehouse staff



## **Customized Home Page**

Customized view of the Home Page

 Could be used as 'entry' point to iSeries

 Let's drill down and look at some of this...

ddress Ethtp://iseriesd.dfw.ibm.com/w	Screensavers Cursor I	Links *
nywewsearch •	Screensavers Cursor	viania 📺 Popswatter 🖸 Games 🔹 😈 wy into
IBM. 🛫	Access for Water Supplying quality	
Services	This Week's Special	Site Support
See boat details - 5250 See boat details - HATS LE See boat details - WebFacing View available boats Order a boat		Your comments are important to us. Please let us know if you have any questions or if we can help you in any way. Address your message to user BOATHELP. <u>Send us a message</u>
Work with invoices Check messages Check system messages		If you prefer to contact us directly, use our telephone directory to lookup phone numbers and e-mail addresses.
Administrator tasks Manage incoming items	Beautifully maintained 28 foot 1978 Carver Santa Cruz	Weather Conditions
Monitor jobs Download client software	for only \$23,900. Head and galley refurbished in 2001. Only 31 hours on completely rebuilt motor. Click here to see this boat cruising the seas.	Is it a great day for boating? Check out today's forecast.
	Great Deals	Conditions as of: rive LG1 Seatcher Falls
	For those bargain conscious among you, we have a large selection of new and slightly used boats for under \$75,000. Whether you are planning on sailing in your backyard pond or navigating the mighty Mississippi we can meet your wants, needs, or desires.	Soft Maxim Barrin File Print File See Friendland Univer State Print File Univer State Print File Los Ingelas File Choenan File Ballos
	View our selection of modestly priced boats.	Pinchor eas

http://iseriesd.demos.ibm.com/webaccess/iWAHome



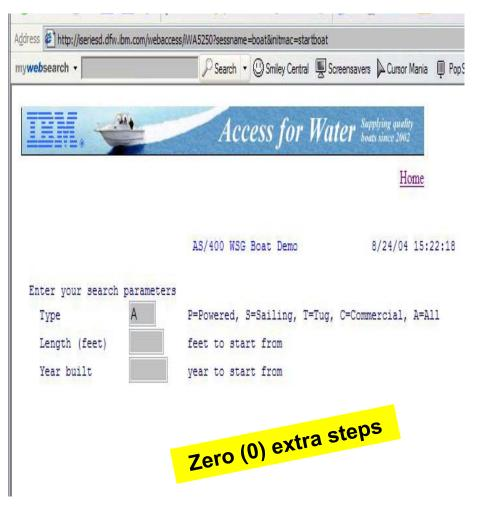
# Using 5250 emulator in System i Access for Web

The company banner, 'Access for Water' is carried forward on all screens

 Went into 'Customize → General' and pointed at file with the company .gif.

## 5250 emulator in Access for Web

- Application looks better and did no work
- Can use 5250 Bypass Signon (new in V5R4) to bypass i5/OS sign-on screen
- Can use Access for Web Macro support to start the RPG application (BOATS)





## Task Oriented – not function oriented...

B



- This takes user to 'Printer Output' – user's Spoolfile printer output
- SCS or AFP printer output is converted to PDF 'on the fly' by Access for Web to PDF
- Since it is now in .PDF format, user can print it to any network printer

Access for Water - Microsoft Internet Explorer						
Elle Edit View Favorites Iools Help Sack - O - R 2 M Search Arrorites Notedia 60 2 -						
		ack - 🕥 - 💌 📓			is 🥑 Media 🤇	8 🗟 - 👌
		bsearch -	.com/webaccess/iV	Search + (	D Smiley Central	Screensavers
		BM. 🥌		Acce	ss for W	Vater Supp
	Ser	vices	Thi	s Week's Spec	ial	
	See See View Ords Wor Chee Chee Adm Man Mon	boat details - 5250 boat details - HATS L boat details - WebFac vavailable boats r a boat k with invoices k messages k messages inistrator tasks age incoming items itor jobs ruload client software	ng Beau for c Only	tifully maintained mly \$23,900. He 31 hours on cor his boat cruising	ad and galley re npletely rebuilt	furbished in 2
Pack * 🕑 🔝 💌 🚺 🌶		s 💽 Metua 🐨 🔯			=*IP40300&drawer	1=*LETTER8
websearch -	Search + @	Smiley Central 💭 Screen	savers Cursor M	lania 🔲 PopSwatte	er 🖸 Games 🔹 🌘	My Info
36. h ∽ A & M)		<b>♦ ♦ Θ</b> 145%	• • •	- • 2 • • 🚺		
1 H Date T Invoice No. 9	oe Customer .234 Beach Street tometown, CA 12345 'hursday, June 13, 2 8876543 Aonday, July 15, 200	002	for Wal	CT - Statistica com Statistica com Statistica com Statistica		
Description		Part No.	Quantity	Price	Amount	-
Hunter 33.5		004356	Quantity	\$57,900.00	\$57,900.00	-22
Boat trailer		199234	1	\$1,800.00	\$1,800.00	-
Boat anchor		043993	1	\$1,800.00 FREE	\$1,800.00	-
		043993	1	TREE	\$0.00	-33
				Subtotal	\$59,700.00	
			87	Tax	7.00%	16
			12	TOTAL	\$63,879.00	52 



Margaret B

# E-mail PDF output

## E-mail is integrated with System i Access for Web

- Your mail server can be anywhere in your network
- Users receiving your e-mail need only an e-mail address
- User selects an option in the Printer Output screen to 'e-mail PDF output'
  - The PDF document is then included in the e-mail
  - Sender's e-mail address filled in; user only needs to address it.

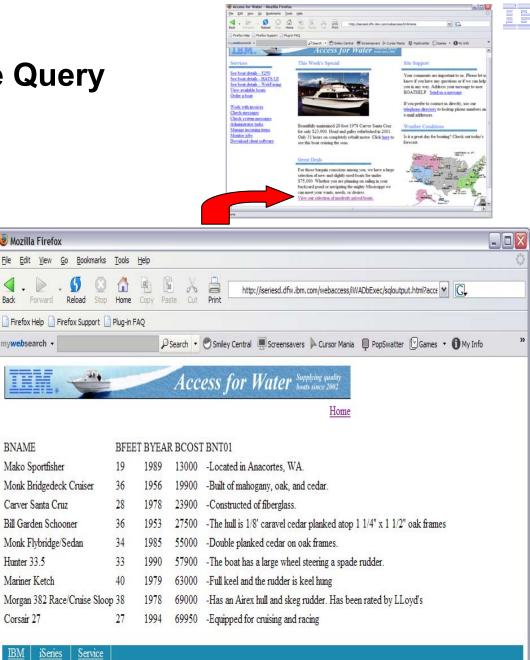
My Home Page	Convert Brinter Output to BDE			
🗈 My Folder	Convert Printer Output to PDF			
Print Printer output PDF printer output PDF printers PDF printers Internet printers Internet printer shares Printer shares Output queues	From:       cminer@us.ibm.com         To:       louie@abc.net         cc:			
Messages Jobs 5250 Database Files				
Command	Attachment: QSYSPRT.502274.CMINER.CMINER0.1.PDF			
Download Customize	Send Cancel			
Other				

То		Joe Customer					
		1234 Beach Street					
		Hometown, CA 12345					
Date		Thursday, June 13, 2002					
Invoid		9876543					
Paym	ent Due	Monday, July 15, 2002					
Descr	iption		Part No.	Quantity	Price	Amount	
	er 33.5		004356	Quantity 1	\$57,900.00	\$57,900.00	
	trailer		199234	1	\$1,800.00	\$1,800.00	
	anchor		043993	1	FREE	\$0.00	
Buat	anchor		043993	1	FREE	\$0.00	
÷					Subtotal	\$59,700.00	
				-	Tax	7.00%	
					TOTAL	\$63,879.00	
				-			

## Run an i5/OS Database Query

## Clicked on 'View our selection of moderately priced boats'

- Administrator had previously built an SQL Query using the System i Access for Web 'Database' function
- Could also have been set up to show in an .XLS or .PDF format
  - a variety of other output types as well





## Try out System i Access for Web on a demo server!

Start your browser and connect to the following web site: http://iseriesd.demos.ibm.com/webaccess/iWAHome (case sensitive)

User ID = WACUST Password = demo2pwd	This shows the basic look of System i Access for Web as we ship it. You can try various functions including working with printer output, creating database requests, etc. Click on the 5250 tab, sign onto the iSeries, then start an RPG application called BOATS and run it.
User ID = BOATADMIN Password = demo2pwd	This is an example of how a customer might design a web page for their use. You will see that an end user could start the same BOATS application by clicking on the 5250 session, or they could have used HATS to run the application. You will also see other links that would let a user work with spooled file information, work with IFS, run database requests, etc

Send email to: LLHIRSCH@us.ibm.com to reset the user profiles if either gets disabled.



## More Documentation...

Article describing how 'Access for Water' web page was built

# Go to the System i Access Family web page at:

www.ibm.com/systems/i/software/access/web/articles.html

- Find article written Jan/Feb 2003 entitled 'Build a Quick and Easy Web Site with iSeries Access for Web' (PDF version)
- Updated Oct 2006 in <u>System i News</u>
   'Tailor iSeries Access for Web'

#### Weber on CA/400

#### Weber on CA/400

 Who set II bene it? (Secles manages and dealtop administrators who want to Web-enable their (Secles applications.)

 What you'll learn: Weber's step-by-step acticle details how shope can use 18 steps Acress for the Web to provide box was based access to 18 steps applications and data. Because Sector Access for Web to implemented as next (Jawa secules that un on the 18 steps encode, only a box was the sequited on the direct.

 Bottom II not E your therite encode to part of your company's Internet, you can use thethe Armee for Web to groutde a mese to your resources for others within your company. If your thether encode to part of the Internet, you can be thether Armee for Web to provide access to your resources for your autometer and supplets. In the case, you had need to provide your custometers and supplets with a user profile to accesse your thether encodes and data to a borowerde have Web, filteries shops to extend that heat applications and data to a borowerde haved environment and give both users and business proteins access over the Web.

# Wild a quick and easy Web site with iSeries Access for Web

Yas one build a quick and every Web else for your company with the customization support of identic Access for Web. Too Byon programming is exquired. You simply cannot HDAU files and set configuration options. In this wide, Idenconstrate this applicitly by carefung Web elses coefficients. This information is becaused on the functionality available with the VSR2 releases of identic provides a because interface to identic second and the DR2 values for the second Part interfaced by IBAU in Supermote 2000, it provides a because interface to identice seconds, such as DR2 UDE, printee output, and OR4 400 CL commandes.



op ment beam.

mbody. She have had a wast sty of colors on the DC Support, Client Access, and Rivelse Access products. Here focus have been on programming interfaces. Jan at is accessing a member of the Riverse Accession White devel-

#### Home page and template files

Review Access Ex Web ships a default home page. This page is displayed when you access the home page UKU http://appendix/web/access/WKU/ans. The default home page is started in the Review Integrated Bit system in the following loadbar: /QEBA/Face/Date/Access/WKU/html/Accessmentations/ /QEBA/Face/Date/Access/WKU/html/Accessmentations/

iSeries Access for Web also ships a default template file. The template file antains the FIDML source displayed at the top and bottom of each filesies Access for Web around page. The location of the default template file is /QIEM/Prod Data/Access/Web2/html/web access.html. The 3% values in the template file are applacement tags. We will discuss these lates in the statist.

First of all, we need to carete a customized home page and a customized template file. We do not want to modify as update the fileunder /QEM2/Prod Date eince this discatory teer is intended only for product files. Instead, we carete a new discatory remed (boota/homepage and phone cus file in it. Our customized homepage-containe linke to view and coder bicate. Our customized template file contained homopany's lago. We discased a bis of the file contents lister in the statist.



#### **Different Ways to Rollout Access for Web**

Use 'out of the box'



 Use 'out of the box', but set up predefined functions

- Create your own 'window' to your system through Access for Web
- Use the WebSphere Portal solution





#### System i Access for Web has many entry points

'URL Interfaces to System i Access for Web' manual available on the web

- Can enter at many different pages
- Can use navigation bar to move from function to function

#### http://<myiseries>/webaccess/iWA5250

My Home Page	iSeries Access for Web
🗈 My Folder	
Print	Welcome to iSeries Access for Web, the lightweight, browser-based access to your iSeries
Messages	server.
Jobs	• · · · · · ·
5250	Pure Java serviet based access
Database	iSeries Access for Web is a set of servlets that run on iSeries servers as extensions to the HTTP
Files	server. The servlets provide access to databases, files, print queues, printer output, and
Command	messages contained on the iSeries server.
Download	Industry standard protocol
Customize	Industry standard protocol
Other	iSeries Access for Web uses the industry standard HTTP and HTTPS protocols instead of proprietary TCP/IP ports and protocols. Firewall issues are much more manageable as a result.

#### http://<myiseries>/webaccess/iWAMain

iSeries Access for W	Veb	User	cminer System: iSer	iesD.DFW.IBM.C
Hone Pa     My Folder     Print     Messages     Jobs     S250     -Active sessions     -Start session     Database     Files     Command     Download     Customize     Other	User Password	Subs Displa	am: ystem: yy:	ISERIESD QINTER QPADEVDO18
Related Links: • Series Access for Web • iSeries Access	IBM s business or for pu	must only be used for rposes authorized by IBI (C) COPYRIC		
iSeries Navigator 37     iSeries Information				6,53
	Attention	Refresh Screen	Field Exit	Page Up
Center				

#### http://<myiseries>/webaccess/iWASpool

My Home Page	Printe	er O	utput f	or CN	IINE	R				
🖃 My Folder			•				N			
Print	ia 🗠 a 🛛 [:	L] ⊢ I	⊳ ⊨ Q				3			
Printer output										
PDF printer output	File	User	Creation Date/Time	Pages Per Conv	Conies	Status	Action 😧	User	Job Name	
Printers	OSYSPRT	Dutu	12/15/05	1		Ready			CMINERO	
PDF printers	20101111		4:31 PM	-	-			0	Childento	
Internet printers	QSYSPRT		12/15/05	1	1	Ready	🗋 🛍 🔁	CMINER	CMINER0	
Internet printer     shares			4:31 PM							
· Printer shares	QSYSPRT		12/15/05 4:32 PM	1	1	Ready	🗋 🗂 🖾	CMINER	CMINER0	
· Output queues	OSYSPRT		12/15/05	1	1	Ready	🗅 🖻 🎮	CMINER	CMINERO	
Messages	QUIDIN		4:39 PM	-	-	needdy		Children	CIVILITERIO	
Jobs	QSYSPRT		12/15/05	1	1	Ready	🗀 🛍 🖾	CMINER	CMINERO	
5250			4:41 PM							
Database	QPRINT		12/15/05 4:48 PM	1	1	Ready	🗅 🖻 💌	CMINER	QIWAPDFSTR	
Files	OPRINT		12/15/05	1	1	Ready		CMINER	OIWAPDESTR	
Command			4:50 PM	-	-	,,,,,,,,,,,,,,,,,,,,,,,,,,,,,,,,,,,,,,,				
Download	QPRINT		12/15/05	1	1	Ready	🗅 🖿 🔳	CMINER	QIWAPDFSTR	
Customize			4:52 PM							
Other	QPRINT		12/15/05 4:57 PM	1	1	Ready	🗋 🖿 🔳	CMINER	QIWAPDFSTR	



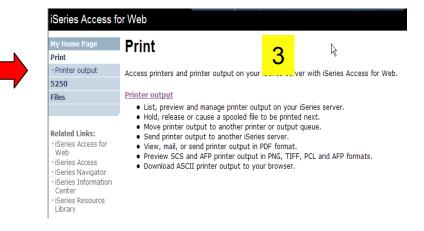
#### Reduce functions you give to users



# Reduce tabs that get displayed

# Reduce options under tabs

My Home Page	Print
Print	
• Printer output	Access printers and printer output on your iSeries server with iSeries Access for Web.
PDF printer output	······································
Printers	Printer output
PDF printers	<ul> <li>List, preview and manage printer output on your iSeries server.</li> </ul>
<ul> <li>Internet printers</li> </ul>	<ul> <li>Hold, release or cause a spooled file to be printed next.</li> <li>Move printer output to another printer or output queue.</li> </ul>
Internet printer	<ul> <li>Move printer output to another printer or output queue.</li> <li>Send printer output to another iSeries server.</li> </ul>
shares	<ul> <li>View, mail, or send printer output in PDF format.</li> </ul>
<ul> <li>Printer shares</li> </ul>	<ul> <li>Preview SCS and AFP printer output in PNG, TIFF, PCL and AFP formats.</li> </ul>
Output queues	<ul> <li>Download ASCII printer output to your browser.</li> </ul>
5250	PDF printer output
Files	List, view and manage PDF printer output on your iSeries server.
	Mail and save PDF printer output.
Related Links:	Printers
· iSeries Access for	<ul> <li>List and manage printers on your iSeries server.</li> </ul>
· iSeries Access	View printer and status information.
iSeries Navigator	<ul> <li>Vary on and vary off the printer device.</li> <li>List, preview and manage printer output for a printer from the printer list.</li> </ul>
<ul> <li>iSeries Information</li> </ul>	<ul> <li>View and answer messages waiting on the writer job.</li> </ul>
Center • iSeries Resource Library	<ul> <li>Manage the writer job associated with the printer using hold, release, start and stop functions.</li> </ul>
	functions. PDF printers



# **Printer Output - Spoolfile**

- 1. Print Tab
  - User only has one option available, i.e. 'Printer output'
- 2. Default look of 'Printer Output'
- 3. Customized look of 'Printer Output' for signed on user
  - Removed many of the columns of printer output
  - Reordered list
  - Removed several end user actions

iSeries Access fo	or Web			User:	cminer1	. :				_
My Home Page	Print								1	
Print							N			
Printer output	Access printer	rs and printe	r output or	n your iSerie	s serve	with iSeri	es Accèss fo	r Web.		
5250										
Files	Printer outpu									
Related Links: · Series Access for Web · Series Access · Series Navigator · Series Information Center · Series Resource Library	<ul> <li>Hold, rel</li> <li>Move pr</li> <li>Send pri</li> <li>View, m</li> <li>Preview</li> </ul>	eview and ma elease or cau rinter output rinter output nail, or send µ ( SCS and AF ad ASCII prin	se a spoole to another to another printer outp P printer o	ed file to be r printer or o r iSeries serv put in PDF fo output in PNG	printed output q ver. ormat. G, TIFF,	next. ueue.				
IBM   iSeries   Se	ervice									
iSeries Access fo	or Web			U	ser: cm	iner Sys	stem: <b>Fh15</b>	OAB.KCHL	AND.1BM.COM	
My Home Page	Printe	r Out	put f	or cm	ine	r				
My Folder  Print	H		-					14		
Printer output     PDF printer output	File	User Cre	eation	Pages				-		Job
Printers	Name QSYSPRT	Data Data 12/1	e/Time   L5/05	Per Copy		s Status 1 Ready			B CMINERO	Numt 50227
PDF printers     Internet printers	QSYSPRT		L PM 15/05	1		1 Ready			R CMINERO	50227
<ul> <li>Internet printer shares</li> </ul>	QSYSPRT	4:31	LPM	1		1 Ready			R CMINERO	50227
Printer shares     Output queues	QSYSPRT	4:32	L5/05 2 PM L5/05	1		1 Ready			R CMINERO	50227
Messages		4:39	9 PM			· · · ·				
Jobs 5250	QSYSPRT	4:41	L5/05 L PM	1		I Ready			R CMINERO	50227
Database	QPRINT	12/1 4:48	15/05 3 PM	1		1 Ready			R QIWAPDESTR	
Files Command	QPRINT	4:50	15/05 PM	1		1 Ready	🗅 🛍	CMINE	R QIWAPDFSTR	5022
Download	QPRINT	12/1	15/05 2 PM	1		1 Ready	🗅 🛍	CMINE	R QIWAPDESTR	5022
Customize Other	QPRINT	12/1	L5/05 7 PM	1		1 Ready	🗅 🖻		R QIWAPDFSTR	5022
<1		4:57	PM							
				030	- GHIIIG	11 0100		UNGILAN	DIDNICOFI	
Series Access for	Web									
Denes Access for										
Identes Access for										
	Drintar (	Autou	t for	omine	vr4					
My Home Page	Printer	Outpu	t for	cmine	er1					
My Home Page	Printer	Outpu	t for	cmine	er1		A			
My Home Page Print	Printer (	•	t for	cmine	er1		ß			
My Home Page Print • Printer output		•	t for	cmine	er1		ß			
My Home Page Print • Printer output 5250		) ⊮ ⊮ Q				Per Cop		Priority	Action <b>2</b>	
My Home Page Print • Printer output 5250 Files	≪∢ ([1])	> >> Name C	Creation D	Date/Time					Action 2	
My Home Page Print Printer output 5250 Files	≪≪ (1) → File Name Jo	> >> >> ∩ Db Name C MINER10 1	Creation D 2/16/05 6	D <b>ate/Time</b> i:23 PM			y User	5 [	🗋 🖻 🗖	
My Home Page Print • Printer output 5250 Files	<ul> <li>✓ ✓ [1] →</li> <li>File Name Jo</li> <li>QPJOBLOG CN</li> <li>QPJOBLOG CN</li> </ul>	b Name C MINER10 1 MINER13 1	C <b>reation D</b> 2/16/05 6 2/16/05 1	Date/Time :23 PM 0:23 PM			y User 2 CMINER1 2 CMINER1	5 [		
My Home Page Print Printer output 5250 Files Related Links:	File Name Jo QPJOBLOG CM QPJOBLOG CM QSYSPRT CM	b Name C MINER10 1 MINER13 1 MINER10 1	2/16/05 1 2/19/05 1 2/19/05 1	Date/Time 5:23 PM 0:23 PM 0:33 AM			y User 2 CMINER1 2 CMINER1 1 CMINER1	5 [ 5 [ 5 ]	] ? ¤ ] ? ¤	
My Home Page Print Printer output 5250 Files Related Links: iSeries Access for	File Name Jo QPJOBLOG CM QPJOBLOG CM QSYSPRT CM	b Name C MINER10 1 MINER13 1	2/16/05 1 2/19/05 1 2/19/05 1	Date/Time 5:23 PM 0:23 PM 0:33 AM			y User 2 CMINER1 2 CMINER1	5 [ 5 [ 5 ]		
My Home Page Print Printer output 5250 Files  Related Links: ViSeries Access for Web	File Name Jo QPJOBLOG CM QPJOBLOG CM QSYSPRT CM QSYSPRT CM	b Name C MINER10 1 MINER13 1 MINER10 1	Creation D 2/16/05 6 2/16/05 1 2/19/05 1 2/19/05 1	Date/Time :23 PM 0:23 PM 0:33 AM 0:33 AM			y User 2 CMINER1 2 CMINER1 1 CMINER1	5 ( 5 ( 5 ( 5 (	] ? ¤ ] ? ¤	

Center



## **Run Pre-configured 5250 Sessions**

You want to limit users to only starting 5250 sessions that you have preconfigured

- You have removed user's ability to configure a session
- User selects 'Configured Sessions'
  - Only one listed, only action user can perform is to 'start' it
- User clicks on Start

My Home Page
Print
5250
<ul> <li>Active sessions</li> </ul>
<ul> <li>Configured sessions</li> </ul>
<ul> <li>Start session</li> </ul>
Files



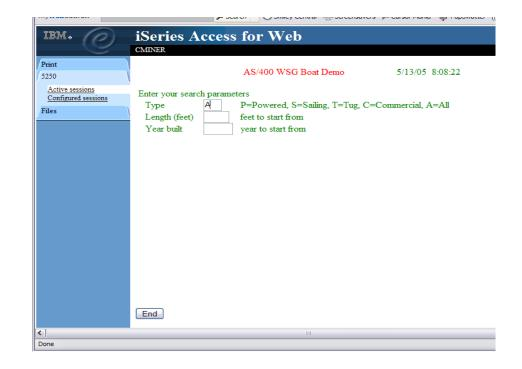
My Home Page Print	Configure	d Sessions		ß		
• Active sessions	Session	Server	Action 😧	Shortcut	Created By	Access
Configured sessions	Shortcut to	LP126AB.RCHLAND.IBM.COM			CMINER	cminer1
Files	Inventory System					



### User can run 5250 application

# User is placed in this application

- The session could be configured to include a macro to put the user directly into a specific application on the System i
  - Or on a menu screen
- Use CHGUSRPRF, LMTCPB=Yes to remove command line from user's screen



43

# Change look of 5250 session

- 1. Default 'web' look
- 2. Changed colors, added keypad at side, changed buttons at bottom to words
- 3. Removed navigation bar, put keypad on top
- 4. Selected 'traditional' view, removed navigation bar



4

F13=Information Assistant

iSeries Access for Web

CMINER

F3=Exit

F23=Set initial menu

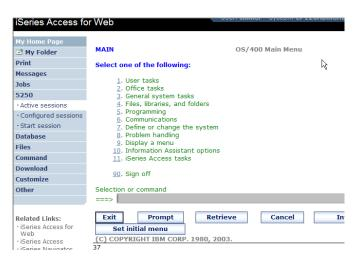
F4=Prompt

IBM CORP. 1980, 2002

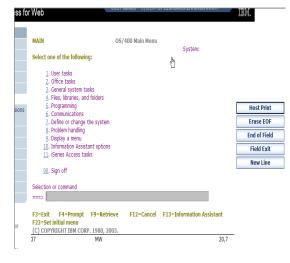
F9=Retrieve

F12=Cancel

1











#### Work with Files in the IFS

- Navigate and browse the directories located on your iSeries server integrated file system
  - Don't need to map drives
  - Don't need to know directory structures

iSeries Access f	Dr Web User: cminer1 System: RCHLAND.IBM.COM
My Home Page Print	Files
5250	Access files on your iSeries server with iSeries Access for Web.
Files	
Browse files      Related Links:         iSeries Access for         Web         iSeries Access         iSeries Navigator         iSeries Information         Center	<ul> <li>Browse files</li> <li>Navigate and browse the directories located on your iSeries server integrated file system.</li> <li>View, upload, and download files.</li> <li>Copy and mail files.</li> <li>Rename and delete files and directories.</li> <li>Zip and unzip files and directories.</li> <li>Edit authorities and change ownership of objects in the integrated file system.</li> </ul>

- View, upload, and download files
- Copy and mail files
- Rename and delete files and directories
- Zip and unzip files and directories
- Edit authorities and change ownership of objects in the integrated file system



#### **Browse Files - 'Filtered View'**

When I click on 'Browse Files', I see only a directory called 'cminer1' and its content

 Because the administrator set a 'Default Directory' policy for me

#### Actions I can perform:

- Subdirectories: Create new ones, Rename, Work with
- Files: Copy, Rename, Delete, Mail, Work with (ie, Zip, Unzip, etc)

My Home Page	Directory Contents /CMINER	1	Ν		
Print			R		
5250	Copy Files to Server				
Files	Copy files to the current directory.				
• Browse files	Create Directory				
	Create a subdirectory in the current directory.				
• iSeries Access for	Found 0 directories. Found 4 files with a total size of 1	3,928,795 by	ytes.		
Web		-1			
<ul> <li>iSeries Access</li> <li>iSeries Navigator</li> </ul>	<u>Name</u> •	<u>Size</u> (bytes)	<u> </u>	Modified	Action 😧
· iSeries Information Center	AMP23 Use iSeries Access for iSeries Database Access.ppt	12799488	File	12/19/05 11:32:18 AM	ù C L Î &
· iSeries Resource Library	ASJ 2005 NovDec A new beta is out for iSeries Access for Web.doc	873472	File	12/19/05 11:29:19 AM	b 6 <u>p</u> î 6
Library		158208	File	12/19/05 11:30:36	
Library	ISN 2005 Dec Cool Tips about iSeries Access.doc			AM	

V



## **Different Ways to Rollout System i Access for Web**

- Use 'out of the box'
- Use 'out of the box', but set up predefined functions
- Create your own 'window' to your system through Access for Web







#### Portal Solutions – the next wave in technology

For most organizations, the decision to invest in an enterprise portal is not a question of "if," but "when"?

(Craig Roth, VP META Group, 6/3/03)





#### Portal built on i5/OS

Welcome       My Work       My Finances       My Newsroom       My iSeries       My Faye         IBM.       My Page       My Vertical News       Image: Control of the spain of	WebSphere Portal		Му	Portal Administration A	
WebSphere Portal catalog       WebSphere Portal Zone         WebSphere Portal Zone       U.S. releases some Saddam-era detainees         WebSphere Portal Zone       Secretary of State defends NSA spying         WebSphere Portal Conduct documentation       U.S. releases over Bush's wiretaps         WebSphere Portal Conduct       U.S. releases Soure Soure Bush's wiretaps         WebSphere Portal Conduct       Secretary of State defends NSA spying         Wret WebSphere Portal Offerings       Time honors three who live to give         Wret Ke & Economy News       Secretary of State defends NSA spying         Wret Ke & Economy News       Tokyo, Japan       36°		My Newsroom   My iSerie		N	
Welcome to WebSphere Portal version 5.0-15 islamists are arrested in Spain A handcuffed suspect is led away by members of the Spanish Police following a raid against suspected members of a radicaIBM83.480.110.1To rearrange portlets on this page, click the Show tools icon. This action produces tools that allow you to arrange and remove portlets. Click Edit page to add new portlets or change page layout15 islamists are arrested in Spain A handcuffed suspect is led away by members of the Spanish Police following a raid against suspected members of a radica18 MarketWatch, Inc. 2005 Intraday data provided by Company.To create a page, click New page.• 'Iraq al-Qaeda link' - 15 Islamists are arrested in Spain• 'Iraq al-Qaeda link'' - 15 Islamists are arrested in Spain• 'Iraq al-Qaeda link'' - 15 Islamists are arrested in Spain• 'Iraq al-Qaeda link'' - 15 Islamists are arrested in Spain* WebSphere Portal Lone * WebSphere Portal catalog• 'Iraq al-Qaeda link'' - 15 Islamists are arrested in Spain• 'Iraq al-Qaeda link'' - 15 Islamists are arrested in Spain* WebSphere Portal catalog• U.S. releases some Saddam- era detainees• Israel's Sharon suffers minor stroke Baghdad hospital car bomb kills twoMonday, December 19, 2005 5:18:00 PM CWebSphere Portal orduct documentation• U.S. releases sover Bush's wiretaps • Secretary of State defends NSA spying • Time honors three who live to give • NYC transit strike begins Market & Economy News• Market & Economy NewsMonday, December 19, 2005 5:18:00 PM C* Morket Watch, Inc. 2005 • U.S. releases sover Bush's wiretaps • Secretary of State de	IBM.	My Vertical News	<i>t l</i> ? - 🗆	My Stocks	¥ 1 ?
Bookmarks ? - □   WebSphere Portal home   WebSphere Portal Zone   WebSphere Portal Zone   WebSphere Portal catalog   WebSphere Portal catalog   WebSphere Portal product   documentation   WebSphere Portal support   WebSphere Portal offerings   About WebSphere Portal - □ <td>5.0 To rearrange portlets on this page, click the <b>Show tools</b> icon. This action produces tools that allow you to arrange and remove portlets. Click <b>Edit page</b> to add new portlets or change page layout.</td> <td>World News (include • "Iraq al-Qaeda link"</td> <td>15 Islamists are rested in Spain handcuffed suspect led away by embers of the banish Police llowing a raid against ispected members of radica s photo)</td> <td>▲ IBM 8     ◆ \$COMPO 2,23     ▲ \$DJI 10,90     ◆ \$SPX 1,26     Data delayed at lease     Get Quote     NatedWatch © Market     Intraday data prov</td> <td>33.48 0.11 0.1 35.15 -17.33 -0.7 30.56 24.97 0.2 33.98 -3.34 -0.2 t 20 minutes. Symbol Looku atWatch, Inc. 2005 vided by ComStock, a</td>	5.0 To rearrange portlets on this page, click the <b>Show tools</b> icon. This action produces tools that allow you to arrange and remove portlets. Click <b>Edit page</b> to add new portlets or change page layout.	World News (include • "Iraq al-Qaeda link"	15 Islamists are rested in Spain handcuffed suspect led away by embers of the banish Police llowing a raid against ispected members of radica s photo)	▲ IBM 8     ◆ \$COMPO 2,23     ▲ \$DJI 10,90     ◆ \$SPX 1,26     Data delayed at lease     Get Quote     NatedWatch © Market     Intraday data prov	33.48 0.11 0.1 35.15 -17.33 -0.7 30.56 24.97 0.2 33.98 -3.34 -0.2 t 20 minutes. Symbol Looku atWatch, Inc. 2005 vided by ComStock, a
WebSphere Portal home <ul> <li>Israel's Sharon suffers minor stroke</li> <li>Baghdad hospital car bomb kills two</li> </ul> Monday, December 19, 2005 5:18:00 PM C             WebSphere Portal Zone              Israel's Sharon suffers minor stroke               Baghdad hospital car bomb kills two               Raleigh, North Carolina               48°            WebSphere Portal catalog              Unrest in Congress over Bush's wiretaps               Stuttgart, Germany             Snow               30°             24°/            WebSphere Portal offerings              Time honors three who live to give               Beijing (Peking), China             Partly Cloudy               23°            About WebSphere Portal               NYC transit strike begins               Market & Economy News               Tokyo, Japan             Clear               31°/	191 19		Saddam-era	,	
Late choppers get herefit of hargains	<ul> <li>WebSphere Portal home</li> <li>WebSphere Portal Zone</li> <li>WebSphere Portal catalog</li> <li>WebSphere Portal product documentation</li> <li>WebSphere Portal support</li> <li>WebSphere Portal offerings</li> </ul>	<ul> <li>Israel's Sharon suffe</li> <li>Baghdad hospital ca</li> <li>US News (includes pl</li> <li>Unrest in Congress of</li> <li>Secretary of State</li> <li>Time honors three void the strike booms</li> <li>NYC transit strike booms</li> <li>Market &amp; Economy Notes</li> </ul>	ar bomb kills two hoto) over Bush's wiretaps defends NSA spying who live to give egins lews	Raleigh, Nor Partly SunnyStuttgart, Ge SnowSnowSinceBeijing (Pek Partly Cloudy Tokyo, Japa	th Carolina       48°         24°/         ermany       30°         24°/         ing), China       23°         17°/       17°/         n       36°



#### System i Access for Web Portlets on System i Portal

WebSphere Portal	My Portal Administration & Edit my profile ? Log out	^
	New Page Edit Page Assign Permissions	
Welcome My Work My Finances My M	Vewsruom My iSeries 🖌 🖌 My Favorites 🗸	
◆ 5250 IFrame Portlets Files Print	Database Command	
iSeries 5250 Session / / / ? - 🗆	Welcome – 🗖	
Start Session         Server         Server:       x1519p4.rchland.ibm.com         Port:       23         Code page:       37         Display HTML data in fields         Workstation ID         Image: Use user ID         Specify workstation ID         Avoid duplicates for this user         Avoid duplicates with other users	<ul> <li>Welcome to the iSeries Access portlets - specifically developed for iSeries Access customers. These portlets allow you to access information on your iSeries servers through a Web browser.</li> <li>iSeries Access portlets include the following: <ul> <li>5250 portlet</li> <li>Run commands and access full-screen 5250 character-based applications.</li> </ul> </li> <li>IFrame portlet <ul> <li>Access any of the iSeries Access for Web servlets using the IFrame portlet.</li> </ul> </li> <li>Integrated file system (IFS) browsing portlets <ul> <li>Browse the iSeries integrated file system.</li> <li>View, edit, upload and download files.</li> </ul> </li> <li>Printers, printer output, and output queues portlets <ul> <li>View printer status, start and stop the writer job associated with a</li> </ul> </li> </ul>	111
Start Session	<ul> <li>printer.</li> <li>Hold, release, print, delete and view printer output files.</li> <li>Move printer output files to another output queue or printer.</li> <li>Hold and release output queues.</li> <li>Database tables and SQL portlets <ul> <li>View database tables, add and update records.</li> <li>View query results, customize format of results.</li> <li>Run SQL statements dynamically.</li> </ul> </li> <li>Commands portlets <ul> <li>Run CL commands.</li> </ul> </li> <li>The iSeries Access portlets are included with iSeries Access for Web. The iSeries Access for Web product is part of the iSeries Access for Web, and the iSeries Access</li> </ul>	~



## Portlet Support added to System i Access for Web

V6R1	V5R4	V5R3 PTF SI11914 (May 2004)	V5R3 (Jan 2004)
<ul> <li>New portal application: "Standard portal application"         <ul> <li>Written to the Java Specification Requests (JSR) 168 Portlet Specification</li> <li>Strategic System i Access for Web portal offering</li> </ul> </li> </ul>	<ul> <li>Single Sign-on (SSO)         <ul> <li>Via WAS Security model</li> <li>5250 Bypass signon option</li> </ul> </li> <li>Database         <ul> <li>OpenOffice spreadsheet format (.ods)</li> <li>iSeries SQL Requests</li> <li>Viewer to look at iSeries SQL results</li> </ul> </li> <li>Files         <ul> <li>Zip function to zip files in IFS</li> </ul> </li> </ul>	<ul> <li>File</li> <li>Print</li> <li>Database</li> <li>Command</li> <li>Credentials</li> <li>Related Links</li> </ul>	<ul> <li>5250</li> <li>iFrame</li> <li>Welcome</li> </ul>
<ul> <li>Original portlets, "IBM portal application," are still available</li> </ul>	<ul> <li>iSeries Credentials         <ul> <li>Users can change i5/OS password via System i Access for Web, and it will additionally update currently defined credentials with the new password value.</li> </ul> </li> </ul>		50



## **Different Ways to Rollout Access for Web**

- Use 'out of the box'
- Use 'out of the box', but set up predefined functions

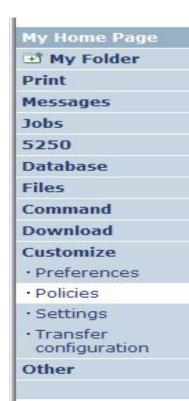




Use the WebSphere Portal solution



#### **Control user access to functions**



- 1. How do I keep my users from using all these functions?
- 2. How do I set up the environment for my users?
- 3. Should I let my users set have some individual screen settings for some functions?

You need \*SECADM authority to customize profiles



## System i Access for Web uses i5/OS User Profiles

When an System i Access for Web user attempts to access any function on the iSeries, the following sequence of checks are made to authenticate user access:

- User profile
- Group profile(s)
- \*PUBLIC profile

\*PUBLIC profile is the set of default policy settings shipped with Access for Web

• The defaults allow most functions to be available to all users

The settings in these policies indicate what functions within System i Access for Web, a user can attempt to use.

- For Example: Let's say you give users full access to the 'Database' tab.
- You have Object Level authority set up on your data
- When a user attempts to use one of the System i Access for Web Database GUIs to get at the database information, the user will get an i5/OS message indicating they are not authorized to access data



#### Customize $\rightarrow$ Policies

# Policies are used to control access to System i Access for Web functions

#### For example:

- A Files access policy can be set to Deny or restrict a user or group from accessing the file function.
- Policies are saved and associated with the appropriate iSeries user or group profile.
- Each 'Category' expands for granular control

My Home Page	Polic	cies		
📑 My Folder		bico		
Print	Profile:	CMINER1		
Messages				
Jobs	Action	Category	Description	Access
5250	1	5250	5250 user interface custom settings.	Allowed
Database	1	Command	Run batch command custom settings.	Allowed
Files	1	Customize	Preferences and policy administration custom settings.	Allowed
Command		Database	Database tables, requests, and run SQL custom settings.	Allowed
Download Customize		Database connections	Create and edit database connection definitions.	Allowed
• Preferences	1	Download	Download packages custom settings.	Allowed
Policies	1	Files	Integrated file system and file share custom settings.	Allowed
• Settings		General	Page layout, language and character set custom settings.	Allowed
• Transfer	1	Jobs	Work with jobs custom settings.	Allowed
configuration	1	Mail	Send mail custom settings.	Allowed
Other		Messages	Display messages, send messages, and message queue custom settings.	Allowed
	1	My Folder	My Folder custom settings.	Allowed
Related Links: • iSeries Access for Web	I	Print	Printer output, printers, printer shares and output queue custom settings.	Allowed
· iSeries Access		Sametime	Lotus Sametime custom settings.	Allowed
<ul> <li>iSeries Navigator</li> <li>iSeries Information</li> </ul>	1	Other	Change password and other miscellaneous custom settings.	Allowed

### Policies - customize for all users at once

One alternative...

# Use the \*PUBLIC group profile and set policies for all users

- 'Deny' functions for all users in a single step
- Then 'Allow' specific users access to functions via their User or Group profiles

#### **Problem:**

You're locked out too, until you go in and "Allow" functions to yourself



iSeries Access	for Web		User: cminer System: RCHLAND.IBM.COM	
My Home Page	Poli	nias		
🗄 My Folder	1 011			
Print	Profile	*PUBLIC		
Messages	Tronici	TUDEIC		
Jobs	Action	Category	Description	Access
5250		5250	5250 user interface custom settings.	Allowed
Database		Command	Run batch command custom settings.	Allowed
iles	1	Customize	Preferences and policy administration custom settings.	Allowed
Command	1	Database	Database tables, requests, and run SQL custom settings.	Allowed
Download Customize		Database connections	Create and edit database connection definitions.	Allowed
• Preferences	1	Download	Download packages custom settings.	Allowed
Policies	1	Files	Integrated file system and file share custom settings.	Allowed
Settings	1	General	Page layout, language and character set custom settings.	Allowed
Transfer	1	Jobs	Work with jobs custom settings.	Allowed
configuration		Mail	Send mail custom settings.	Allowed
Other		Messages	Display messages, send messages, and message queue custom settings.	Allowed
	1	My Folder	My Folder custom settings.	Allowed
Related Links: • iSeries Access for Web		Print	Printer output, printers, printer shares and output queue custom settings.	Allowed
· iSeries Access	/	Sametime	Lotus Sametime custom settings.	Allowed
<ul> <li>iSeries Navigator</li> <li>iSeries Information</li> </ul>	1	Other	Change password and other miscellaneous custom settings.	Allowed



# Example: Set Policy to Default to Specific Directory in IFS

**Edit Policies - Files** 

Set a 'Default **Directory' for:** 

\*PUBLIC

 Groups of users

#### Specific user

In this example, I went into CMINER1 profile, and set policy to show only the 'CMINER1' directory to this user...

C	2008	IBM	Corporation
---	------	-----	-------------

± My Folder					
Print	Profile: CMINER1				
Messages	No. of the second se				
Jobs	Policy	Derived From 😡	Action 😧		Setting
5250	Files access	Shipped default	Use current setting	✓ Allow ✓	
Database	Files tab	Shipped default	Use current setting	✓ Show ✓	
Files	Display directory	Shipped default	Use current setting	V No V	
Command	contents in new		Use current secting		
Download	window				
Customize	Enable sort links	Shipped default	Use current setting	Yes Y	
• Preferences	for directory contents				
Policies	Display directory	Shipped default	Use current setting	Yes Y	
• Settings	contents statistics		ose current secting	165 4	
Transfer     configuration	Browse files	Profile setting	Use current setting	✓ Allow ✓	
Other	Copy files to server	Shipped default	Use current setting	✓ Allow ✓	
	Copy files from server	Shipped default	Use current setting	✓ Allow ✓	
· iSerie Web	Default directory	Profile setting	Use current setting	<ul><li>✓ /cminer1</li></ul>	
• iSeries Access • iSeries Navigator • iSeries Information	Display subdirectory contents	Shipped default	Use current setting	✓ Allow ✓	
Center • iSeries Resource Library	Display parent directory contents	Shipped default	Use current setting	✓ Allow ✓	
	Display default	Shipped default	Use current setting	V Deny V	







## System i Access for Web 5250 Interface

Runs as an interactive job

 Only function in System i Access for Web that is interactive

TN5250 port

 Only function in System i Access for Web that uses TN5250 port

My Home Page	MAIN	i5/05 Main Men	u		
🗋 My Folder		,	System	: LP016AB	
Print	Select one of the following	ng:			
Messages	<u>1</u> . User tasks				
Jobs	<ol> <li>Office tasks</li> <li>General system ta</li> </ol>	sks			
5250	4. Files, libraries, and				
Active sessions	<ol> <li>Programming</li> <li>Communications</li> </ol>				
Configured sessions	7. Define or change t	the system			
Start session	<ol> <li>8. Problem handling</li> <li>9. Display a menu</li> </ol>				
Database	10. Information Assis				
Files	11. iSeries Access tas	sks			
Command	<u>90</u> . Sign off				
Download	Selection or command				
Customize	===>				
Other	Exit Prompt Set initial menu (C) COPYRIGHT IBM CORF	Retrieve         Cancel           P. 1980, 2005.	Information /	Assistant	
Related Links:	37			20,7	
<ul> <li>iSeries Access for Web</li> <li>iSeries Access</li> </ul>	Attention	Refresh Screen	Field Exit	Page Up	Enter
<ul> <li>iSeries Navigator</li> </ul>	System Request	Stop Session	Reset	Page Down	
<ul> <li>iSeries Information</li> <li>Center</li> </ul>					
<ul> <li>iSeries Resource</li> <li>Library</li> </ul>	Macros				
	Macro: Shortcut to My mac	re fer #DURLIC at Diau	Macro		



### **Use "Start Session" Dynamically**

- Specify the system to connect
- Select the session attributes
  - Port, code page, workstation ID, etc.

Start session

My Home Page	Start Session	
🔲 My Folder		-
Print	Server	•
Messages	Server: mysystem	]
Jobs	Port: 23	
5250	Code page: 37	
Active sessions		~
<ul> <li>Configured sessions</li> </ul>	Workstation ID	?
Start session	Use user ID	
Database	Specify workstation ID	
Files	Avoid duplicates for this user	
Command	Avoid duplicates with other users	
Download		
Customize	General	0
Other	Initial macro:	
	🗆 Bypass signon	
	Display HTML data in fields	
Related Links:		
<ul> <li>iSeries Access for Web</li> </ul>	Start Session	

iSeries Access



#### Start a Configured Session

- Configured sessions list shows the list of sessions for the logged in user
- Select the "Start" icon for the session to start

My Home Page	Configur	ed Sessions					
My Folder			$\bigwedge$	0			
Print	Session	Server		Action 🕜	Shortcut		Access
Messages	system A	LP016AB.RCHLAND.IBM.COM	2	4 🛈 🖵 🖉 🖊	No	smshao	smshao
Jobs	system B	LP016AB.RCHLAND.IBM.COM	1 🗩	b 🛍 💄 🗹 🖊	No	smshao	smshao
5250							
Active sessions	Configure n		$\bigcup$				
Configured sessions	Configure a	new session.					
Start session		sessions you configured		charter the		and Kanana Alata Itak	
Database	Display a lis	st of shortcuts to sessions you	cont	igurea. Shortcuts (	can be delete	ed from this list.	
Files	Active sessi Work with y	ons our active sessions.					
Command	Work with y	our active sessions.					
Download	Start sessio Start a new						
Customize		000000					
Other	My macros Work with y	our macros.					
	<u>My keypads</u> Work with y	our keypads.					

### **Run Pre-Configured 5250 Sessions**

You can limit users to connecting to only specific systems or running only specific applications.

- Create preconfigured 5250
   sessions
- Then set policies to restrict users to only preconfigured sessions
- User selects 'Configured Sessions'
  - Only link provided
  - User has only one action → to start a session

http://<systemi>:<port>/webaccess/iWAMain

iSeries Access for V	Veb			Us	er: adams	System	RCHLAND, IBM.	
My Home Page	Configure	d Sess	ions					
Print 5250								
Active sessions	Session	Action 0	Shortcut		Access			
· Configured sessions	Shortcut to demo	ø	Yes	smshao	*PUBLIC			
Files	Shortcut to Payroll		Yes	cminer	*PUBLIC			
iSeries Access for Web     iSeries Access     iSeries Navigator     iSeries Information Center     iSeries Resource Library	Shortcuts to session Display a list of shor Active sessions Work with your activ My macros Work with your maci My keypads Work with your keyp 5250 user interface View help for workin	touts to sess re sessions, ros, pads,	ions you cor		uts can be c	leleted from th	iis list.	







## **System i Access for Web – Database Functions**

Access database tables on your iSeries server with iSeries Access for Web.

#### <u>Tables</u>

- View a list of database tables on your iSeries server.
- Perform actions on these tables without having knowledge of SQL and its syntax.
- View the contents of a table in a paged list, using the Quick view action.
- Add and update records in a table using the Insert and Update actions.
- Create your own customized SQL request for a table using the Run SQL action.
- Create your own customized copy data request for a table using the Copy data to table action.

#### My requests

- View a list of previously saved requests.
- Run or Edit requests from this list.
- Manage lists using the Copy, Delete, and Rename actions
- Create and manage shortcuts to requests

#### <u>Run SQL</u>

- Run SQL statements dynamically.
- View output as a paged list or in a popular file format, like Microsoft Excel or Lotus 1-2-3. (Output format depends on how you have your browser configured and whether the browser can locate a plug-in for the output type you choose.)
- Customize how data is returned by setting options specific to the output type.
- Build SELECT statements using an SQL Wizard.
- Save requests for repeated use.

#### .

#### Copy data to table

- Copy existing data files from your PC to a database table on your iSeries server.
- These data files can be in many popular file formats, including Microsoft Excel and Lotus 1-2-3.
- Replace the contents of a table or add data to an existing table.
- Create a new database table based on the contents of a workstation file.
- Save requests for repeated use.

#### Import request

- Import Client Access Data Transfer upload and download requests into iSeries Access for Web copy data and SQL requests.
- Imported requests are automatically converted to iSeries Access for Web format.
- Run and edit converted requests on your iSeries server just like other copy data and SQL requests.

#### Import query

- Import queries generated by Query for iSeries and DB2 UDB for iSeries Query Manager.
- Imported queries can be saved into iSeries Access for Web database requests.
- Run and edit converted queries on your iSeries server just like iSeries Access for Web SQL requests.


#### Extract server data

• Extract server object information into a database table.



#### Upload PC Data to the System i

- Upload data from a variety of file types
  - Excel, XML, Lotus, etc
  - OpenOffice new V5R4
- Put into iSeries database
  - 'Replace' contents of table
  - 'Append' to existing data
- If no table exists on the iSeries, you will get a wizard to help you create a new table



iSeries Access fo	or Web
My Home Page	Copy Data to Table
🗅 My Folder	Copy Data to Table
Print	File to Copy 😯
Messages	
Jobs	File: Browse
5250	File type: Comma Separated Value (.csv) Y Settings
Database	
• Tables	Table to Receive Data 🛛 🕄 🕄
• My requests	Table:
• Run SQL	Action: Replace data if table exists 🗸
• Copy data to table	
• Import request	
• Import query	Connection ?
• Extract server data	Connection: IBM Toolbox for Java - LP126AB.RCHLAND.IBM.COM 💌
Files	
Command	Copy Data to Table Save Request
Download	

Customize



### **Create System i Table**

iSeries Access	for Web
My Home Page	Copy Data to Table
Print Messages	Table BOATS.DATA does not exist.
Jobs 5250	Create options
Database • Tables • My requests • Run SOL	O Create table using the source file's column definitions OK Cancel

Wizard to help you create an iSeries table from your PC spreadsheet

ile <u>E</u> dit <u>V</u> iew <u>G</u> o	<u>B</u> ookmarks <u>T</u> ools <u>H</u> e	lp				
ack Forward Rel	Dad Stop Home Co		http://p116ab:2016/web	oaccess/iWADbUpload		✓ C.
Firefox Help 📋 Firefox	Support 📄 Plug-in FAQ					
EM. 6	iSeries A	ccess for V	Veb			
	cminer				LP11	6AB.RCHLAND.IB
My Folder	Table Colu	umn Definiti	ons			
<u>fy Home Page</u>						
rint			eating the table is recommen	ded. You can cha	nge any of	the column definit
lessages	attributes before	clicking Create Tabl	e.			
obs 250	Column	Description	Туре	Length	Scale	Sample Data
atabase	EMPNO		CHAR 🗸	2 4 4 4 4 5 4 5 4 5 4 5 4 5 4 5 4 5 4 5	0	200340
Tables	FIRSTNME		CHAR 🗸	9	0	ROY
My requests	MIDINIT		CHAR V	1	0	R
Run SQL Copy data to table	LASTNAME		CHAR V	10	0	ALONZO
Import request	WORKDEPT		CHAR 🗸	3	0	E21
Extract server data	PHONENO		CHAR 🗸	4	0	5698
lac			or way			5/5/47
	HIREDATE		CHAR	8	0	3/3/4/
iles Command Download	HIREDATE		CHAR V	8	0	
ommand	JOB		CHAR 🗸	8	0	FIELDREP
ommand Iownload ustomize	JOB EDLEVEL		CHAR 💌	8	0	FIELDREP
ommand Iownload Iustomize Ither	JOB EDLEVEL SEX		CHAR FLOAT CHAR	8 0 1	0	FIELDREP 16.0 M
ommand ownload istomize her elated Links: Series Access for Web	JOB EDLEVEL SEX BIRTHDATE		CHAR FLOAT CHAR	8 0 1 8	0 0 0 0	FIELDREP 16.0 M 1/1/01
ommand ownload ustomize ther elated Links: iSeries Access for Web iSeries Access	JOB EDLEVEL SEX BIRTHDATE SALARY		CHAR FLOAT CHAR CHAR FLOAT FLOAT CHAR	8 0 1 8 0	0 0 0 0 0	FIELDREP 16.0 M 1/1/01 23840.0
command Download	JOB EDLEVEL SEX BIRTHDATE		CHAR FLOAT CHAR	8 0 1 8	0 0 0 0	FIELDREP 16.0 M 1/1/01

#### **Database Tables**

#### You can:

- Insert
- Update
- Quick View
- Find (new V5R4)
- Run SQL
- Copy Data to Table

iSeries Access fo	or Web	User: CMINER	
My Home Page	Tables	$\mathbb{R}$	
D My Folder	Tables		
Print	Connections IDM	Teelberr fee Jeven L D126AD DCLILAND TOM COM	
lessages	Table filter: *USF	Toolbox for Java - LP126AB.RCHLAND.IBM.COM	
obs	Table filter. USP		
250	≪  √ [1] <u>2 3 4 </u>	<u>56789</u> ▶ ≫ ₩ <b>Ω</b>	
atabase			
Tables	Table	Description	Action 😧
My requests	BOATS.BOATS	Available BOATS	12 e d q % h
Run SQL	BOATS.BOATS1	Available boats by length	7 2 0 Q X D
Copy data to table	BOATS.PCFILES	PC files needed by BOATS WSG Demo	12 e Q X 4
(mport request	BOATS.QCLSRC		7 2 0 Q X 4
import query	BOATS.QCMDSRC		1 d Q X 4
Extract server data	BOATS.QDDSSRC		3 2 D Q X D
es	BOATS.QRNCVTLG		ğ 🖌 🖬 🔍 🛠 🖕
ommand	BOATS.QRPGLESRO	:	3 2 D Q X D
ownload	BOATS.QRPGSRC		ğ d d Q % h
	QGPL.#	\$	3 2 D Q X D
stomize	QGPL.BITYPES		12 e d q % d
her	QGPL.CHADDEC		3 2 D Q X D
	QGPL.CONCURTYPE	E	3 2 D Q X D
elated Links:	QGPL.CPY_INFO		3 2 D Q X D
Series Access for	QGPL.DAVE		3 2 D Q X L
Veb	QGPL.DECSEP		5 2 0 Q X 4
Series Access Series Navigator	QGPL.DIVZERO		
Series Navigator Series Information	QGPL.DIVZERO2		
Center	QGPL.DSD		
iSeries Resource Library	QGPL.DSPSFWRSC	Output file for DSPSFWRSC	
Librar y			

67

## **Download Database Information from System i**

# Run SQL allows you to run SQL statements

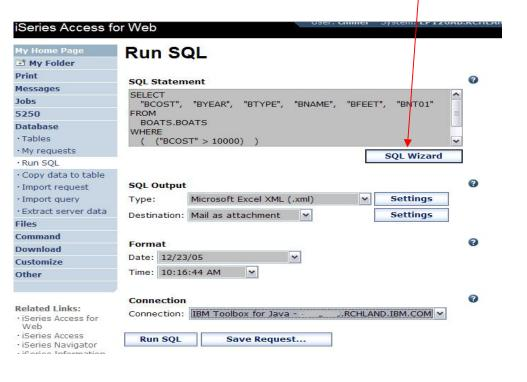
- Could copy/paste complex SQL statements in here...
- Variety of output types
  - PDF, Excel, 1-2-3, XML, etc

#### Destination

- Browser
- Mail as attachment
- Personal Folders
- IFS (new V5R4)

#### Can save request

 My Requests, Give Shortcut to others





SQL Wizard if you don't know SQL



#### © 2008 IBM Corporation



## **Create Database Requests with SQL Wizard**

# SQL Wizard enables you to:

- Select tables
- Select which columns to return
- Add conditions to your select statement
- Select the columns by which you want the data sorted

iSeries Access fo	or Web
My Home Page	SQL Wizard
🗅 My Folder	
Print	SELECT
Messages	*
Jobs	FROM
5250	BOATS.BOATS
Database	
• Tables	
• My requests	Welcome
Run SQL	Welcome
<ul> <li>Copy data to table</li> </ul>	This wizard steps you through creating an SQL select statement.
<ul> <li>Import request</li> </ul>	This wizard steps you through creating an SQL select statement.
<ul> <li>Import query</li> </ul>	
• Extract server data	
Files	Next Finish Cancel
Command	Next Filisi Calcel
Download	



## New in V6R1! Chart SQL Results: Background

- System i Access for Web provides support to run SQL statements and store the results in a selected file format
- Historical supported file formats include:
  - HTML
  - Microsoft Excel
  - PDF
  - OpenDocument

E Davi	SOL [lats	ut111	Mozilla Fire	fox								_ 🗆	١v
Eile	<u>E</u> dit <u>V</u> iew	<u>G</u> o	<u>B</u> ookmarks	Tools	Help								-
iSeri	es Acce	ss for	Web				User: <b>jek</b>	System:	lp11ut	11			ŀ
My Ho	me Page		_										
📑 Му	Folder		Run	SQL									
Print			501.5	tatem	ent							0	
Messa	ges		-		n giws.go	ustedt						<b>.</b> ۲	
Jobs			select	non	r qiwa.qu	asteut							
5250													
Datab	ase												
• Tabl	es												
• My r	equests												
• Run	SQL									SQL W	izard		
• Copy	y data to t	able										_	
• Imp	ort reques	t	SQL C	)utput								0	
• Imp	ort query		Type:		Microso	ft Exce	l XML (.xm	)	Ŧ	Setting	js		
• Extra	act server (	data	Destin	ation:	Browse	r		-		Setting	js		
Files													

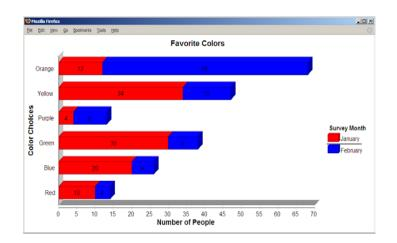
<mark>/</mark> h	ttp://lp11u	t11.rchland	.ibm.com:20	020/webacc	ess/iWAD	bExec/sqlOu	tput.xml?fil	еТуре=ехо	elxml&conn	ı=x - Windo	ws In 💶 🗖	1×
Θ	🕑 - 🙋	http://p11	ut11.rchland.	ibm.com:2020	)/webaccess	/iWADbExec/s	sqlOutp 💌 🤞	🕈 🗙 Live	e Search		۶	<b>•</b>
☆	🕸 🏉 ht	ttp://p11ut1	1.rchland.ibm	.com:2020/we	ebaccess/iW			J	🏠 • 🖶	+ 😥 Page	• 🎯 Tools •	• »
	A1	•	fx CUSNU	M								
	А	В	C	D	E	F	G	Н	- I	J	K	F
1	CUSNUM		INIT	STREET	CITY	STATE	ZIPCOD	CDTLMT	CHGCOD	BALDUE	CDTDUE	
2	938472	Henning	GK	4859 Elm /	Dallas	TX	75217	5000	3	37	0	
3	839283	Jones	B D	21B NW 1	Clay	NY	13041	400	1	100	0	
4	392859	Vine	SS	PO Box 79	Broton	VT	5046	700	1	439	0	
5	938485	Johnson	JA	3 Alpine W	Helen	GA	30545	9999	2	3987.5	33.5	
6	397267	Tyron	WE	13 Myrtle [	Hector	NY	14841	1000	1	0	0	
7	389572	Stevens	KL	208 Snow	Denver	CO	80226	400	1	58.75	1.5	
8	846283	Alison	JS	787 Lake [	Isle	MN	56342	5000	3	10	0	
9	475938	Doe	JW	59 Archer	Sutter	CA	95685	700	2	250	100	
10	693829	Thomas	AN	3 Dove Circ	Casper	WY	82609	9999	2	0	0	
11	593029	Williams	ED	485 SE 2 /	Dallas	TX	75218	200	1	25	0	
12	192837	Lee	FL	5963 Oak	Hector	NY	14841	700	2	489.5	0.5	
13	583990	Abraham	MIT	392 Mill St	Isle	MN	56342	9999	3	0	0	
	► H\She	et1/				1	1					Ē

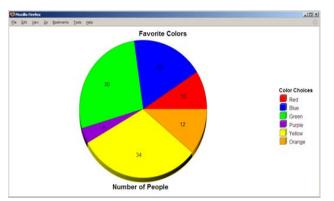
	<ul> <li>Image: http://lp11u</li> </ul>	11.rchland.ib	m.com:2020/web	access/iWA	ATempDown	oad/ 💌 📩	) 🗙 📙	ve Search			P
4	Attp://p11ut11.	rchland.ibm.c	om:2020/webacce	ss/iW				🟠 • e	🖶 🔸 🔂 I	Page 👻 🌀	Tools •
1	) 🕅 🤮 🗧	) I• i	i 🔍 - 🚦		86%	- 📀	-	. 🐯 t	<b>~•</b> P	1	
Search \	Web Y!										
	CUSNU LSTN M	AM INIT	STREET	CITY	STATE	ZIPCOD	CDTLM T	CHGCO D	BALDUE	CDTDUE	
	938472 Hennis	ng GK	4859 Elm Ave	Dallas	TX	75217	5000	3	37.00	0.00	
	839283 Jones	B D	21B NW 135 St	Clay	NY	13041	400	1	100.00	0.00	
	392859 Vine	5 5	PO Box 79	Broton	VT	5046	700	1	439.00	0.00	
	938485 Johns	an JA	3 Alpine Way	Helen	GA	30545	9999	2	3987.50	33.50	
	397267 Tyron	WE	13 Myrtle Dr	Hector	NY	14841	1000	1	0.00	0.00	
	389572 Steve	ns KL	208 Snow Pass	Denver	CO	80226	400	1	58.75	1.50	
	846283 Alison	JS	787 Lake Dr	Isle	MIN	56342	5000	3	10.00	0.00	
	475938 Doe	JW	59 Archer Rd	Sutter	CA	95685	700	2	250.00	100.00	
	693829 Thomas	A N	3 Dove Circle	Casper	M.T.	82609	9999	2	0.00	0.00	
	593029 Willi:	ms E D	485 SE 2 Ave	Dallas	TX	75218	200	1	25.00	0.00	
	192837 Lee	FL	5963 Oak St	Hector	NY	14841	700	2	489.50	0.50	
	583990 Abrah	m M T	392 Mill St	Isle	MEN	56342	9999	3	0.00	0.00	

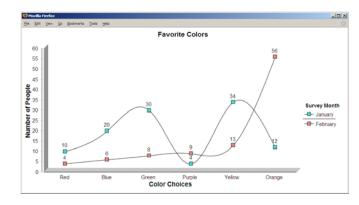


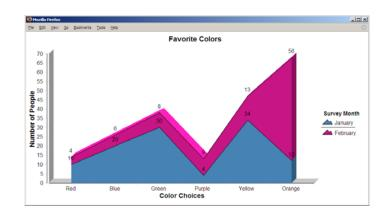
# Chart SQL results: SVG File Format

- Support for new output file type in V6R1
  - Scalable Vector Graphics Chart (\*.svg)
    - Language for describing 2D graphics in XML
    - W3C standard
  - Users can store SQL results in a chart











### Chart SQL Results: SVG Configuration

- Many configuration options
  - Chart type
    - Area, Bar, Pie, Line
  - Colors
  - Legend location
  - Grid shown
  - Chart type options
    - Bar vertical or horizontal
    - Pie exploded or complete
    - Line marker shape
  - Other....
- Same destination options:
  - Browser, mail, IFS, personal folder

My Home Page		
🕂 My Folder	Scalable Vector Graphics Chart Settings	
Print	Chart	
Messages	Title: Favorite Colors	
Jobs		
5250	Type: Area V Settings	
Database	Height: 500 pixels	
Tables	Width: 1000 pixels	
My requests	Chart by: Columns 💌	
• Run SQL	Display with depth	
<ul> <li>Copy data to table</li> </ul>	Show value labels	
Import request	Enable interactivity	
Import query	Enable Interactivity	
Extract server data	Legend	
Files	Title: Survey Month	
Download	Location: Right	
Customize	Location. Right	
Other	Colors	
other		
Related Links:	Cornflower blue Light green Lemon chiffon Hot pink	
• iSeries Access for Web	🗖 Royal blue 🗖 Medium spring green 🗖 Gold 📃 Light pink	
<ul> <li>iSeries Access</li> <li>iSeries Navigator</li> </ul>	🗖 Dodger blue 🗖 Turquoise 🗖 Goldenrod 🗖 Deep pink	
iSeries Information     Center	🗖 Navy 🗖 Aquamarine 🗖 Dark goldenrod 🕅 Medium violet red	j 🗖
iSeries Resource	Slate blue	
Library	Medium purple Light cyan Green yellow Plum	
	Blue violet Pale turguoise Medium sea green Orchid	Ē
	Pale turquoise Medium sea green D Orchid	

### **Database - Run Requests**

5: D

F

R

Administrator could:

- Give users or groups of users some database requests that were created for them.
- Users can run only these specific requests
- No other database options offered

4y Home Page	My Requests					
Print	my requeete					
5250	{≪  4 [1]   > >> >  Q					
Database	154					
My requests	Request	Description	Action	Shortcut	Created By	Access
iles	Shortcut to Boats For Sale	View all available boats	*	Yes	CMINER	groupa
)ownload	Shortcut to Find Boat To Buy	Select type and price limits	×	Yes	CMINER	*PUBLIC
	Shortcut to My Customers Mailing	Mail Customer List	×	Yes	CMINER	groupa
lelated Links:	Shortcut to My Customers Mailing	Mail Customer List	×	Yes	cminer	cminer1
Web iSeries Access	Shortcut to Put My Customer List in Folder	Store Customer List	×	Yes	CMINER	groupa
iSeries Navigator	Shortcut to request sql		×	Yes	secyesi	*PUBLIC
iSeries Information Center	Shortcut to request upload			Yes	secyesi	*PUBLIC





## Printing





## Work with Printer Output, Printers, Queues

#### Typical end user printer tasks

- Printer Output
- PDF Printer Output



Tasks more oriented toward system operators, administrators, programmers, etc

- Printers
- PDF Printers
- Internet Printers
- Internet Printer Shares
- Printer Shares
- Output Queues





# **Work with Printer Output**

#### http://<myiseries>/webaccess/iWASpool

#### My 'printer output'

Actions include:

- Work with
- View
- View As
- View PDF

Easy-to-use GUI for working with my printer output

> Don't need to sign onto a 5250 session, and run commands to get to spool file

iSeries Access fo	r Web		U	ser: cmm	er sys	Lein: LP120At	3.KUHLAI	ND'TRW'COM		W.
My Home Page	Printer C	Dutput f	ior cm	iner			R			
Print	≪ ≪ [1] →	⊳ ⊨ Q					Nζ			
Printer output										
PDF printer output     Printers	File User Name Data	r Creation Date/Time	Pages Per Copy	Copies	Status	Action 😧	User	Job Name	Job Number	Fil Num
• PDF printers	QSYSPRT	12/15/05 4:31 PM	1	1	Ready	🗅 🖿 🖬	CMINER	CMINER0	502274	
Internet printers     Internet printer	QSYSPRT	12/15/05 4:31 PM	1	1	Ready	🗅 🖻 🖪	CMINER	CMINER0	502274	
shares • Printer shares	QSYSPRT	12/15/05 4:32 PM	1	1	Ready	🗋 🖿 🗖	CMINER	CMINER0	502274	
• Output queues Messages	QSYSPRT	12/15/05 4:39 PM	1	1	Ready	🗅 🛍 🔼	CMINER	CMINER0	502274	
Jobs	QSYSPRT	12/15/05 4:41 PM	1	1	Ready	🗋 🛍 ଅ	CMINER	CMINER0	502274	
5250 Database	QPRINT	12/15/05 4:48 PM	1	1	Ready	🗅 🖿 🖪	CMINER	QIWAPDFSTR	502281	
Files Command	QPRINT	12/15/05 4:50 PM	1	1	Ready	🗅 🛍 🗖	CMINER	QIWAPDFSTR	502285	
Download	QPRINT	12/15/05 4:52 PM	1	1	Ready	D 🖻 🖪	CMINER	QIWAPDFSTR	502287	
Customize Other	QPRINT	12/15/05 4:57 PM	1	1	Ready	D 🖻 🖪	CMINER	QIWAPDFSTR	502291	
<										>

Note: IBM Infoprint Server (57xx-IP1) is NOT needed to use "View PDF"



# **Printer Output - Spoolfile**

- **1.** Requested 'View PDF'
  - Can select any option on pulldown for my printer output
- 2. View in Browser
  - Shows overlays, etc
  - Can print on any printer in network
- 3. Send .PDF document in an email
  - Mail server does not have to be installed on iSeries

♦) I< 1 10f1</p>

	iSeries Ad	cess	for W	/eb			User:	cminer1	Sys
1	My Home Pa Print • Printer outp 5250 Files Related Link • iSeries Acces	out s:	De	DF O estination: Advanced Run	r	ment	S Setting	5 <b>0</b>	
To Joe Customer 1234 Beach Str Hometown, CA Date Thursday, June Invoice No. 9876543 Payment Due Monday, July 11	12345 13, 2002	or Wat	2		<u>*</u>				
Description Hunter 33.5 Boat trailer Boat anchor	Part No. 004356 199234 043993		Price 7,900.00 1,800.00 FREE	Amount \$57,900.00 \$1,800.00 \$0.00	-			3	
	My H	ies Acces ome Page ter output	FI T	Convert	Printer Out	put to P		P126AB.RCHL	AND.
▶ H 85xttm 🔲 H Ж <u>⊀</u>	· iSer Wel · iSer · iSer · iSer Cen	ies Access ies Navigato ies Informat ter ies Resource	b sor S r ion		YSPRT.507343.CMINE	R1.CMINER10.3.	PDF		



# **PDF Printer Output**

http://<myiseries>/webaccess/iWAPDFPrinterOutput

#### Printer output automatically

converted to PDF and placed in PDF Printer Output Queue at spool time

#### **Actions include:**

-View


- -Copy to File
- –Copy to Folder; Delete

iSeries Access for	or Web			User: cminer Syst	em: LP120AB.RCI	ILAND.IBM.COP	IBM
My Home Page	PDF Pri	nter Ou	utput				
Print • Printer output	€≪ € [1] 2		Q				
• PDF printer output	File Name	File Number	User	Creation Date/Time	Job Name	Job Number	Action
Printers     PDF printers	QSYSPRT	5	JOANSG	4/7/05	QPRTJOB	064814	
Internet printers	QSYSPRT	1	CLARKD	4/27/05	QPADEV0018	115207	
Internet printers	QSYSPRT	2	CLARKD	4/27/05	QPADEV0018	115207	
shares	QSYSPRT	1	CLARKD	5/2/05	QPADEV0012	122000	
• Printer shares	QSYSPRT	2	CLARKD	5/2/05	QPADEV0012	122000	
· Output queues	QSYSPRT	3	CLARKD	5/2/05	QPADEV0012	122000	
Messages	QSYSPRT	4	CLARKD	5/2/05	QPADEV0012	122000	
Jobs	QSYSPRT	5	CLARKD	5/2/05	QPADEV0012	122000	
5250	QSYSPRT	6	CLARKD	5/2/05	QPADEV0012	122000	
Database	COVER_PAGE	11	GILBERTM	11/1/05	<b>QPRTJOB</b>	287159	
Files	BG1_3812	12	GILBERTM	11/1/05	<b>QPRTJOB</b>	287159	
Command	BG2_3812	13	GILBERTM	11/1/05	QPRTJOB	287159	
Download	BG3_3812	14	GILBERTM	11/1/05	QPRTJOB	287159	
Customize	BOX_3812	15	GILBERTM	11/1/05	QPRTJOB	287159	a Land Land Land Land
Other	MBX_3812	16	GILBERTM	11/1/05	QPRTJOB	287159	
oulei	IMG_3812	17	GILBERTM	11/1/05	QPRTJOB	287159	
	HRZ_3812	19	GILBERTM	11/1/05	QPRTJOB	287159	

Note: IBM Infoprint Server (57xx-IP1) needed to use "PDF Printer Output" and "PDF Printers"

- Mail Actual host application could additionally send spooled file to another output queue (in SCS or AFP mode)





#### IBM

### **Run CL Commands**

iSeries Access fo	or Web			opertaining offer
My Home Page My Folder	Search	for C	omm	ands
Print Messages Jobs 5250 Database Files Command • My commands	Command: with Library: In Command Command	IBL		Image: Constraint of the second secon
Run command     Search  Download				
Customize	IA <a 2<="" 4="" [1]="" th=""><th>34567</th><th><u>8910</u> •</th><th>P&gt; PI (2</th></a>	34567	<u>8910</u> •	P> PI (2
Other	Command	Library		Description
ottier	WRKUSRPRF	QSYS	Work with	User Profiles
	WRKUSRJOB	QSYS	Work with	User Jobs
Related Links:	DSPWSUSR	QSYS	Display We	ork Station User
· iSeries Access for	RSTUSRPRE	QSYS	Restore Us	ser Profiles
· iSeries Access	WRKNWSENR	QSYS	Work with	NWS User Enrollment
· iSeries Navigator	DSPNWSUSR	QSYS	Display Ne	twork Server Users
· iSeries Information	WRKUSRTBL	QSYS	Work with	User Tables
· iSeries Resource	WRKNETE	QSYS	Work with	Network Files
Library	WRKNETJOBE	QSYS	Work with	Network Job Entries
	WRKNWID	QSYS	Work with	Network Interfaces
	WRKNWSD	QSYS	Work with	Network Servers
	WRKNETTBLE	QSYS	Work with	Network Table Entry

#### Search for Command

1

#### 2 Then *Run Command*

My Home Page	Restore Us	e	r Profiles	(RSTUS	RPRF)		
🖻 My Folder				(			
Print	Device	0		🕜 Name, *	SAVE		
Messages		-	***				
Jobs	User profile	0	*ALL	🕜 Name, g	jeneric*, *ALL, *N	EW, *NONE	
5250	Volume identifier	0	*MOUNTED	😮 Charact	er value, *MOUNTI	ED	
Database	Sequence number		*SEARCH	1-16777	7215, *SEARCH		
Files	End of media option	[	*REWIND ¥	0			
Command	Save file	Ì		Name			
• My commands			2010/07	_	and company and		
• Run command	Library		*LIBL	Name, *	LIBL, *CURLIB		
• Search	Optical file		*	😮 Path na	me		
Download							
Customize	Output: My folder		~				
Other	Run Command	1	Submit P	atch Job	Advanced	Save	Canc



#### **My Commands**

User can run a command, then Save it

• Commands can be saved by running the Save action for a command that was run in the current browser session.

Then next time they could simply select My Commands and run the previously saved commands

iSeries Access	for Web	oser, chimer Syst	EIII. LPIZUAD.RCF	ILANU.IDFI.CU	IEM
My Home Page I My Folder	My comman	ds			
Print	≪ 4 [1] ▶ ≫ H Q				
Messages					
Jobs	Name	Command	Output	Action 0	Last Accessed
5250	Restore User Profiles	QSYS/RSTUSRPRF	My folder	<b>X</b> = ⇒ û	12/21/05 3:42 PM
Database Files	Work with Active Jobs	wrkactjob	Browser	<b>X</b> ≡ <b>⇒</b> û	12/21/05 3:45 PM
Command	Work with Query	OSYS/WRKOMORY OMORY	Browser		12/21/05 3:44
• My commands	Manager	(*LIBL/*ALL)		Contra Local Local Local	PM
• Run command • Search	4 ≪ 4 [1] ⊨ ≫ ⊨ Q				







## Jobs / Server Jobs for end user

My Home Page	Jobs	for cm	iner		
🖭 My Folder			mer		
Print		1] > > >   0	2		
Messages		a <del>s</del> monstri Wi i			
Jobs	Job	Status	Туре	Entered System	Action
·Jobs	CMINER2	Suspended	Interactive	12/21/05 11:38:41 AM	1 11 18 28 19 18
• Server jobs	CMINER3	Suspended	Interactive	12/21/05 12:51:09 PM	
5250	CMINER4	Suspended	Interactive	12/21/05 12:52:14 PM	
Database	CMINER5	Suspended	Interactive	12/21/05 12:55:01 PM	
Files	CMINER6	Suspended	Interactive	12/21/05 1:39:01 PM	II 🗊 🖓 🗅 🖺
Command	a se a la		2		
Download					
Customize	Jobs prefe	rences			RS

Customize job list preferences

- Actions Include
- Hold Job

Other

- Delete/End Job
- View Job Log
- View Job Properties

- Actions Include
- Hold Job
- Delete/End Job
- View Job Log
- Printer Output
- View Job Log Properties

My Home Page	Server	Jobs for cm	iner			
Print	4 4 [1]					
Messages	[1]					
Jobs	Job	Detailed Status	Server	Action	<b>Run Priority</b>	Thread Count
·Jobs	QNPSERVS	Waiting for time interval	Network Print Server	II Û Ø E	20	1
<ul> <li>Server jobs</li> </ul>	OZRCSRVS	Waiting for time	Remote Command	11 1 2 2 2	20	1
5250	quitto	interval	Server		20	-
Database	QZRCSRVS	Waiting for time	Remote Command	11 0 0 0	20	1
Files		interval	Server			
Command	QZRCSRVS	Running	Remote Command Server	11 û și 🗆	20	1
Download	OZSCSRVS	Waiting for time	Central Server	11 11 21 21	20	1
Customize	Q20CORV0	interval	Condia Solver		20	1
Other	QZSCSRVS	Waiting for time interval	Central Server	II û Ø E	20	1



## Messages

iSeries Access fo	or Web	
My Home Page	Messages	
🗄 My Folder	meeeugee	
Print	Access messages on your iSeries server with iSeries Access for Web.	
Messages		
• Display messages	Display messages	
• Send message	Display, answer and manage messages in the message queue for the logged on us	ser.
• Send break message	Send message	
• Operator messages	<ul> <li>Send a message to users and message queues.</li> </ul>	
• Message queues	Send break message	
Jobs	Send a Sametime announcement to iSeries Access for Web Sametime users.	My Home Page
5250	<ul> <li>Send a break message to iSeries work stations.</li> </ul>	My Folder Print
	· Send a break message to isenes work stations.	Messages • Display message
Database		· Send message
Files	<u>Operator messages</u>	• Send break message
Theo	• Display, answer and manage messages in the system operator message queue.	Operator mess     Message queue
Command		Jobs 5250
		Database
Download	Message queues	Files
Customize	<ul> <li>List massage guoues on the iSeries conver.</li> </ul>	Command Download
Customize	<ul> <li>List message queues on the iSeries server.</li> </ul>	Customize
Other	<ul> <li>Select, display and manage messages in message queues.</li> </ul>	Other
		Related Links: · iSeries Access f Web · iSeries Access

- Display Messages
- Send Message
- Send Break Message
- Operator Messages
- Message Queues

My Home Page	Message Que	lles	
🖃 My Folder	meeorage and	uco	
Print	I I I 2 3 4 5 6 7 8	<u>910</u> ▶ ≫ ₩ Q	
Messages			
<ul> <li>Display messages</li> </ul>	Message Queue	Description	Action
<ul> <li>Send message</li> </ul>	\$BEACH/BLDSTAT	BEACH Build Status message queue.	Ŭ
Send break	<u>\$BEACH/FAILURELOG</u>	BEACH Build Failure message queue.	ŵ.
message	\$BEACH/IMPORTLOG	BEACH Build Failure message queue.	11
Operator messages	\$BEACH/RCVMSGQ	Receive message queue for BEACH	Û
<ul> <li>Message queues</li> </ul>	\$BEACH/SUCCESSLOG	BEACH Build Success message queue.	窗
Jobs	\$BLDJAVA/BLDJAVA		Û
5250	\$BLDJAVA/FAILURELOG	BLDJAVA Build Failure message queue.	節
Database	\$BLDJAVA/IMPORTLOG	BLDJAVA Build Failure message queue.	Û
Files	\$BLDJAVA/SUCCESSLOG	BLDJAVA Build Success message queue.	1
Command	\$BLDLAW/BLDSTAT	BLDLAW Build Status message queue.	Û.
Download	\$BLDLAW/FAILURELOG	BLDLAW Build Failure message queue.	۵.
Customize	\$BLDLAW/IMPORTLOG	BLDLAW Build Failure message queue.	10
Other	\$BLDLAW/RCVMSGQ	Receive message queue for BLDLAW	Û
	\$BLDLAW/SUCCESSLOG	BLDLAW Build Success message queue.	Û
	\$BLDSHIP/BLDSTAT	BLDSHIP Build Status message queue.	節
Related Links:	\$BLDSHIP/FAILURELOG	BLDSHIP Build Failure message queue.	窗
· iSeries Access for	\$BLDSHIP/IMPORTLOG	BLDSHIP Build Failure message queue.	曲
· iSeries Access	\$BLDSHIP/RCVMSGQ	Receive message queue for BLDSHIP	<b></b>
· iSeries Navigator	\$BLDSHIP/SUCCESSLOG	BLDSHIP Build Success message queue.	1
<ul> <li>iSeries Information</li> </ul>	\$BLDTEST/BLDSTAT	BLDTEST Build Status message queue.	ŵ.
Center · iSeries Resource	\$BLDTEST/FAILURELOG	BLDTEST Build Failure message queue.	101
Library	\$BLDTEST/IMPORTLOG	BLDTEST Build Failure message queue.	Û
	\$BLDTEST/RCVMSGO	Receive message queue for BLDTEST	6
	\$BLDTEST/SUCCESSLOG	BLDTEST Build Success message queue.	6



# My Folder





# **My Folder**

#### Folder resides in the IFS

- Folder does not show up in IFS directory listing
- Administrator can control size of Folders (new in V5R3)

#### Folder can only be accessed by owner

- Good for long-running requests (ie, actions performed asynchronously so the browser is not tied up)
- An easy way to avoid large attachments (ie, a large query result)

Can place information in other users' Folders

- -Performing requests for someone else
- -Mechanism for workflow.

Combine e-mail and My Folder functions to:

- Perform requests for someone else
- Distribute results to a group of users
- Send e-mail to others when you place information in their Folder
- Be notified when new items are placed in your Folder



# Simply click on 'My Folder' to see items

- Can store items email them, delete them, etc
- Do not need to understand any Directory structure to put information in My **Folder or** another's Folder

My Home Page	My Folder					
📑 My Folder	,					
Print	≪ ≪ [1]   > >> >  Q					
Messages						
Jobs	Item	Status	From	Date/Time	Size	Action
5250 Database	Status [SQL output in PDF]	Unopened	CMINER	12/12/05 6:08 PM	202	V 1 L L L Z V
Files	SQL output in PDF	Unopened	CMINER	12/12/05 6:08 PM	2543	* * 4 4 4
Command Download	Status [SQL output in PDF]	Unopened	CMINER	12/12/05 6:04 PM	202	* 6 1 1 1 8
Customize	SQL output in PDF	Opened	CMINER	12/12/05 6:04 PM	2543	***
Other	Status: SQL output to Integrated File System	Unopened	CMINER	12/12/05 5:39 PM	272	* 0 1 4 5 6 %
Related Links: • iSeries Access for	Status: SQL output to Integrated File System	Unopened	CMINER	12/12/05 5:35 PM	271	****
• iSeries Access	Status [SQL output in HTML]	Unopened	CMINER	12/9/05 4:52 PM	202	* • • • • •
iSeries Navigator     iSeries Information     Center	SQL output in HTML	Opened	CMINER	12/9/05 4:52 PM	816	* 1 1 1 1 2
<ul> <li>iSeries Resource Library</li> </ul>	Status [SQL output in XLS]	Unopened	CMINER	12/5/05 4:35 PM	297	****
	SQL output in XLS	Opened	CMINER	12/5/05 4:35 PM	3956	* * 4 4 4



#### **Downloads**





# **Downloads – for file/program distribution**

http://<myiseries>/webaccess/iWAPackages

- Mechanism to distribute files / programs to users
- Administrator can create downloads
- Management functions included for updating downloads and for controlling access to them

My Home Page												
🗄 My Folder												
Print												
Messages												
Jobs	Name	Description	File	Size	Action							
5250	Down1cg		file.txt	20	¥2							
Database	iSeries	iSeries Access for Linux contains a full 5250 emulator and	iSeriesAccess- 5.2.0- 1.6.ppc.rpm	4,291,646	and the second se							
Files	Access	an enhanced ODBC driver. For more information see:										
Command	for Linux	http://www.ibm.com/eserver/iseries/access/linux/.										
Download	(PPC)			0 007 070								
• Downloads	Windows	The AFP Viewer plug-in lets you view AFP documents from a Web browser.	gnsp32dm.exe	9,997,972	12							
· Create download	Viewer											
	Plug-in											







# New in V6R1! Single sign-on via Windows domain login – V6R1

- WAS 6.1 provides a trust association interceptor (TAI) that uses the Simple and Protected GSS-API Negotiation Mechanism (SPNEGO) to securely negotiate and authenticate HTTP requires for secured resources in WAS.
  - This uses kerberbos authentication.
  - The SPNEGO TAI enables Windows domain login to be used when granting access to secure resources in WAS.
- When V6R1 System i Access for Web is configured in a SPNEGO TAI environment, the Windows workstation user can login to the Windows domain and have Access for Web use those credentials to authenticate to i5/OS



#### **New in V6R1!** Schedule tasks: Create automated task as a .jar file

System i Acces	s for Web			User: jcook	System: RCHA	<b>S61</b>	IBM.	<u>^</u>	
My Home Page	My Red	quests						1.	Build the request and save it
Print	Ф							2.	Select "schedule the
Messages		e 1 of 1 🛛 📐 🕨	Jump to page:	1 🛃 Total: 1				-	
Jobs	Reques		Description \$	Action 2	Chartaut ^	Oumon	Access 🗧		task"
5250			t 199 - 499 from			jcook	jcook	3.	Create (define) the
Database	JCV01_SEL_	CSTFIL Selec			W NO	JCOOK	JCOOK		
• Tables	Page	e 1 of 1 💽 🕨	Jump to page:	1 Total: 1					task
• My requests	M M Paye		Jump to page.		Ż			= 4.	Completed
• Run SQL									-
· Copy data to table									automated task
	Run SQL		User: jcook	System: RCHAS61					definition
. System i Access fo	or Web			System: RCHAS61				_	Daview Datakasa
• My Home Page	Create Autor	mated Tas	sk 3					5.	
Fi Drint			3						help to determine
C Manager	Request: JCV6 User profile: jcook	51_SEL_CSTFIL							how to run the
John		••••			leted from	n this list.			scheduled task
5250	Confirm password:								Scheduled task
	Output file: /JCS	QLCST.ext							
	Java archive: iWAT	Task.jar		System i Access	for Web			User: <b>jcook</b> Sy	ystem: RCHAS61
• Run SQL	Create Automa	tod Tack		My Home Page	Create Aut	omotod	Tack		
Copy data to table     Import request	Create Automa	teu rask		🗅 My Folder	Create Aut	omateu	IIdsk	4	
· Import query				Print	4 Automated task	k created succ	essfully.	4	
• Extract i5/OS data			-	Messages					=
	<u>)atabase help</u> /iew help for creating ar	n automated task	5	Jobs 5250	Request: JCV61	SEL_CSTFIL			
Command	new neip for creating a	automated task.	5	Database	User profile: jcook				
Download Customize				• Tables	Output file: /JCSQ				
Other				• My requests	Java archive: iWATa	sk.jar			
oulei				· Run SQL					
				Copy data to table     Import request					
				Import query	iWATask.jar Downloa	ad automated	task Java archive		
				• Extract i5/OS data	My requests Display				
				Files					
				Command					<b>~</b>
									🔮 Internet



### Summary

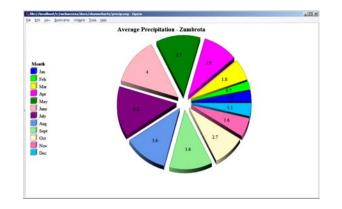


## System i Access for Web V6R1 Enhancements

- Single sign-on: support authentication using Windows domain login
- Chart SQL results in bar, area, line, or pie chart
- SQL wizard supports joins of multiple tables
- Automation and scheduling of tasks
- JSR 168 Portlets

Functional enhancements can be submitted via the FITS system. The url is: <a href="http://www.ibm.com/systems/i/software/access/">http://www.ibm.com/systems/i/software/access/</a>

And click on link "<u>Request for Design Change</u>"









#### Why use System i Access for Web? Start simple, grow fast...

- Any System i customer -- with any hardware model can quickly get started working in a Web environment
  - If their system is not capable to running WAS, they can easily install the ASF Tomcat web application server. ASF Tomcat runs on hardware with 70 CPW and 256 MB memory
- Any System i customer -- with little Web experience can easily get started working with e-business
  - System i Access for Web is simple to install and configure
  - No programming skills required to set it up
- Any System i customer -- without training or setup on users' desktops can extend the reach of their resources to end users
  - Use customize facility to set up view ('window') to System i and to control access to various i5/OS resources
    - all built around i5/OS user profiles

A great first step to get System i into ebusiness





# **Additional Information**

- System i Access Home page:
  - <u>http://www.ibm.com/systems/i/software/access</u>
- System i Access for Web Home page:
  - <u>http://www.ibm.com/systems/i/software/access/web/</u>
- Demo of System i Access for Web:
  - <u>http://iseriesd.demos.ibm.com/webaccess/iWAHome</u>



# **Trademarks and Disclaimers**

© IBM Corporation 1994-2008. All rights reserved.

References in this document to IBM products or services do not imply that IBM intends to make them available in every country.

The following terms are trademarks of International Business Machines Corporation in the United States, other countries, or both: IBM, IBM (logo). I5/OS, IBM i, System i, AS/400, iSeries, OS/400

Rational is a trademark of International Business Machines Corporation and Rational Software Corporation in the United States, other countries, or both. Intel, Intel Logo, Intel Inside, Intel Inside logo, Intel Centrino, Intel Centrino logo, Celeron, Intel Xeon, Intel SpeedStep, Itanium, and Pentium are trademarks or registered

trademarks of Intel Corporation or its subsidiaries in the United States and other countries.

Linux is a trademark of Linus Torvalds in the United States, other countries, or both.

Microsoft, Windows, Windows NT, and the Windows logo are trademarks of Microsoft Corporation in the United States, other countries, or both.

UNIX is a registered trademark of The Open Group in the United States and other countries.

Java and all Java-based trademarks are trademarks of Sun Microsystems, Inc. in the United States, other countries, or both.

Other company, product or service names may be trademarks or service marks of others.

Information is provided "AS IS" without warranty of any kind.

All customer examples described are presented as illustrations of how those customers have used IBM products and the results they may have achieved. Actual environmental costs and performance characteristics may vary by customer.

Information concerning non-IBM products was obtained from a supplier of these products, published announcement material, or other publicly available sources and does not constitute an endorsement of such products by IBM. Sources for non-IBM list prices and performance numbers are taken from publicly available information, including vendor announcements and vendor worldwide homepages. IBM has not tested these products and cannot confirm the accuracy of performance, capability, or any other claims related to non-IBM products. Questions on the capability of non-IBM products should be addressed to the supplier of those products.

All statements regarding IBM future direction and intent are subject to change or withdrawal without notice, and represent goals and objectives only. Contact your local IBM office or IBM authorized reseller for the full text of the specific Statement of Direction.

Some information addresses anticipated future capabilities. Such information is not intended as a definitive statement of a commitment to specific levels of performance, function or delivery schedules with respect to any future products. Such commitments are only made in IBM product announcements. The information is presented here to communicate IBM's current investment and development activities as a good faith effort to help with our customers' future planning.

Performance is based on measurements and projections using standard IBM benchmarks in a controlled environment. The actual throughput or performance that any user will experience will vary depending upon considerations such as the amount of multiprogramming in the user's job stream, the I/O configuration, the storage configuration, and the workload processed. Therefore, no assurance can be given that an individual user will achieve throughput or performance improvements equivalent to the ratios stated here.

Photographs shown are of engineering prototypes. Changes may be incorporated in production models.