Centre Number	Candidate Number	Name
	-	NATIONAL EXAMINATIONS ertificate of Secondary Education
MATHEMATICS		0580/01 0581/01
Paper 1		October/November 2003
Additional Mater	ials: Electronic calcula Geometrical instru Mathematical tab Tracing paper (op	uments les (optional)
	mber, candidate number	and name on all the work you hand in. provided on the Question Paper.

The number of marks is given in brackets [] at the end of each question or part question.

The total of the marks for this paper is 56.

Electronic calculators should be used.

If the degree of accuracy is not specified in the question, and if the answer is not exact, give the answer to three significant figures. Give answers in degrees to one decimal place. For  $\pi$ , use either your calculator value or 3.142.

If you have been given a label, look at the details. If any details are incorrect or missing, please fill in your correct details in the space given at the top of this page.

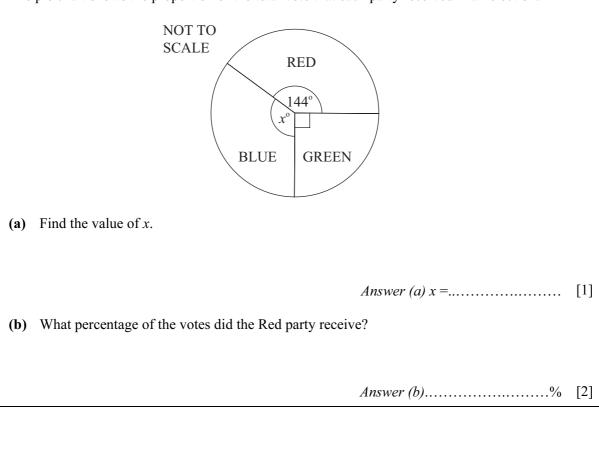
Stick your personal label here, if provided.

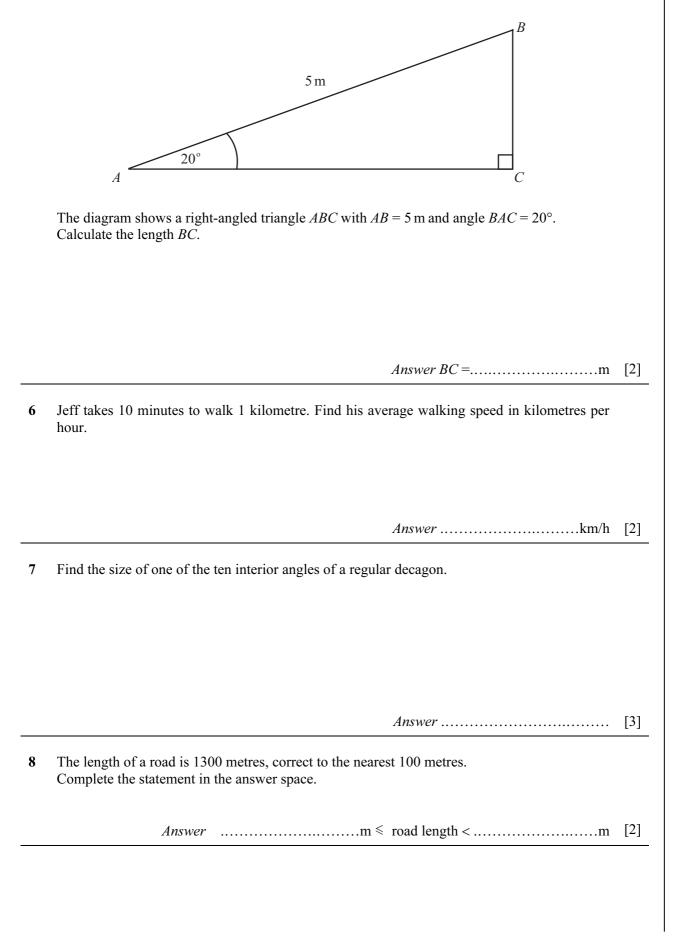
## For Examiner's Use

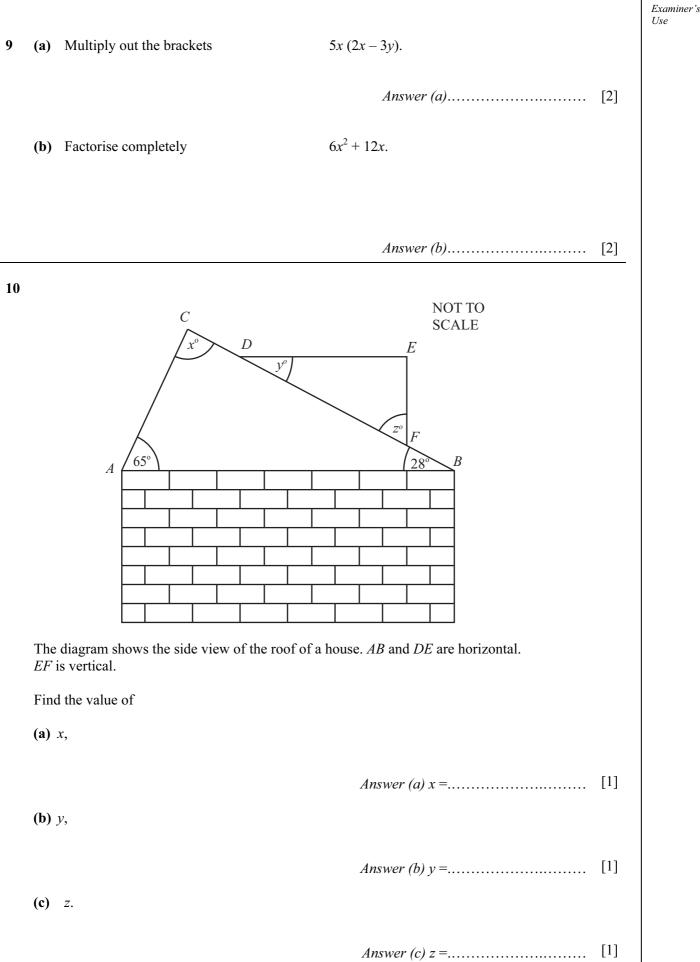
This document consists of  ${\bf 8}$  printed pages.

Write 0.4 kilograms in grams. 1 Answer......grams [1] The price of a book is \$18. Sara is given a discount of 15%. 2 Work out this discount. Answer \$..... [2] 3 Ν S U S А Susan writes the letters of her name on five cards. One of the five cards is chosen at random. Find the probability that the letter on the card is *Answer* (*a*)..... S, [1] **(a) (b)** E. Answer (b)..... [1] 4 A country has three political parties, the Reds, the Blues and the Greens.

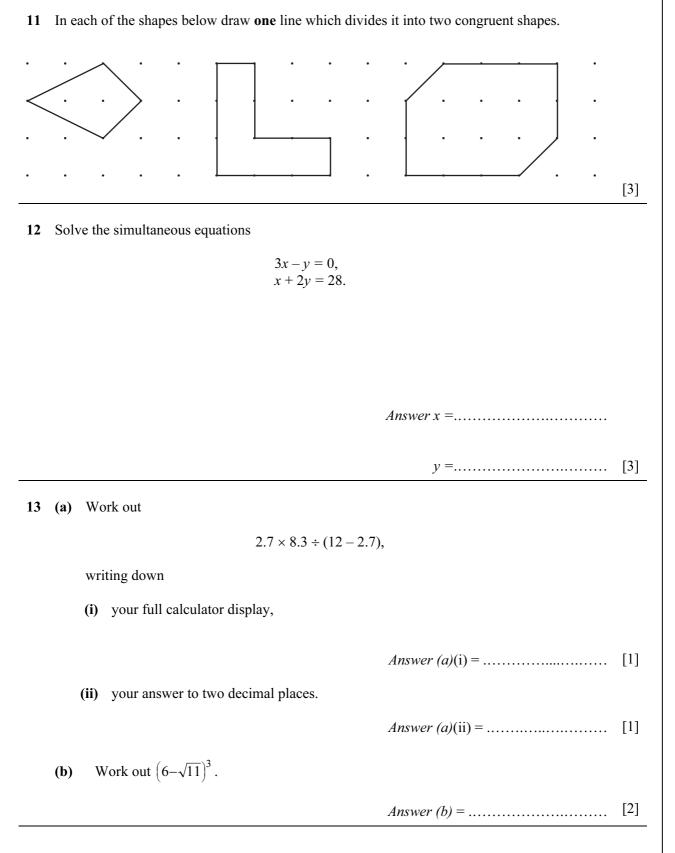
The pie chart shows the proportion of the total vote that each party received in an election.







For



14	4 The temperatures at sunrise in Bern	ne on the seven days of one week were:
----	---------------------------------------	--

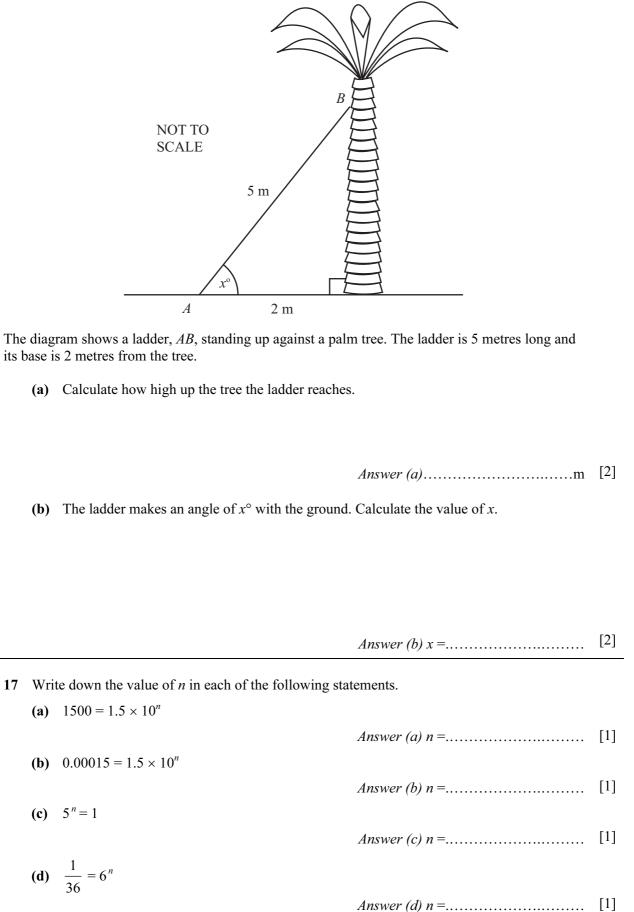
Sunday	-1 °C
Monday	-7 °C
Tuesday	-6 °C
Wednesday	1 °C
Thursday	3 °C
Friday	0 °C
Saturday	-4 °C

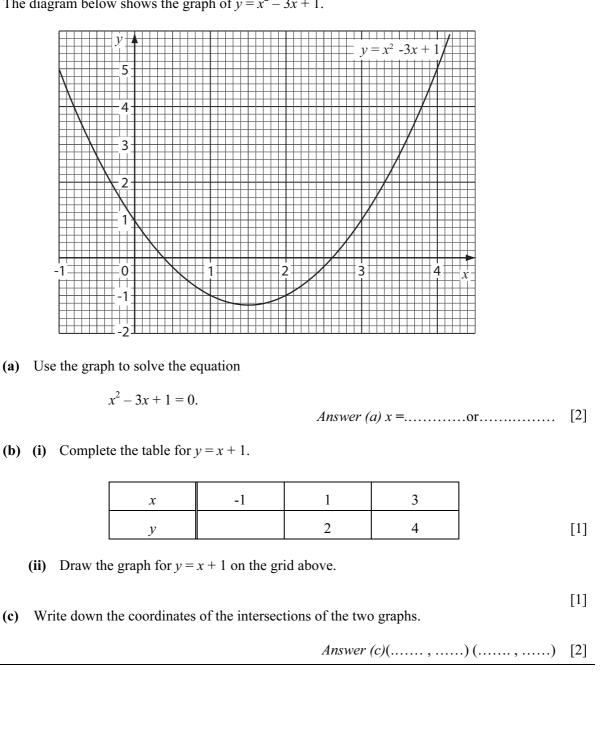
(a) List the days on which the temperature at sunrise was less than $-3$ °C.				
Answer (a)	[1]			

(b) Work out the mean (average) of the seven temperatures.

		Answer (b)°C	[3]
15	(a) Work out each of the following as a decimal.		
	(i) 28%		
	(ii) $\frac{275}{1000}$	<i>Answer (a)</i> (i)	[1]
	(iii) $\frac{2}{7}$	Answer (a)(ii)	[1]
		Answer (a)(iii)	[1]
	(b) Write 28%, $\frac{275}{1000}$ and $\frac{2}{7}$ in order of the size, so	mallest first.	
		Answer (b)	[1]

16





```
18 The diagram below shows the graph of y = x^2 - 3x + 1.
```