

UNIVERSITY OF CAMBRIDGE INTERNATIONAL EXAMINATIONS International General Certificate of Secondary Education

CANDIDATE NAME			
CENTRE NUMBER		CANDIDATE NUMBER	
BIOLOGY			0610/02
Paper 2 Core			May/June 2009
			1 hour 15 minutes
Candidates ans	wer on the Question Paper.		
No Additional M	aterials are required.		

READ THESE INSTRUCTIONS FIRST

Write your Centre number, candidate number and name on all the work you hand in.

Write in dark blue or black pen.

You may use a pencil for any diagrams or graphs.

Do not use staples, paper clips, highlighters, glue or correction fluid.

DO NOT WRITE IN ANY BARCODES.

Answer all questions.

At the end of the examination, fasten all your work securely together. The number of marks is given in brackets [] at the end of each question or part question.

For Exam	For Examiner's Use		
1			
2			
3			
4			
5			
6			
7			
8			
9			
Total			

This document consists of 17 printed pages and 3 blank pages.



1 Fig.1.1 shows six arthropods, each of which could carry disease organisms.

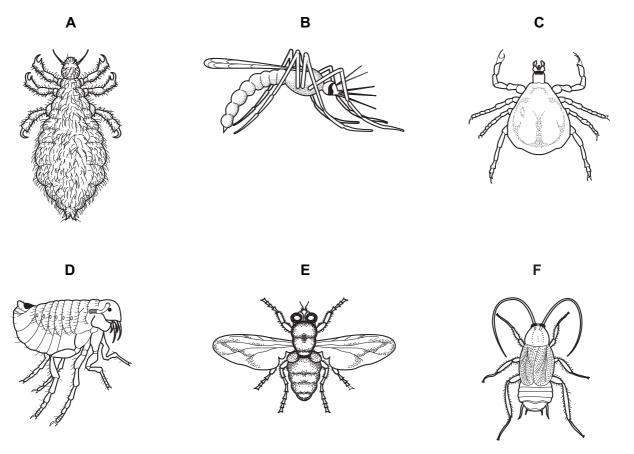


Fig. 1.1

Use the key to identify each of the arthropods. Write the name of each arthropod in the correct box of Table 1.1. As you work through the key, tick (\checkmark) the boxes in Table 1.1 to show how you identified each arthropod.

Arthropod **A** has been completed for you as an example.

Key

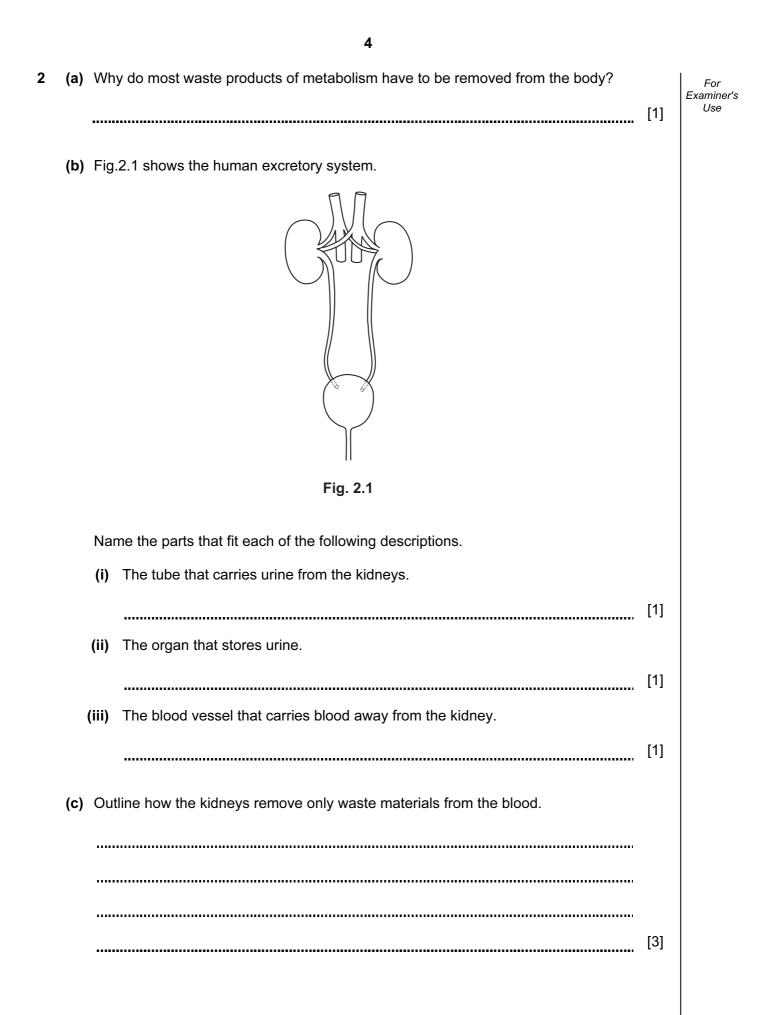
		arthropod
	Wings present Wings absent	go to 2 go to 4
	Wings shorter than abdomen Wings longer than abdomen	go to 3 Musca
3 (a) (b)	Abdomen long and narrow Abdomen short and broad	Anopheles Periplaneta
	Has three pairs of legs Has four pairs of legs	go to 5 Ornithodorus
5 (a) (b)	One pair of legs shorter than the other pairs All pairs of legs of similar length	Pulex Pediculus

Table 1.1

	1 (a)	1 (b)	2 (a)	2 (b)	3 (a)	3 (b)	4 (a)	4 (b)	5 (a)	5 (b)	name of arthropod
Α		\checkmark					\checkmark			\checkmark	Pediculus
В											
С											
D											
Е											
F											

[5]

[Total: 5]



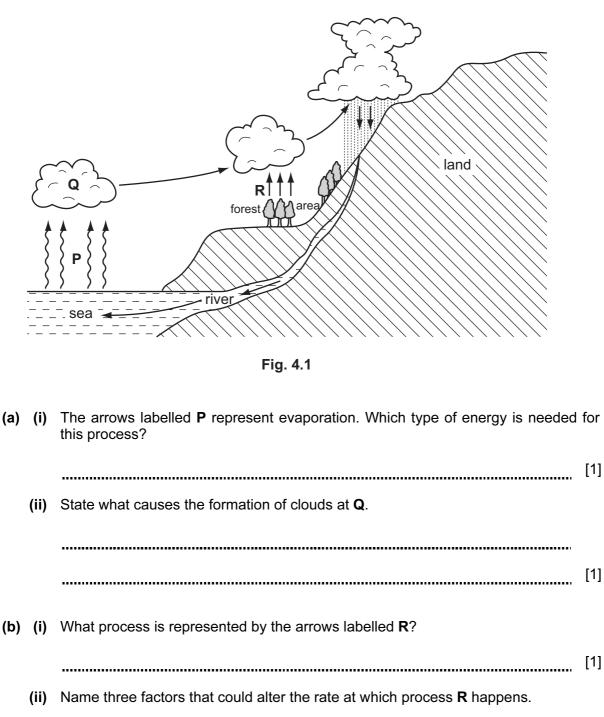
(d) Exc (i)	cess amino acids cannot be stored in the body and have to be broken down. Where are excess amino acids broken down?		For Examiner's Use
		[1]	
(ii)	Which waste chemical is formed from the breakdown of excess amino acids?		
		[1]	
	[Total:	9]	

(a)	Sex	ual reproduction in flowering plants involves both pollination and fertilisation.	l	For Examiner's
	(i)	Explain the difference between pollination and fertilisation.		Use
			[3]	
	(ii)	Name the part of a flower where pollination happens.		
	(,		[1]	
	/		נין	
	(iii)	Name the part of a flower where fertilisation happens.		
			[1]	
(b)		rual reproduction in flowers results in the production of seeds and fruits. From wh t of a flower is each of these formed?	lich	
	see	ed		
	frui	t	[2]	
(c)	Des	scribe the role of the wind in the life cycle of some flowering plants.		
			[2]	
		[Total	· 01	

3

4 Fig. 4.1 shows the water cycle.





1. _____

2.

3. _____

[3]

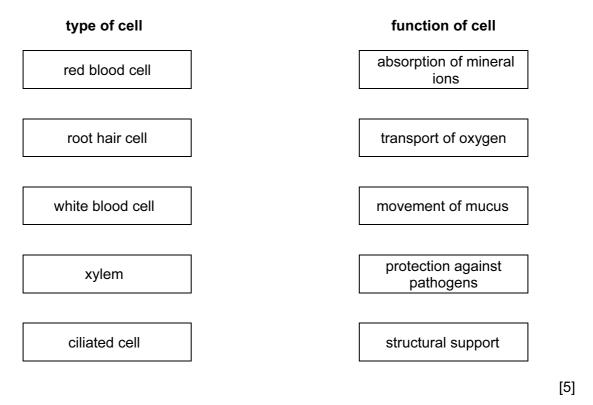
(c) A logging company wants to cut down the forest area. For Use (i) Suggest what effects this deforestation might have on the climate further inland. Explain your answer. [2] (ii) State two other effects deforestation could have on the environment. 1. _____ 2. [2]

[Total: 10]

Examiner's

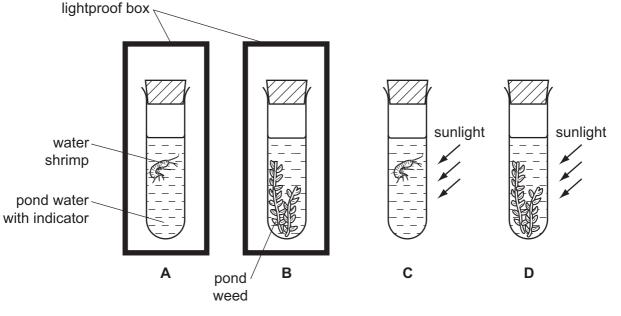
5 Five types of animal and plant cells and five possible functions of such cells are shown below.

Draw **one** straight line from each type of cell to a function of that cell.



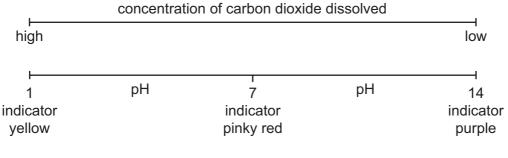
[Total: 5]

For Examiner's Use **6** Fig. 6.1 shows four test-tubes that were set up and left for six hours at a constant warm temperature.





Hydrogencarbonate indicator (bicarbonate indicator) changes colour depending on the pH of gases dissolved in it, as shown in Fig. 6.2.





After six hours the colour of the indicator in all four tubes had changed.

(a) (i) Complete Table 6.1 to predict the colour of the indicator after six hours.

т	้ล	h	le	6.	1
	α	υ	1C	υ.	

tube	colour of indicator at start	colour of indicator after six hours
А	pinky red	
В	pinky red	
С	pinky red	
D	pinky red	

For

Examiner's Use

- (b) Fig. 6.3 shows a fifth tube, **E**, set up at the same time and in the same conditions as tubes **C** and **D**.

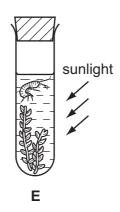


Fig. 6.3

Suggest and explain the possible colour of the indicator in tube E after six hours.

colour of indicator	
explanation	
	 [3]

[Total: 11]

For

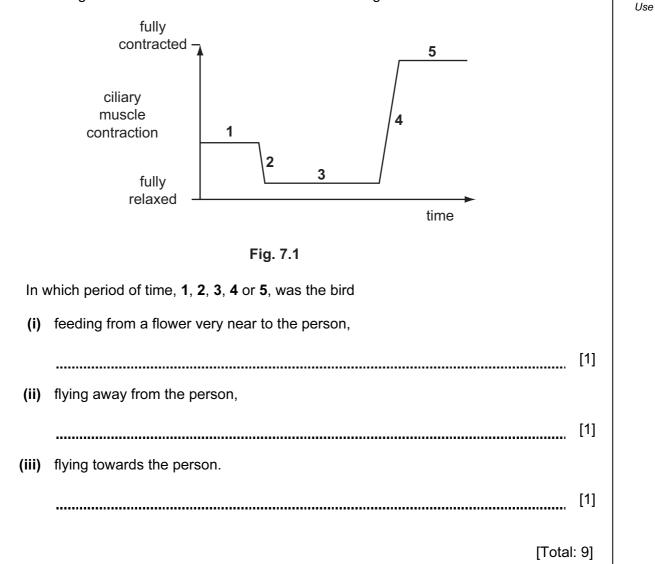
Examiner's Use

For Examiner's Use

7 (a) Complete the following paragraph using appropriate words.

	Ser	se organs are composed of groups of cells that	
	resp	oond to specific The sense organs that respond to	
	che	micals are the and the	[4]
(b)		eye is a sense organ that focuses light rays by changing the shape of its . It does this by contracting its ciliary muscles.	
	(i)	What links the ciliary muscles to the lens?	
			[1]
	(ii)	Describe the change in shape of the lens when a person looks from a near object to a distant object.	
			[1]

(c) Fig. 7.1 shows changes in the contraction of the ciliary muscles as a person watches a humming bird move from flower to flower while feeding on nectar. Examiner's



For

8 Fig. 8.1 shows the male reproductive system.

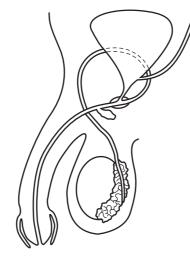


Fig. 8.1

(a)	a) Using a label line and the letters given, label on Fig. 8.1,						
	(i)	G where gametes are formed,	[1]				
	(ii)	S the sperm duct,	[1]				
	(iii)	T where testosterone is formed,	[1]				
	(iv)	U the urethra.	[1]				
(b) Describe two secondary sexual characteristics regulated by testosterone.1.							
	2.						
			[2]				

For Examiner's Use (c) Choose words from the list to complete each of the spaces in the paragraph. Each word may be used once only and some words may not be used at all. Examiner's

	four	diploid	double	half				
	haploid	meiosis	mitosis	two				
Gametes are formed by the division of a nucleus, a process called								
. This process produces a total of								
cells from the original cell. Each of these cells has a nucleus described as being								
and each nucleus contains								
the number of ch	romosomes	present in the	original nucle	eus. [4]				

[Total: 10]

For

Use

9	Modern technology can be used to increase the yield of crops.							
	(a)) The use of chemicals, such as fertilisers, herbicides and pesticides, is one of the developments used.						
		(i)	Name two mineral ions commonly included in fertilisers.					
			1					
			2	[1]				
		(ii)	Explain the dangers to the local environment of the overuse of fertilisers on farmland.					
				[4]				
		(iii)	Suggest how the use of herbicides can be of benefit to crop plants.	[4]				
				101				
		()	Our seat thus does not a function and the idea on formal and	[3]				
		(1V)	Suggest two dangers of using pesticides on farmland.					
			1					
			2.					
				[2]				

(b)	Artificial selection and genetic engineering can also be used to increase crop yields.		For Examiner's
	Explain the difference between these two techniques.		Use
	[[2]	
	[Total: 12	2]	

BLANK PAGE

BLANK PAGE

BLANK PAGE

Permission to reproduce items where third-party owned material protected by copyright is included has been sought and cleared where possible. Every reasonable effort has been made by the publisher (UCLES) to trace copyright holders, but if any items requiring clearance have unwittingly been included, the publisher will be pleased to make amends at the earliest possible opportunity.

University of Cambridge International Examinations is part of the Cambridge Assessment Group. Cambridge Assessment is the brand name of University of Cambridge Local Examinations Syndicate (UCLES), which is itself a department of the University of Cambridge.