
UNIVERSITY OF CAMBRIDGE INTERNATIONAL EXAMINATIONS International General Certificate of Secondary Education

	BIOLOGY			
	Paper 3 Extended		0610/0	••
		October/No	vember 200	6
	Candidates answer on the Question Pape No Additional Materials are required		r 15 minute	s
Candidate Name				
Centre Number		Candidate Number		
READ THESE	INSTRUCTIONS FIRST			
Write your Cer	ntre number, candidate number and name	on all the work you hand i	n.	
Write in dark b	lue or black pen.			
-	a pencil for any diagrams or graphs.			
	ples, paper clips, highlighters, glue or cor	rection fluid.		
	TE IN THE BARCODE.	T DACEC		
DO NOT WRIT	TE IN THE GREY AREAS BETWEEN TH	E PAGES.	For Exam	niner's Use
Answer all que	estions.		1	
3 446			2	
The number of	f marks is given in brackets [] at the end	of each question or	3	
part question.			3	



1 Fig. 1.1 shows five mammals.



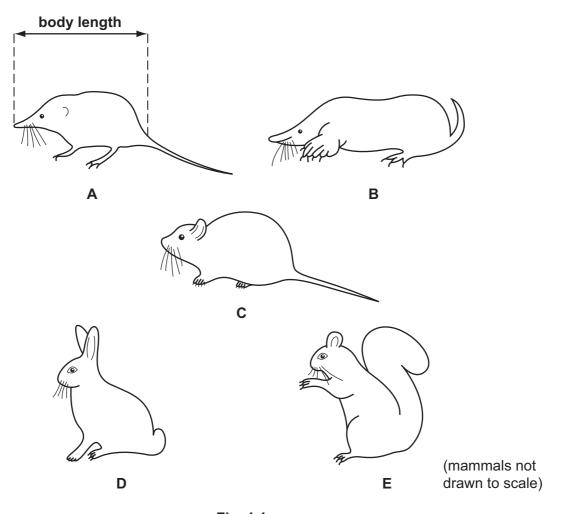


Fig. 1.1

(a) Use the key to identify each of these mammals. Write the letter for each mammal in Table 1.1.

1 tail more than half that of body length tail less than half that of body length

2 ears at top of head, with thick tail ears at side of head, with thin tail

3 nose pointed, nose length longer than its depth nose blunt, nose length shorter than its depth

4 front legs as wide or wider than long front legs longer than wide

go to 2

go to 4

Sciurus caroliniensis

go to 3

Sorex araneus

Clethrionomys glareolus

Talpa europaea

Oryctolagus cuniculus

Table 1.1

name of mammal	letter
Clethrionomys glareolus	
Oryctolagus cuniculus	
Sciurus caroliniensis	
Sorex araneus	
Talpa europaea	

[4]

(b) Fig. 1.2 shows a young deer feeding from its mother.




Fig. 1.2

State two features of the deer, visible in Fig. 1.2, that distinguish mammals from other vertebrates.

1	
2	[2]

[Total: 6]

2 A human tooth was suspended in hydrochloric acid and left for 24 hours, as shown in Fig. 2.1. When the tooth was removed and washed, the lower part, to which the cotton was attached, was no longer hard, but soft and rubbery. After replacing the tooth in the acid for another 24 hours, the rest of the tooth was also soft.

For Examiner's Use

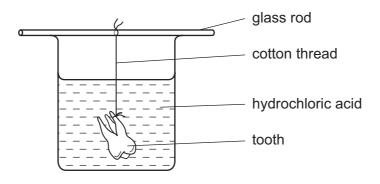


Fig. 2.1

(a)	(i)	Name the part of the tooth to which the cotton was attached.
		[1]
	(ii)	Name the type of human tooth used in this experiment. State two reasons for your answer.
		Type of tooth
		Reason 1
		Reason 2
		[3]
	(iii)	With reference to tooth structure, suggest and explain why the lower part of the tooth became soft before the upper part.
		[3]





Fig. 2.2

(b)	State and explain two reasons why regular brushing with this toothpaste would help to protect teeth from decay.
	1
	2
	[4]
(c)	Brushing is not the only way of protecting teeth from decay.
	State two other ways of maintaining healthy teeth.
	1
	2
	[2]
	[Total: 13]

3

,	.		
(i)	State th	he term used for cutting down and clearing areas of forest.	
			•••
(ii)		ete Table 3.1, to state different reasons why forests are cut down. Then done for you.	ne
		Table 3.1	
		reason	
	1	for agricultural land	
	2		
	3		
(iii)	Outline	e and explain the likely effects of clearing forests.	•••
(iii)	Outline	e and explain the likely effects of clearing forests.	•••
(iii)	Outline	and explain the likely effects of clearing forests.	
(iii)	Outline	and explain the likely effects of clearing forests.	
(iii)	Outline	and explain the likely effects of clearing forests.	
(iii)	Outline	and explain the likely effects of clearing forests.	
(iii)	Outline	and explain the likely effects of clearing forests.	
(iii)	Outline	e and explain the likely effects of clearing forests.	
(iii)	Outline	e and explain the likely effects of clearing forests.	
(iii)	Outline	e and explain the likely effects of clearing forests.	
(iii)	Outline	e and explain the likely effects of clearing forests.	

© UCLES 2006

(b) Soya beans and beef produced on the land are both good sources of protein. Table 3.2 shows the nutritional content of products made from soya and beef.

Table 3.2

	nu	tritional content p	per 100 g of prod	duct
product	energy / kJ	protein / g	saturated fat / g	fibre / g
corned beef	905	26.9	12.1	0.0
soya sausages	1128	19.0	2.1	2.0

(i)	Using data from Table 3.2, state and explain two reasons why soya sausages may be healthier than corned beef as a major item in the diet.
	1
	2
	[4]
(ii)	Soya beans are harvested from plants. Corned beef is produced from cattle that have fed on grass.
	Explain why it is more energy efficient for humans to eat soya products as a source of protein than corned beef. Use the food chains involved to support your answer.
	[4]
	[Total: 17]

4 Fig. 4.1 shows the change in percentage of disease-causing bacteria that were resistant to the antibiotic penicillin from 1991 to 1995.

For Examiner's Use

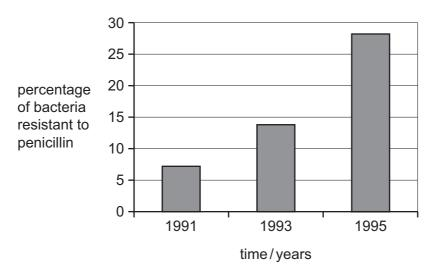


Fig. 4.1

a)	(i)	Describe the change in the percentage of bacteria resistant to penicillin between 1991 and 1995.
		[2]
	(ii)	Explain how a population of antibiotic-resistant bacteria can develop.
		[4]

(b)	 Although bacteria can cause disease, many species are useful in processes such a food production and maintaining soil fertility. 	
	(i)	Name one type of food produced using bacteria.
		[1]
	(ii)	Outline the role of bacteria in maintaining soil fertility.
		[3]

(c) Bacteria are also used in genetic engineering.

Fig. 4.2 outlines the process of inserting human insulin genes into bacteria using genetic engineering.

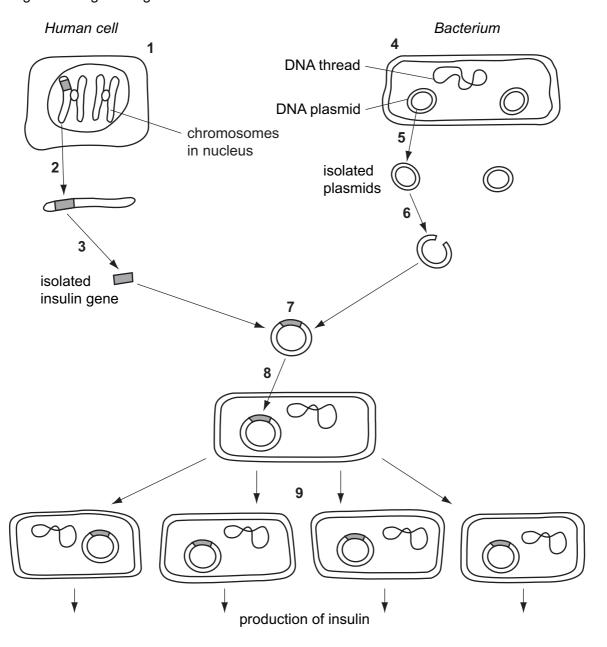


Fig. 4.2

Complete the table below by identifying **one** of the stages shown in Fig. 4.2 that matches **each** description.

For Examiner's Use

description of the stage	number of the stage
the plasmids are removed from the bacterial cell	
a chromosome is removed from a healthy human cell	
plasmids are returned to the bacterial cell	
restriction endonuclease enzyme is used	
bacterial cells are allowed to reproduce in a fermenter	

[5]

[Total: 15]

12 (a) A typical dicotyledonous leaf contains a number of different types of cells, including: 5 guard cells, palisade mesophyll, spongy mesophyll and upper epidermal cells. Using the types of cells listed above, complete the table by writing the types of cells in the order that sunlight passes through them, (ii) stating the proportion of chloroplasts in each of the types of cells. Use the terms none, some and many. number of type of cell chloroplasts [3] Stomatal pores are surrounded by pairs of guard cells. When the stomata are closed the rate of photosynthesis is affected, due to a limiting factor. (b) (i) Write a balanced equation, using chemical symbols, for the process of photosynthesis. [2] (ii) Define the term *limiting factor*.

(iii) State the factor that limits photosynthesis when the stomata are closed.

For Examiner's Use

[2]

[1]

(c)	Vas	scular bundles, containing xylem and phloem tissue, are situated in the leaf.
	(i)	Describe the structure of xylem tissue.
		[3]
	(ii)	State the functions of xylem and phloem.
		Function of xylem
		Function of phloem
		[4]
(d)		me plants close their stomata during the hottest part of the day, despite the effect on otosynthesis. Suggest what benefit this might be to the plants.
		[1]
		[Total: 16]

6 Fig. 6.1 shows a side view of the female reproductive system.



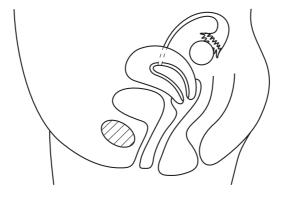


Fig. 6.1

- (a) Using label lines and the letters given, label the following on Fig. 6.1.
 - **S.** where the penis is inserted during sexual intercourse
 - **D.** where a diaphragm (cap) would be placed to prevent pregnancy
 - M. where an ovum matures
 - F. where an ovum would be fertilised
 - **E.** where an embryo would become implanted

[5]

(b)) Exp	lain	how
-----	-------	------	-----

(i)	the ovum passes down to the uterus,	
		••••
		[2]
(ii)	the structure of a sperm enables it to reach the ovum,	
		[2]
(iii)	a zygote has a diploid number of chromosomes,	[-]
		[2]

g	ign durin	remains	menstruation broken down.	•			(IV)
••					 	 	
<u>']</u>	[2				 	 	
3]	[Total: 13						

BLANK PAGE

Permission to reproduce items where third-party owned material protected by copyright is included has been sought and cleared where possible. Every reasonable effort has been made by the publisher (UCLES) to trace copyright holders, but if any items requiring clearance have unwittingly been included, the publisher will be pleased to make amends at the earliest possible opportunity.

University of Cambridge International Examinations is part of the University of Cambridge Local Examinations Syndicate (UCLES), which is itself a department of the University of Cambridge.