UNIVERSITY OF CAMBRIDGE INTERNATIONAL EXAMINATIONS International General Certificate of Secondary Education

	BIOLOGY Paper 2	0610/02
	Candidates answer on the Question Pape No Additional Materials are required	October/November 2006 er. 1 hour 15 minutes
Candidate Name		
Centre Number		Candidate Number

READ THESE INSTRUCTIONS FIRST

Write your Centre number, candidate number and name on all the work you hand in.

Write in dark blue or black pen.

You may use a pencil for any diagrams or graphs.

Do not use staples, paper clips, highlighters, glue or correction fluid.

DO NOT WRITE IN THE BARCODE.

DO NOT WRITE IN THE GREY AREAS BETWEEN THE PAGES.

Answer all questions.

At the end of the examination, fasten all your work securely together. The number of marks is given in brackets [] at the end of each question or part question.

For Exam	iner's Use
1	
2	
3	
4	
5	
6	
7	
8	
9	
Total	

This document consists of 17 printed pages and 3 blank pages.



1 Four of the classes of vertebrates and five possible descriptions of these classes are shown below.

Draw a straight line to match each class of vertebrate to its description.

class of vertebrate description body with naked skin, two pairs of limbs body with naked skin, two pairs of limbs bird body with hair, two pairs of limbs fish body with feathers, one pair of wings mammal body with scales, with fins reptile body with scaly skin, two pairs of limbs or no limbs

Fig. 1.1

[Total: 4]

For

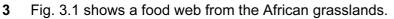
Examiner's Use 2 (a) Many communities treat their sewage and release non-polluting water into a local river. For Examiner's Use What is meant by the term sewage? [2] (b) Sometimes the sewage treatment works cannot deal with all of the sewage and untreated material is released into the river. Suggest the likely effects of releasing untreated sewage into a river. [4] [Total: 6]

hawk baboon bababoon baboon ba

4



(a)	(i)	Name an organism from this food web that is a	
		primary consumer	[1]
		tertiary (third level) consumer	[1]
		producer	[1]
	(ii)	Using information only from Fig. 3.1, complete the food chain.	
		\rightarrow \rightarrow \rightarrow \rightarrow leopard	[1]



© UCLES 2006

(b) Fig. 3.2 shows a pyramid of numbers for a food chain from this food web.

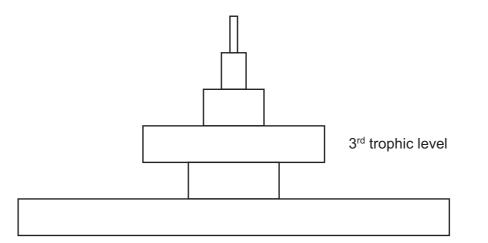


Fig. 3.2

Which organism in the food web would occupy the 3^{rd} trophic level in this pyramid of numbers?

[1]

(c) In some years a plague of locusts occurs.

Predict and explain what could happen to the population of baboons when this occurs.

[4]

[Total: 9]

For Examiner's Use 4 A survey of berries from a number of bushes of one species in a school grounds showed variation in their mass. Berries were collected at random and 50 had their mass determined. Table 4.1 shows the results of their investigation.

For Examiner's Use

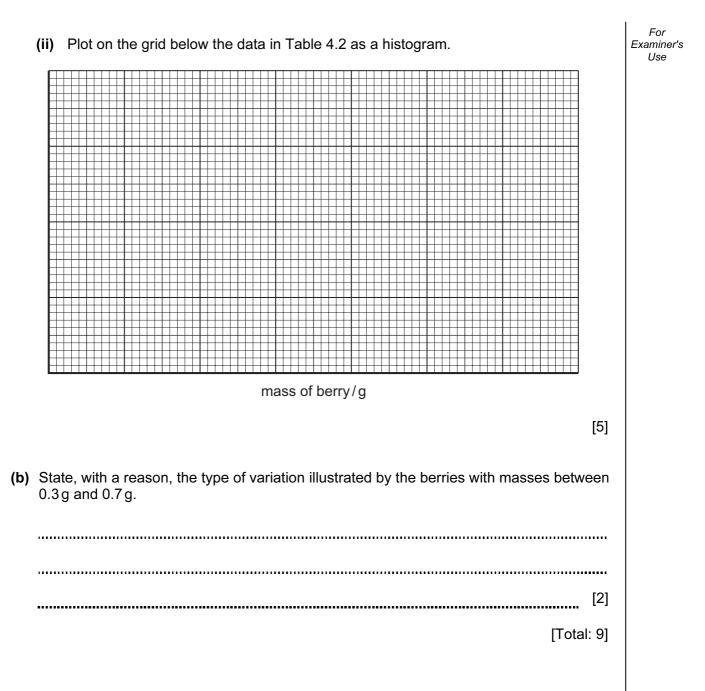
	mas	s of berry	y/g	
1.3	0.6	1.6	1.3	1.2
1.0	1.3	1.2	0.4	1.1
1.3	0.9	0.4	1.4	1.2
1.0	1.0	0.6	1.5	1.2
1.1	0.5	1.1	1.3	1.1
0.3	1.3	0.5	1.2	0.5
1.1	1.3	1.0	0.6	1.4
1.4	1.2	1.4	1.2	1.3
0.6	1.3	1.2	0.7	1.2
0.5	0.6	1.3	1.3	1.4

Table 4.1

(a) (i) Complete Table 4.2 for the number of berries of mass 1.2 g and 1.3 g.

Table	4.2
-------	-----

mass of berry / g	number of
	individuals
0.3	1
0.4	2
0.5	4
0.6	5
0.7	1
0.8	0
0.9	1
1.0	4
1.1	5
1.2	
1.3	
1.4	5
1.5	1
1.6	1



5 (a) Fig. 5.1 shows a dicotyledonous flower in section.



For Examiner's Use



Label on Fig. 5.1 using label lines

(i)	a petal,	[1]
(ii)	a sepal,	[1]
(iii)	a stamen.	[1]

(b) Table 5.1 shows one difference between insect-pollinated flowers and wind-pollinated flowers. Complete Table 5.1 by listing **three** more differences.

Table \$	5.1
----------	-----

insect-pollinated flowers	wind-pollinated flowers
bright coloured petals	green petals that are not obvious

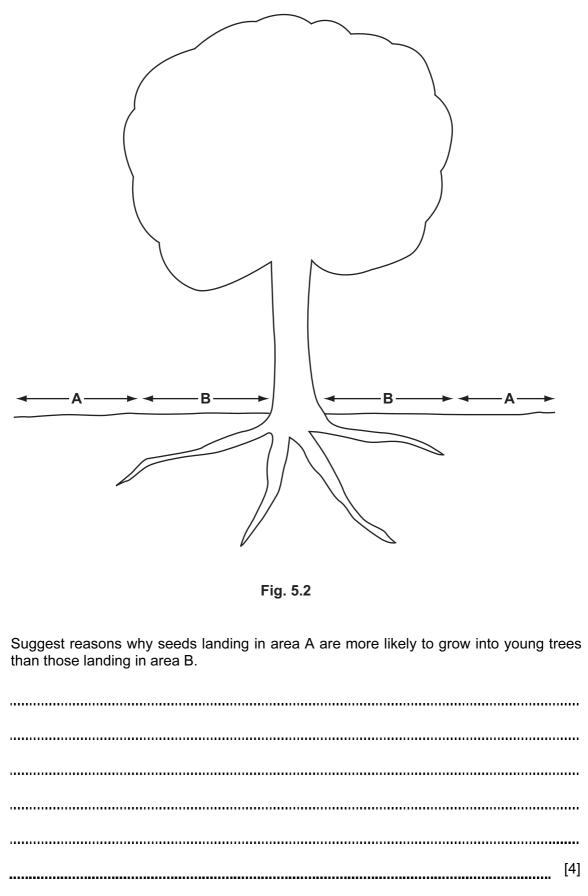
[3]

(c)	(i)	State where pollination happens in a flower.		For Examiner's
			[1]	Use
	(ii)	State where fertilisation happens in a flower.		
			[1]	

QUESTION 5 CONTINUES ON PAGE 10

(d) Fig. 5.2 shows a tree and the surrounding ground where seeds may land when they are dispersed from the tree.

For Examiner's Use



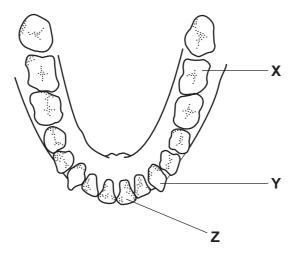
[Total: 12]

BLANK PAGE

11

QUESTION 6 IS ON PAGE 12

6 Fig. 6.1 shows the teeth in the lower jaw of an adult human.





(a)	(i)	Name the teeth labelled X, Y and Z.
		X
		Υ
		Z [3]
	(ii)	Describe the functions of teeth X and Z .
		x
		Ζ
		[2]
(b)	Nar teet	ne one mineral and one vitamin that are essential for the healthy development of h.
	min	eral
	vita	min [2]

(c) Fig. 6.2 shows a section through a tooth.

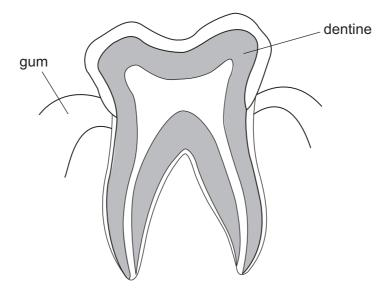


Fig. 6.2

(i) Tooth decay is caused by bacteria getting into the dentine. Explain how bacteria can enter the dentine.

	[3]
(ii)	List three actions you could take to reduce the risk of tooth decay.
	1
	2
	3
	[3]
	[Total: 13]

7	(a)	Des	scribe two ways in which arteries differ in structure from veins.	For Examiner's
		1 .		Use
		2	[2]	
	(15)	(1)		
	(D)	(i)	Name the artery that carries blood with a low oxygen concentration. [1]	
		(ii)	State in which organ urea is added to the blood and in which organ it is removed from the blood.	
			urea added to blood	
			urea removed from blood [2]	
	(c)	(i)	State how many times a red blood cell must pass through the heart when it travels from the lungs and returns to the lungs.	
			[1]	
		(ii)	The heart beats more than 100 000 times every day. It is vital that the heart remains healthy.	
			List three ways of keeping your heart healthy.	
			1	
			2	
			2	
			3[3]	
			[5] [Total: 9]	

BLANK PAGE

15

QUESTION 8 IS ON PAGE 16

8 (a) Fig. 8.1 shows a section through a leaf. A leaf is designed for photosynthesis and this process provides a supply of simple sugars for a plant.

chloroplast spongy mesophyll cells stoma

Fig. 8.1

(i) State the function of the chloroplasts in photosynthesis.

[1]
 (ii) Describe and explain the advantage of the distribution of the chloroplasts as shown in Fig. 8.1.
 [2]
 (iii) Suggest the function of the stomata and the spaces between the spongy mesophyll cells in the process of photosynthesis.
 [3]

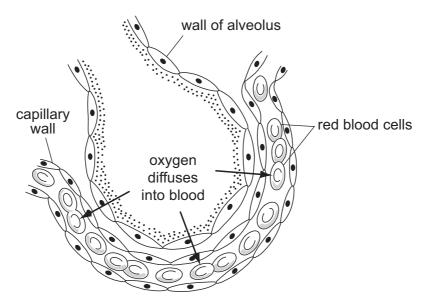
For Examiner's Use

(b)	(i)	Name the tissue that transports the sugars made by photosynthesis to other parts of the plant.	For Examiner's Use
		[1]	
	(ii)	Name the mineral ion that is used to form proteins.	
		[1]	
		[Total: 8]	

18

For Examiner's Use

9 Fig. 9.1 shows an alveolus in which gaseous exchange takes place.





(a) (i) Define the term diffusion. [2] (ii) State what causes oxygen to diffuse into the blood from the alveoli. [1] (iii) List three features of gaseous exchange surfaces in animals, such as humans. 1 2 3 [3]

(b) (i) At high altitudes there is less oxygen in the air than at sea level. Suggest how this might affect the uptake of oxygen in the alveoli. Examiner's [2] (ii) In the past some athletes have cheated by injecting themselves with extra red blood cells before a major competition. Predict how this increase in red blood cells might affect their performance. [2] [Total: 10]

For

Use

BLANK PAGE

Permission to reproduce items where third-party owned material protected by copyright is included has been sought and cleared where possible. Every reasonable effort has been made by the publisher (UCLES) to trace copyright holders, but if any items requiring clearance have unwittingly been included, the publisher will be pleased to make amends at the earliest possible opportunity.

University of Cambridge International Examinations is part of the University of Cambridge Local Examinations Syndicate (UCLES), which is itself a department of the University of Cambridge.