Centre Number	Candidate Number	Name	
UNIVERSITY OF CAMBRIDGE INTERNATIONAL EXAMINATIONS			

International General Certificate of Secondary Education

BIOLOGY

0610/05

Paper 5 Practical Test

May/June 2006

1 hour

Candidates answer on the Question Paper. Additional Materials: As listed in Instructions to Supervisors.

READ THESE INSTRUCTIONS FIRST

Write your Centre number, candidate number and name on all the work you hand in. Write in dark blue or black pen. You may use a pencil for any diagrams or graphs. Do not use staples, paper clips, highlighters, glue or correction fluid.

Answer **both** questions.

At the end of the examination, fasten all your work securely together. The number of marks is given in brackets [] at the end of each question or part question.

For Examiner's Use		
1		
2		
Total		

This document consists of 7 printed pages and 1 blank page.



Answer **both** questions.

2

Write your answers in the spaces provided.

- 1 In this question you are to investigate the energy content of food substances.
 - Fig. 1.1 shows the apparatus you will use.

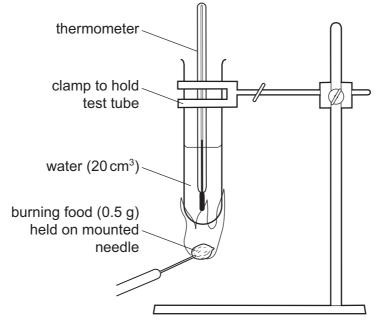


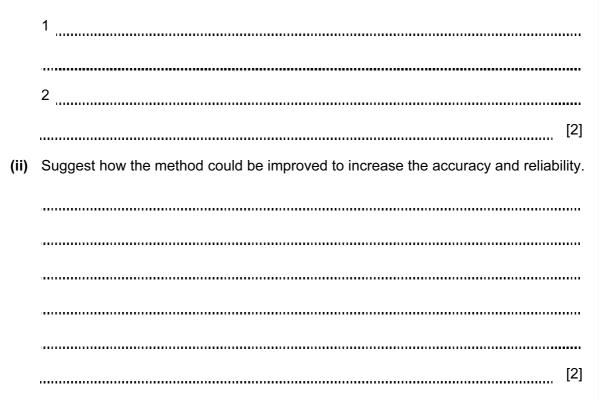
Fig. 1.1

- Measure 20 cm³ of water and pour into the test tube.
- Clamp the test tube in the stand as shown in Fig. 1.1.
- (a) (i) Draw a table in which information about the mass of the food S1, volume of water, its initial and final temperatures and rise in temperature will be recorded.

٠	Measure and record the temperature of the water.		
•	Carefully stick the mounted needle into the food S1.		
•	Hold the food in a flame until it starts to burn.		
•	Move the food so that it is burning under the test tube (see Fig. 1.1).		
•	Keep the food under the test tube until the flame goes out.		
•	Try to relight the food and move it under the test tube again.		
•	Repeat until it will no longer relight.		
•	Carefully put the mounted needle down on the heatproof mat.		
•	Immediately, measure and record the temperature of the water.		
(ii)	Complete the table.		[3]
The (iii)	e energy contained in the food S1 can be calculated using the formula $Energy = \frac{volume \text{ of water } \times \text{ rise in temperature } \times 4.2}{\text{mass of food S1}}$ Use the formula to calculate the energy content (in joules per gram)		S1.
	Show your working.	1	
	Energy content =	Jg⁻¹	[3]
(iv)	Convert your answer into kilojoules per gram.		
	Energy content =	,,,,,,kJ g⁻¹	[1]

(b)	This is not a very	accurate way	of finding out t	he energy value	of a piece of food.
-----	--------------------	--------------	------------------	-----------------	---------------------

(i) Suggest **two** reasons why the result may not be accurate.




(c) Table 1.1 shows the results of similar experiments using 1g samples of different substances.

Та	ble	1.	1

substance	energy content /kJ
carbohydrate	5
fat	10
protein	2
food S1	

(i) Complete the table to show the energy content, in kJ, of 1g of food **S1**. [1]



[6]

- **2 S2** is a seedling that has been growing in moist soil in the light.
 - (a) (i) Make a large, labelled drawing of the seedling.

(ii) Measure the length of your drawing. Draw a line to show where you made the measurement.
 length of drawing
 Measure the length of the seedling.

length of seedling

Calculate the magnification of your drawing.

Show your working.

(b) S3 is a seedling of the same species as S2 that has been allowed to germinate and grow in the dark. (i) State two visible differences between S2 and S3. 1 2 [2] (ii) Suggest two reasons for these differences. 1 2 [2] (c) Suggest how you could carry out an investigation into the effect of gravity on the growth of the young root of germinating seeds. _____ [6] [Total : 19]

7

BLANK PAGE

Permission to reproduce items where third-party owned material protected by copyright is included has been sought and cleared where possible. Every reasonable effort has been made by the publisher (UCLES) to trace copyright holders, but if any items requiring clearance have unwittingly been included, the publisher will be pleased to make amends at the earliest possible opportunity.

University of Cambridge International Examinations is part of the University of Cambridge Local Examinations Syndicate (UCLES), which is itself a department of the University of Cambridge.