Centre Number	Candidate Number	Name
UNIVERS		E INTERNATIONAL EXAMINATIONS of Education Ordinary Level
AGRICULTU	RE	5038/01
AGRICULTU Paper 1	RE	5038/01

2 hours

Candidates answer Section A on the Question Paper. Additional Materials: Answer Booklet/Paper

READ THESE INSTRUCTIONS FIRST

Write your Centre number, candidate number and name on all the work you hand in. Write in dark blue or black pen.

You may use a pencil for any diagrams or graphs. Do not use staples, paper clips, highlighters, glue or correction fluid.

Section A

Answer **all** questions. Write your answers in the spaces provided on the Question Paper. You are advised to spend no longer than 1 hour on Section A.

Section B

Answer any **three** questions. Write your answers on the separate Answer Booklet/Paper provided. Enter the numbers of the Section B questions you have answered in the grid below.

At the end of the examination, fasten all your work securely together. The number of marks is given in brackets [] at the end of each question or part question.

For Examiner's Use		
Section A		
Section B	\geq	
Total		

This document consists of 14 printed pages and 2 blank pages.

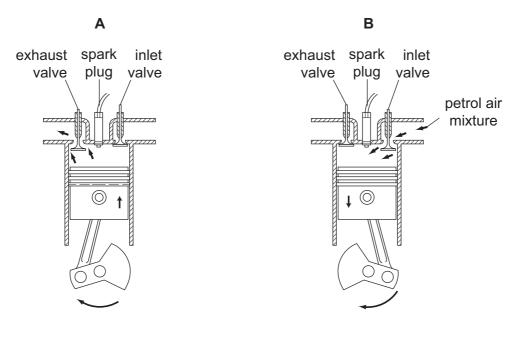


Section A

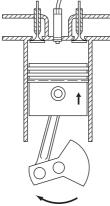
Answer all questions.

Write your answers in the spaces provided.

1 (a) Fig. 1.1 shows the strokes of a four-stroke petrol engine.







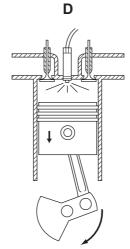


Fig 1.1

For Examiner's Use

	(i)	Write down the correct order in which the strokes occur in the engine.	
			[1]
	(ii)	What is the name of each stroke?	
		Α	
		В	
		С	
			[4]
			L · J
(b)		gular checks should be made on the levels of oil and water in an engine. What is t ction of oil and water in an engine?	the
		oil	
		water	[2]

[Total: 7]

2	(a)	What does the pH scale measure?	
			[1]
	(b)	Explain why it is important to know the pH of soil that is used for growing crops.	
			[2]

(c) A soil with the composition shown in Fig. 2.1 has a pH of 5.5.

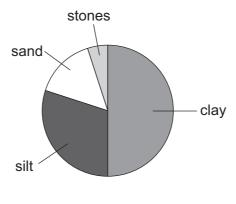



Fig. 2.1

(i) Lime is added to the soil shown in Fig. 2.1.

State two ways in which adding lime would affect this soil.

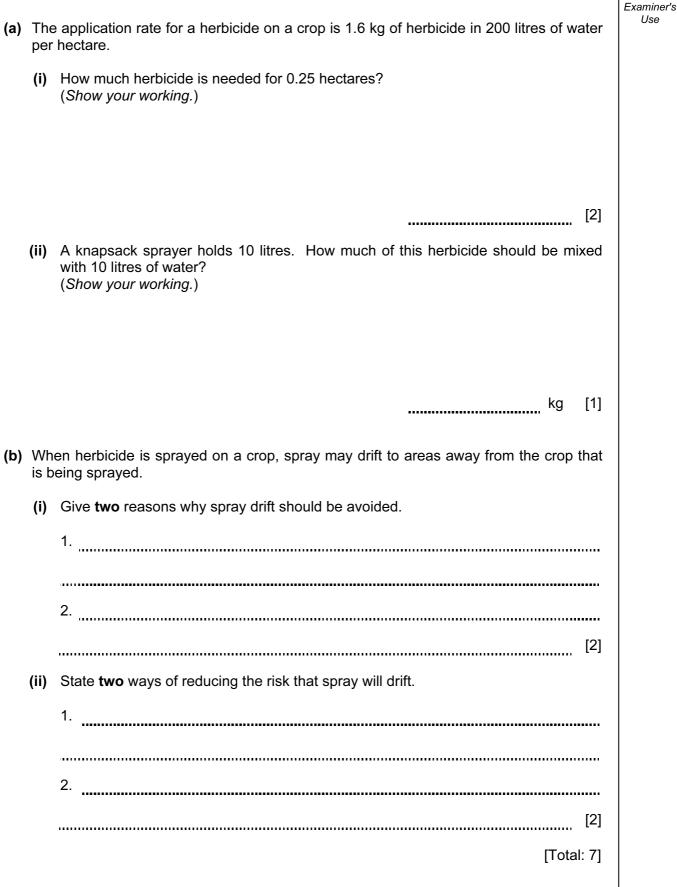
- 1.
 [2]
- (ii) A sample of the soil, shown in Fig. 2.1, is shaken with water and allowed to settle. Complete and label the diagram below, to show the sample after it has settled.



[2]

(iii) List **two** properties of a soil with the composition shown in Fig. 2.1.

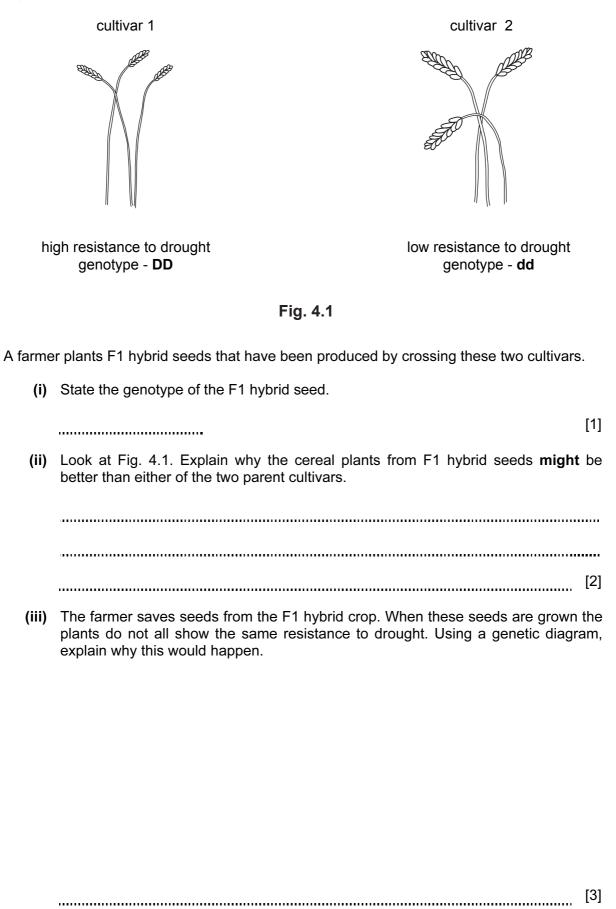
1. ______[2] [Total: 9]



For

3

4 Fig. 4.1 shows two cultivars of a cereal crop.



[Total: 6]

(a) Table 5.1 shows the stocking rate and carrying capacity for five districts in an area where livestock are grazed on unenclosed land. 5

district	stocking rate / hectares per livestock unit	carrying capacity / hectares per livestock unit
Α	9	16
В	24	9
С	12	12
D	3	12
Е	77	26

Та	ble	5.1
	~ ~	v

(i) State one district that is correctly stocked.

		[1]
(ii)	State one district that is over-stocked.	
		[1]
(iii)	Explain what is meant by over-stocking.	
		[2]

(b)	Ove	erstocking leads to overgrazing. State the effects that this will have on:
	(i)	the soil;
	(ii)	the plants that are grazed;
	(iii)	the animals that are grazing.
		[5]
		[Total: 9]

9

6 (a) Describe **two** ways of preventing soil erosion on sloping land that is cultivated for crops.



Fig. 6.1 shows a slope with permanent grass cover and a slope with a crop of millet.

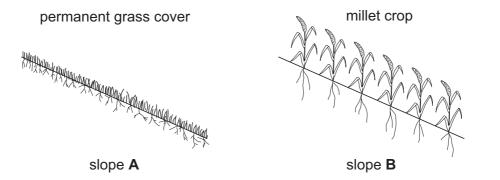


Fig. 6.1

Run-off from rainfall can wash away large amounts of soil on sloping land. Table 6.1 compares the effect on this of growing grass on a slope and growing a crop of millet on a slope.

	Ta	abl	е	6.	1
--	----	-----	---	----	---

	grass- covered slope A	millet- covered slope B
soil lost / tonnes per hectare	0	78
water run-off / % of rainfall	1.9	20

(b) Describe the difference in the amount of soil lost between the two slopes A and B in Fig. 6.1.

soil lost	
[1	1]
Describe the difference in the amount of water run-off between the two slopes A and in Fig. 6.1.	в
water run-off	
[1	1]

For Examiner's Use (c) Suggest three reasons for the differences in the amount of soil lost and water run-off on the slopes A and B in Fig. 6.1.
1.
2.
3.

[3]

[Total: 9]

7 (a) State three conditions that seeds need for germination.

1.	
2.	
3.	[3]

(b) Fig. 7.1 shows some actions taken after sowing seed.

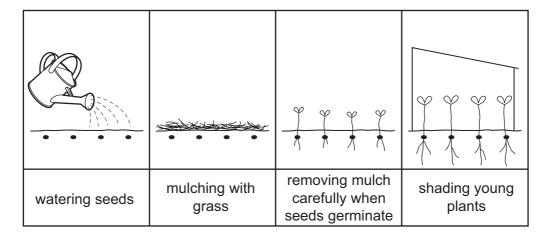


Fig. 7.1

 Suggest the purpose of:

 (i) mulching;

 (ii) removing the mulch when the seeds germinate;

 (iii) shading the young plants.

 [3]

 (c) A farmer collects seed. He stores the seed to sow the next year.

 State two conditions needed for storage so that the seed would be able to germinate the next year.

 1.

 2.
 [2]

 [Total: 8]

Section B

13

Answer any three questions.

Write your answers on the separate answer paper provided.

Use labelled or annotated diagrams where they help to make your answers more easily understood.

- 8 Describe the role and explain the importance of micro-organisms in:
 - (a) digestion in ruminants;
 - (b) producing humus in soil;
 - (c) nitrogen fixation.

[Total: 15]

- 9 (a) For a type of farm livestock that you have studied:
 - (i) give the name of the type of livestock;
 - (ii) list the products and by-products obtained from the livestock;
 - (iii) describe the storage and processing of **one** of the products for market. [5]
 - (b) State what is meant by:
 - (i) maintenance ration;
 - (ii) production ration. [3]
 - (c) For the livestock named in (a), describe its feeding from birth to maturity. [7]

[Total: 15]

- 10 (a) For a named type of livestock kept in housing:
 - (i) name the type of livestock for which the housing is built;
 - (ii) state the materials used to build the housing and explain why they are chosen; [6]
 - (iii) describe how the building would provide suitable living conditions for the livestock you have named. [6]
 - (b) A saw, hammer and screwdriver are tools that may be used in building a livestock house.

Outline how the tools should be looked after, to keep them in good condition. [3]

[Total: 15]

•		
(i)	climate;	
(ii)	soil and topography;	
(iii)	availability of labour;	
(iv)	roads and transport;	
(v)	markets.	
		[Total: 15]
. ,	ked farming is growing crops and keeping livestock on one farm. plain the advantages of this type of farming.	[4]
(b) (i)	Outline the reasons for monoculture in commercial farming.	
(ii)	State the problems that monoculture may produce.	[7]

(c) Explain the advantages of crop rotation.

[Total:15]

[4]

11 Explain, using examples, how the choice of crop grown on a farm may depend on:

BLANK PAGE

BLANK PAGE

Permission to reproduce items where third-party owned material protected by copyright is included has been sought and cleared where possible. Every reasonable effort has been made by the publisher (UCLES) to trace copyright holders, but if any items requiring clearance have unwittingly been included, the publisher will be pleased to make amends at the earliest possible opportunity.

University of Cambridge International Examinations is part of the University of Cambridge Local Examinations Syndicate (UCLES), which is itself a department of the University of Cambridge.