Centre Number	Candidate Number	Name

## UNIVERSITY OF CAMBRIDGE INTERNATIONAL EXAMINATIONS International General Certificate of Secondary Education

AGRICULTURE 0600/03

Paper 3

October/November 2006

1 hour 15 minutes

Candidates answer on the Question Paper. No Additional Materials are required.

## **READ THESE INSTRUCTIONS FIRST**

Write your Centre number, candidate number and name on all the work you hand in.

Write in dark blue or black pen.

You may use a soft pencil for any diagrams or graphs.

Do not use staples, paper clips, highlighters, glue or correction fluid.

Answer all questions.

At the end of the examination, fasten all your work securely together.

The number of marks is given in brackets [ ] at the end of each question or part question.

For Examiner's Use				
1				
2				
3				
4				
5				
6				
7				
8				
Total				

**1 (a)** Complete Table 1.1 by stating an example **and** a major use of each group of livestock kept by Man.

Table 1.1

Group	Example	Use of livestock by Man
non-ruminant		
ruminant		
fish		

[3]

(b) Fig. 1.1 shows a forecast in the change in population for each continent.

Forecast population change, 1995 - 2050

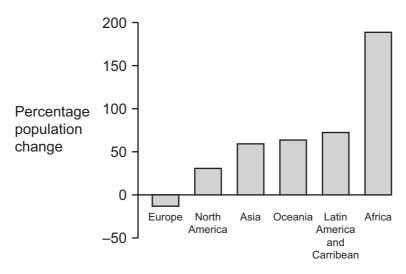


Fig. 1.1

(i)	On which	continent	is it f	forecast	there	will I	be the	e smallest	percentage	increase	ir
	population	1?									

[1]

(ii) Suggest, with a reason, which continent will need the greatest increase in food production between 1995 and 2050.

continent

reason

[2

. , .	ain why some types of land are difficult to use for agricultural purposes.
 (d) Des	cribe how the increased demand for food production might affect the environment.
	[2]
•••••	[2] [Total : 10]

**2 (a)** Fig. 2.1 shows what happens to the water provided for irrigation in two areas used for growing a root crop.

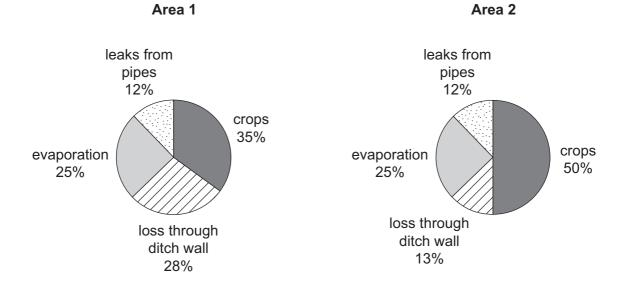


Fig. 2.1

(i)	State, giving a reason, in which area would there be the greater yield.
	Area
	reason
	[1]
(ii)	Suggest why there is greater water loss through the ditch wall in <b>Area 1</b> .
	[2]
(iii)	Describe a method of reducing water loss through the ditch wall.
	[1]
(iv)	The farmer in <b>Area 2</b> decides to practice mulching to try to increase the yield of the root crop. State, giving a reason for your choice, a material that could be used for the mulch.
	mulch
	reason
	[2]

(v) On Fig. 2.2, complete the pie chart to suggest what happens to water after the mulch has been applied to **Area 1**.

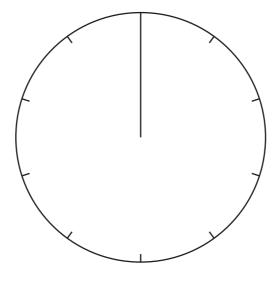


Fig. 2.2

[2]

(b)	Over-watering crop.	g can cause	leaching. E	xplain how	leaching ma	y reduce the	e yield of the
							[4]

[Total : 12]

**3** (a) Fig. 3.1 shows how a soil sample settles after mixing with water.

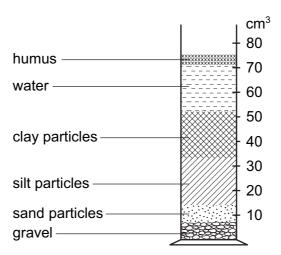


Fig. 3.1

	(i)	State the type of soil.	
			[1]
	(ii)	Suggest the properties of this soil.	
			[2]
(b)	Des	scribe how a farmer could determine the pH of a soil sample.	
			[3]

(c) Fig. 3.2 shows the pH requirements of a number of crops.

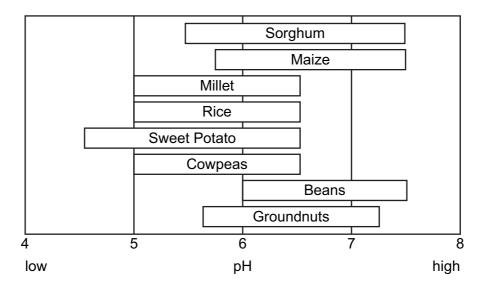


Fig. 3.2

(i)	State which crop, in Fig 3.2, can grow in the most acidic soils.	
		[1]
(ii)	Considering pH only, state which <b>two</b> crops in Fig 3.2 grow in the widest range of	of soils
		[1]
iii)	If the soil in a field is pH 5.5, describe what could be done to grow a good cropbeans.	p of
		[2]
	[Total :	10]

4 (a) Maize is pollinated by wind. Fig. 4.1 shows the flower of another grass.

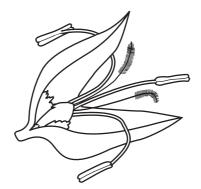


Fig. 4.1

	(i)	On the diagram label which structure is an anther.	[1]
	(ii)	Describe the processes that take place after pollination, leading to fertilisation.	
			••••
			••••
			[4]
(b)	Exp	plain how artificial selection can be used to improve the yield of maize.	
			••••
			[3]

			9							
(c)		The dominant allele for large grains in maize is represented by ${\bf H}$ , the recessive allele for small grains is represented by ${\bf h}$ .								
	(i)	What is mean	nt by the term dominant?							
				•••••						
				[1]						
	(ii)	A large-grain cultivar. Com	ned homozygous cultivar is crossed with a homozygous small-grain uplete Fig. 4.2 to predict the results of the cross.	ned						
		parent:	large-grained cultivar small-grained cultivar							
		genotype:								
		gametes: grain: genotype:								
			Fig. 4.2							
				[4]						
(d)	Exp	olain how a far	mer would decide which cultivar of a crop to grow.							
				[2]						

[Total : 15]

**5 (a)** Five pesticides were tested to find their effectiveness at protecting a crop from five pests. The percentages of infested plants one week after treatment are shown in Table 5.1.

	% of infested plants						
treatment	flea beetle	green aphid	blue-grey aphid	moth caterpillar	butterfly caterpillar		
Α	35	10	15	35	35		
В	25	17	20	45	40		
С	25	30	25	42	36		
D	30	15	22	37	31		
Е	14	70	80	30	20		
untreated	70	68	71	55	61		

Table 5.1

(i)	Which pesticide was most effective at reducing infestation by moth caterpillars?
	[1]
(ii)	Which pesticide was least effective in reducing infestation by flea beetle?
	[1]
iii)	Suggest a reason why there was greater infestation by blue-grey aphid in the crop treated by pesticide E than in the untreated crop.
	[1]
iv)	Fig. 5.1 is part of a label from a container of pesticide to be applied to the crop.
	Pesticide

Fig. 5.1

Rate of use

80g in 200 litres of water

What mass of pesticide will be required to make enough solution to fill a 10 litre knapsack sprayer? Show your working.

Answer [2]

(b) (i	) For a named root crop grown locally, describe the method of harvesting.			
	Name of root crop			
	[2]			
(ii	State and explain <b>two</b> conditions needed to store the crop.			
	1			
	2.			
	[4]			
	[Total : 11]			

6	(a)	Explain how the control of grazing can improve the quality of pasture.
		[4]
	(b)	Other than for the control of grazing, state two uses for fences and sketch each fence.
		use 1
		sketch 1
		use 2
		sketch 2

[4]

[Total : 8]

7 (a) Fig. 7.1 shows the digestive system of a ruminant.

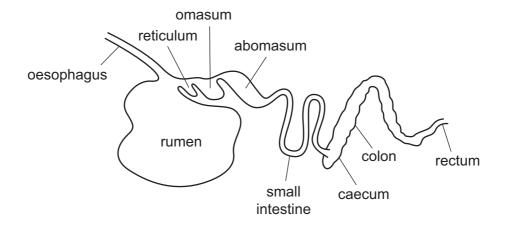


Fig. 7.1

	(i)	On the				hade	the	part	contai	ning	microorga	ınisms	involved	in	the [1]
	(ii)	Descr	ibe the	e role	of e	enzym	nes ir	dige:	stion.						
										•••••					
					•••••					•••••					
										••••					
					•••••		•••••			•••••			•••••	•••••	 [3]
			••••••					•••••		•••••			•••••••		
(b)	Exp	lain ho	w live	stock	ratio	ons a	re re	lated <sup>•</sup>	to the a	ige ai	nd use of a	nimals			
														•••••	
			•••••											•••••	
															[3]
					-4			4111111					Т]	otal	: 7]

8	(a)	(i)	Explain why the yields from livestock would be increased by controlling the timing of breeding.
			[3]
		(ii)	List two records the farmer would need to keep in order to control breeding.
			[2]
	(b)	Exp	plain why a farmer should prepare a budget before starting a new activity.
			[2]
			[Total : 7]

## **BLANK PAGE**

## **BLANK PAGE**

Permission to reproduce items where third-party owned material protected by copyright is included has been sought and cleared where possible. Every reasonable effort has been made by the publisher (UCLES) to trace copyright holders, but if any items requiring clearance have unwittingly been included, the publisher will be pleased to make amends at the earliest possible opportunity.

University of Cambridge International Examinations is part of the University of Cambridge Local Examinations Syndicate (UCLES), which is itself a department of the University of Cambridge.