

Updated 6/71

All About Minicomputers

Minicomputers represent one of the most widely discussed and written-about subjects in the EDP world today. Although relatively few companies have actually started using minicomputers, their steadily decreasing costs and increasing capabilities have caused nearly every wide-awake data processing executive to wonder whether this new breed of computer might represent the best solution to some or all of his EDP problems.

Approximately 10,000 minicomputers have been installed to date, largely in specialized real-time and control applications. The current minicomputer market volume is estimated at about \$150 million a year. This is only a small slice of the \$12 billion total market for EDP products and services—but it is now the fastest-growing segment, with estimates of the current annual growth rate ranging from 30 to 50 percent. By 1975, total minicomputer shipments are expected to reach \$700 million a year.

Digital Equipment Corporation, the company that started the minicomputer boom with its highly successful PDP-8 line, is still the undisputed king of the minicomputer field. DEC has installed more than 7,000 computers to date, and estimates of its current share of the minicomputer market range from 60 to 80 percent. DEC's new PDP-11, already being produced at the rate of 20 a week, is an impressive 16-bit machine that effectively complements the aging 12-bit PDP-8 series.

Hewlett-Packard and Honeywell's Computer Control Division both claim second place in the minicomputer sales race, and Varian Data Machines is another major force in the field. Coming on fast are a number of aggressive young companies such as Data General and Interdata.

In all, some 60 U.S. companies are now building minicomputers. They range from such large, well-established companies as Lockheed, Motorola, Raytheon, and Texas Instruments to new, untried companies whose survival will depend upon their ability to back up their imaginative hardware ideas with effective marketing, production, software, and customer support. The current offerings of 40 of these manufacturers—including all of the really significant suppliers—are summarized in the accompanying minicomputer comparison charts.

But what, exactly, is a minicomputer? Where are they being used? What are the significant features and drawbacks of these machines? How can you tell whether a minicomputer will fit into your own data processing plans? And, if so, which if the many available models represents the best overall choice for you? This report is designed to answer these questions and bring you up to


Small, low-cost computers with surprisingly high speeds are proliferating as a result of recent advances in semiconductor and magnetic technologies and mass production techniques. This report describes the characteristics, applications, features, and drawbacks of the current minicomputers. Comparision charts summarize the capabilities of 77 computers from 40 different manufacturers.

date on the rapidly advancing state of the art in minicomputers.

WHAT MAKES A MINI A MINI?

There is some disagreement within the industry as to just what constitutes a minicomputer. Some insiders reserve the minicomputer designation for machines whose mainframes sell for less than \$20,000 (or some other arbitrary figure), and—in keeping with the current fashion terminology—use "midicomputer" for the machines that range from \$20,000 on up to about \$100,000 in purchase price.

Throughout this report, we'll simplify the picture by using the single term "minicomputers" for the whole class of stored-program digital computers which are suitable for general-purpose applications and are priced below \$100,000. Excluded from this survey are the general-purpose data processing systems which are (or soon will be) described in detailed reports in the Computer section of DATAPRO 70, as well as the electronic accounting machines designed strictly for business data processing.



A view of the front panel and internal construction of the Datamate 16, a 16-bit minicomputer that is fairly typical of the current state of the art.



Although the currently available minicomputers exhibit a wide variety of characteristics and capabilities, there are enough similarities and common traits to make it possible to define a "typical minicomputer" whose characteristics are reasonably representative of most of the machines on the market today.

The typical minicomputer is a parallel, binary processor with a 16-bit word length (though 8-bit machines are also appearing in ever-expanding numbers). It uses integrated circuits and is housed in a compact cabinet suitable for either tabletop use or mounting in a standard 19-inch rack. It offers from 4,096 to 32,768 words of magnetic core storage with a cycle time of 1.0 to 1.5 microseconds. Parity checking and storage protection are available as extra-cost options.

Today's typical minicomputer uses a one-address instruction format and has two accumulators, a single index register, and a multi-level indirect addressing facility. The add time for 16-bit operands is 2 to 3 microseconds. Hardware multiply/divide instructions are optional, as are power-failure protection and a real-time clock or timer. Floating-point arithmetic requires the use of software subroutines.

Input/output operations in the typical minicomputer are facilitated by an optional direct memory access (DMA) channel, which accommodates I/O data rates of up to about 600,000 words per second. The 2 external interrupt levels in the basic machine can be expanded to a maximum of 64 levels. The typical complement of standard peripheral equipment consists of a disk storage unit, magnetic tape drive, card reader, paper tape reader and punch, line printer, and an assortment of interfaces for communication and control applications.

Software support for today's typical minicomputer is limited to a two-pass symbolic assembler, a Basic FORTRAN compiler, a simple batch-mode operating system or real-time monitor, and a modest assortment of utility routines. And the purchase price of the basic system, including 4,096 words of core storage and a Teletype Model 33 ASR unit, is about \$12,000. By all previous standards of value in the computer field, it's a truly impressive little package of computing power for the price.

MINICOMPUTER APPLICATIONS

Most of the currently installed minicomputers are being used in industrial control and laboratory instrumentation. These are the areas where it all began. The minicomputer boom started when it became apparent that the impressive recent advances in semiconductor and magnetic technologies had made it possible to construct general-purpose computers at a lower cost than the single-purpose, hard-wired controllers which were formerly used in these

specialized applications. The added flexibility of storedprogram computer control was a welcome bonus that helped to ensure the rapid acceptance of the minicomputers.

During the past five years, the capabilities of the minicomputers have been steadily increasing, while their costs have been decreasing in equally rapid fashion. The proliferation of these small, economical, and surprisingly fast computers has led to an ever-widening range of applications for them.

Among the largest current markets for minicomputers are industrial control, data communications, research, and education. Specific applications in which minicomputers are already being widely and successfully used include:

- Process control
- Numerical control of machine tools
- Direct control of machines and production lines
- Automated testing and inspection
- Telemetry
- Data acquisition and logging
- Control and analysis of laboratory experiments
- Analysis and interpretation of medical tests
- Traffic control
- Shipboard navigation control
- Message switching
- Communications controllers for larger computers
- Communications line concentrators
- Programmable communications terminals
- Peripheral controllers for larger computers
- Control of multistation key-to-tape/disk systems
- Computer-aided design
- Typesetting and photocomposition
- Computer-assisted instruction
- Engineering and scientific computations
- Time-sharing computational services





MINICOMPUTERS FOR THE BUSINESSMAN


Conventional business data processing applications, which represent by far the largest potential market for the minicomputers, have thus far proved to be an elusive target. Theoretically, the minicomputer's capabilities and economy should make it an ideal solution to the information processing needs of nearly every small business. In retail stores of all kinds, a minicomputer could handle the bookkeeping, inventory control, labeling, billing, payroll, and a variety of other useful functionsand it could do all this at roughly the cost of a single clerk.


The problem, of course, is software. Despite claims to the contrary, programming for the minicomputers is no easier than programming for the larger, general-purpose data processing systems. In fact, the minicomputers' short word lengths, limited storage capacities, and lack of sophisticated software aids tend to make the programmer's job even more difficult. As a result, it is common in minicomputer applications for programming costs to far exceed the cost of the hardware itself.


Even if small businessmen were willing to pay the price of the software required to solve their problems, they would find it hard to get from most of the current minicomputer builders. In general, the manufacturers have oriented their marketing efforts toward the comparatively sophisticated engineering and scientific markets, which are equipped to design the systems and write the programs required to accomplish their goals with a minimum of assistance from the manufacturer. In fact, the great majority of minicomputers are being sold in quantity, on an O.E.M. (original equipment manufacturer) basis, to other companies which incorporate them into a wide variety of devices and systems for various end-user markets. It's no secret that mass production is the key to success for the minicomputer builders, and O.E.M. sales represent the quickest route to maximum volume with a minimal investment in marketing, software development, and customer support. As a result, the businessman who is interested in buying a single minicomputer won't receive much encouragement or aid from many of the manufacturers.

But help for the poor businessman is definitely on the way, in the form of three significant recent trends.

First, several manufacturers have recently introduced minicomputer systems designed primarily for business data processing applications. The Atron 501 Datamanager, the Clary Datacomp 404, and the Hetra S-1 system are all capable of performing decimal arithmetic on variablelength operands and feature business-oriented software. It is likely that many more of the minicomputer builders will recognize the great potential of the business data processing market and develop systems with a similar design orientation.







These 16-bit machines from three of the biggest minicomputer suppliers illustrate the packaging that makes most of the current minicomputers suitable for either tabletop or rack-mounted use. From top to bottom are the Digital Equipment Corporation PDP-11, Varian Data Machines 620/f, and Hewlett-Packard 2114B.

Second, two of the biggest minicomputer makers have recently introduced software designed to simplify the programming of business applications. Digital Equipment Corporation's DIBOL is a COBOL-like programming system for the widely-used PDP-8 series computers. DIBOL consists of three components: a language processor that enables users to state their problems in convenient terms; a data management system that handles input/output operations, sorting, and file maintenance;





and a monitor that ties the components together and controls system operations. Varian's 620/RPG is a report program generator, usable on a 4K 620/i or 620/f computer, that permits many business applications to be expressed in a concise language consisting of straightforward data-defining and procedural statements. The 620/RPG system requires a card reader, card punch, and line printer, and magnetic tape or disk units can be utilized if available. If these two new software packages deliver what their impressive specifications promise, they will definitely open new doors for DEC and Varian in the world of business data processing.

Third, the availability of the minicomputers has led to the emergence of a new group of computer entrepreneurs: "middlemen" who use the minicomputers as the central components of integrated hardware/software systems designed to handle specific applications. An example is EDP Technology, Inc. (Washington, D.C.), which offers a minicomputer-based Computer Business System (CBS) to handle the bookkeeping and general ledger accounting requirements for accounting firms and small business users. These middlemen are accelerating the minicomputer boom by penetrating new markets and making it easier for unsophisticated users to get started in EDP.

These trends, together with the steadily decreasing pricetags of the minicomputers themselves, make it clear that the minicomputers will soon be making their presence felt in the business data processing world. At the same time, enough problems remain to be solved to make it safe to predict that the widely-discussed day when there will be a computer in every store—and perhaps in every household as well—is still quite a few years away.

MINICOMPUTER CHARACTERISTICS

The key functional characteristics of 77 commercially available minicomputers from 40 manufacturers are presented in the accompanying comparison charts. All information in the charts was supplied and/or verified by the 40 manufacturers during May and June of 1970; their close cooperation with the Datapro Research staff in the preparation of these charts is greatly appreciated.

The chart entries and their significance to potential minicomputer users are explained in the following paragraphs, together with some useful guidelines for selecting the most suitable minicomputer for your application.

Data Formats

Probably the single most important distinguishing characteristic of a minicomputer is its word length; i.e., the number of bits (binary digits) that can be stored in or retrieved from main storage during a single cycle. In general, the longer the word length, the greater the efficiency and accuracy of a computer's internal opera-

tions—and the higher its price tag. Most of the minicomputers currently on the market have a 16-bit word length; this size neatly accommodates two 8-bit characters and has been shown to yield an attractive balance between economy and performance for many applications. Other widely used models have word lengths of 12, 18, or 24 bits, and 8-bit machines are now proliferating rapidly. The 8-bit minicomputers are suitable for many functions where low cost is more important then high precision or sophisticated instruction repertoires—and they can be particularly effective when extensive manipulation of 8-bit bytes must be performed.

For most minicomputers, the fixed-point operand length is the same as the word length. Some machines, however, have "extended precision" facilities which enable them to handle arithmetic operands two or more words in length. For many applications, extended precision arithmetic is a valuable feature that helps to overcome the limitations upon number range and accuracy which are otherwise imposed by the short word lengths used in most minicomputers. Some of the 8-bit minicomputers are really byte-oriented machines, designed for efficient processing of variable-length operands composed of one or more 8-bit bytes.

Instruction length is one word in most computers, but some are capable of using instructions which are two or more words in length. In most two-word instruction formats, the first word defines the operation to be performed and the second word contains the address of the required operand. The use of two-word instructions greatly increases the number of storage locations that can be directly addressed. This in turn simplifies programming—but the simplification is usually gained at the expense of two words of storage space to hold each instruction and two memory cycles for each instruction retrieved for processing.

Main Storage

The storage type used in nearly all current minicomputers is magnetic cores. Though semiconductor and thin-film memories promise significant advantages for the future, most minicomputer designers are continuing to choose core storage because of its demonstrated ability to satisfy all reasonable requirements for performance, reliability, and economy.

In addition to, or in place of, their standard, alterable core storage units, some minicomputers use *read-only memo-*ries for one of two functions: to provide fast-access, indestructible storage for vital programs, or to hold the microprograms which define the instruction repertoires of some machines. Where read-only memories are used, their characteristics and functions are described in the "Comments" entries at the bottom of the comparison charts.





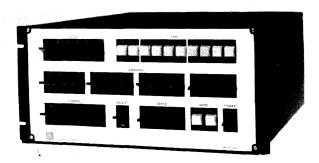
The cycle time for a storage device is the minimum time interval that must elapse between the starts of two successive accesses to any one storage location. Main storage cycle times for the minicomputers shown in our charts span the range from approximately 0.5 to 8 microseconds. Though cycle time ranks with word length as one of the most significant individual indicators of a computer's performance potential, it is definitely not safe to assume that the computer with the fastest cycle time will be the best overall performer in a particular application. Other parameters that have an important effect on a minicomputer's performance include the flexibility and power of its instruction repertoire, the number of storage cycles it requires to execute each instruction, its input/output capabilities, etc.

Our comparison charts show the amount of main storage available for each computer in terms of the *minimum capacity* and *maximum capacity*, expressed in words. In the great majority of cases, storage is available in all the usual binary increments of capacity. Thus, if a computer has minimum and maximum storage capacities of 4,096 and 32,768 words, respectively, it's safe to assume that capacities of 8,192 and 16,384 words are also available.

The indicated price differentials between similar computers equipped with 4K and 8K words of storage make it clear that core storage is one of the costliest elements of the current minicomputers. Therefore, it's important to choose the right storage capacity: enough to hold your largest program and all associated subroutines and data, but not too much more than that. It's also wise to make sure that your computer's main storage capacity can be expanded if necessary, preferably by simply plugging in an additional storage module.

Parity checking is a standard feature of some minicomputers and an extra-cost option for others. In still other cases, the manufacturers maintain—with some justification—that the reliability of modern magnetic core memories is so high that parity checking is an unnecessary luxury unless absolute accuracy is a must. Parity checking requires the addition of one more bit to each main storage location. This added bit is set to the appropriate value (0 or 1) whenever a word is written into main storage and checked each time the word is read out; the technique permits detection of most, though not all, read and write errors.

Storage protection is a feature that prevents unauthorized writing in certain areas of main storage. The protection can be accomplished by hardware means, software means, or a combination of both. Though unnecessary in simple dedicated systems, an effective storage protection scheme is an essential element in multiprogramming and time-sharing environments.



The MicroSystem Micro 800 is a microprogrammable computer built around a file of 16 registers and a 220-nanosecond read-only memory. The user can define his own instruction repertoire or select one of two specific microprogrammed adaptations supplied by MicroSystems for general-purpose or communications processing.

Central Processor

Although there are many variations in their internal architecture, the great majority of currently available minicomputers use parallel, binary processors with single-address instructions and fixed word lengths of 8, 12, 16, 18, or 24 bits.

In single-address computers, the number of accumulators can have a significant effect upon internal flexibility and processing power. An accumulator is a register that holds one operand and permits various arithmetic and logical operations to be performed upon it (e.g., a second operand might be added to the operand contained in the accumulator, with the sum replacing the first operand in the accumulator). In computers with multiple accumulators, instructions involving operands in two of the accumulators can often be executed more rapidly than instructions which require the retrieval of an operand from main storage.

Indexing is an important form of address modification in which the contents of a special register called an index register are added to the machine address contained in an instruction prior to its execution. An effective indexing scheme is particularly desirable in minicomputers, since it can help to compensate for their limited direct addressing capabilities. The number of index registers serves as an indication of a computer's programming flexibility and efficiency. Prospective buyers should note, however, that there are wide variations in the indexing schemes used in current minicomputers. It is important to determine whether the index registers are separate hardware registers or simply reserved locations in main storage, whether special instructions are provided for loading, incrementing, and testing the index registers, and how much additional time (if any) indexing adds to the instruction execution times. It should also be noted that many of the current computers use "general registers" which can serve as either accumulators or index registers.





The number of directly addressable words of main storage is an important characteristic that may require some explanation if you're investigating minicomputers for the first time. The problem is that the short word lengths impose serious limitations upon the number of bits that can be assigned to hold the address part of each instruction. A typical 16-bit minicomputer instruction might consist of three parts: operation code, address mode field, and the address itself. If 6 bits are assigned to hold the operation code (permitting up to 64 distinct operations) and 2 bits are used to designate the addressing mode (permitting specification of indexing and/or indirect addressing), then only 8 bits are left to hold the address field. Since these 8 bits permit direct addressing of only 256 distinct memory locations, it is clear that other means will need to be employed to access most regions of the computer's main storage. The most common solutions to the problem are the use of multi-word instructions, indexing, and/or indirect addressing.

Indirect addressing is an address modification technique in which the address part of an instruction specifies a storage location that contains another address rather than the desired operand itself. This second address may in turn be either the address of the desired operand or another indirect address; the latter case is called multi-level indirect addressing. Indirect addressing permits the use of an entire word to hold an operand address. It can also simplify programming and speed up execution times in some applications by making it possible to change the effective addresses of numerous instructions by altering the indirect address in a single storage location. Each level of indirect addressing, however, usually requires one additional storage cycle of execution time.

Although it is undeniably dangerous to make inferences about a computer's overall performance capability on the basis of instruction execution times, our charts show the basic add time to give a first-level indication of fixed-point arithmetic speeds. In general, the indicated add times are the times required to retrieve a one-word operand from main storage and add it to another operand already contained in an accumulator, with no indexing or indirect addressing. Comparisons based on add times can easily be misleading, however, because of differences in word lengths and instruction repertoires.

Hardware multiply/divide facilities are standard in some minicomputers and optional in others. When no hardware facilities are present, multiplication and division must be performed by means of programmed subroutines at a significant reduction in execution speeds. Many minicomputer applications, however, impose little or no need for multiplication or division operations, and in these cases the hardware facilities would be superfluous.

Hardware floating point facilities are quite rare in the currently available minicomputers, despite the fact that floating point arithmetic is highly desirable, if not essential, in many scientific applications. Where available, these facilities can dramatically reduce the execution times for certain programs by eliminating the need for time-consuming floating point subroutines.

Hardware byte manipulation is the ability to conveniently process information expressed in the 8-bit character codes which are rapidly becoming an industry standard. Obviously, most of the 8-bit minicomputers are effective byte manipulators, and many of the 16-bit machines offer special instructions that permit either half of a word to be addressed and processed as an 8-bit byte.

Immediate (literal) instructions in some minicomputers permit savings in both storage requirements and execution times. An immediate instruction uses its address field to hold the operand itself rather than the address of the operand, thereby saving both the storage space that would normally be required to hold the operand and the time required to access it.

Power failure protection is a vital feature in many real-time applications. This facility provides for a safe shut-down of the computer, without destruction of the contents of its main storage or hardware registers, whenever a power failure occurs. Power failure protection is often combined with an automatic restart capability that enables the computer to get back into operation without human intervention when the power supply is restored

A real-time clock or timer is another essential element in most "time-conscious" systems. A real-time clock enables the program to determine the time of day, while an interval timer usually indicates the amount of time that has elapsed since the occurrence of some significant event. In many cases the timer can trigger an interrupt signal when a predetermined interval of time has elapsed.

Input/Output Control

I/O word size is the "width" of a computer's input/output data channels in terms of the number of bits of data which are transferred in parallel. In most cases this is the same as the machine's basic word length. I/O word size can have an important effect upon the cost and complexity of interfacing non-standard peripheral devices to a minicomputer. The machines with an 8-bit I/O word size can interface conveniently with most of the input and output devices on the market today.

A direct memory access channel (DMA) permits direct transfers of I/O data between main storage and a peripheral controller. When a DMA channel is used, the I/O data bypasses the computer's main hardware registers, and the I/O operation proceeds independently of program >





> control once it has been initiated by the program. In minicomputers that lack a DMA channel, I/O data transfers are generally carried out under direct program control, with each word being transferred by way of the processor's registers. Generally speaking, the DMA channel has two significant advantages over program-controlled I/O: it can accommodate higher I/O data rates, and it causes far less interference with internal processing operations. Regardless of the type of I/O control they employ, most minicomputers can accommodate multiple I/O devices and include appropriate facilities for addressing the desired device.

Maximum I/O data rate, expressed in words per second, is a measure of each computer's potential ability to transfer data to and from peripheral devices or other external sources. In machines equipped with a DMA channel, the maximum I/O rate frequently equals the cycling rate of the main storage unit. These maximum I/O rates, however, can be quite deceptive in the case of minicomputers. In general, their storage capacities are limited, their capabilities for simultaneous input/output operations are restricted, and fairly complex programming is associated with I/O operations. For all these reasons, I/O data rates approaching the indicated maximum rates can usually be handled only in short bursts, if at all.

An effective program interrupt facility is a requirement for virtually all applications of a real-time nature. An interrupt is a signal that causes a temporary suspension of normal program execution so that the particular condition that caused the interrupt can be dealt with. Interrupts fall into two basic categories: internal and external. Internal interrupts are usually triggered by conditions such as a memory parity error, an illegal instruction, or a power failure. External interrupts usually indicate that a particular peripheral device requires attention or has completed an I/O operation. An interrupt usually results in automatic storage of the current contents of the instruction counter, followed by a transfer of control to a software routine that determines the cause of the interrupt and initiates the appropriate action.

The number of external interrupt levels provides a reasonable indication of the power of a minicomputer's interrupt system. It shows the number of different external devices whose interrupt signals can be identified by the processor-though it should be noted that this identification process may require a fairly complex and time-consuming sequence of instructions. Many of the minicomputers offer additional external interrupt levels as extra-cost options, and in these cases our charts show the available range, from minimum to maximum.

Peripheral Equipment

The comparison charts summarize the standard peripheral devices that are available for each minicomputer.

Users who are accustomed to larger general-purpose computer systems will find that the term "standard peripheral device" often has a somewhat different meaning when used by a minicomputer manufacturer. Since few of the minicomputer makers produce their own peripheral equipment, the indicated availability of a given type of device may simply mean that an appropriate interface is available to couple the computer with a peripheral unit supplied by some other manufacturer. Therefore, prospective buyers should ask these questions about each item of peripheral equipment they will need:

- Has it actually been installed and used with the computer of interest?
- If so, what has the users' experience been?
- What software support is available?
- Who will provide service for the device, and under what conditions?

The charts indicate the availability of three different types of disk and drum storage units. Disk pack storage is now the most popular type of random-access storage in larger computer systems; the interchangeable disk packs are suitable for either random or sequential processing. Non-interchangeable disk storage frequently provides larger on-line storage capacities at a lower cost per bit,



The Atron Datamanager 501 is one of the first of a new breed of minicomputers designed primarily for business data processing.





 \triangleright

though it lacks the operational flexibility of the interchangeable disk packs. *Drum storage* tends to provide faster access times and data transfer rates than the disk units, usually at a higher cost per bit.

Disk and drum storage units can greatly expand the scope of practical applications for the minicomputers by compensating for their limited main storage capacities. Cost, however, is likely to be a serious problem, since most of the currently available disk and drum units cost more than the minicomputers themselves. What's more, software support for the available disk and drum units is still fairly rare.

Magnetic tape speed is expressed in characters per second for those minicomputers that offer magnetic tape I/O. Most of the available tape units use standard 1/2-inch tape in IBM-compatible 9-track and/or 7-track formats, though there is also a growing trend toward inexpensive cassette units.

Punched card input and output speeds for standard 80-column cards are expressed in cards per minute. (Readers and punches for IBM's compact new 96-column cards are just beginning to appear on the market, and it seems likely that they will find rapid acceptance among minicomputer builders and buyers.)

Where paper tape I/O devices faster than the ever-present Teletype ASR units are available, these high-speed paper tape input and output speeds are expressed in characters per second.

Other standard peripheral devices, such as line printers, plotters, and display units, are briefly identified on the charts. Space does not permit listings of the extensive lines of communications interfaces, real-time interfaces, and analog/digital and digital/analog converters offered by many of the minicomputer builders.

Software

This section of the comparison charts summarizes the major software items offered by the manufacturer of each minicomputer. In addition to the items listed in the charts, most manufacturers also offer utility routines to handle input/output operations, mathematical functions, program loading, and diagnostic operations. Software packages for specific applications, however, are still quite rare. Prospective buyers should carefully note whether the software they will require is included in the basic price of the computer or offered at extra cost.

An assembler is the one essential software item that is available for nearly every minicomputer. The assembler simplifies machine-language programming by permitting the use of mnemonic operation codes and symbolic

addresses. Most assemblers also provide pseudoinstructions which control the assembly process and allocate storage space for constants and data.

One-pass and two-pass assemblers each offer certain advantages. A "pass" generally means a scan of the full source program during the assembly process. A one-pass assembler saves assembly time, but certain programming restrictions are imposed by the fact that all storage must be allocated at the beginning of the assembly process. A two-pass assembler builds a symbol table during the first pass and generates the machine-language object program during the second pass; this technique tends to be slower but more powerful. Both one- and two-pass assemblers are available for some machines.

A macro assembler is an assembler with the added capability to substitute a predetermined sequence of machine instructions for each "macro instruction" that appears in the source program. Macro facilities can simplify programming by making it easy to include subroutines to handle input/output, evaluation of functions, and other frequently encountered operations.

A compiler converts source programs written in a procedure-oriented language such as FORTRAN into machine-language object programs. Although compilers can greatly reduce programming time requirements for many applications, they have not been widely used with minicomputers to date for two principal reasons. First, most minicomputers have been used in specialized applications where relatively few programs are required but where high operational efficiency (which is difficult to achieve with compilers) is important. Second, the compilation process itself requires more storage space than many of the minicomputers provide. The trend toward ever more diversified applications for the minicomputers, however, is leading to steadily increasing use of compilers. Most of the available compilers are batch-oriented, but a few are designed for interactive, conversational-mode operation.

FORTRAN is by far the most widely implemented compiler language for the current minicomputers. FORTRAN has been the most popular scientific programming language for more than a decade, and it has been successfully used for many business applications as well. There are many different versions of the FORTRAN language, but conversions of FORTRAN programs from one version to another are usually comparatively simple.

Other compilers, for programs written in languages such as ALGOL, BASIC, and COBOL, are listed on the charts where available.

An operating system facilitates the operation of a computer by handling functions such as:







- Scheduling, loading, and supervising the execution of programs;
- Allocating storage and I/O devices;
- Initiating and controlling I/O operations;
- Analyzing interrupt signals and dealing with errors;
- Handling communications between the system and its human operator; and
- Controlling multiprogramming or time-sharing operations.

Most of the current minicomputer operating systems are real-time monitors, designed primarily for use in a dedicated real-time environment. Facilities for multiprogramming and time-sharing are rarely provided

Pricing and Availability

The comparison charts show the prices of basic systems equipped with 4,096 and 8,192 words of main storage. A Teletype Model 33 Automatic Send/Receive unit, which serves as the basic I/O device for most minicomputers, is included wherever available. The indicated prices for each machine include all of the features listed as "standard," but none of the "optional" features. Because of the wide variations in availability and pricing of optional features and peripheral equipment, comparisons such as these can provide only a first-level indication of the overall pricing relationships among competitive minicomputers. If you'll need two or more minicomputers, it's also worth noting that most of the manufacturers offer sizeable discounts from their list prices on orders for multiple computers. Discounts of up to 40 percent are not unusual on large orders.

Date of first delivery indicates when the first production model of each minicomputer was delivered (or is scheduled to be delivered) to a customer.

Number installed to date shows how many computers of each type had been delivered to customers as of May 31, 1970. All figures were supplied by the manufacturers themselves, and the entry "NA" (Not Available) appears in all cases where the manufacturers chose not to release this information.

Comments at the bottom of the charts describe significant or unusual features, capabilities, or applications which are not reflected in the standard entries.

MINICOMPUTER MANUFACTURERS

Listed below, for your convenience in obtaining additional information, are the full names and addresses of the

40 manufacturers whose products are summarized in the comparison charts.

Atron Corporation, 1256 Trapp Road, St. Paul, Minnesota 55118.

BIT, Inc. (formerly Business Information Technology), 5 Strathmore Road, Natick, Massachusetts 91760.

Clary Datacomp Systems, Inc., 404 Junipero Serra Drive, San Gabriel, California 91776.

Compiler Systems Incorporated, P.O. Box 366, Ridgefield, Connecticut 06877.

Computer Automation Incorporated, 895 West Sixteenth Street, Newport Beach, California 92660.

Computer Development, 3001 S. Daimler Street, Santa Ana, California 92705.

Control Data Corporation, 8100 34th Avenue South, Minneapolis, Minnesota 55440.

Datacraft Corporation, 1200 N.W. 70th Street, P.O. Box 23550, Fort Lauderdale, Florida 33307.

Data General Corporation, Southboro, Massachusetts 01772.

Datamate Computer Systems, Inc. (a subsidiary of Siboney Corporation), P.O. Box 310, Big Spring, Texas 79720.

Digital Equipment Corporation, Maynard, Massachusetts 01754.

Electronic Associates, Inc., West Long Branch, New Jersey 07764.

Electronic Products International Corporation (U.S. distributors of the ELBIT-100 System), 649 North Milwaukee Avenue, Wheeling, Illinois 60090.

EMR Computer (EMR Division of Weston Instruments, Inc., a Schlumberger Company), 8001 Bloomington Freeway, Minneapolis, Minnesota 55420.

General Automation, Inc., 1402 E. Chestnut Avenue, Santa Ana, California 92701.

General Electric Company, Process Computer Department, Phoenix, Arizona.

Hetra Computer and Communications Industries, Inc., P.O. Box 970, 1151 S. Eddie Allen Road, Melbourne, Florida 32901.





Hewlett-Packard Company, Cupertino Division, 11000 Wolfe Road, Cupertino, California 95014.

Honeywell Inc., Computer Control Division, Old Connecticut Path, Framingham, Massachusetts 01710.

Infotronics Corp., 8500 Cameron Road, Austin, Texas 78753.

Interdata, Inc., 2 Crescent Place, Oceanport, New Jersey 07757.

Lockheed Electronics Company (a division of Lockheed Aircraft Corporation), Data Products Division, 6201 E. Randolph Street, Los Angeles, California 90022.

MicroSystems Inc. (a subsidiary of Microdata Corporation), 644 East Young Street, Santa Ana, California 92705.


Monitor Data Corporation, 17805 Sky Park Circle, Irvine, California 92664.

Motorola Instrumentation and Control Inc. (a subsidiary of Motorola Inc.), P.O. Box 5409, Phoenix, Arizona 85010.

Raytheon Computer (a division of Raytheon Company), 2700 South Fairview Street, Santa Ana, California 92704.

Redcor Corporation, 21200 Victory Boulevard, P. O. Box 1100, Woodland Hills, California 91364.

Scientific Control Corporation, P.O. Box 96, Carrollton, Texas 75006.



This Interdata Model 4 is equipped with a Fast Fourier Transform (FFT) capability in read-only memory that enables it to perform more effectively in many medical, scientific, and industrial applications.

Spiras Systems, Inc. (an affiliate of USM Corporation), 332 Second Avenue, Waltham, Massachusetts 02154.

SYSTEMS Engineering Laboratories, Inc., 6901 West Sunrise Boulevard, Fort Lauderdale, Florida 33313.

Tempo Computers, Inc., 1550 South State College Boulevard, Anaheim, California 92806.

Texas Instruments Inc., Digital Systems Division, P.O. Box 66027, Houston, Texas 77006.

Unicom Inc., 1275 Bloomfield Avenue, Fairfield, New Jersey 07006.

UniComp, Inc., 18219 Parthenia Street, Northridge, California 91324.

Varian Data Machines (a subsidiary of Varian Associates), 2722 Michelson Drive, Irvine, California 92664.


Varisystems Corporation, 207 Newtown Road, Plainview, New York 11803.

Viatron Computer Systems Corporation, Route 62, Bedford, Massachusetts 01730.

Wang Laboratories, Inc., 836 North Street, Tewksbury, Massachusetts 01876.

Weismantel Associates Inc., Box 1957, St. Paul, Minnesota 55111.

Xerox Data Systems (a subsidiary of Xerox Corporation), 701 South Aviation Boulevard, El Segundo, California 90245. □



One of the skinniest of the minis (and one of the least expensive as well) is the 8-bit MD708 from Monitor Data Corporation. It occupies just 3.5 inches of vertical rack space, weighs 25 pounds, and requires only 170 watts of power.



MANUFACTURER & MODEL	Atron 501 Datamanager	BIT, Inc. BIT 483	Clary Datacomp 404	Compiler Systems Inc. CSI 16	Compiler Systems Inc. CSI 24
DATA FORMATS					
Word length, bits	8-bit byte	8-bit byte	16	16	24
Fixed-point operand length, bits	1-256 bytes	1-64 bytes	16/32/48/64	16	24
Instruction length, bits	1-5 bytes	16/32	16/32	16	24
MAIN STORAGE					1
Storage type	Core	Core	Core	Core	Core
Cycle time, microseconds/word	2.0	0.98	2.0	0.9	0.9
Minimum capacity, words	4,096	1,024	1,024	4,096	4,096
Maximum capacity, words	32,768	65,536	65,536	32,768	8,388,608
Parity checking	Optional	Optional	No	No	No
Storage protection	Optional	Standard	Optional	Standard	Standard
CENTRAL PROCESSOR	l				
No. of accumulators	Variable	1 1	4	3	3
No. of index registers	Variable	0	2	1	1
No. of directly addressable words	32,768	512	1,024	2,048	524,288
Indirect addressing	Multi-level	One-level	Multi-level	One-level	One-level
Add time, microseconds (full word)	Variable	2.3	98 (15 digits)	1.8	1.8
Hardware multiply/divide	No	Optional	Standard	Standard	Standard
Hardware floating point	No	Optional	No	Standard	Standard
Hardware byte manipulation	Standard	Standard	No	No	No
Immediate (literal) instructions	Standard	No	Standard	No	No
Power failure protection	Optional	Standard	Optional	Optional	Optional
Real-time clock or timer	Optional	Optional	Optional	Optional	Optional
INPUT/OUTPUT CONTROL		8	40	10	24
I/O word size, bits	8 + parity	1 -	16	16	
Direct memory access channel Maximum I/O rate, words/sec	Optional 250,000	Standard 1,020,000	Optional 250,000	Standard 1,100,000	Standard
No. of external interrupt levels	Variable	8-32	Variable	4-256	1,100,000 4-256
PERIPHERAL EQUIPMENT	Variable	6-32	Variable	4-250	4-250
	No	Yes	Yes	Yes	Yes
Disk pack storage Non-interchangeable disk storage	Yes	No	Yes	Yes	Yes
Drum storage	No	Yes	No	Yes	Yes
Magnetic tape speed, cps	37.5 in/sec	20K-30K	140	30.000	30,000
Punched card input speed, cpm	300-1000	225		300	300
Punched card output speed, cpm	100	150	_	_	_
High-speed paper tape input, cps	_	300	500	600	600
High-speed paper tape output, cps	_	60	75	120	120
Other standard peripheral units	Line printer,	CRT display,	Tape cassette,	Tape cassette,	Tape cassette,
	Communi-	Tape cassette,	Magnetic card	Line printer,	Line printer,
	cations	Line printer,	Selectric	A/D converters	A/D converters
	Interface	Plotter	typewriter		
SOFTWARE	_				
Assembler	2-pass	2-pass	1-pass	1-pass	1-pass
Macro assembler	Yes	Yes	No	Yes	Yes
FORTRAN compiler	No	Yes	No OODO	Yes	Yes
Other compilers	RPG	No	COBOL,	ALGOL,	ALGOL,
Operating system	No	Yes	BASIC Yes	BASIC Yes	BASIC Yes
PRICING & AVAILABILITY	_				i
Price of basic system with 4K	\$6,000 range	\$9,010	\$9,950	\$12,850	\$17,200
words & Teletype Model 33 ASR	in quantity	,			
Price of basic system with 8K	\$8,000 range	\$10,950	\$13,950	\$16,800	\$24,150
words / Teletype Model 33 ASR	in quantity		, , , , , , , , , , , , , , , , , , , ,		
Date of first delivery	Sept. 1969	Jan. 1970	Oct. 1969	July 1970	July 1970
Number installed to date	40	55	NA	0	0
COMMENTS	Designed for	Performs both	Performs both	One-pass compile	ers for ALGOL.
· · · · · · · · · · · ·	business data	decimal and	decimal and	1 '	TRAN IV operate
	processing;	binary arith-	binary arith-	in 4K words of st	•
	macros handle	metic on	metic; can be	software is separa	•
	1		1		, p
	variable-length operands.	variable-length operands.	used as an "intelligent		, 6



MANUFACTURER & MODEL	Computer Automation Model 208	Computer Automation Model 808	Computer Automation Model 216	Computer Automation Model 816	Computer Development cd 200
DATA FORMATS					
Word length, bits	8	8	16	16	8
Fixed-point operand length, bits	8	8	16	16	8/16
Instruction length, bits	8/16	8/16	16	16	8/16/24
MAIN STORAGE		_		_	
Storage type	Core	Core	Core	Core	1
Cycle time, microseconds/word	2.67	8.0	2.67	8.0	1.0
Minimum capacity, words	4,096	4,096	4,096	4,096	256
Maximum capacity, words	16,384	16,384	32,768	16,384	61,440
Parity checking	No	No	No	No	Optional
Storage protection	Optional	Optional	Optional	Optional	No
CENTRAL PROCESSOR	1	1	2	2	8
No. of accumulators	0	ó	1	1	Up to 8
No. of index registers	512	512	1.024	1.024	61,440
No. of directly addressable words		Multi-level	Multi-level	Multi-level	Multi-level
Indirect addressing	Multi-level 8	24	5.33	16	3.9
Add time, microseconds (full word)	No	No	0.33 No	No	Optional
Hardware multiply/divide Hardware floating point	No	No	No	No	No
Hardware hoating point Hardware byte manipulation	Standard	Standard	No	No	Standard
Immediate (literal) instructions	No	No	Standard	Standard	Standard
Power failure protection	Optional	Optional	Optional	Optional	Optional
Real-time clock or timer	Optional	Optional	Optional	Optional	Optional
	Ориона	Optional	Optional	Ортопа	Optional
INPUT/OUTPUT CONTROL I/O word size, bits	8	8	16	16	8
Direct memory access channel	No	No	Optional	Optional	Standard
Maximum I/O rate, words/sec	67,000	16,000	250,000	125,000	2,000,000
No. of external interrupt levels	3-64	3-64	3-4,096	3-4,096	1-64
PERIPHERAL EQUIPMENT					
Disk pack storage	Yes	Yes	Yes	Yes	No
Non-interchangeable disk storage	Yes	Yes	Yes	Yes	Yes
Drum storage	Yes	Yes	Yes	Yes	No
Magnetic tape speed, cps	10K-25K	8K-10K	10K-30K	10K-30K	20K
Punched card input speed, cpm	300	300	300	300	400
Punched card output speed, cpm	400	400	400	400	300
High-speed paper tape input, cps High-speed paper tape output, cps	60/120	60/120	60/120	60/120	60
Other standard peripheral units	Line printer,	Line printer,	Line printer,	Line printer,	Tape cassette
Other standard peripheral units	Communi-	Communi-	Communi-	Communi-	Tupe cussette
	cations	cations	cations	cations	
	interfaces	interfaces	interfaces	interfaces	
SOFTWARE					
Assembler	3-pass	3-pass	2-pass	2-pass	2-pass
Macro assembler	No	No	No	No	Yes
FORTRAN compiler	No	No	Yes	Yes	No
Other compilers	No	No	No	No	No
Operating system	No	No	No	No	No
PRICING & AVAILABILITY Price of basic system with 4K	\$8,000	\$6,500	\$14,900	\$11,990	\$5,690
words & Teletype Model 33 ASR Price of basic system with 8K	\$10,950	\$9,200	\$19,750	\$17,440	\$7,490
words & Teletype Model 33 ASR				D 4000	
Date of first delivery Number installed to date	Aug. 1969 26	April 1968	July 1969 82	Dec. 1968	Aug. 1970 0
	1	•		•	1
COMMENTS		808 are program-		816 are program-	Has a 400-nsec
	compatible; des		compatible; desi		MOS read-only
	reliability in hos environments.	tine electrical	reliability in hos environments.	ome electrical	memory and eight 16-bit
	environments.		environments.		general
	1		1		registers.



MANUFACTURER & MODEL	Control Data 1700	Control Data SC-1700	Datacraft DC 6024/1	Datacraft 6024/3	Data General Nova
DATA FORMATS Word length, bits Fixed-point operand length, bits	16 + 2 16	16 + 2 16	24 24/48	24 24/48	16 16
Instruction length, bits	16/32	16/32	24	24	16
MAIN STORAGE Storage type	Core	Core	Core	Core	Core
Cycle time, microseconds/word Minimum capacity, words Maximum capacity, words	1.1 4,096 32,768	1.5 4,096 32,768	0.6 8,192 65,536	1.0 8,192 65,536	2.6 2,048 32,768
Parity checking Storage protection	Standard Standard	Standard Standard	Standard Optional	Standard Optional	No No
CENTRAL PROCESSOR No. of accumulators	2	2	5 or 6	5 or 6	4
No. of accumulators No. of index registers	2	2	3	3	18
No. of directly addressable words Indirect addressing	256 Multi-level	256 Multi-level	65,536 Multi-level	65,536 Multi-level	1,024 Multi-level
Add time, microseconds (full word) Hardware multiply/divide	2.2 Standard	3.0 Standard	1.2 Standard	2.0 Standard	5.9 Optional
Hardware floating point Hardware byte manipulation	No No	No Optional	Optional Standard	Optional Standard	Optional No
Immediate (literal) instructions	No	No	Standard	Standard	No
Power failure protection Real-time clock or timer	Standard Optional	Standard Optional	Optional Optional	Optional Optional	Standard Optional
INPUT/OUTPUT CONTROL I/O word size, bits	16	16	24	24	16
Direct memory access channel Maximum I/O rate, words/sec No. of external interrupt levels	Optional 900,000 2-16	Optional 650,000 2-16	Optional 1,667,000 4-72	Optional 1,000,000 4-24	Standard 312,000 16-62
PERIPHERAL EQUIPMENT					
Disk pack storage Non-interchangeable disk storage	Yes No	Yes No	Yes No	Yes No	No Yes
Drum storage	Yes	Yes	No	No	Yes
Magnetic tape speed, cps Punched card input speed, cpm	30K max. 330-1200	30K max. 330-1200	120K 1,000	120K 1,000	_ 225/400
Punched card output speed, cpm High-speed paper tape input, cps	100-460 400	100-460 400	205 600	205 600	_ 150/300
High-speed paper tape output, cps	120/150	120/150	110	110	63
Other standard peripheral units	Line printer, CRT displays, OCR, A/D	Line printer, CRT displays, OCR, A/D	Tape cassette, Communi- cations	Tape cassette, Communi- cations	Line printer, A/D converters
	converters	converters	interfaces	interfaces	
SOFTWARE Assembler	2-pass	2-pass	2-pass	2-pass	2-pass
Macro assembler	Yes	Yes	No	No	No
FORTRAN compiler Other compilers	Yes No	Yes No	Yes CAL	Yes CAL	Yes ALGOL, BASIC
Operating system	Yes	Yes	Yes	Yes	Yes
PRICING & AVAILABILITY Price of basic system with 4K words & Teletype Model 33 ASR	\$37,420	\$22,580	Not avail.	Not avail.	\$9,200
Price of basic system with 8K words & Teletype Model 33 ASR	\$45,900	\$27,080	\$53,900	\$35,300	\$12,850
Date of first delivery Number installed to date	April 1966 NA	July 1970 NA	May 1969 7	Feb. 1970 10	Feb. 1969 500
COMMENTS	18-bit word inclu and storage prot prices include M (heavy duty) AS	ection bits; odel 35		ible; quoted prices oftware package,	Read-only memory is interchangeable with standard core storage.



MANUFACTURER & MODEL	Data General Supernova	Datamate-16	Datamate-70	Digital Equipment PDP-8/I	Digital Equipment PDP-8/L
DATA FORMATS					
Word length, bits	16	16	16	12	12
Fixed-point operand length, bits	16	16/32	16	12	12
Instruction length, bits	16	16	16	12/24	12/24
MAIN STORAGE		_	_		_
Storage type	Core	Core	Core	Core	Core
Cycle time, microseconds/word	0.8	1.0 4.096	1.0 4.096	1.5 4.096	1.6 4.096
Minimum capacity, words Maximum capacity, words	2,048 32,768	32,768	4,096 32,768	4,096 32.768	8,192
Parity checking	No	No	No	Optional	Optional
Storage protection	Optional	No	No	No	Standard
CENTRAL PROCESSOR					
No. of accumulators	4	1	4	1	1
No. of index registers	18	1	2	8	8
No. of directly addressable words	1,024	512	512	256	256
Indirect addressing	Multi-level	Multi-level	Multi-level	One-level	One-level
Add time, microseconds (full word)	0.8	2.0	1.0	3.0	3.2
Hardware multiply/divide	Optional	Standard	Optional	Optional	No
Hardware floating point	Optional	No Story-towel	No Charatanal	No No	No No
Hardware byte manipulation Immediate (literal) instructions	No No	Standard Standard	Standard Standard	No	No
Power failure protection	Standard	Standard	Optional	Optional	Optional
Real-time clock or timer	Optional	Optional	Optional	Optional	Optional
INPUT/OUTPUT CONTROL					•
I/O word size, bits	16	16	16	12	12
Direct memory access channel	Standard	Standard	Standard	Standard	Optional
Maximum I/O rate, words/sec	1,250,000	1,000,000	1,000,000	666,000	625,000
No. of external interrupt levels	16-62	0-64	0-62	1-64	1-64
PERIPHERAL EQUIPMENT				:	
Disk pack storage	No	Yes	Yes	Yes	Yes
Non-interchangeable disk storage	Yes	Yes	Yes	Yes	Yes
Drum storage	Yes	Yes	Yes	Special order 36K	Special order
Magnetic tape speed, cps Punched card input speed, cpm	225/400	96K max.	96K max.	200	36K 200
Punched card output speed, cpm	_		_	_	_
High-speed paper tape input, cps	150/300	500	500	300	300
High-speed paper tape output, cps	63	75	75	50	50
Other standard peripheral units	Line printer,	Line printer,	Line printer,	DECtape,	DECtape,
	A/D converters	etc.	etc.	Plotter, CRT	Plotter, CRT
				displays, etc.	displays, etc.
SOFTWARE				400	400
Assembler	2-pass	2-pass Yes	2-pass No	1 & 2-pass Yes	1 & 2-pass Yes
Macro assembler FORTRAN compiler	No Yes	Yes	No	Yes	Yes
Other compilers	BASIC.	No	No	ALGOL, BASIC	ALGOL, BASIC
o their complicit	ALGOL			DIBOL, FOCAL	DIBOL, FOCAL
Operating system	Yes	No	No .	Yes	Yes
PRICING & AVAILABILITY					
Price of basic system with 4K	\$12,950	\$16,600	\$9,600	\$12,800	\$8,500
words & Teletype Model 33 ASR	i				
Price of basic system with 8K	\$17,450	\$19,600	\$12,300	\$16,800	\$12,500
words & Teletype Model 33 ASR	Amril 1070	Nov. 1060	A 1070	March 1069	Oat 1069
Date of first delivery Number installed to date	April 1970 8	Nov. 1969 7	Aug. 1970 0	March 1968 NA	Oct. 1968 NA
COMMENTS	Read-only	Basic	Measures only	Extensive softwa	
COMMICIALO	memory with	FORTRAN	1-3/4 by 19 by	as well as integrat	·
	300-nsec	compiler needs	20 inches;	based systems for	
	cycle time is	only 4K words;	fast semicon-		-8/I is designed to
	interchangeable	FORTRAN IV	ductor memory	i e	ansion, while the
	with standard	requires 8K	is an option.	8/L is not.	
	core storage.	words.			



MANUFACTURER & MODEL	Digital Equipment PDP-11	Digital Equipment PDP-12	Digital Equipment PDP-15	Electronic Associates EAI 640	Electronic Products ELBIT-100
DATA FORMATS					
Word length, bits	16	12	18	16	12
Fixed-point operand length, bits	16	12	18	16	12
Instruction length, bits	16/32/48	12/24	18	16	12
MAIN STORAGE					
Storage type	Core	Core	Core	Core	Core
Cycle time, microseconds/word	1.2	1.6	0.8	1.65	2.0
Minimum capacity, words	4,096	4,096	4,096	8,192	1,024
Maximum capacity, words	32,726	32,768	131,072	32,768	4,096
Parity checking	No	Optional	Optional	No	No
Storage protection	No	Optional	Optional	Standard	No
CENTRAL PROCESSOR					
No. of accumulators	8	1	1	2	1
No. of index registers	Up to 8	16	1	1	1
No. of directly addressable words	32,726	1,024	4,096	512	256
Indirect addressing	Two-level	One-level	One-level	Multi-level	One-level
Add time, microseconds (full word)	2.3	3.2	1.6	3.3	7.2
Hardware multiply/divide	Optional	Optional	Optional	Standard	No
Hardware floating point	No	No	No	Optional	No
Hardware byte manipulation	Standard	No	No	No	No
Immediate (literal) instructions	Standard	No	No	Standard	Standard
Power failure protection	Standard	Optional	Optional	Standard	Standard
Real-time clock or timer	Optional	Optional	Optional	Optional	Standard
INPUT/OUTPUT CONTROL	16	12	18	16	40
I/O word size, bits Direct memory access channel	Standard	Standard	Standard	Standard	12
Maximum I/O rate, words/sec	883.000	625,000	1,000,000		Optional
No. of external interrupt levels	Variable	1-64	28-64	600,000 7-64	250,000
•	variable	1-04	20-04	7-04	4 min.
PERIPHERAL EQUIPMENT			.,		
Disk pack storage	Under dev'ment	Yes	Yes	No	Yes
Non-interchangeable disk storage	Yes	Yes	Yes	Yes	Yes
Drum storage	No	Special order 36K	Yes	No	Yes
Magnetic tape speed, cps	Under dev'ment	200	60K max.	36K	000
Punched card input speed, cpm	Under dev'ment	200	200	400	300
Punched card output speed, cpm High-speed paper tape input, cps	300	300	 300	300	100 125/300
High-speed paper tape output, cps	50	50	50	120	60/120
Other standard peripheral units	Line printer,	DECtape	DECtape,	Tape cassette,	00/120
Other standard peripheral units	DECtape,	DECIAPE	A/D converters.	Line printer,	
	Communications		Real-time	Communications	
	interfaces	1	interfaces	interfaces	
SOFTWARE					
Assembler	2-pass	2-pass	2-pass	2-pass	2-pass
Macro assembler	Runs on PDP-10	No	Yes	No	Yes
FORTRAN compiler	Under dev'ment	Yes	Yes	Yes	
Other compilers	BASIC	BASIC	FOCAL	Operations	
Operating system	Under dev'ment	Yes	Yes	Interpreter Yes	Yes
PRICING & AVAILABILITY		·			- -
Price of basic system with 4K	\$10,800	\$14,900	\$16,500	Not avail.	\$5,400
words & Teletype Model 33 ASR Price of basic system with 8K	614 200	¢19.000	¢22.500	#04 F0C	NI-4 - "
words & Teletype Model 33'ASR	\$14,300	\$18,900	\$22,500	\$24,500	Not avail.
Date of first delivery	April 1970	April 1969	Fall 1969	Feb. 1967	Nov. 1966
Number installed to date	NA NA	NA	NA	115	485
COMMENTS	"Unibus" per- mits great flexi- bility in I/O and memory	Designed for laboratory applications; can execute	Program com- patible with the PDP-9, and has 17 new instruc-	Can serve as the digital portion of a hybrid com-	Factory micro- programmable has 256 words of 400-nsec
	units; 500-nsec read-only core memory is available.	PDP-8 programs; built-in CRT display.	tions.	puter system.	read-only memory.



MANUFACTURER & MODEL	EMR Computer EMR 6120	General Automation SPC-12	General Automation SPC-16	General Automation System 18/30
DATA FORMATS				
Word length, bits	16	8	16	16
Fixed-point operand length, bits	16 (32 opt.)	8	16	16/32
Instruction length, bits	16/32	8/16	16	16/32
MAIN STORAGE		İ		
Storage type	Core	Core	Core	Core
Cycle time, microseconds/word	1.9	2.16	0.96	0.96
Minimum capacity, words	4,096	4,096	4,096	4,096
Maximum capacity, words	32,768	16,384	32,768	32,768
Parity checking	Optional	Optional	No	Standard
Storage protection	No	No	No	Standard
CENTRAL PROCESSOR		4	4.0	•
No. of accumulators	2	4	16	2 3
No of index registers	2	3	6	-
No. of directly addressable words	32,768	4,096	32,768	32,768
Indirect addressing	One-level	One-level	One-level	One-level
Add time, microseconds (full word)	4.4	6.48	0.96	2.4
Hardware multiply/divide	Standard	No	Optional	Standard
Hardware floating point	No	No	No	No
Hardware byte manipulation	No	Standard	Standard	No
Immediate (literal) instructions	Standard	Standard	Standard	Standard
Power failure protection	Optional	Optional	Standard	Standard
Real-time clock or timer	Optional	Standard	Standard	Standard
INPUT/OUTPUT CONTROL	16	8/12	16	16
I/O word size, bits			Standard	5 standard
Direct memory access channel	Optional 500,000	Optional		
Maximum I/O rate, words/sec No. of external interrupt levels	8-28	460,000 2-256	1,040,000 8-unlimited	960,000
	0-20	2-250	o-unimited	
PERIPHERAL EQUIPMENT		N	.,	V
Disk pack storage	No	No	Yes	Yes
Non-interchangeable disk storage	Yes	No	No	No Yes
Drum storage	No 20K	No	Yes 60K max.	60K max.
Magnetic tape speed, cps		_	300/500	300/500
Punched card input speed, cpm	-		300/500	300/500
Punched card output speed, cpm	400	300	300	300
High-speed paper tape input, cps	63	60	60	300 60
High-speed paper tape output, cps			* -	A/D converters
Other standard peripheral units	Line printer	A/D converters, Communications	A/D converters, Communications	Communication
		interfaces	interfaces	interfaces
SOFTWARE		İ		
Assembler	2-pass	1-pass	2-pass	1-pass
Macro assembler	Yes	No	Yes	No
FORTRAN compiler	Yes	No	Yes	Yes
Other compilers	No	No	No	No
Operating system	Yes	Yes	Yes	Yes
PRICING & AVAILABILITY		į		
Price of basic system with 4K	\$12,800	\$6,500	\$11,800	\$19,500
words & Teletype Model 33 ASR				
Price of basic system with 8K words & Teletype Model 33 ASR	\$16,700	\$8,900	\$16,200	\$25,500
Date of first delivery	July 1970	Jan. 1968	May 1970	July 1969
Number installed to date	0	NA NA	NA NA	NA NA
COMMENTS	Read-only		480-nsec	Instruction
33	memory of		read-only	set is fully
	1024 12-bit		memory	compatible
	words holds	,	modules are	with the IBM
	256 basic micro-	1	interchangeable	1130 and 1800
	instructions.		with standard	1.00 and 1000
			core modules	



MANUFACTURER & MODEL	General Electric GE-PAC 30-1	General Electric GE-PAC 30-2	Hetra S-1 Commercial DP System	Hetra T-1 Remote Batch Terminal
DATA FORMATS				
Word length, bits	16	16	8	8
Fixed-point operand length, bits	16	16	Variable	Variable
Instruction length, bits	16/32	16/32	16	16
MAIN STORAGE				
Storage type	Core	Core	Core	Core
Cycle time, microseconds/word	1.5	1.0	1.0	1.0
Minimum capacity, words	2,048	4,096	4,096	4,096
Maximum capacity, words	32,768	32,768	65,536	65,536
Parity checking	Optional	Optional	Optional	Optional
Storage protection	Optional	Optional	No	No
CENTRAL PROCESSOR No. of accumulators	16	16	4	4
No. of index registers	15	15	3	3
No. of directly addressable words	32.768	32.768	64	3 64
Indirect addressing	No	32,768 No	No	No
Add time, microseconds (full word)	38	5.6		
Hardware multiply/divide	Standard	Optional	Variable	Variable No
Hardware floating point	No	Optional	No No	No
Hardware byte manipulation	Standard	Standard	Standard	Standard
Immediate (literal) instructions	Standard	Standard	Standard	Standard
Power failure protection	Optional	Optional	Optional	Optional
Real-time clock or timer	Optional	Optional	Optional	Optional
INPUT/OUTPUT CONTROL	Ортопа	Optional	Optional	Optional
1/O word size, bits	8	8	8	8
Direct memory access channel	Optional	Optional	Optional	Optional
Maximum I/O rate, words/sec	250,000	250,000	Optional	Optional
No. of external interrupt levels	256,000	250,000	8	8
PERIPHERAL EQUIPMENT	į			
Disk pack storage	No	No I	Yes	Yes
Non-interchangeable disk storage	No	No	Yes	Yes
Drum storage	Yes	Yes	No	No
Magnetic tape speed, cps	20K	20K	20K	20K
Punched card input speed, cpm	200	200	400	400
Punched card output speed, cpm	<u> </u>	-	100	100
High-speed paper tape input, cps	300	300	-	
High-speed paper tape output, cps	60	60	-	_
Other standard peripheral units	TermiNet	TermiNet	Line printer,	Line printer,
	300, Real-time	300, Real-time	CRT display,	CRT display,
	interfaces	interfaces	Communications interfaces	Communication interfaces
SOFTWARE			interraces	interraces
Assembler	1 & 2-pass	1 & 2-pass	2-pass	2-pass
Macro assembler	No 2-pass	No	Yes	Yes
FORTRAN compiler	No	See Comment	Yes	Yes
Other compilers	No	No	COBOL	COBOL
Operating system	Yes	Yes	Yes	Yes
PRICING & AVAILABILITY				
Price of basic system with 4K words & Teletype Model 33 ASR	\$11,075	\$13,230	\$13,800	\$12,300
Price of basic system with 8K words & Teletype Model 33 ASR	\$16,135	\$18,290	\$15,800	\$14,300
Date of first delivery Number installed to date	May 1969 17	June 1969 30	July 1970 0	July 1970 0
COMMENTS	Read-only	Model 30-2E	Pood only oon	Road only com
COMMENTS	Read-only		Read-only con-	Read-only con
	memory (an	has built-in	trol memory holds "firmware"	trol memory
	array of pulse transformers)	floating-point and multiply/	microprogram;	holds "firmwa microprogram
	holds prewired	divide, and can	performs both	performs both
	microprogram.	use a FORTRAN	decimal and	decimal and
	macroprogram.	compiler.	binary arith-	binary arith-
	i	1 00,,,,	Dilling willing	metic.



MANUFACTURER & MODEL	Hewlett- Packard 2114B	Hewlett- Packard 2115A	Hewlett- Packard 2116B	Honeywell DDP-416	Honeywell DDP-516
DATA FORMATS					
Word length, bits	16	16	16	16	16
Fixed-point operand length, bits	16	16	16	16	16
Instruction length, bits	16	16	16	16/32	16/32
MAIN STORAGE			}		
Storage type	Core	Core	Core	Core	Core
Cycle time, microseconds/word	2.0	2.0	1.6	0.96	0.96
Minimum capacity, words	4,096	4,096	8,192	4,096	4,096
Maximum capacity, words	8,192	8,192	32,768	16,384	32,768
Parity checking	Optional	Optional	Optional	Optional	Optional
Storage protection	No	Optional	Optional	Optional	Optional
CENTRAL PROCESSOR				•	
No. of accumulators	2	2	2	1	2
No. of index registers	0	0	0	1.024	1.024
No. of directly addressable words	2,048 Multi-level	2,048 Multi-level	2,048 Multi-level	Multi-level	Multi-level
Indirect addressing Add time, microseconds (full word)	4.0	4.0	3.2	1.92	1.92
• • • • • • • • • • • • • • • • • • • •	No No	Optional	Optional	No	Optional
Hardware multiply/divide Hardware floating point	No	No	No	No	Optional
Hardware byte manipulation	No	No	No I	No	Standard
Immediate (literal) instructions	No	No	No	No	No
Power failure protection	Optional	Optional	Standard	Optional	Optional
Real-time clock or timer	Optional	Optional	Optional	Optional	Optional
INPUT/OUTPUT CONTROL					
I/O word size, bits	16	16	16	16	16
Direct memory access channel	Optional	2 optional	2 optional	Optional	Optional
Maximum I/O rate, words/sec	500,000	210,000	263,000	1,040,000	1,040,000
No. of external interrupt levels	7-24	8-40	16-48	2-48	2-48
PERIPHERAL EQUIPMENT					
Disk pack storage	Yes	Yes	Yes	Yes	Yes
Non-interchangeable disk storage	Yes	Yes	Yes	Yes Yes	Yes
Drum storage	Yes 2,500	Yes 7,500	Yes 7,500	64K	Yes 64K
Magnetic tape speed, cps Punched card input speed, cpm	2,500	200/1,000	200/1,000	200-800	200-800
Punched card output speed, cpm	200/1,000	200/1,000	200/1,000	100-400	100-400
High-speed paper tape input, cps	500	500	500	300	300
High-speed paper tape output, cps	120	120	120	110	110
Other standard peripheral units	Line printers,	Line printers,	Line printers,	Line printer,	Line printer,
	Plotters,	Plotters,	Plotters,	CRT display,	CRT display,
	Data-Phone	Data-Phone	Data-Phone	Real-time	Real-time
	interface	interface	interface	interface	interface
SOFTWARE					
Assembler	2-pass	2-pass	2-pass	1 & 2-pass	1 & 2-pass
Macro assembler	No	No	No	No	No
FORTRAN compiler	Yes	Yes	Yes	No	Yes
Other compilers	ALGOL	ALGOL	ALGOL	No	No
Operating system	BASIC Yes	BASIC Yes	BASIC Yes	Yes	Yes
PRICING & AVAILABILITY	""	" "	'"	1	
Price of basic system with 4K words & Teletype Model 33 ASR	\$10,500	\$16,500	Not avail.	\$16,900	\$25,000
Price of basic system with 8K words & Teletype Model 33 ASR	\$15,000	\$21,500	\$26,000	\$24,900	\$33,000
Date of first delivery Number installed to date	Oct. 1968 600	Nov. 1967 300	Sept. 1967 700	April 1967 NA	Oct. 1966 NA
COMMENTS	FORTRAN	FORTRAN	Software		Software
	operates in	operates in	allows multi-		allows multi-
	4K; ALGOL	4K; ALGOL	programming		programming
	and BASIC	and BASIC	and time-shared		of real-time
	require 8K.	require 8K.	access by up to		programs;
			16 users in 16K disk		available in a "ruggedized"



MANUFACTURER & MODEL	Honeywell H-316	Infotronics mini/max	Interdata Model 1	Interdata Model 2	Interdata Model 3
DATA FORMATS					
Word length, bits	16	16	8	16	16
Fixed-point operand length, bits	16	16	8	16	16
Instruction length, bits	16/32	16	8/16	16/32	16/32
MAIN STORAGE					
Storage type	Core	Core	Core	Core	Core
Cycle time, microseconds/word	1.6	1.0	1.0	3.0	1.5
Minimum capacity, words	4,096	2,048	2,048	512	2,048
Maximum capacity, words	32.768	65,536	16,384	2,048	32,768
Parity checking	No	Optional	Optional	Optional	Optional
Storage protection	No	Optional	No	Optional	Optional
CENTRAL PROCESSOR					
No. of accumulators	2	2	1	16	16
No. of index registers	1	12	8,192	15	15
No. of directly addressable words	1,024	65,536	512	2,048	32,768
Indirect addressing	Multi-level	One-level	One-level	No	No
Add time, microseconds (full word)	3.2	2.0	2.0	45	34
Hardware multiply/divide	Optional	Optional	No	No	Optional
Hardware floating point	No	No	No	No	No
Hardware byte manipulation	Standard	Standard	Standard	Standard	Standard
Immediate (literal) instructions	No	No	Standard	Standard	Standard
Power failure protection	Optional	Optional	Optional	No	Optional
Real-time clock or timer	Optional	Optional	Standard	Optional	Optional
INPUT/OUTPUT CONTROL			l		
I/O word size, bits	16	16	8	8	8
Direct memory access channel	Optional	16 optional	4 optional	No	Optional
Maximum I/O rate, words/sec	312,000	1,000,000	500,000	5,000	750,000
No. of external interrupt levels	2-48	0-256	4-8	2-256	2-256
PERIPHERAL EQUIPMENT					
Disk pack storage	Yes	No	Yes	No	No
Non-interchangeable disk storage	Yes	Yes	Yes	No	Yes
Drum storage	Yes	No	Yes	No	No
Magnetic tape speed, cps	64K		20K		20K max.
Punched card input speed, cpm	200-800	200	200	200	200
Punched card output speed, cpm	100-400		100	100	100
High-speed paper tape input, cps	300	125	300	300	300
High-speed paper tape output, cps	110	90	60	60	60
Other standard peripheral units	Line printer,	Line printer	Tape cassette	Plotter,	Plotter,
	CRT display,			A/D converters	A/D converters
	Real-time	1	ļ		
	interface				
SOFTWARE Assembler	1 9, 2 , 200	2	1 9: 2	No	1 9 2
Macro assembler	1 & 2-pass No	2-pass Yes	1 & 2-pass No	No No	1 & 2-pass No
FORTRAN compiler	Yes	No	No No	No	Yes
•	No Yes	No	li .		
Other compilers Operating system	Yes	Yes	No Yes	No No	No No
PRICING & AVAILABILITY		""			
Price of basic system with 4K	\$11,400	\$16,500	\$7,050	Not avail.	\$10,600
words & Teletype Model 33 ASR	*,.55	7.0,000	1 7.,000		¥ 10,000
Price of basic system with 8K	\$16,900	\$21,100	\$9,450	Not avail.	\$15,400
words & Teletype Model 33 ASR	1.2,22	,	**,		*.5,.55
Date of first delivery	June 1969	NA	Sept. 1970	July 1968	May 1967
Number installed to date	NA	NA	0	NA NA	NA
COMMENTS	Logically	82 instruction	2,048-byte	Read-only	Read-only
	identical with	types allow	read-only	memory (an	memory (an
	the DDP-516;	over 3,000	memory	array of pulse	array of pulse
	software	discrete	modules can	transformers)	transformers)
	allows multi-	operations.	be intermixed	holds prewired	holds prewired
	programming	0 00.00000	with standard	microprogram.	microprogram.
	of real-time	}	core modules		op. og. uiii.
	1	1	1 22.1	1	



MANUFACTURER & MODEL	Interdata Model 4	Interdata Model 5	Lockheed Electronics MAC 16	Lockheed Electronics MAC Jr.	Monitor Data Corp. MD708
DATA FORMATS					
Word length, bits	16	16	16	16	8
Fixed-point operand length, bits Instruction length, bits	16 (32 opt.) 16/32	16 16/32	16 16	16 16	8 8/16
MAIN STORAGE					
Storage type	Core	Core	Core	Core	Core
Cycle time, microseconds/word	1.0	1.0	1.0	1.0	1.6
Minimum capacity, words	2,048	4,096	4,096	4,096	1,024
Maximum capacity, words	32,768	32,768	65,536	8,192 No	65,536 No
Parity checking Storage protection	Optional Optional	Optional Optional	Optional Optional	No	Optional
CENTRAL PROCESSOR		•	_		
No. of accumulators	16	16	1	1	2
No. of index registers	15	15	8-64	4-16	2 (optional)
No. of directly addressable words	32,768	32,768	1,024	1,024	4,096
Indirect addressing	No	No	Multi-level	Multi-level	No
Add time, microseconds (full word)	3.2	3.2	2.0	2.0	1.6
Hardware multiply/divide	Optional	Standard	Optional	Optional	Optional
Hardware floating point	Optional	Standard	No Characterist	No Chandand	No Characterist
Hardware byte manipulation Immediate (literal) instructions	Standard Standard	Standard Standard	Standard Standard	Standard Standard	Standard No
Power failure protection	Optional	Optional	Standard	Optional	Optional
Real-time clock or timer	Optional	Optional	Standard	Optional	Optional
INPUT/OUTPUT CONTROL					
I/O word size, bits	8	8/16	16	16	8
Direct memory access channel	Optional	Optional	Standard	Optional	Optional
Maximum I/O rate, words/sec	900,000	900,000	1,000,000	1,000,000	625,000
No. of external interrupt levels	2-256	2-256	8-64	4-16	1-8
PERIPHERAL EQUIPMENT					[
Disk pack storage	No	Yes	No	No	Yes
Non-interchangeable disk storage	Yes No	Yes Yes	No Yes	No Yes	Yes No
Drum storage Magnetic tape speed, cps	20K max.	20K max.	20K max.	20K max.	60K max.
Punched card input speed, cpm	200	200	300	300	1000
Punched card output speed, cpm	100	100	_	_	100
High-speed paper tape input, cps	300	300	300	300	600
High-speed paper tape output, cps	60	60	60	60	60
Other standard peripheral units	Plotter,	Line printer,	Line printer,	Line printer,	Communi-
	A/D converters	Tape cassette,	Communi-	Communi-	cations
		A/D converters	cations interfaces.	cations	interfaces,
			CRT displays	interfaces, CRT displays	Tape cassette
SOFTWARE					
Assembler	1 & 2-pass	1 & 2-pass	2-pass	2-pass	1 & 2-pass
Macro assembler	No	No	Yes	Yes	Yes
FORTRAN compiler	Yes	Yes	Yes	Yes	No
Other compilers Operating system	No No	No Yes	No Yes	No Yes	No Yes
PRICING & AVAILABILITY		, 55	. 55		1 . 55
Price of basic system with 4K	\$12,600	\$15,600	\$12,800	\$9,500	\$5,150
words & Teletype Model 33 ASR			•		
Price of basic system with 8K	\$17,400	\$21,400	\$16,750	\$12,600	\$6,600
words & Teletype Model 33 ASR	4	1 1070	F.1. 4000	1 -4- 1070	1070
Date of first delivery Number installed to date	Aug. 1968 NA	July 1970 0	Feb. 1969 150	Late 1970 0	June 1970 0
	1		·	-	Macro-
COMMENTS	16 hardware general	Software is designed to	Optional Multiplex	Program- compatible	assembler can
	registers;	coordinate	Data Channel	with MAC 16.	be run on either
	read-only	multi-task	handles up to	,,,,,,,,,,,,,,,,,,,,,,,,,,,,,,,,,,,,,,	an 8K MD 708
	memory holds	operations.	16 concurrent		or an IBM
	prewired	•	I/O operations.		System/360
	microprogram.				1 .



MANUFACTURER & MODEL	MicroSystems Micro 800	MicroSystems Micro 810	Micro Systems Micro 812	Motorola MDP-1000	Redcor RC 70
DATA FORMATS					
Word length, bits	8 or 9	8	8	8	16
Fixed-point operand length, bits	Variable	8/16/24/32	8/16/24/32	8	16
Instruction length, bits	16	8/16/24/32	8/16/24/32	8/12	16/32
MAIN STORAGE	}	ĺ			
Storage type	Core	Core	Core	Core	Core
Cycle time, microseconds/word	1.1	1.1	1.1	2.16	0.86
Minimum capacity, words	0	4,096	4.096	4.096	4,096
Maximum capacity, words	32,768	32,768	32,768	16,384	32,768
Parity checking	Optional	Optional	Optional	No	Standard
Storage protection	No	No	No	No	Standard
CENTRAL PROCESSOR					
No. of accumulators	15	1	2	4	2
No. of index registers	0	1	1	3	1
No. of directly addressable words	32,768	32,768	32,768	4,096	32,768
Indirect addressing	-	One-level	One-level	One-level	One-level
Add time, microseconds (full word)	0.22	11	11	4.32	1.9
Hardware multiply/divide	No No	No No	No No	No No	Standard No
Hardware floating point Hardware byte manipulation	No Standard	No Standard	No Standard	No Standard	No No
Immediate (literal) instructions)	Standard	Standard	Standard	Standard	No
Power failure protection	Optional	Optional	Standard	Optional	Standard
Real-time clock or timer	Optional	Optional	Standard	Standard	Standard
INPUT/OUTPUT CONTROL					
I/O word size, bits	8	8	8	8/12	16
Direct memory access channel	Optional	Optional	Optional	No No	Standard
Maximum I/O rate, words/sec	100,000	50,000	50,000	46,000	1,100,000
No. of external interrupt levels	1-64	1-64	1-64	1-128	0-32
PERIPHERAL EQUIPMENT					
Disk pack storage	No	No	No	No	Yes
Non-interchangeable disk storage	Yes	Yes	Yes	No	Yes
Drum storage	Yes	Yes	Yes	Yes	No.
Magnetic tape speed, cps	20K	20K	20K	2,400	20/60/120K
Punched card input speed, cpm	400	400	400	60	300
Punched card output speed, cpm	-	-	-	-	_
High-speed paper tape input, cps	300	300	300	300	300
High-speed paper tape output, cps	75	75	75	120	60
Other standard peripheral units	None	None	None	High-speed	Line printers,
				teleprinter,	CRT displays,
				Communi-	Communi- cations
				cations interfaces	controllers
	 			interraces	Controllers
SOFTWARE		1		1	1
Assembler	2-pass	2-pass	2-pass	2-pass	1-pass
Macro assembler FORTRAN compiler	No No	No No	No No	No No	No No
Other compilers	No No	No	No	No No	No
Operating system	Yes	Yes	Yes	Yes	Yes
, , ,		1	103	'55	
PRICING & AVAILABILITY	\$5.050	h7.630	612.000	to 200	617.600
Price of basic system with 4K	\$5,850	\$7,630	\$12,090	\$8,300	\$17,600
words & Teletype Model 33 ASR Price of basic system with 8K	\$7,950	\$9,730	\$14,190	\$11,300	\$22,500
words & Teletype Model 33 ASR	**,,550	ψ3,730	ψ17,130	w . 1,500	Ψ22,000
Date of first delivery	Jan. 1969	Jan. 1969	Dec. 1969	June 1968	April 1969
Number installed to date	100	100	10	NA	120
COMMENTS	A micro-	A micro-	Programmable	"Shared byte"	Single-pass
COMMENTS	programmable	programmed	communi-	instructions	FORTRAN IV
	computer built	adaptation of	cations	can conserve	compiler
	around a file	the Micro 800.	processor;	memory space.	requires 8K
	of 16 registers	1	handles up to	, ., .,	words.
	and a 220-nsec	1	32 low-speed	1	
	read-only		lines.		
	memory.	1	I	I	I



MANUFACTURER & MODEL	Raytheon 703	Raytheon 704	Raytheon 706	Scientific Control SCC 4700	Spiras Systems SPIRAS-65
DATA FORMATS					
Word length, bits	16	16	16	16	16
Fixed-point operand length, bits	16	16	16	16	16/32
Instruction length, bits	16	16	16	16/32	16/32
MAIN STORAGE				•	
Storage type	Core	Core	Core	Core	Core
Cycle time, microseconds/word	1.75	1.0	0.9	0.95	1.8
Minimum capacity, words	4,096	4,096	4,096	4,096	4,096
Maximum capacity, words	32,768	32,768	32,768	65,536	65,536
Parity checking	No	Optional	Optional	Optional	No
Storage protection	No	No	Optional	Optional	Optional
CENTRAL PROCESSOR					
No. of accumulators	1	1	1	1	1
No. of index registers	1	1	1	1	1
No. of directly addressable words	2,048	2,048	2,048	32,768	65,536
Indirect addressing	No	No	No	One-level	Multi-level
Add time, microseconds (full word)	3.5	2.0	1.8	1.9	3.6
Hardware multiply/divide	Optional	Optional	Optional	Optional	Standard
Hardware floating point	No	No Chandrad	No Characterist	Optional	Standard
Hardware byte manipulation	Standard	Standard	Standard	Standard	No Standard
Immediate (literal) instructions	Standard	Standard	Standard	Standard	Standard
Power failure protection	Optional	Optional	Optional	Optional	Optional
Real-time clock or timer	Optional	Optional	Optional	Standard	Optional
INPUT/OUTPUT CONTROL	16	16	16	8/16	16
I/O word size, bits		· -			Standard
Direct memory access channel	Optional	Optional 1,000,000	Optional	Optional 1,000,000	500,000
Maximum I/O rate, words/sec	571,000 1-16	1,000,000	1,100,000 1-16	0-16	1-64
No. of external interrupt levels	1-10	1-10	1-10	0-10	1-04
PERIPHERAL EQUIPMENT	V	V	V	Yes	V
Disk pack storage	Yes	Yes	Yes		Yes
Non-interchangeable disk storage	Yes	Yes	Yes	Yes	Yes
Drum storage	No	No	No	No	No 10/COV
Magnetic tape speed, cps	60K	60K 1100	60K	60K 300	19/60K 300
Punched card input speed, cpm	1100 100-400	100-400	1100 100-400	300	300
Punched card output speed, cpm	300	300	300	400	300
High-speed paper tape input, cps	110	110	110	120	120
High-speed paper tape output, cps				120	Line printer,
Other standard peripheral units	Line printer, Tape cassette,	Line printer, Tape cassette,	Line printer, Tape Cassette,	_	Plotter,
	Plotter.	Plotter,	Plotter,		Communi-
	A/D converters	A/D converters	A/D converters		cations
	A/D converters	A/D converters	A/D converters		interfaces
SOFTWARE					
Assembler	1 & 2-pass	1 & 2-pass	1 & 2-pass	2-pass	2-pass
Macro assembler	Yes	Yes	Yes	Yes	Yes
FORTRAN compiler	Yes.	Yes	Yes	Yes	Yes
Other compilers	Conversational	Conversational	Conversational	No	No
- · · · · · · · · · · · · · · · · · · ·	FORTRAN	FORTRAN	FORTRAN		
Operating system	Yes	Yes	Yes	Yes	Yes
PRICING & AVAILABILITY					1
Price of basic system with 4K	\$12,750	\$10,950	\$19,000	\$24,500	\$14,100
words & Teletype Model 33 ASR	¢47.500	\$14.0E0	¢24.600	¢22.000	\$47.600
Price of basic system with 8K words & Teletype Model 33 ASR	\$17,500	\$14,950	\$24,600	\$32 ,000	\$17,699
Date of first delivery	Oct. 1967	March 1970	May 1969	March 1969	Aug. 1969
Number installed to date	250	15	100	15	NA
COMMENTS	compatible; a sof	on computers are p tware library of ove ime Operating Syst	er 400 routines		One-pass ASA FORTRAN IV compiler oper-
		round/background			ates in 8K;
	ming in on thisk	, , , , , , , , , , , , , , , , , , ,			be assembled or simulated on an IBM 360.



MANUFACTURER & MODEL	SYSTEMS 810A	SYSTEMS 810B	SYSTEMS 840MP	Texas Instruments Model 960	Texas Instruments Model 980
DATA FORMATS					
Word length, bits	16 + 2	16 + 2	24 + 2	16 + 1	16 + 1
Fixed-point operand length, bits	16	16	24 (48 opt.)	16	16
Instruction length, bits	16	16	16	32	16/32
MAIN STORAGE			İ		İ
Storage type	Core	Core	Core	Core	Core
Cycle time, microseconds/word	1.75	0.75	1.75	1.0	1.0
Minimum capacity, words	4,096	8,192	8,192	4,096	4,096
Maximum capacity, words Parity checking	32,768 Optional	32,768 Standard	98,304 Standard	65,536 Standard	65,536 Standard
Storage protection	Optional	Optional	Optional	Standard	No
CENTRAL PROCESSOR		-	,		
No. of accumulators	2	2	2	16	2
No. of index registers	1	1 or 2	3	16	1
No of directly addressable words	1.024	1.024	32.768	65,536	65,536
Indirect addressing	Multi-level	Multi-level	Multi-level	One-level	One-level
Add time, microseconds (full word)	3.5	1.5	3.5	6.0	2.0
Hardware multiply/divide	Standard	Standard	Standard	Optional	Standard
Hardware floating point	No	No	Optional	No	No
Hardware byte manipulation	No Chandond	No Characterist	No	Standard	No Consider t
Immediate (literal) instructions Power failure protection	Standard	Standard	Standard	Standard	Standard
Real-time clock or timer	Optional Optional	Optional Optional	Optional Optional	Standard Optional	Standard No
	Ортиона	Ориона	Ортопа	Орионая	INO
INPUT/OUTPUT CONTROL I/O word size, bits	16 + 1	16 + 1	24 + 1	1 to 16	 16
Direct memory access channel	Optional	Optional	Optional	Standard	Standard
Maximum I/O rate, words/sec	572,000	1,333,000	572,000	1,000,000	1,000,000
No. of external interrupt levels	96	98	64/processor	2	3-4,097
PERIPHERAL EQUIPMENT					
Disk pack storage	Yes	Yes	Yes	No	No
Non-interchangeable disk storage	Yes	Yes	Yes	Yes	Yes
Drum storage	Yes	Yes	Yes	Yes	Yes
Magnetic tape speed, cps	120K	120K	120K	60K	60K
Punched card input speed, cpm	600	600	600	300	300
Punched card output speed, cpm	100	100	100	100	100
High-speed paper tape input, cps High-speed paper tape output, cps	300 110	300 110	300 110	300 60	300 60
Other standard peripheral units	Line printers,	Line printers.	Line printers,	Line printer,	Line printer,
o the standard peripheral units	Computer	Computer	Computer	Communi-	Communi-
	graphics,	graphics,	graphics,	cations	cations
	A/D converters	A/D converters	A/D converters	processor	processor
SOFTWARE			,		
Assembler	2-pass	2-pass	2-pass	2-pass	2-pass
Macro assembler	Yes	Yes	Yes	Yes	No
FORTRAN compiler	Yes	Yes	Yes	No	Yes
Other compilers	No Vas	No	No	No	No
Operating system	Yes	Yes	Yes	Yes	Yes
PRICING & AVAILABILITY Price of basic system with 4K	\$18,000	Not avail.	Not avail.	\$16,700	\$18,600
words & Teletype Model 33 ASR Price of basic system with 8K words & Teletype Model 33 ASR	\$23,000	\$33,500	\$49,000	\$21,200	\$23,100
Date of first delivery Number installed to date	Sept. 1965 237	Aug. 1968 103	Nov. 1965 73	June 1970 0	May 1968 100+
COMMENTS	Features COIL,	Real-Time	Up to four	Designed for	Real-Time
	an integrated	Executive	processors can	efficient	Monitor
	software system	can handle	access a shared	manipulation	can handle
	for data ac-	foreground/	memory of 8K	of individual	foreground/
	quisition and	background	to 65K words.	bits and bit	background
	control.	multipro-	l	fields; has 16	multipro-
		gramming.		general reg-	gramming.



MANUFACTURER & MODEL	Tempo Computers TEMPO I	Unicom CP-8	UniComp COMP-16	UniComp COMP-18	Varisystems PAC-16
DATA FORMATS					
Word length, bits	16	8	16	18	16
Fixed-point operand length, bits	16	8	16	18	8/16
Instruction length, bits	16/32	8/16	16	18	16
MAIN STORAGE					
Storage type	Core	Core or ROM	Core	Core	Core
Cycle time, microseconds/word	0.9	1.75	0.9	0.9	1.5/8 bits
Minimum capacity, words	4,096	512	4,096	4,096	512
Maximum capacity, words	65,536	32,768	65,536	262,144	2,048
Parity checking	Optional	Standard	Optional	No	Optional
Storage protection	Optional	Optional	Optional	Optional	Optional
CENTRAL PROCESSOR	0.40	.	.		1
No. of accumulators	8 (16 opt.)	1	1	1	
No. of index registers	8 (16 opt.)	1	6	6	1 2 04 9
No. of directly addressable words	65,536	4,096	256	1,024	2,048
Indirect addressing	One-level	32,768	One-level	One-level	Multi-level
Add time, microseconds (full word)	1.8	3.5	2.25	2.25	4.5 No
Hardware multiply/divide	Optional	Optional	Optional Optional	Optional	No No
Hardware floating point	No	No		Optional	· · · ·
Hardware byte manipulation	No	No	Optional	Optional	Standard
Immediate (literal) instructions)	Standard	Yes	Standard	Standard	Standard
Power failure protection	Optional	Optional	Standard	Standard Optional	Optional No
Real-time clock or timer	Optional	Optional	Optional	Optional	INO
INPUT/OUTPUT CONTROL	16/0	8	16	18	8/16
I/O word size, bits	16/8	Optional	16 Standard	Standard	Optional
Direct memory access channel	Optional 700,000	45,000	1,100,000	1,100,000	Оргюна
Maximum I/O rate, words/sec No. of external interrupt levels	4-256	45,000	1,100,000	1-128+	0-2
•	7250	7	1-120	1 120	0
PERIPHERAL EQUIPMENT Disk pack storage	Yes	No	Yes	Yes	Yes
Non-interchangeable disk storage	No	No	Yes	Yes	Yes
Drum storage	Yes	No	Yes	Yes	Yes
Magnetic tape speed, cps	30/60K	2 ips	20K	20K	800
Punched card input speed, cpm	400	2 ips	200	200	_
Punched card output speed, cpm	60	_	120	120	
High-speed paper tape input, cps	400	_	625	625	500
High-speed paper tape output, cps	60/120	_	120	120	100
Other standard peripheral units	Line printer,	CRT display.	Line printer,	Line printer,	_
Other standard portprioral arrito	Communi-	Page printer,	A/D converters.	A/D converters,	
	cations	Tape cassette	Communi-	Communi-	
	multiplexer,		cations	cations	
	360 interface		interfaces	interfaces	
SOFTWARE					
Assembler	1 & 2-pass	2-pass	1 & 2-pass	1 & 2-pass	2-pass
Macro assembler	Yes	Yes	Yes	Yes	No
FORTRAN compiler	Yes	No	Yes	Yes	No
Other compilers	No	No	BASIC	BASIC	No
Operating system	Under dev'ment	Yes	Yes	Yes	No
PRICING & AVAILABILITY			·		
Price of basic system with 4K words & Teletype Model 33 ASR	\$15,600	\$6,350	\$11,550	\$12,250	Not avail.
Price of basic system with 8K words & Teletype Model 33 ASR	\$21,500	\$8,750	\$13,600	\$14,300	Not avail.
Date of first delivery Number installed to date	Sept. 1969 NA	March 1970 27	1970 NA	1970 NA	Aug. 1969 14
COMMENTS	Usable as a dual-processor system or as commu nications "front end" for a larger	Available with either read-only or read/write memory; prices are for Model CP-8C with read/write	48-word read-only memory holds bootstrap loader.	48-word read-only memory holds bootstrap loader.	Programmable controller; price of 2K model without ASR is \$3,850.
	system or as communi- cations "front end" for	or read/write memory; prices are for Model CP-8C	memory holds bootstrap	memory holds bootstrap	price of 2 model wi



MANUFACTURER & MODEL	Varian 520/i	Varian 620/i	Varian 620/f	Viatron 2140	Viatron 2150
DATA FORMATS					
Word length, bits	8	16 (18 opt.)	16	16	16
Fixed-point operand length, bits	8/16/24/32	16 (18 opt.)	16	8/16/32/48	8/16/32/48
• • •	8/16/24	16/32	16/32	16/32	
Instruction length, bits	0/10/24	10/32	10/32	10/32	16/32
MAIN STORAGE	i				
Storage type	Core	Core	Core	Core	Core
Cycle time, microseconds/word	1.5	1.8	0.75	1.0	1.0
Minimum capacity, words	4,096	4,096	4,096	4,096	8,192
Maximum capacity, words	32,768	32,768	32,768	4,096	8,192
Parity checking	Optional	Optional	Optional	No	No
Storage protection	No	Optional	Optional	No	No
CENTRAL PROCESSOR	i '				
No. of accumulators	2	2	2	3	3
	2	2 2		3	3
No. of index registers		1	2	3	_
No. of directly addressable words	4,096	2,048	2,048	4,096	8,192
Indirect addressing	Multi-level	Multi-level	Multi-level	One-level	One-level
Add time, microseconds (full word)	4.5	3.6	1.5	5	5
Hardware multiply/divide	No	Optional	Optional	Standard	Standard
Hardware floating point	No	No	No	No	No
Hardware byte manipulation	Standard	No	No	Standard	Standard
Immediate (literal) instructions	No	Standard	Standard	Standard	Standard
Power failure protection	Optional	Optional	Optional	Standard	Standard
Real-time clock or timer	Optional	Optional	Optional	Optional	Optional
NPUT/OUTPUT CONTROL					
I/O word size, bits	8	16 (18 opt.)	16	16	16
Direct memory access channel	Optional	Standard	Standard	Standard	Standard
Maximum I/O rate, words/sec	660,000	200,000	1,330,000	330,000	330,000
No. of external interrupt levels	4	0-64	0-64	2	4
•					-
PERIPHERAL EQUIPMENT					
Disk pack storage	Yes	Yes	Yes	No	No
Non-interchangeable disk storage	Yes	Yes	Yes	No	No
Drum storage	No	Yes	Yes	No	No
Magnetic tape speed, cps	20K	20K	20K	2,200	2,200
Punched card input speed, cpm	300	300/400/1000	300/400/1000	13.3	13.3
Punched card output speed, cpm	200	200/300	200/300	13.3	13.3
High-speed paper tape input, cps	300	300	300	_	_
High-speed paper tape output, cps	60	60/120	60/120	_	_
Other standard peripheral units	Line printer,	Line printer,	Line printer,	System 21	System 21
	Plotter,	CRT display,	CRT display,	Terminals	Terminals
	Data set	A/D converters,	A/D converters,	and their	and their
	coupler	Plotters, etc.	Plotters, etc.	peripherals	peripherals
SOFTWARE			,	• • • • • • • • • • • • • • • • • • • •	
Assembler	2-pass	2-pass	2-pass	2-pass	2-0200
Macro assembler	No No	No	No	2-pass No	2-pass
					No
FORTRAN compiler	No No	Yes	Yes	Yes	Yes
Other compilers	No	BASIC	BASIC	No	DDL-1
0		RPG	RPG		l <u>.</u> .
Operating system	No	Yes	Yes	No	No
PRICING & AVAILABILITY					
Price of basic system with 4K	\$7,400	\$11,750	\$12,300	\$4,752	Not avail.
words & Teletype Model 33 ASR				(without ASR)	
Price of basic system with 8K	\$9,400	\$16,500	\$14,800	Not avail.	\$9,552
words & Teletype Model 33 ASR			•		(without AS
Date of first delivery	Sept. 1968	Sept. 1967	June 1970	June 1970	June 1970
Number installed to date	50	1300	0	0	0
		1	-	_	_
COMMENTS	Two full sets	A ruggedized	Upward com-	Controls up to	Controls up
	of registers	version, Model	patible with	8 Viatron	24 Viatron
	facilitate	R-620/i, costs	620/i; optional	System 21	System 21
	inter-program	\$18,700 with	300-nsec read-	terminals;	terminals;
	switching.	4K words &	only memory	uses MOS/LSI	uses MOS/LS
	I .	ASR.	uses braided	circuitry.	circuitry.
	l .				J



MANUFACTURER & MODEL	Wang Laboratories WANG 3300	Weismantel Associates WAICOM-16	Xerox Data Systems XDS CE16	Xerox Data Systems XDS CF16
DATA FORMATS				
Word length, bits	8	16	16	16
Fixed-point operand length, bits	8/16	16/32/64	16	16
Instruction length, bits	16	16	16	16
MAIN STORAGE				
Storage type	Core	Core	Core	Core
Cycle time, microseconds/word	1.6	0.5	8.0	2.67
Minimum capacity, words	4,096	8,192	4,096	4,096
Maximum capacity, words	65,536	65,536	16,384	32,768
Parity checking	No	Standard	No	No
Storage protection	No	Optional	No	Optional
CENTRAL PROCESSOR			_	•
No. of accumulators	2	10	1	1
No. of index registers	0	6	1	1
No. of directly addressable words	768	65,536	768	768
Indirect addressing	One-level	One-level	Multi-level	Multi-level
Add time, microseconds (full word)	4.8	0.5	16.0	5.33
Hardware multiply/divide	No	Standard	No	No
Hardware floating point	No	Optional	No	No
Hardware byte manipulation	Standard	Standard	No Charles	No
Immediate (literal) instructions	Standard	Standard	Standard	Standard
Power failure protection	Optional	Standard	Optional	Optional
Real-time clock or timer	Optional	Standard	Optional	Optional
INPUT/OUTPUT CONTROL		40.10	16/8	16/8
I/O word size, bits	8 Standard	16 + 2	Standard	Standard
Direct memory access channel Maximum I/O rate, words/sec	500,000	Optional 2,000,000	125,000	250,000
No. of external interrupt levels	128	2,000,000	3-64	3-64
PERIPHERAL EQUIPMENT				
Disk pack storage	Yes	Yes	No	No
Non-interchangeable disk storage	No	No	No	Yes
Drum storage	No	No	No	No
Magnetic tape speed, cps	240	30K	10K	20K
Punched card input speed, cpm	-	300	300	300
Punched card output speed, cpm	-	-	_	_
High-speed paper tape input, cps	30	300	300	300
High-speed paper tape output, cps	1 -	60	60	60
Other standard peripheral units	Selectric	Line printer,	A/D converters,	A/D converters
	I/O Writers	Communications	Communications	Communication
		multiplexers, A/D converters	interfaces	interfaces
SOFTWARE		7,72 001110110110		
Assembler	2-pass	1 & 2-pass	1 & 2-pass	1 & 2-pass
Macro assembler	No No	Yes Yes	No	No.
FORTRAN compiler	No	Yes	Yes	Yes
Other compilers	BASIC	No	No	No
Operating system	Yes	Yes	Yes	Yes
PRICING & AVAILABILITY				
Price of basic system with 4K words & Teletype Model 33 ASR	\$7,200	Not avail.	\$11,990	\$10,000
Price of basic system with 8K words & Teletype Model 33 ASR	\$9,700	\$90,000	\$17,515	\$14,850
Date of first delivery Number installed to date	June 1970 0	Nov. 1970 0	May 1969 11	Dec. 1969 25
COMMENTS	Time-sharing system; can handle up to 16 BASIC users simultaneously; software is	4 to 16 I/O channels; two processors can share core memory.	Basic FORTRAN compiler oper- ates in 4K memory.	Basic FORTRA compiler oper- ates in 4K memory; fully compatible with CE16.
	separately priced.			